

# Qualitative research and analyses of the economic impacts of cash transfer programmes in sub-Saharan Africa

# Zimbabwe country case study report

Oxford Policy Management for the PtoP project



# Qualitative research and analyses of the economic impacts of cash transfer programmes in sub-Saharan Africa

Zimbabwe country case study report

Oxford Policy Management for the PtoP project

FOOD AND AGRICULTURE ORGANIZATION OF THE UNITED NATIONS - ROME - 2013

The From Protection to Production (PtoP) project is financed principally by the UK Department for International Development (DFID) and the Food and Agriculture Organization of the UN (FAO), with additional support from the European Union.

The PtoP project is part of the Transfer Project, a larger joint effort with UNICEF, Save the Children and the University of North Carolina, to support the implementation of impact evaluations of cash transfer programmes in sub-Saharan Africa.



The designations employed and the presentation of material in this information product do not imply the expression of any opinion whatsoever on the part of the Food and Agriculture Organization of the United Nations (FAO) concerning the legal or development status of any country, territory, city or area or of its authorities, or concerning the delimitation of its frontiers or boundaries. The mention of specific companies or products of manufacturers, whether or not these have been patented, does not imply that these have been endorsed or recommended by FAO in preference to others of a similar nature that are not mentioned.

The views expressed in this information product are those of the author(s) and do not necessarily reflect the views or policies of FAO.

#### © FAO 2013

FAO encourages the use, reproduction and dissemination of material in this information product. Except where otherwise indicated, material may be copied, downloaded and printed for private study, research and teaching purposes, or for use in non-commercial products or services, provided that appropriate acknowledgement of FAO as the source and copyright holder is given and that FAO's endorsement of users' views, products or services is not implied in any way.

All requests for translation and adaptation rights, and for resale and other commercial use rights should be made via www.fao.org/contact-us/licence-request or addressed to copyright@fao.org.

FAO information products are available on the FAO website (www.fao.org/publications) and can be purchased through <u>publications-sales@fao.org</u>.

## **Acknowledgments**

We are very grateful for the support we received from many people and organizations in Zimbabwe, especially UNICEF and the Department of Social Welfare, who made this study possible. In particular, we are grateful to Elayn Sammon, Lauren Rumble from UNICEF and their counterpart colleagues from the Department of Social Welfare, notably Leon Muwoni the National Coordinator for NAP II and Lovemore Dumba who provided technical and logistical support to our team throughout the project. We very much appreciated them making time for us, and coming to our training session and sharing their knowledge and experiences of the HSCT programme.

The Child Protection Committee contact persons were of great help, supporting us in finding our targeted beneficiaries and sharing their experiences and insights with us. Above all, we are indebted to the community members in our research areas who welcomed us and gave up their time very generously. We hope we have managed to capture their views and opinions justly and adequately.

This assessment was conducted by Oxford Policy Management and Ruzivo Trust. The project manager is Simon Brook. The OPM team leader was Andrew Kardan. The Ruzivo Trust team members were Sheila Chikulo, Wilbert Marimira, Brian Makwarimba, Francis Chipato, Alice Nyampinga, Micheal Shambare, and Elmon Mudefi. Pamela Pozarny (FAO) joined the team during one week of the in-country field research, providing technical support.

## Contents

Acknow	vledgmentsi	ii
Executi	ve summary	1
Abbrev	iations	3
1.	Introduction	5
1.1.	Background to the HSCT programme	5
1.2.	Research objective	9
1.3.	Methodology1	4
2.	District and Community Profiles	8
2.1.	Chivi District, Masvingo Province	1
2.2.	Goromonzi District, Mashonaland East Province	9
3.	Research Findings	7
3.1.	Household Economy	7
3.2.	Local Economy	2
3.3.	Social Networks	4
3.4.	Operational Issues	3
4.	Conclusions and Recommendations	8
4.1.	Conclusions	8
4.2.	Recommendations7	2

## **Executive summary**

#### Background

This report presents analysis and findings from a qualitative research case study conducted in October 2012 in Zimbabwe, the third of a sixcountry study of the economic impact of cash transfer programmes in sub-Saharan Africa. The Harmonised Social Cash Transfer (HSCT) was introduced in 2011 by the Ministry of Labour and Social Services (MoLSS) to "strengthen purchasing power of 55 000 ultra-poor households who are labour constrained through cash transfer". During phase 1 of the programme (from 2011 to 2012) 10 districts were targeted for HSCT coverage. In total, 236 458 households were surveyed and 18 637 households were identified as labour constrained and food poor. The research focuses on this stage.

#### Research areas and key findings

The research study examined the impact of the cash transfer in three interrelated areas: household economy, local economy and social networks.

**Household economy impacts:** The HSCT is mainly functioning as a safety net for the beneficiaries as designed by the programme. The HSCT has enabled those housed to become more self-reliant and better meet their food requirements and the educational needs of their children, without the need to sell assets or increase borrowing. The transfer has increased the creditworthiness of beneficiary households and enabled many of them to reduce casual labour and work in their own fields. For the elderly and physically constrained individuals this has provided them with an opportunity to 'rest'.

**Local economy impacts:** The HSCT has not resulted in significant changes in the local economy. The transfer has enabled smaller shops close to pay points and beneficiary households to benefit during pay days and a few subsequent days. But the trading volume of larger shops is determined by the seasonal agriculture calendar, festive periods and, more regularly, on the income of salaried civil servants. The HSCT has not resulted in opportunistic price increases in targeted areas.

**Social networks:** The HSCT is enabling beneficiaries to become more self-reliant and to have more self-esteem. The HSCT is gradually enabling some individuals to rebuild and solidify their existing social networks and better engage with their communities through church offerings, funeral contributions and, generally, through increased opportunity for reciprocity with their friends and neighbours. Whilst the HSCT has created some tensions and jealousy in the community it has not overall affected the relations between community members.

#### **Operational recommendations**

The study also explored how and why various CT-OVC operational arrangements affected impacts and raised a number of important operational recommendations in support of future rounds of CT-OVC transfers:

Improve the timeliness of the transfers for beneficiaries: The delays and uncertainty surrounding payments affect beneficiaries' ability to plan and budget, and the shopkeepers'

ability to restock and invest. The effects are disproportionately worse for the most vulnerable households who may have to continue depleting their assets or become heavily indebted when payments do not come on time. It is recommended that the payments' conditionality be delinked for the payment audit reports and that every effort is made to provide payments on time.

**Consider the role of community power structures within programme operations:** Despite not being part of the programme or consulted, the traditional leaders and councillors are de facto, dealing with a number of grievances related to the HSCT. Given this fact together with the purportedly high exclusion errors, careful consideration to the grievances of community members and engagement with the traditional authorities is warranted.

**Provide further support to Child Protection Committees:** To improve implementation and operations at community level, provide adequate and ongoing support to CPCs to effectively perform their functions.

**Improve communication and awareness raising:** Linked with the engagement of local power structures, a more comprehensive and specifically periodic communications strategy targeted at the community level (as opposed to pay points) will help community members better understand the purpose of the programme and diffuse unnecessary resentment and tension within the community.

**Ensure complementarities between programme initiatives:** The integration of complementary services into a package of support for beneficiary households will enhance their ability to shift their resources from dealing with immediate shocks and daily needs to longer term economic investments.

# **Abbreviations**

AMTOs	Assisted Medical Orders
BEAM	Basic Education Assistance Module
CIT	Cash in Transit
CPC	Child Protection Committee
CPF	Child Protection Fund
CPO	Central Programme Office
СТ	Cash Transfer
DSS	Department of Social Services
DSSO	District Social Service Officer
DSW	Department of Social Welfare
FAO	Food and Agriculture Organization
FGD	Focus Group Discussion
FGM	Female Genital Mutilation
GBV	Gender Based Violence
GoZ	Government of Zimbabwe
HSCT	Zimbabwe Harmonised Social Cash Transfer Programme
KII	Key Informant Interview
MIS	Management Information System
MoLSS	Ministry of Labour and Social Services
NAP	National Action Plan for Orphans and Vulnerable Children
NGO	Non-Governmental Organization
OCHA	Office for the Coordination of Humanitarian Affairs
OPM	Oxford Policy Management
OVC	Orphans and Vulnerable Children
P to P	Protection to Production
PASS	Poverty Assessment Situation Survey

SSO	Social Service Officer
TOR	Terms of Reference
UNICEF	United Nations International Children's Emergency Fund
USD	United States Dollars
WFP	World Food Programme
ZDHS	Zimbabwe Demographic and Health Survey
ZIMSTAT	Zimbabwe National Statistics Agency
ZIMVAC	Zimbabwe Vulnerability Assessment Committee

## 1. Introduction

This report presents analysis and findings from a qualitative research study conducted during the period from 8 to 26 October 2012 in Zimbabwe as part of the six country, DFID-funded 'Qualitative research and analyses of the economic impacts of cash transfer programmes in Sub Saharan Africa' project. The Zimbabwe case study is the third of the six case studies to be undertaken.

Together, the six country case studies are designed to contribute to the From Protection to Production (PtoP) project, a collaboration between DFID, UNICEF and FAO. The PtoP project aims to provide evidence on the economic and social impacts of cash transfers, focusing on household decision making, risk coping and adaptation strategies, and local economy effects. In addition, it aims to strengthen data collection processes and build capacity around on-going evaluations. The PtoP project promotes a mixed method approach to researching the economic and social impacts of cash transfers. This introduction provides a brief background to the Harmonised Social Cash Transfer Programme (HSCT) in Zimbabwe, introduces the key evaluation questions for the study, and details the research methodology.

#### 1.1 Background: the CT-OVC Programme

#### **1.1.1 Introduction**

In support to the Government of Zimbabwe's (GoZ) National Action Plan for Orphans and Vulnerable Children (NAP II) 2011-2015, the Child Protection Fund (CPF) – a multi-donor funding mechanism – has three pillars:<sup>1</sup>

- 1. Reduce household poverty by implementing a national cash transfer programme targeting households that are food poor and labour constrained;
- 2. Enhance access to child protection services for all vulnerable children including legal, welfare and judicial services for children affected by violence, abuse and exploitation; and,
- 3. Improve access to basic education for poor orphans and other vulnerable children.

In response to the first pillar, the 'unconditional' Harmonised Social Cash Transfer (HSCT) was introduced in 2011 by the Ministry of Labour and Social Services (MoLSS), through the Department of Social Services (DSS). The programme's objective is to "strengthen purchasing power of 55 000 ultra-poor households who are labour constrained through cash transfer". It aims to enable beneficiary households to increase consumption above the food poverty line, reducing the number of ultra-poor households and risky coping strategies such as child labour and early marriage. The programme is expected to lead to improved nutrition status, health and education and reduction of mortality.<sup>2</sup>

<sup>&</sup>lt;sup>1</sup> Ministry of Labour and Social Services (MoLSS) (2011), *Manual of Operations for the Zimbabwe Harmonised Social Cash Transfer Programme*, March.

<sup>&</sup>lt;sup>2</sup> MLSS (2011) Op cit.

#### **1.1.2** Coverage and targeting

During phase 1 of the programme (from 2011 to 2012), 10 districts were targeted for HSCT coverage. The districts were selected based on triangulated poverty data from the Poverty Assessment Situation Survey (PASS) 2003, the National Nutrition Survey 2010 and the Zimbabwe Vulnerability Assessment Committee (ZIMVAC) report (2010), and adjusted to include a mix of urban and rural populations. In total, 236 458 households were surveyed and 18 637 households were identified as labour constrained and food poor (Table 1.1).<sup>3</sup>

District	Households Surveyed	Beneficiary Households				
		Total	Female Headed	Elderly Headed (60+)	Child Headed (0 - 18)	Households with Children
Bulawayo	20,151	844	520	471	51	694
Chivi	32,757	3,968	2,639	2,762	116	3,572
Epworth	25,437	379	197	192	17	288
Goromonzi	33,876	1,802	1,069	1,060	47	1,454
Kariba rural	6,625	478	314	203	7	419
Kariba urban	4,205	65	43	20	0	49
Makoni	52,495	5,450	3,429	4,020	185	4,573
Rusape	6,160	200	137	94	9	152
Mangwe	11,953	1,913	1,222	1,213	52	1,716
Plumtree	2,258	32	21	12	2	27
Rushinga	15,752	840	523	578	12	715
Umguza	12,655	1,423	711	881	31	1,185
Zvishavane	12,134	1,243	793	909	31	1,085
Total	236,458	18,637	11,618	12,415	560	15,929

#### Table 1.1 HSCT beneficiary households by district

Source: Schubert, B (2010), Manual of Operations of the Zimbabwe HSCT programme.

Beneficiary households had to meet two targeting criteria:

- **Food poor** Living below the food poverty line and unable to meet most urgent basic needs (they took only one or no meal per day, were not able to purchase essential non-food items like soap, clothing, school utensils, lived on begging or some piece work, had no valuable assets, and received no regular support from relatives, pensions and other welfare programmes)
- Labour constrained A household was defined as labour constrained if: (i) it had no able-bodied household member in the 18 to 59 age group, fit for productive work; (ii) one household member in the 18 to 59 age group, who was fit for work and had to care

<sup>&</sup>lt;sup>3</sup> Schubert. B, Chirchir. R (2012), Zimbabwe Harmonized Social Cash Transfer Programme (HSCT): Analysis of the process and results of targeting labour constrained food poor households in the first 10 districts, April.

for more than three dependents; or (iii) it had a dependency4 ratio between 2 and 3, but had a severely disabled or chronically sick household member who required intensive care.

#### Management and implementation structure<sup>5</sup>

The programme is managed and implemented at three levels. The Department of Social Services (DSS) has the overall responsibility for management and oversight of the programme. At the central level the DSS headquarters is responsible for planning and control, capacity development, information management systems, finance and administration, advocacy and partnerships. The provincial offices are meant to guide, supervise and control the implementing district officers. The district offices have the overall responsibility to ensure that all district level stakeholders implement the programme in a cost-effective, reliable and timely way and in accordance with the Manual of Operations. District officer roles and responsibilities include:

- Plan, monitor and report on all activities of the programme.
- Supervise the private service providers that have been contracted for targeting and delivery.
- Train enumerators and sub-district structures to perform their tasks in the targeting process.
- Perform a number of tasks in the approval, delivery and administration process.
- Coordinate referrals triggered off by child protection issues observed during the process of targeting and administration of changes in beneficiary households.
- Take corrective action in response to any problems that may occur.

At the ward level, the DSS is supported by the Child Protection Committees (CPCs). The CPCs assist with verification of targeting results, informing beneficiaries, monitoring the payment process, counseling beneficiaries, and informing the District Office in case of the death of the head of a beneficiary household (Box 1.1).

#### Targeting and enrolment

All wards within the 10 targeted districts were included in the HSCT programme. A private firm, in collaboration with the Zimbabwe National Statistics Agency (ZIMSTAT), undertook a household census during September to December 2011 in all selected districts. The census contained demographic and poverty data (Form 2). The data were entered into a centralised database, where labour-constrained households were identified and subsequently interviewed (Form 2). The results from Form 2 were re-entered into the database and the list of eligible households, according to the criteria described above, were generated in a new form (Form 3) and sent to the District Social Service Officer (DSSO) for verification. Verified Form 3s were used to print beneficiary cards and transfer funds to the delivery organisation. The DSSOs provided the beneficiary cards together with the date and venue of payments to the CPCs to announce to the beneficiaries.

<sup>&</sup>lt;sup>4</sup> Dependents are defined as household members that cannot work (unable to work for more than three months) or should not work (under 18 years of age or over 59 or unfit for work due to being chronically ill, disabled, handicapped or still schooling).

<sup>&</sup>lt;sup>5</sup> This section is drawn from MLSS (2011) op cit.

#### **Box 1.1** Roles and functions of Child Protection Committees

Child Protection Committees are multi-sector community-based structures at provincial, district and ward levels. They originated from Child Welfare Forums (CWF), established by the Government to provide advisory services to the Ministry of Labour and Social Services (MoLSS) in 1999, and were redefined to CPCs in 2004 (MoLSS 2012). The main role of CPCs is to identify and respond to issues affecting orphans and vulnerable children. In addition to their traditional role, the CPCs at the ward level are part of the implementation structure for the HSCT at ward, village and households levels (Schubert 2012). The main roles and responsibilities of CPCs are:

- 1. ensuring that all areas of the district and all households are covered;
- 2. passing information to beneficiary households:
- 3. assisting immobile heads of beneficiary households to access their payments:
- 4. assisting the payment process;
- 5. following up when households have failed to collect their payments;
- 6. informing the DSSO when the head of a household has passed away or has moved out of the ward;
- 7. informing the DSSO when a representative has to be changed.

Assisting and protecting beneficiary households with special reference to child-headed households The CPCs' focal persons were trained following the targeting of the programme and were meant to be provided with three bicycles, a manual of operations for each CPC member and blank copies of programme operations forms.

#### Transfer value and payment delivery mechanism

Payments were designed to be made bi-monthly and delivered through a Cash in Transit (CIT) firm to one or two pay points across each ward.

In brief, the payment process begins with the Central Programme Office (CPO) sending payment schedules to the delivery agency and instructing the bank to transfer funds to it. Beneficiaries are paid at a meeting organised by the DSSO at ward level and following a speech discussing the main objectives of the programme. At the end of each payment cycle, the delivery agency reports electronically to the CPO and refunds remaining balances to the programme account. Prior to the commencement of the next payment schedule a verification exercise is undertaken by an external agency to assess whether intended beneficiaries received the right amount of money and whether operations were conducted in accordance with agreed terms and conditions. Subsequent payments are released following the completion of this exercise, provided no financial irregularities are identified.

The first HSCT payment began in February 2012 and was completed by April 2012 to all approved households, with the exception of one ward in Goromonzi (Ward 4) and one in Bulawayo.6 The second payment was made in May/early June and the third payment was made during August 2012.

The value of the bi-monthly cash transfer varies by household level as follows:

<sup>&</sup>lt;sup>6</sup> Schubert and Chirchir (2012) op cit.

- One-person household USD 10
- Two person household USD 15
- Three person household USD 20
- Four and more persons USD 25

The amounts were aligned with the prevailing 'food basket' offered by the World Food Programme (WFP) to vulnerable households and payment offered by the Public Works scheme run by the Government. For a four-person household the transfer equated to USD 6 per person which represented 20 percent of the individual food poverty threshold of USD 30.

The cash transfer is 'unconditional', although beneficiary households are encouraged to direct the transfer towards their household's and children's immediate needs, including education and health.

Implicitly the exit strategy of the programme is tied to the retargeting exercise where beneficiary households who are no longer labour constrained will be removed. A retargeting exercise will be undertaken every two years. Prior to this, transfers to legitimate beneficiary households will only be discontinued in "the case of the head of a one-person beneficiary household dies, a household moves out of the project area or a household dissolves completely".<sup>7</sup>

#### Harmonisation and coordination with other social protection programmes

The HSCT aims at harmonising all social protection programmes in Zimbabwe. It is meant to replace those programmes that provide regular cash payments to needy persons or households that cannot access labour-based intervention. It is also meant to be complimented by the Basic Education Assistance Module (BEAM)<sup>8</sup> and Assisted Medical Treatment Orders (AMTO)<sup>9</sup>. All members of labour-constrained, food-poor households are to be covered by AMTO and all children of school age living in these households are to receive BEAM assistance. Other programmes of support, such as the "Institutional Grants" and "Support to Families in Distress" which caters for special emergencies that require short-term assistance and programmes that provide assistance in kind (such as wheelchairs to people living with disabilities), will also complement the HSCT programme.<sup>10</sup>

<sup>&</sup>lt;sup>7</sup> Schubert and Chirchir (2012) op cit.

<sup>&</sup>lt;sup>8</sup> Cash for school fees, exam fees and levies given to identified poor and vulnerable children.

<sup>&</sup>lt;sup>9</sup> Fee waiver voucher and block grant from MoLSS to referral hospitals/clinics, in order to provide free health care to poor and vulnerable households.

<sup>&</sup>lt;sup>10</sup> MoLSS (2012), Design of the Zimbabwe Harmonised Social Cash Transfer Programme, August.

#### 1.2 Research objective

The objective of this country research is to consider the potential economic development impacts of social cash transfers on the rural poor in Zimbabwe. It seeks to understand the impact of social cash transfers in three interrelated areas: household economy<sup>11</sup>, local economy<sup>12</sup> and social networks.<sup>13</sup> The study also aims to uncover how and why various operational arrangements affect decisions and economic impacts at household and community levels.

Below, we present the evaluation questions developed to guide the case study research. These are arranged under broad hypotheses which were tested in the field, along with a set of research questions under each hypothesis. This is the hypothesis set that is being applied across all six country case studies. The hypothesis set has been informed by recent empirical research that has looked at cash transfer impacts beyond poverty alleviation and access to human development services. This recent evidence shows that cash transfers can foster broader economic development impacts.<sup>14</sup> These impacts can come through changes in household decision-making processes, priority setting and behaviour, and through changes in the dynamics of the local economy of the communities where the transfers operate. The household-level impacts follow three main documented channels: (1) changes in labour supply of different household members; (2) investments of some part of the funds into productive activities that increase the beneficiary household's revenue generation capacity; and (3) changes in risk-coping practices either by prevention of detrimental risk-coping strategies such as distress sales of productive assets, child school drop-outs, or increased risky income-generation activities such as commercial sex, begging and theft. Research has additionally documented three types of local economy impacts: (4) transfers between beneficiary and ineligible households; (5) effects on local goods and labour markets; and (6) multiplier effects.

With this emerging evidence in mind, discussions during the inception phase of this research project generated the following set of hypotheses and attendant evaluation questions. Each hypothesis has an accompanying theory of change, with transparent underlying assumptions, that is tested during research fieldwork. The hypotheses, research questions and underlying assumptions are presented as a Research Framework in Table 1.2.

<sup>&</sup>lt;sup>11</sup> By "household economy" we refer to the economic activity involved in accumulating and decision-making processes in distributing resources within a beneficiary household.

 <sup>&</sup>lt;sup>12</sup> By "local economy" we refer to economic activity beyond the beneficiary household which is impacted through the production and exchange of goods and services.
 <sup>13</sup> "Social networks" in the context of this study refer to risk sharing arrangements and economic collaboration underpinned

 <sup>&</sup>lt;sup>13</sup> "Social networks" in the context of this study refer to risk sharing arrangements and economic collaboration underpinned by social capital (trust-based reciprocity).
 <sup>14</sup> See for example: FAO (2011) From Protection to Production: The Role of Social Cash Transfers in Fostering Broad-

<sup>&</sup>lt;sup>14</sup> See for example: FAO (2011) *From Protection to Production: The Role of Social Cash Transfers in Fostering Broad-Based Economic Development*, Rome, FAO; Arnold, C *et al.* (2011) *Cash Transfers Evidence Paper*, Policy Division, London, DFID; Creti, P. (2010) The Impact of Cash Transfers on Local markets: A Case study of unstructured markets in Northern Uganda, In-house paper, Cash Learning Partnership (CaLP); Asfaw *et al.* (2012) The impact of the Kenya CT-OVC programme on productive activities and labour allocation, unpublished draft paper, FAO, University of North Carolina at Chapel Hill and American University.

Hypotheses	Research Questions	Underlying Assumptions
Household economy, hypothesis 1: The introduction of a small but predictable flow of cash income improves livelihood choices and productive investments, although vulnerable households will be more highly constrained in their decision making on how to use the additional cash.	<ul> <li>How and why do beneficiaries make decisions regarding the allocation of additional funds (consume/invest/save)?</li> <li>How does the additional cash affect beneficiaries' choices of livelihood activities and production strategies? For example, what favours beneficiaries' choices to invest? And their choices to engage or not in labour markets?</li> <li>What is the effect on detrimental risk-coping strategies, such as distress sales of productive assets, dropping out of school and child labour? Or on other strategies such as migration?</li> <li>How do beneficiaries' attitudes to risk change as a consequence of a cash transfer?</li> <li>Do different types of beneficiaries make decisions on how to spend the additional cash in different ways (e.g. male vs female; old vs young)? Why and how?</li> <li>What are the main constraints (whether linked to networks, physical access, etc.) faced by households in engaging in income generating activities and how do these influence behaviour and choices?</li> </ul>	<ul> <li>Beneficiaries (or caretakers of beneficiaries) are physically and mentally able to use additional funds as working capital.</li> <li>Beneficiary household demands on the cash transfer for coping and human capital investment (e.g. food, health and education spending) do not completely override livelihood and productive investments.</li> <li>Beneficiary households have access to and control over sufficient capital (land, labour, credit, social networks, productive assets) with which to make productive use of their cash transfers.</li> <li>Beneficiary households are not intrinsically risk averse – i.e. they are open to taking greater risks with cash transfers given the opportunity.</li> <li>Beneficiaries have access to and control over the cash transfer.</li> </ul>
<b>Local economy, hypothesis 1:</b> The whole community, including non- beneficiaries, will benefit economically from the injection of cash through multiplier effects on local goods, services and labour markets, although this will be mediated by the political, economic and social context.	<ul> <li>What is the perception of community members (including non-beneficiaries), local traders and businesses in terms of: increased opportunities for trade (higher purchases from beneficiary households and opportunities for business creation and/or expansion); increased labour market opportunities; increased demand for a variety of goods and services offered; increased credit worthiness of customers; changing habits; increased competition; and inflation?</li> <li>How do these changes affect traders in terms of their strategies and profits?</li> <li>What local circumstances favour or deter ripple effects<sup>15</sup> in the community? What effects are triggered by which circumstances and how can positive effects be enhanced?</li> </ul>	<ul> <li>The aggregate injection of cash transfer capital into the local economy is sufficiently high as to make a significant impact on the labour market and economic transactions (determined by aggregate size of transfer as a proportion of the total level of capital circulating in the local economy).</li> <li>The local economy is sufficiently well connected to external markets for there to be a significant expansion and diversification of production and exchange activity.</li> </ul>

#### Table 1.2 Research framework: hypotheses, research questions and underlying assumptions

<sup>&</sup>lt;sup>15</sup> "Ripple effects" is a term used to describe a situation where an effect from an initial state can be followed outwards incrementally. In this case, it refers to how beneficiary behaviour may affect others in the community.

Social networks and economic impacts, hypothesis 1: Cash transfers increase beneficial risk- sharing arrangements and economic collaboration underpinned by social capital (trust-based reciprocity).	<ul> <li>What were social networks like before the cash transfer implementation and how did they relate to livelihoods?</li> <li>How are existing social and support networks affected by the introduction of a targeted cash transfer (including effects on sharing arrangements and disposition of existing networks)?</li> <li>What is the importance placed upon changing social networks by community members (i.e. is the fact that networks are being affected by the cash transfer considered 'important' by people in the community)? How is this traded off against other programme impacts (i.e. do the overall benefits from the injection of cash make up for any negative social effects that may arise)?</li> <li>Which networks are most affected and why? Which are the strongest<sup>16</sup> networks and why? Are these mostly kin-based?</li> <li>Does the introduction of cash trigger the creation of new networks? If so, how? Which ones? Is there an increase in networks that extend beyond the reference community? What effect does this have?</li> <li>What role does jealousy towards programme beneficiaries play? Was there any conflict within the community as a consequence of the programme?</li> </ul>	<ul> <li>Existing social networks linked to risk sharing and economic collaboration are sufficiently well established and sustained for there to be an observable positive impact as a result of the cash transfer.</li> <li>The cash transfer is sufficiently large and predictable to make a substantive difference to existing social networks.</li> </ul>
Social networks and economic impacts, hypothesis 2: Changes in social networks linked to cash transfers positively affect the most vulnerable and least powerful people in a community through greater inclusion in decision-making processes (including through an increased ability to make 'social contributions') and increasing their 'entitlement set' and livelihood choices.	<ul> <li>How do a beneficiary's social and economic identity (e.g. age and gender) or status affect their inclusion in community networks and decision-making processes? What about their changing networks after the introduction of a transfer?</li> <li>What social, economic and political factors influence social dynamics across households when cash transfers are introduced?</li> <li>Are communities with high prevalence of HIV/AIDS and orphans affected differently by the introduction of cash?</li> <li>What are the community changes in terms of power dynamics?<sup>17</sup> What are the effects on local elites? And on gender relations and bargaining power, within and across households? How does this affect the community as a whole?</li> </ul>	<ul> <li>Beneficiary households were sufficiently well targeted so as to be amongst the poorest and most vulnerable in their community.</li> <li>The poorest/most vulnerable households are more likely to be excluded from (both contribution and non-contribution based) social networks</li> <li>The cash transfer is sufficiently large and predictable to change perceptions/behaviour towards beneficiaries by members of existing social networks.</li> <li>Beneficiary households are willing and able to change their behaviour in order to 'enter' or 'reenter' social networks.</li> </ul>

<sup>&</sup>lt;sup>16</sup> Note here that we refer to resilient networks, i.e. networks that are not eroded by the introduction of cash. This is not necessarily synonymous with the most 'useful' or 'positive' networks.<sup>17</sup> "Power dynamics" are defined here as relationships that are characterised by inequalities in access to and control over social, economic and political resources.

<b>Operational issues, hypothesis 1:</b> Cash transfers can be improved through a better understanding of likely household and local economic impacts.	<ul> <li>What is the dynamic between social networks and the programme's processes (social mobilisation, targeting, registration, payment, communications and grievance mechanisms)? How does this affect the impact and sustainability of different cash and in-kind transfer systems?<sup>18</sup></li> <li>How do cash transfers differ from vouchers or food aid in terms of household and local economy effects?</li> <li>How do programme design and objectives (e.g. OVC, labour-constrained households) affect household level decisions regarding the allocation of additional funds?<sup>19</sup></li> </ul>	<ul> <li>The degree and sustainability of cash transfer impact on households and local economies are mediated by the quality of the design and delivery of the cash transfer programme.</li> <li>The cash benefit institutional arrangements for delivering and supporting 'transformative' change are sufficiently well developed and resourced to be built upon and improved.</li> </ul>
	<ul> <li>How do the amount, frequency, predictability and mode of distribution of payments affect decisions regarding the allocation of additional funds?</li> <li>How can cash transfer systems be designed to complement and improve/make more inclusive local economic impacts?</li> </ul>	

<sup>&</sup>lt;sup>18</sup> To be more sustainable, cash transfers need to be accepted by the community. While not all cash transfers are designed to be sustainable in the long term (see for example emergency cash transfers), some are designed to be or become part of an overall social protection strategy to provide a safety net for the poorest and most vulnerable population groups. In these cases longer term sustainability is an important goal to be achieved.

<sup>&</sup>lt;sup>19</sup> Evidence shows that cash transfers aimed at specific population groups and declaring this in their title (for example an OVC grant) – even when not accompanied by explicitly conditionalities – still achieve hoped-for behavioural change (for example, spending money on education rather than business investment).

### 1.3 Methodology

In this section we summarise the research methodology, including the methods and tools used and the sampling strategy for site selection. For a full description of the research methodology please see the Qualitative Research Guide.<sup>20</sup>

#### 1.3.1 Qualitative research methods and participatory tools

The research used two principal qualitative methods of Focus Group Discussions (FGD) and Key Informant Interviews (KII), and also utilised a number of participatory tools that are widely used for group analysis. These tools included social mapping, well-being analysis, livelihood scoring, institutional mapping and proportional piling for income and expenditure analysis. Although each tool was used to explore questions under all four thematic areas, they were prioritised and sequenced to explore certain thematic areas in more depth to take advantage of the purpose for which the tools were designed. For example, the income and expenditure analysis was most useful for exploring the household economy questions, and the institutional analysis for the social network questions. In summary:

- Social mapping and community well-being analysis were used as a combined option for community poverty profiling, with the following objectives: (i) to understand the characteristics of well-being in the community and perceptions of differences in well-being amongst the population; (ii) to elicit estimates of the distribution of well-being; (iii) to understand perceptions of the characteristics of the most vulnerable and HSCT beneficiaries in the community; (iv) to understand perceptions of the targeting effectiveness of the cash transfer; (v) to explore the impact of the HSCT on different categories of population; and (vi) to prompt a broader discussion on the four research themes (household economy, local economy, social/economic networks and operational issues). The well-being analysis was also conducted as a standalone tool in other FGDs when appropriate.
- Household income and expenditure analysis was used with focus groups of male and female beneficiaries, generating individual data and prompt group analysis with the following objectives: (i) to analyse the sources, size and frequency of household income for individual beneficiaries; (ii) to analyse the distribution of household expenditures for individual beneficiaries; and (iii) to understand the contribution of the HSCT to changing income and expenditure distributions and behaviour amongst beneficiaries.
- Institutional mapping (Venn diagramming) was used with beneficiary and non-beneficiary groups with the following objectives: (i) to understand the importance and value attached by HSCT beneficiaries and non-beneficiaries to key institutions in their community; (ii) to understand the nature and significance of social connectedness/exclusion among beneficiaries and non-beneficiaries in their communities; and (iii) to understand the impact of HSCT on beneficiaries' perceptions of access and connectedness to these institutions.

<sup>&</sup>lt;sup>20</sup> OPM (2012) Qualitative research and analyses of the economic impacts of cash transfer programmes in Sub Saharan Africa: A research guide prepared for the From Protection to Production project, Oxford, Oxford Policy Management, October

• Livelihood analysis was conducted primarily with non-beneficiaries: (i) to understand the range and value of different livelihoods within the community; and (ii) to analyse the effects of the HSCT on the local economy (including changes in markets, prices and employment).

In addition, several in-depth household case studies were undertaken by the research team and incorporated in the report.

#### **1.3.2 Sampling strategy**

The sampling strategy for this study followed the methodology established for all country case studies to strengthen potential for comparative analysis and validity and reduce biases across countries. The sampling strategy involved a three-staged hierarchical approach (see Table 1.3).

Region	District	Ward	Villages
Masvingo	Chivi	32 – Fragmented Markets	Selection based on number of beneficiaries in each village
		7 – Close to main markets	Selection based on number of beneficiaries in each village
	Masvingo	33	'Control'
Mashonaland East	Goromonzi	21 – Fragmented markets	Selection based on number of beneficiaries in each village
		11 – Close to main market	Selection based on number of beneficiaries in each village
	Seke	1	'Control'

#### Table 1.3 Field work sampling hierarchy

Phase I of the HSCT is operating in ten districts, one in each of the country's ten provinces. These ten targeted districts provided the first level of selection for this research study.

#### Sampling of districts

From the ten phase I districts, the study aimed to select two contrasting districts (regions) for the purpose of this research. One research site was selected to represent a relatively food secure and climatically well-endowed site with favourable agriculture production. The other site aimed to select a relatively food insecure district with less favourable conditions for agriculture production.

The districts were selected based on the analysis of the Zimbabwe Vulnerability Assessment of 2012. The main objective was to capture different livelihood zones in the country. Following discussions with UNICEF and GoZ, the districts of Chivi and Goromonzi were selected for the purposes of this research.

The districts of Bulawayo and Epworth in Harare were not covered by the research evaluation due to their urban setting and following advice from UNICEF and GoZ.

#### Sampling of wards

In each district, two wards were selected based on the criteria of degree of market integration and median number of beneficiary households. Closeness to primary roads was used as the main proxy indicator for market integration. The wards within Chivi District were classified as those close to markets if a primary road passed through the ward and those further away if there were no primary roads within the wards, based on the review of detailed Office for Coordination of Humanitarian Affairs (OCHA) reference maps. For Goromonzi District, based on the availability of more localised key informant knowledge, the wards were grouped into three different categories: those close to the market, those neither close nor distant from markets and those distant from markets. One ward each was selected from the first and last category.

Following the grouping of wards into those close to the markets and those more distant, the ward with the median number of beneficiaries from the HSCT beneficiary list was selected from each group. This resulted in the selection of wards 7 and 32 for Chivi District, and wards 11 and 21 for Goromonzi District (Table 1.4).

District	High degree of market integration	Low degree of market integration	
Chivi	Ward 7	Ward 32	
Goromonzi	Ward 11	Ward 21	

#### Table 1.4Fieldwork sampling of wards

#### Stratifying and sampling within wards

The wards were selected as the lowest level of sampling units in order to capture units of analysis with a sufficiently high number of beneficiary households for impact to be potentially significant beyond the household (see Table 2.3 for beneficiary household numbers per ward). Within each ward the agreed sampling methodology specified a minimum of four standardized categories of focus group respondents with whom to hold discussions. These were male and female beneficiaries and male and female non-beneficiaries. FGDs were held with between 5-8 participants. Additional respondents for FGDs and KIIs were identified through community poverty profile analysis (comprising social mapping and/or well-being analysis participatory tools) and by 'snowball sampling' through referral from FGD and KIIs.

The beneficiaries identified within each ward were randomly selected from the beneficiary list provided by the Department of Social Welfare (DSW). The researchers randomly selected beneficiaries from the list of different villages within the community in proportion to the number of beneficiaries from each village to ensure that the entire ward was appropriately represented.

For the population as a whole, although the research team did not have population frames for probability-based sampling, participants for other FGDs conducted (including non-beneficiaries) were selected as randomly as possible, using a local key informant (often CPC members or teachers

from the community) to identify a total population and then randomly select from that group (for example, by including individuals from different neighborhoods).

#### Comparison communities

The research included a day's fieldwork conducted in one comparison community in each district in order to increase confidence that changes attributed to the HSCT intervention were not caused by other local factors or events. Fieldwork in comparison communities involved FGDs with a group of community leaders/opinion formers and with separate groups of poor men and women (who would have been eligible for the HSCT transfer if it were targeting that community). Since all wards within each HSCT district were part of the programme, the comparison communities were selected from wards in neighbouring districts. To the extent possible, comparison communities were matched, i.e. selected with the same livelihood and socio-economic profiles as the districts visited. In the environs of Chivi District, Ward 33 of the District of Masvingo, a district bordering the east of Chivi was selected; and in the environs of Goromonzi District, Ward 1 from the District of Seke, bordering the southern part of Goromonzi was selected. In the latter case, however, the selected ward was a high population, quasi-rural area limiting the direct comparability with the research sites in Goromonzi.

#### 1.3.3 Research team training, piloting and deployment

A five day training workshop was held in Harare from 8 to 11 October 2012. All researchers had experience of conducting qualitative research and were fluent in Shona. The workshop delivered training on the HSCT programme, principles and concepts of participatory qualitative research, the research methodology, guide and tools. The research roadmap was introduced and discussed. Five days of field work time were allocated per district. In each district, the team split into two to cover one of the 'treatment' wards each, for four days. On the fifth and final day of field work, both sub teams converged and worked together in a selected nearby comparison ward.

At the end of each day of field work, the whole research team participated in a debriefing session to reflect collectively and discuss their findings, analyses and working hypotheses from the day's field work. At the end of field work, each team had an additional "team brainstorming" day for synthesising key findings of data collection.

The team was then introduced to data collection and organisation approaches and templates, geared to help systematic recording and analysis of qualitative data. Researchers were encouraged to organise the data collected in the field according to the four research themes. This facilitated an efficient daily debriefing process. This structured way of organising the data also kept researchers focused on answering the key research questions, while revealing research gaps to follow up on in the field.

The researchers were also briefed on the procedure for negotiating community entry, obtaining consent, eliciting beneficiary lists, respect and confidentiality. The importance of stressing the research teams' independence was also emphasised.

A pilot session was held in Ward 18 of Goromonzi District, a nearby HSCT beneficiary district, to practice tools and initiate implementation of the research process and methodology, including FGD

facilitation and best use of tools to get a hands-on understanding of the research. The pilot also gave the team first-hand experience of some of the logistical challenges to be expected in the field.

#### **1.3.4 Qualifications**

This study was not a formal evaluation of the HSCT programme, but rather a qualitative analysis undertaken with the aim of better understanding the household and economic linkages of CT programmes in general and in the context of Zimbabwe more specifically.

This qualitative research captures the views and perceptions of community members in four wards across two districts focusing on the perceived and potential impact of the HSCT. Whilst the information gained from the fieldwork has been triangulated, including through a review of programme documentation and KIIs with staff at the district level, it is not statistically representative of the entire HSCT programme. These findings provide: (i) detailed and internally valid insights into how the HSCT is operating in these sampled research wards; (ii) strong indications as to how the programme is operating in the targeted districts within which the sampled wards are based; and (iii) indications as to the more general impact of the programme at a national level.

Finally, the HSCT was implemented in February/March 2012, and since its implementation and up to the time the research was undertaken only 3 bi-monthly payments were made to the beneficiary households. Therefore, whilst the report is picking up some of the initial impacts of the programme it is too early to capture direct evidence of many of the longer-term impacts of the programme and the reader should be mindful of this.

## 2. District and Community Profiles

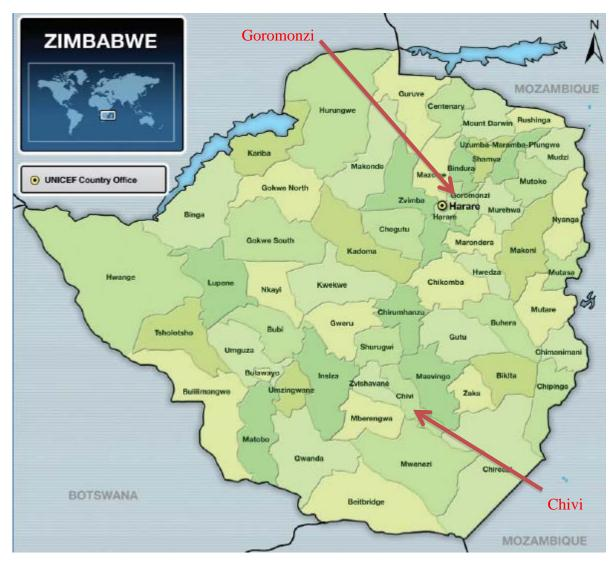


Figure 2.1 Field work districts in the national context

Source: UNICEF (2010) 'A Situational Analysis on the status of women's and children's rights 2005-2010'

### Table 2.2 District profile summary

Province         Masvingo         Mashonaland East           Population*         155 640         154 262           Language         Ndehele, Shona, Venda and Zulu         Shona           Dominant         Christianity and ancestral worship         Christianity and ancestral worship           religion         Christianity and ancestral worship         Christianity and ancestral worship           Basic agro- physical context         The District of Chivi falls broadly into two major zones:         The District of Chivi falls broadly into two major zones:         The District of Chivi falls broadly into two major zones:         The District of Chivi falls broadly into two major zones:         The District of Chivi falls broadly into two major zones:         The District of Chivi falls broadly into two major zones:         The District of Communal - share crised by Jow- quality land and low annual rainfall and main livelihood         The District of Communal - share crised by Jow- quality land and low annual rainfall and main livelihood         The major crops are maize, tobacco, soya beans and groundnuts, supplemented by livestock production.           Main livelihood activity         Cereal agriculture, casual labour, petty trading, fishing, gold panning and remittances.         Cash troop production of maize, tobacco, soya beans and groundnuts, supplemented by livestock production.           Infrastructure, public services and institutions         Chivi North constituency has 30 primary and 11 secondary schools, and Chivi Contrat constituency has 34 primary and 16 secondary schools, whilst Chivi South constituency has	District	Chivi	Goromonzi
Population*         155 640         154 262           Language         Ndebele, Shona, Venda and Zulu         Shona         Dominant           Christianity and ancestral worship         Christianity and ancestral worship         Christianity and ancestral worship           Pendericaries**         3 968         2 762           Basic agrophysical context         The District of Chivi falls broadly into two major zones:         The District of Goromonzi is largely covered by the Highveld Prime Cereal and Cash Communal - characterised by low-quality land and low annual rainfall and main livelihood is cereal agriculture; Masvingo Manicaland Middleveld Communal - seanes above but with drier climatic conditions dictating need for alternative livelihood sources.         The District of Cop production.           Main livelihood activity         Cereal agriculture, casual labour, petty trading, fishing, gold panning and remittances.         The are ten primary schools and nine secondary schools and line secondary schools and fisher wegetables, petty trading and casual labour.           Infrastructure, public services and in 11 secondary schools and Chivi constituency has 31 primary and 16 secondary schools and Seport trom Child Protection Committees at ward level.         Storier are ten primary schools and nine secondary schools in Goromonzi District. No information on health facilities available. District divided into three constituencies. Represented at national parliament by a single secondary schools.           Storiet divided into wards that are headed by councillors. Traditional authority include village within the ward) who in tum eresponsibility of implages within the ward) whoo			
LanguageNdebele, Shona, Venda and ZuluShonaDominant religionChristianity and ancestral worshipChristianity and ancestral worshipCT-OVC beneficiaries**3 9682 762Basic agro- physical contextThe District of Chivi falls broadly into two major zones: Mwenezi, Chivi and South Midlands Communal - characterised by low- quality land and low annual rainfall and main livelihood is cereal agriculture; Masvingo Manicaland Middleveld Communal - same as above but with drier climatic conditions dictating need for alternative livelihood sources.The District of Goromonzi is largely covered by the Highveld Prime Cereal and Cash Crop Resettlement Zone. This zone has some of the most fertile soils in Zimbabwe and enjoys high levels of annual rainfall (mean avaring of 730-1.000 mm), making it suitable for rain-fed crop production. The major crops are maize, tobacco, soya beans and groundnuts which are grown for both food and cash and supplemented by livestock production.Main livelihood activityCereal agriculture, casual labour, petty trading, fishing, gold panning and remittances.Cash crop production of maize, tobacco, soya beans and groundnuts which are grown for both food and cash and supplemented by livestock production.Infrastructure, public services and institutionsChivi North constituency has 30 primary construency has 34 primary and lo secondary schools, whilst Chivi South constituency has 17 primary and seven secondary schools, whilst Chivi South roserch department, 2011). DSS department at district has the overall responsibility of implementation of HSCT with support from Child Protection Committees at ward level.District divided into three constituencies. 			
Dominant religion         Christianity and ancestral worship         Christianity and ancestral worship           CT-OVC beneficiaries**         3 968         2 762           Basic agro- physical context         The District of Chivi falls broadly into two major zones: Mwenezi, Chivi and South Midlands Communal - characterised by low- quality land and low annual rainfall and main livelihood is cereal agriculture; Masvingo Manicaland Middlevid Communal - characterised by low- quality land and low annual rainfall and main livelihood is cereal agriculture; Masvingo Manicaland Middlevid Communal - characterised by low- quality land and low annual rainfall (mean average of 750-1,000 mm), making it suitable for aiternative livelihood sources.         The District of Coro production. The major crops are maize, tobacco, soya beans and groundnuts, supplemented by livestock production.           Main livelihood activity         Cereal agriculture, casual labour, petty trading, fishing, gold panning and remittances.         Cash crop production of maize, tobacco, soya beans and groundnuts, supplemented by livestock production. Households are also engaged in production of garden vegetables, petty trading and casual labour.           Infrastructure, public services and institutions         Chivi North constituency has 30 primary and 15 secondary schools, whilst Chivi constituency has 17 primary and seven secondary schools. There are 11 health facilities and three hospitals in the entire ward (parliament research department, 2011). DSS department at district has the overall responsibility of implementation of HSCT with support from Child Protection Committees at ward level.         District divided into three constituencies. that provide representation at thenational level with three scats in the House of Assemb	-		
religion       Image: construction of the second seco			
CT-OVC beneficiaries**       3 968       2 762         Basic agro- physical context       The District of Chivi falls broadly into two major zones:       The District of Chivi falls broadly into two major zones:       The District of Chivi falls broadly into two major zones:         Mwenezi, Chivi and South Midlands Communal - characterised by low- quality land and low annual rainfall and main livelihood is cereal agriculture;       The District of Goromonzi is largely covered by the Highveld Prime Cereal and Cash Crop Resettlement Zone. This zone has some of the most fertile soils in Zimbabwe and enjoys high levels of annual rainfall (mean average of 750-1,000 mm), making it suitable for alternative livelihood sources.         Main livelihood activity       Careal agriculture, casual labour, petty trading, fishing, gold panning and remittances.       Cash crop production. The major crops are maize, tobacco, soya beans and groundnuts, supplemented by livestock production. The as a so engaged in production of garden vegetables, petty trading and casual labour.         Infrastructure, public services and institutions       Chivi North constituency has 30 primary and 11 secondary schools. There are 11 health facilities and three hospitals in the entire ward (parliament research department, 2011). DSS department at district has the overall responsibility of implementation of HSCT with support from Child Protection Committees at ward level.       District divided into three constituencies. Hat provide representation at the national level with three seats in the House of Assembly. District divided into wards that are headed by councillors. Traditional authority include village heads in villages that report to a headman (overseers of a number of villages within the ward) who in turn are responsibl		chilistianity and aneosital worship	Christianity and aneostial worship
beneficiaries**Image: chick of the production of the provide representation at the neutree ward (partial secondary schools, the neutree ward (partial secondary schools), the neutree ward (partial secondary schools).District divided into three constituencies.Basic governance-leadership structureDistrict divided into wards that are headed by councillors.District divided into wards that are headed by councillors.Traditional authority include villages within the ward) who in ture are responsibility of implementation		3 968	2 762
Basic agrophysical contextThe District of Chivi falls broadly into two major zones: Mwenezi, Chivi and South Midlands Communal - characterised by low- quality land and low annual rainfall and main livelihood is cereal agriculture; Maxingo Manicaland Middleveld Communal - same as above but with drier climatic conditions dictating need for alternative livelihood sources.The District of Goromonzi is largely covered by the Highveld Prime Cereal and Cash crop Resettlement Zone. This zone has some of the most fertile soils in Zimbabwe and enjoys high levels of annual rainfall (mean average of 750-1,000 mm), making it suitable for alternative livelihood sources.Main livelihood activityCereal agriculture, casual labour, petty trading, fishing, gold panning and remittances.Cash crop production of maine, tobacco, soya beans and groundnuts, supplemented by livestock production.Infrastructure, public services and institutionsChivi North constituency has 30 primary and 11 secondary schools and Chivi Central constituency has 71 primary and seven secondary schools. There are 11 health facilities and three hospitals in the entire ward (parliament research department, 2011). DSS department at district has the overall responsibility of implementation of HSCT with support from Child Protection Committees at ward level.District divided into three constituencies. Represented at national parliament by a single seat in the senate and three seats in the House of Assembly. District divided into wards that are headed by councillors. Traditional authority include villages that report to a headman (overseers of a number of villages within the ward) who in turn are responsible to district chiefs.District divided into wards that are headed by councillors.		5 700	2762
physical contexttwo major zones: Mwenezi, Chivi and South Midlands, Communal - characterised by low- quality land and low annual rainfall and main livelihood is cereal agriculture; Massingo Manicaland Middleveld Communal - same as above but with drier climatic conditions dictating need for alternative livelihood sources.by the Highveld Prime Cereal and Cash Crop Resettlement Zone. This zone has some enjoys high levels of annual rainfall (mean average of 750-1,000 mm), making it suitable for rain-fed crop production. The major crops are maize, tobacco, soya beans and groundnuts which are grown for both food and cash and supplemented by livestock production.Main livelihood activityCereal agriculture, casual labour, petty trading, fishing, gold panning and remittances.Cash crop production of maize, tobacco, soya beans and groundnuts, supplemented by livestock production. Households are also engaged in production of garden vegetables, petty trading and casual labour.Infrastructure, secondary schools, whilst Chivi South constituency has 17 primary and seven secondary schools. There are 11 health facilities and three hospitals in the entire ward (parliament research department, 2011). DSS department a district has the overall responsibility of implementation of HSCT with support from Child Protection Committees at ward level.District divided into wards that are headed by councillors. Traditional authority include villages that report to a headman (overseers of a number of villages within the ward) who in turn are responsible to divided into wards that are headed by councillors.District divided into wards that are headed by councillors. Traditional authority include villages hat report to a headman (overseers of a number of villages within the w			
Mwenezi, Chivi and South Midlands Communal - characterised by low- quality land and low annual rainfall and main livelihood is cereal agriculture; Masvingo Manicaland Middleveld Communal - same as above but with drier climatic conditions dictating need for alternative livelihood sources.Crop Resettlement Zone. This zone has some of the most fertile soils in Zimbabwe and enjoys high levels of annual rainfall (mean average of 750-1,000 mm), making it suitable for rain-fed crop production.Main livelihood activityCereal agriculture, casual labour, petty trading, fishing, gold panning and remittances.Cash crop production of maize, tobacco, soya beans and groundnuts, supplemented by livestock production.Infrastructure, public services and institutionsChivi North constituency has 30 primary and 11 secondary schools and Chivi Central constituency has 34 primary and 16 secondary schools. whilst Chivi South constituency has 17 primary and seven secondary schools.There are tn primary and secondary schools.Basic governance- leadership structureDistrict divided into three constituencies that provide representation at the national level with three seats in the House of Assembly.District divided into three constituencies. that provide representation at the antional level with three seats in the House of Assembly.District divided into wards that are headed by councillors. Traditional authority include village heads in villages that report to a headman (overseers of a number of villages within the ward) who in turn are responsible toDistrict divide services at muber of villages within the ward) who in turn are responsible to		•	
Communal - characterised by low- quality land and low annual rainfall and main livelihood is cereal agriculture; Masvingo Manicaland Middleveld Communal - same as above but with drier climatic conditions dictaing need for alternative livelihood sources.of the most fertile soils in Zimbabwe and enjoys high levels of annual rainfall (mean average of 750-1,000 mm), making it suitable for rain-fed crop production. The major crops are maize, tobacco, soya beans and groundnuts which are grown for both food and cash and supplemented by livestock production.Main livelihood activityCereal agriculture, casual labour, petty trading, fishing, gold panning and remittances.Cash crop production of maize, tobacco, soya beans and groundnuts, supplemented by livestock production.Infrastructure, public services and institutionsChivi North constituency has 30 primary and 11 secondary schools and Chivi Central constituency has 32 primary and lo f secondary schools. There are 11 health facilities and three hospitals in the entire ward (parliament research department, 2011). DSS department at district has the overall responsibility of implementation of HSCT with support from Child Protection Committees at ward level.District divided into three constituencies. Represented at national parliament by a single leader with three seats in the House of Assembly. District divided into wards that are headed by councillors. Traditional authority include village heads in villages that report to a headman (overseers of a number of villages within the ward) who in turn are responsible to district chiefs.District divide seas in villages within the wardy who in turn are responsible to	physical context		
quality land and low annual rainfall and main livelihood is cereal agriculture; Masingo Manicaland Middleveld Communal – same as above but with drier climatic conditions dictating need for alternative livelihood sources.enjoys high levels of annual rainfall (mean average of 750-1,000 nm), making it suitable for rain-fed crop production. The major crops are maize, tobacco, soya beans and groundnuts which are grown for both food and cash and supplemented by livestock productionMain livelihood activityCereal agriculture, casual labour, petty trading, fishing, gold panning and remittances.Cash crop production of maize, tobacco, soya beans and groundnuts, supplemented by livestock production. Households are also engaged in production of garden vegetables, petty trading and casual labour.Infrastructure, public services and institutionsChivi North constituency has 30 primary and 11 secondary schools and Chivi Contral constituency has 14 primary and 16 secondary schools, There are 11 health facilities and three hospitals in the entire ward (parliment research department, 2011). DSS department at district has the overall responsibility of implementation of HSCT with support from Child Protection Committees at ward level.District divided into three constituencies. Represented at national parliament ty a single seat in the seats in the House of Assembly. District divided into wards that are headed by councillors. Traditional authority include village heads in villages that reports to a headman (overseers of a number of villages within the ward) who in turn are responsible to disges within the ward) who in turn are responsible to disges within the ward) who in turn are responsible to disges within the ward) who in turn are responsible to dilag			
main livelihood is cereal agriculture; Masvingo Manicaland Middleveld Communal – same as above but with drier climatic conditions dictating need for alternative livelihood sources.average of 750-1,000 mm), making it suitable for rain-fed crop production. The major crops are maize, tobacco, soya beans and groundnuts which are grown for both food and cash and supplemented by livestock production.Main livelihood activityCereal agriculture, casual labour, petty trading, fishing, gold panning and remittances.Cash crop production of maize, tobacco, soya beans and groundnuts, supplemented by livestock production.Infrastructure, public services and institutionsChivi North constituency has 30 primary and 11 secondary schools and Chivi Central constituency has 34 primary and 16 secondary schools. There are 11 health facilities and three hospitals in the entire ward (parliament research department, 2011). DSS department at district has the overall responsibility of implementation of HSCT with support from Child Protection Committees at ward level.District divided into three constituencies that provide representation at the national level with three seats in the House of Assembly. District divided into wards that are headed by councillors. Traditional authority include village heads in villages that report to a headman (overseers of a number of villages within the ward) who in turn are responsible to diages within the ward) who in turn are responsible to diages within the ward) who in turn are responsible to disges within the ward) who in turn are responsible to diages within <b< th=""><th></th><th></th><th></th></b<>			
Masvingo Manicaland Middleveld Communal – same as above but with drier climatic conditions dictating need for alternative livelihood sources.for rain-fed crop production. The major crops are maize, tobacco, soya beans and groundnuts which are grown for both food and cash and supplemented by livestock production.Main livelihood activityCereal agriculture, casual labour, petty trading, fishing, gold panning and remittances.for rain-fed crop production. The major crops are maize, tobacco, soya beans and groundnuts which are grown for both food and cash and supplemented by livestock production. Households are also engaged in production of garden vegetables, petty trading and casual labour.Infrastructure, public services and institutionsChivi North constituency has 30 primary and 11 secondary schools and Chivi Central constituency has 34 primary and secondary schools. There are 11 health facilities and three hospitals in the entire ward (parliament research department, 2011). DSS department at district has the overall responsibility of implementation of HSCT with support from Child Protection Committees at ward level.District divided into three constituencies. Represented at national parliament by a single seat in the senate and three seats in the House of Assembly. District divided into wards that are headed by councillors. Traditional authority include village heads in villages that repons of a number of villages within the ward) who in turn are responsible to dispersented to district chiefs.			
Communal – same as above but with drier climatic conditions dictating need for alternative livelihood sources.The major crops are maize, tobacco, soya beans and groundnuts which are grown for both food and cash and supplemented by livestock production.Main livelihood activityCereal agriculture, casual labour, petty trading, fishing, gold panning and remittances.Cash crop production of maize, tobacco, soya beans and groundnuts, supplemented by livestock production. Households are also engaged in production of garden vegetables, petty trading and casual labour.Infrastructure, public services and institutionsChivi North constituency has 30 primary and 11 secondary schools and Chivi Central constituency has 34 primary and 16 secondary schools. There are 11 health facilities and three hospitals in the entire ward (parliament research department, 2011). DSS department at district has the overall responsibility of implementation of HSCT with support from Child Protection Committees at ward level.District divided into three constituencies. Represented at national parliament by a single seat in the senate and three seats in the House of Assembly. District divided into wards that are headed by councillors. Traditional authority include village heads in villages that report to a headman (overseers of a number of villages within the ward) who in turn are responsible toDistrict divide into wards that are headed by councillors.			
drier climatic conditions dictating need for alternative livelihood sources.beans and groundnuts which are grown for both food and cash and supplemented by livestock production.Main livelihood activityCereal agriculture, casual labour, petty trading, fishing, gold panning and remittances.Central constituency has 30 primary and 11 secondary schools and Chivi Central constituency has 34 primary and 16 secondary schools, whilst Chivi South constituency has 17 primary and seven secondary schools. There are 11 health facilities and three hospitals in the entire ward (parliament research department, 2011). DSS department at district has the overall responsibility of implementation of HSCT with support from Child Protection Committees at ward level.District divided into three constituencies. Represented at national partice divided into wards that are headed by councillors. Traditional authority include village heads in villages that report to a headman (overseers of a number of villages within the ward) who in turn are responsible toDistrict divided into wards that are headed by councillors. Traditional authority include villages within the ward) who in turn are responsible to			
for alternative livelihood sources.both food and cash and supplemented by livestock production.Main livelihood activityCereal agriculture, casual labour, petty trading, fishing, gold panning and remittances.both food and cash and supplemented by livestock production.Infrastructure, public services and institutionsChivi North constituency has 30 primary and 11 secondary schools and Chivi Central constituency has 34 primary and 16 secondary schools.There are ten primary schools and nine secondary schools.Infrastructure, public services and institutionsChivi North constituency has 34 primary and 16 secondary schools.There are 11 health facilities and three hospitals in the entire ward (parliament research department, 2011). DSS department at district has the overall responsibility of implementation of HSCT with support from Child Protection Committees at ward level.District divided into three constituenceiss. Represented at national parliament by a single seat in the senate and three seats in the House of Assembly. District divided into wards that are headed by councillors. Traditional authority include village heads in villages that report to a headman (overseers of a number of villages within the ward) who in turn are responsible to ther are responsible to district chiefs.District divided into three constituencies at murd level.			
Main livelihood activityCereal agriculture, casual labour, petty trading, fishing, gold panning and remittances.livestock production.Infrastructure, public services and institutionsChivi North constituency has 30 primary and 11 secondary schools and Chivi Central constituency has 34 primary and 16 secondary schools, whilst Chivi South constituency has 17 primary and seven secondary schools.There are ten primary schools and nine secondary schools.There are 11 health facilities and three hospitals in the entire ward (parliament research department, 2011). DSS department at district has the overall responsibility of implementation of HSCT with support from Child Protection Committees at ward level.District divided into three constituencies. Represented at national parliament by a single sea in the seate and three seats in the House of Assembly.District divided into wards that are headed by councillors. Traditional authority include village heads in villages that report to a headman (overseers of a number of villages within the ward) who in turn are responsible to thar are responsible to there are sponsible to thar are responsible to district chiefs.District chiefs.			
Main livelihood activityCereal agriculture, casual labour, petty trading, fishing, gold panning and remittances.Cash crop production of maize, tobacco, soya beans and groundnuts, supplemented by livestock production. Households are also engaged in production of garden vegetables, petty trading and casual labour.Infrastructure, public services and institutionsChivi North constituency has 30 primary and 11 secondary schools and Chivi Central constituency has 34 primary and 16 secondary schools, whilst Chivi South constituency has 17 primary and seven secondary schools. There are 11 health facilities and three hospitals in the entire ward (parliament research department, 2011). DSS department at district has the overall responsibility of implementation of HSCT with support from Child Protection Committees at ward level.District divided into three constituencies that provide representation at the national level with three seats in the House of Assembly.District divided into wards that are headed by councillors. Traditional authority include village heads in villages that report to a headmann (overseers of a number of villages within the ward) who in turn are responsible toDistrict chiefs.		for alternative livelihood sources.	
activitycasual labour, petty trading, fishing, gold panning and remittances.beans and groundnuts, supplemented by livestock production. Households are also engaged in production of garden vegetables, petty trading and casual labour.Infrastructure, public services and institutionsChivi North constituency has 30 primary and 11 secondary schools and Chivi Central constituency has 34 primary and 16 secondary schools. whilst Chivi South constituency has 17 primary and seven secondary schools. There are 11 health facilities and three hospitals in the entire ward (parliament research department, 2011). DSS department at district has the overall responsibility of implementation of HSCT with support from Child Protection Committees at ward level.District divided into three constituencies that provide representation at the national level with three seats in the House of Assembly.District divided into wards that are headed by councillors. Traditional authority include village heads in villages that report to a headmann (overseers of a number of villages within the ward) who in turn are responsible toDistrict divide with we are versensible to istrict chiefs.			
panning and remittances.livestock production. Households are also engaged in production of garden vegetables, petty trading and casual labour.Infrastructure, public services and institutionsChivi North constituency has 30 primary and 11 secondary schools and Chivi Central constituency has 34 primary and 16 secondary schools, whilst Chivi South constituency has 17 primary and seven secondary schools. There are 11 health facilities and three hospitals in the entire ward (parliament research department, 2011). DSS department at district has the overall responsibility of implementation of HSCT with support from Child Protection Committees at ward level.District divided into three constituencies. that provide representation at the national level with three seats in the House of Assembly. District divided into wards that are headed by councillors. Traditional authority include village heads in villages that report to a headman (overseers of a number of villages within the ward) who in turn are responsible toDistrict chiefs.			
Infrastructure, public services and institutionsChivi North constituency has 30 primary and 11 secondary schools and Chivi Central constituency has 34 primary and 16 secondary schools, whilst Chivi South constituency has 17 primary and seven secondary schools. There are 11 health facilities and three hospitals in the entire ward (parliament research department, 2011). DSS department at district has the overall responsibility of implementation of HSCT with support from Child Protection Committees at ward level.Households are also engaged in production of garden vegetables, petty trading and casual labour.Basic governance- leadership structureDistrict divided into three constituencies that provide representation at the national level with three seats in the House of Assembly. District divided into wards that are headed by councillors. Traditional authority include village heads in villages that report to a headman (overseers of a number of villages within the ward) who in turn are responsible toDistrict chiefs.	activity		
Infrastructure, public services and institutionsChivi North constituency has 30 primary and 11 secondary schools and Chivi Central constituency has 34 primary and 16 secondary schools, whilst Chivi South constituency has 17 primary and seven secondary schools. There are 11 health facilities and three hospitals in the entire ward (parliament research department, 2011). DSS department at district has the overall responsibility of implementation of HSCT with support from Child Protection Committees at ward level.There are 11 health facilities and three hospitals in the entire ward (parliament research department, 2011). DSS department at district has the overall responsibility of implementation of HSCT with support from Child Protection Committees at ward level.District divided into three constituencies. Represented at national parliament by a single seat in the senate and three seats in the House of Assembly. District divided into wards that are headed by councillors. Traditional authority include village heads in villages that report to a headman (overseers of a number of villages within the ward) who in turn are responsible toDistrict chiefs.InfrastructureChivi North constituencies of a number of villages within the ward) who in turn are responsible to district chiefs.District divide into wards that are headed by councillors.		panning and remittances.	1
Infrastructure, public services and institutionsChivi North constituency has 30 primary and 11 secondary schools and Chivi Central constituency has 34 primary and 16 secondary schools, whilst Chivi South constituency has 17 primary and seven secondary schools. There are 11 health facilities and three hospitals in the entire ward (parliament research department, 2011). DSS department at district has the overall responsibility of implementation of HSCT with support from Child Protection Committees at ward level.There are to primary and seven secondary schools. There are 11 health facilities and three hospitals in the entire ward (parliament research department, 2011). DSS department at district has the overall responsibility of implementation of HSCT with support from Child Protection Committees at ward level.Tistrict divided into three constituencies. Represented at national parliament by a single seat in the senate and three seats in the House of Assembly. District divided into wards that are headed by councillors. Traditional authority include village heads in villages that report to a headman (overseers of a number of villages within the ward) who in turn are responsible toDistrict divide village heads in villages within the ward) who in turn are responsible to with the senate and three seats in the word) who in turn are responsible to			
Infrastructure, public services and institutionsChivi North constituency has 30 primary and 11 secondary schools and Chivi Central constituency has 34 primary and 16 secondary schools, whilst Chivi South constituency has 17 primary and seven secondary schools. There are 11 health facilities and three hospitals in the entire ward (parliament research department, 2011). DSS department at district has the overall responsibility of implementation of HSCT with support from Child Protection Committees at ward level.There are ten primary schools and nine secondary schools in Goromonzi District. No information on health facilities available. DSS department at district has the overall responsibility of implementation of HSCT with support from Child Protection Committees at ward level.There are to primary schools and nine secondary schools in Goromonzi District. No information on health facilities available. DSS department at district has the overall responsibility of implementation of HSCT with support from Child Protection Committees at ward level.Basic governance- leadership structureDistrict divided into three constituencies. that provide representation at the national level with three seats in the House of Assembly. District divided into wards that are headed by councillors. Traditional authority include village heads in villages that report to a headman (overseers of a number of villages within the ward) who in turn are responsible to it urn are responsible to district chiefs.There are ten primary schools and nine secondary schools in Goromonzi District. No information on health facilities available. DSS department at district has the overall responsibility of implementation of HSCT with support from Child Protection Committees at ward level.B			
public services and institutionsand 11 secondary schools and Chivi Central constituency has 34 primary and 16 secondary schools, whilst Chivi South constituency has 17 primary and seven secondary schools. There are 11 health facilities and three hospitals in the entire ward (parliament research department, 2011). DSS department at district has the overall responsibility of implementation of HSCT with support from Child Protection Committees at ward level.secondary schools in Goromonzi District. No information on health facilities available. DSS department at district has the overall responsibility of implementation of HSCT with support from Child Protection Committees at ward level.secondary schools in Goromonzi District. No information on health facilities available. DSS department at district has the overall responsibility of implementation of HSCT with support from Child Protection Committees at ward level.Basic governance- leadership structureDistrict divided into three constituencies. that provide representation at the national level with three seats in the House of Assembly. District divided into wards that are headed by councillors. Traditional authority include village heads in villages that report to a headman (overseers of a number of villages within the ward) who in turn are responsible toDistrict chiefs.	<b>T</b> 0 1 1		
and institutionsCentral constituency has 34 primary and 16 secondary schools, whilst Chivi South constituency has 17 primary and seven secondary schools. There are 11 health facilities and three hospitals in the entire ward (parliament research department, 2011). DSS department at district has the overall responsibility of implementation of HSCT with support from Child Protection Committees at ward level.No information on health facilities available. DSS department at district has the overall responsibility of implementation of HSCT with support from Child Protection Committees at ward level.No information on health facilities available. DSS department at district has the overall responsibility of implementation of HSCT with support from Child Protection Committees at ward level.No information on health facilities available. DSS department at district has the overall responsibility of implementation of HSCT with support from Child Protection Committees at ward level.Basic governance- leadership structureDistrict divided into three constituencies. that provide representation at the national level with three seats in the House of Assembly. District divided into wards that are headed by councillors. Traditional authority include village heads in villages that report to a headman (overseers of a number of villages within the ward) who in turn are responsible toNo information on health facilities available. District divided into three out of the seats in the House of Assembly. District divided into wards that are headed by councillors. Traditional authority include village heads in villages that report to a headman (overseers of a number of villages within the ward) who in turn are responsible toNo information on health facilities available. Distri			
16 secondary schools, whilst Chivi South constituency has 17 primary and seven secondary schools. There are 11 health facilities and three hospitals in the entire ward (parliament research department, 2011). DSS department at district has the overall responsibility of implementation of HSCT with support from Child Protection Committees at ward level.DSS department at district has the overall responsibility of implementation of HSCT with support from Child Protection Committees at ward level.DSS department at district has the overall responsibility of implementation of HSCT with support from Child Protection Committees at ward level.DSS department at district has the overall responsibility of implementation of HSCT with support from Child Protection Committees at ward level.District divided into three constituencies. Represented at national parliament by a single seat in the seats in the House of Assembly.District divided into wards that are headed by councillors. Traditional authority include village heads in villages that report to a headman (overseers of a number of villages within the ward) who in turn are responsible toDistrict divide village heads in villages that report to a headman (overseers of a number of villages within the ward) who in turn are responsible toDistrict chiefs.			
<ul> <li>constituency has 17 primary and seven secondary schools. There are 11 health facilities and three hospitals in the entire ward (parliament research department, 2011). DSS department at district has the overall responsibility of implementation of HSCT with support from Child Protection Committees at ward level.</li> <li>Basic governance-leadership structure</li> <li>District divided into three constituencies that provide representation at the national level with three seats in the House of Assembly. District divided into wards that are headed by councillors. Traditional authority include village heads in villages that report to a headman (overseers of a number of villages within the ward) who in turn are responsible to</li> </ul>	and institutions		
secondary schools.support from Child Protection Committees at ward level.There are 11 health facilities and three hospitals in the entire ward (parliament research department, 2011).ward level.DSS department at district has the overall responsibility of implementation of HSCT with support from Child Protection Committees at ward level.bistrict divided into three constituenciesBasic governance- leadershipDistrict divided into three constituencies that provide representation at the national level with three seats in the House of Assembly.District divided into wards that are headed by councillors.District divided into wards that are 			
There are 11 health facilities and three hospitals in the entire ward (parliament research department, 2011). DSS department at district has the overall responsibility of implementation of HSCT with support from Child Protection Committees at ward level.ward level.Basic governance- leadership structureDistrict divided into three constituencies that provide representation at the national level with three seats in the House of Assembly. District divided into wards that are headed by councillors. Traditional authority include village heads in villages that report to a headman (overseers of a number of villages within the ward) who in turn are responsible toDistrict divided into three that report do a headman villages within the ward) who in turn are responsible to			
hospitals in the entire ward (parliament research department, 2011). DSS department at district has the overall responsibility of implementation of HSCT with support from Child Protection Committees at ward level.Implementation of HSCT with support from Child Protection Committees at ward level.Basic governance- leadership structureDistrict divided into three constituencies that provide representation at the national level with three seats in the House of Assembly.District divided into wards that are headed by councillors.District divided into wards that are headed by councillors.District divided into wards that are heads in villages that report to a headman (overseers of a number of villages within the ward) who in turn are responsible toTraditional authority include village turn are responsible to			
research department, 2011). DSS department at district has the overall responsibility of implementation of HSCT with support from Child Protection Committees at ward level.District divided into three constituenciesBasic governance- leadershipDistrict divided into three constituencies that provide representation at the national level with three seats in the House of Assembly.District divided into wards that are headed by councillors. Traditional authority include village heads in villages that report to a headman (overseers of a number of villages within the ward) who in turn are responsible toDistrict divide village that provide representation at the national poistrict divided into wards that are headed by councillors.District divided into wards that are headman (overseers of a number of villages within turn are responsible toDistrict divide village that report to a headman turn are responsible to			wald level.
DSS department at district has the overall responsibility of implementation of HSCT with support from Child Protection Committees at ward level.Image: Committee constituencies District divided into three constituenciesBasic governance- leadershipDistrict divided into three constituencies that provide representation at the national level with three seats in the House of Assembly.District divided into wards that are headed by councillors.District divided into wards that are headed by councillors.District divided into wards that are headed by councillors.District divided village heads in villages that report to a headman (overseers of a number of villages within the ward) who in turn are responsible toTraditional authority chilages turn are responsible toTraditional commitment turn are responsible to			
overall responsibility of implementation of HSCT with support from Child Protection Committees at ward level.Implementation of HSCT with support from Child Protection Committees at ward level.Basic governance- leadership structureDistrict divided into three constituencies that provide representation at the national level with three seats in the House of Assembly.District divided into wards that are headed by councillors.District divided into wards that are headed by councillors.District divided into wards that are heads in villages that report to a headman (overseers of a number of villages within the ward) who in turn are responsible toDistrict chiefs.			
of HSCT with support from Child Protection Committees at ward level.District divided into three constituenciesBasic governance- leadership structureDistrict divided into three constituenciesDistrict divided into three constituenciesleadership structurethat provide representation at the national level with three seats in the House of Assembly.District divided into wards that are headed by councillors.Represented at national parliament by a single seat in the senate and three seats in the House of AssemblyDistrict divided into wards that are headed by councillors.District divided into wards that are heads in villages that report to a headman (overseers of a number of villages within the ward) who in turn are responsible toTraditional authority include village number of villages within the ward) who in turn are responsible to			
Protection Committees at ward level.Image: Protection Committees at ward level.Basic governance- leadershipDistrict divided into three constituencies that provide representation at the national level with three seats in the House of Assembly.District divided into wards that are of AssemblyDistrict divided into wards that are headed by councillors.District divided into wards that are heads in villages that report to a headman (overseers of a number of villages within the ward) who in turn are responsible toDistrict clivide village villages within the ward) who in turn are responsible to			
Basic governance- leadershipDistrict divided into three constituencies that provide representation at the national level with three seats in the House of Assembly. District divided into wards that are headed by councillors.District divided into wards that are headed by councillors. Traditional authority include village heads in villages that report to a headman (overseers of a number of villages within the ward) who in turn are responsible toDistrict divided into three constituencies. Represented at national parliament by a single seat in the senate and three seats in the House of Assembly District divided into wards that are headed by councillors. Traditional authority include village heads in villages that report to a headman (overseers of a number of villages within the ward) who in turn are responsible toDistrict divided into three constituencies. Represented at national parliament by a single seat in the senate and three seats in the House of Assembly District divided into wards that are headed by councillors. Traditional authority include village heads in villages that report to a headman (overseers of a number of villages within turn are responsible to			
governance- leadershipthat provide representation at the national level with three seats in the House of Assembly.Represented at national parliament by a single seat in the senate and three seats in the House of AssemblyDistrict divided into wards that are headed by councillors.District divided into wards that are headed by councillors.District divided into wards that are headed by councillors.Traditional authority include village heads in villages that report to a headman (overseers of a number of villages within the ward) who in turn are responsible toTraditional authority include village number of villages within the ward) who in turn are responsible to	Basic		District divided into three constituencies
leadership structurelevel with three seats in the House of Assembly.seat in the senate and three seats in the House of AssemblyDistrict divided into wards that are headed by councillors. Traditional authority include village heads in villages that report to a headman (overseers of a number of villages within the ward) who in turn are responsible toseat in the senate and three seats in the House of AssemblyDistrict divided into wards that are headed by councillors. Traditional authority include village heads in villages that report to a headman (overseers of a number of villages within the ward) who in turn are responsible toseat in the senate and three seats in the House of AssemblyDistrict divided into wards that are headed by councillors. Traditional authority include village heads in villages that report to a headman (overseers of a number of villages within the ward) who in turn are responsible tomumber of villages within the ward) who in turn are responsible to			
structureAssembly.of AssemblyDistrict divided into wards that are headed by councillors.District divided into wards that are headed by councillors.Traditional authority include village heads in villages that report to a headman (overseers of a number of villages within the ward) who in turn are responsible toof AssemblyDistrict divided into wards that are councillors.District divided into wards that are headed by councillors.Traditional authority include village heads in villages that report to a headman (overseers of a number of villages within the ward) who in turn are responsible toTraditional authority include village turn are responsible to district chiefs.	8		
District divided into wards that are headed by councillors.District divided into wards that are headed by councillors.Traditional authority include village heads in villages that report to a headman (overseers of a number of villages within the ward) who in turn are responsible toDistrict divided into wards that are headed by councillors.Image: District divided into wards that are headed by councillors.Traditional authority include village heads in villages that report to a headman number of villages within turn are responsible toTraditional authority include village heads in villages that report to a headman number of villages within the ward) who in turn are responsible to	-		
headed by councillors.councillors.Traditional authority include village heads in villages that report to a headman (overseers of a number of villages within the ward) who in turn are responsible toTraditional authority include village heads in villages that report to a headman (overseers of a number of villages within the ward) who in turn are responsible to		-	•
Traditional authority include village heads in villages that report to a headman (overseers of a number of villages within the ward) who in turn are responsible toTraditional authority include village heads in villages that report to a headman (overseers of a number of villages within the ward) who in turn are responsible to			
heads in villages that report to a headman (overseers of a number of villages within the ward) who in turn are responsible tovillages that report to a headman (overseers of a number of villages within the ward) who in turn are responsible to			
(overseers of a number of villages within the ward) who in turn are responsible tonumber of villages within the ward) who in turn are responsible to district chiefs.			
the ward) who in turn are responsible to turn are responsible to district chiefs.			
district chiefs.			
Socio-cultural Most important social networks are kin- Most important social networks are kin-based	Socio-cultural	Most important social networks are kin-	Most important social networks are kin-based
characteristics based relations. Churches also play a relations. Churches also play a central role in			
central role in these communities. these communities.			
Society is a patrilineal one. Society is a patrilineal one.			
Friends, neighbours and wider Friends, neighbours and wider community also			Friends, neighbours and wider community also
community also provide networks provide networks entrenched in tradition and			
entrenched in tradition and reciprocity. reciprocity.			
Customary law disadvantages women in Kin-based relationships are weaker in resettled			

relation to an inherence that is skewe toward male members of the househo or wider family.	
*2002 population census **based on beneficiary list provide by DSS	

### Table 2.3 Sub-location profile summary

	Masvingo province			Mashonaland East province			
	Chivi District		Masvingo District	Goromonzi District		Seke District	
Research communities	Ward 7	Ward 32	Ward 1	Ward 21	Ward 11	Ward 4	
Market access	Close to the main roads.	There are two small business centres within the ward but the main markets are further away.	Away from main roads and markets.	Fragmented markets, main shopping point outside of the ward.	Close to main markets.	Close to integrated markets.	
CT-OVC beneficiary households*	141	102	N/A	27	176	N/A	
Main livelihoods	Farming and I farm or as cas	norticulture eith ual labour.	er in own	Farming and horticulture either farm or as casual labour; livestoo			
Infra-structure, public services and institutions	Two primary schools, one secondary (up to Ordinary level). There is no clinic or hospital in ward. There are four dams and one dip tank for animals. There are main business centres spread across the ward.	Four schools, two business centres, four dams, one dip tank. No health facilities in ward.	No public information available.	Three primary schools and a secondary school which is currently under construction. Most students cross over to Ward 22 to attend another secondary school. No health facilities in ward.	Three shopping centres in the ward and the growth point is just outside the ward. There are two health facilities, three primary schools and one secondary school.	Relatively high number of NGOs.	
* based on beneficiar	ry list provide b	y DSS					

### 2.1 Chivi District, Masvingo Province

#### **District context**

Chivi District is within Masvingo Province (see Figure 2.1). It is bordered by urban Masvingo to the east and Mwenezi District to the south. The District Service Centre is 65 km south west of Masvingo, the provincial capital. Chivi is a semi-arid district with low quality soils. In contrast to Goromonzi, Chivi is a highly food insecure area with 22–28 percent of households being food insecure.

The district of Chivi falls broadly into two major zones:

- Masvingo Manicaland Middleveld Communal
- Mwenezi, Chivi and South Midlands Communal

**Masvigo Manicaland Middlevel Communal,** in the north of the district, is characterized by low-quality land and low annual rainfall. The main livelihood in the area is cereal-based agricultural production. But insufficient rains means that households also rely on other livelihood activities which include some cash cropping that require less water (groundnuts, round nuts and cotton), animal husbandry, fishing activity in the dams and lake, gold panning, selling of wild fruit and handicrafts (basketry), casual work in big commercial farms and remittances from migratory labour within and outside Zimbabwe.<sup>21</sup>

The main livelihood in **Mwenezi**, **Chivi and South Midlands Communal** zone in the south of the district is also agriculture, but the dry climatic conditions here also dictate the need for other livelihood activities that include animal husbandry, mining (including gold panning), casual work in irrigated commercial farms, fishing and also remittances.

Although most households rely on their own crop production as their main source of food, repeated dry seasons in recent years has resulted in higher food insecurity and reliance on markets for purchase of food.<sup>22</sup>

#### **Community context**

Within Chivi District, two wards were selected for research. These were wards 7 and 32.

Ward 7 is a relatively well market-integrated ward in Chivi District. It is comprised of 20 villages which are officially registered and five villages that emerged after reconfiguration of villages in the ward. Social infrastructure includes two primary schools and one secondary (up to 'Ordinary Level'), which is further away from the village households. There is no clinic or hospital in Ward 7 and people travel to the neighboring wards or to the district hospital for treatment.

Local physical infrastructure includes a main road servicing the Chivi-Mandamabwe highway and a few gravel roads leading to business centres and some villages. There are four dams –

<sup>&</sup>lt;sup>21</sup> The Zimbabwe Vulnerability Assessment Committee (ZIMVAC) (2010), *Zimbabwe Livelihoods Zone Profiles*, February.

<sup>&</sup>lt;sup>22</sup> ZIMVAC (2010) op cit.

Benson, Matowe, Mataranyika and Chindandimano – whose water levels begin receding from early August and are completely dried up by mid-October, creating challenges for households and livestock for access and use. The nearest water source during the drier periods is the Tubwe Dam in Ward 8 which has longer periods of water retention. Three main business centres are spread across the ward; one of which is closer to the main highway. The business enterprises such as shops and grinding mills are reportedly owned by external business persons from other wards. Very few businesses are owned by local residents from Ward 7. A few tuck shops are located on the school premises. Social networks are organised around affiliation to churches which play a critical role in shaping the moral essence of the community. Among the churches in the ward are SDA, RCZ, Methodist and Roman Catholic.

Each ward is headed by an elected councillor. A number of local governance structures exist within the ward including a full council, ward assemblies and village assemblies. The ward assembly is chaired by a village head and comprising all village heads and the ward councillors. The technical work of the committee is undertaken by ward development committees, chaired by a ward councillor. Wards are made up of village assemblies chaired by village heads and based on universal participation. Technical matters are addressed by a committee chaired by the village head. The village head is the lowest level of traditional authority governing at the village level and reporting to the headman at the ward level and other chief(s) within the district. It must be noted that the hereditary chieftainships within the ward do not often coincide with boundaries of the ward.<sup>23</sup>

A well-being analysis with community leaders indicated widespread poverty in the community, with close to 80 percent of community members (see Table 2.4) defined as poor. The poor population was characterised as those with no livelihood sources or assets and households headed by the elderly or by children.

<sup>&</sup>lt;sup>23</sup> Makumbe. J, Local Authorities and traditional leadership, Ch 4, in *Local government reform in Zimbabwe: A policy dialogue*, 2010

# Table 2.4Community well-being analysis, conducted by Child Protection<br/>Committee members and teachers, Ward 7, Chivi District

Wealth Category	Very Wealthy (' <i>Mhene</i> ')	The better off, but not very	Poor ('joma oongego')	
		rich or very poor ('Varinani')		
		( ,		
Percentage of population (percent)*	0	21	79	
Within HSCT	None in ward.	There were some people	Most of the beneficiaries	
Program		from this group. They noted teachers' wives and able-bodieds young ladies** in the HSCT	come from this group.	
Characteristics	A community member who is able to contribute to a business.	Comprised of civil servants, e.g. teachers, nurses.	<i>Havana chavo</i> – they don't have anything of their own e.g. no income and no	
	Owns 20 head of cattle or more.	Own small businesses such as tuck shops. Own a few cattle (approximately five) and	assets, suchas livestock, chickens or goats.	
	Has plenty of money.		They survive on <i>maricho</i> (casual labour)	
	Owns business enterprises e.g. shops or grinding mills.	small livestock – goats, indigenous chickens.	There are orphan- and child- headed households.	
	Has a state of the art house, <i>'musha</i>	They travel on foot most of the time.	The elderly look after their grandchildren.	
	<i>unoonekera</i> ', which means a house that literally shows one's wealthy		They include the sick, bedridden and chronically ill.	
	status. Must have acquired a lot of personal assets – for		They included disabled and mentally challenged members.	
	example, own a car. Should have electricity.		Most of these households are labour constrained, due to sickness, old age and young age.	

Notes: \*The percentage of population in each wealth category is based on a proportional pilling exercise where key informants were asked to allocate 100 stones representing the entire ward across the different wealth categories. \*\* Being young and able bodied does not mean a beneficiary is ineligible as they may be taking care of many dependents or caring for a chronically ill member, however they must be poor (see targeting section).

Livelihood analysis with a group of non-beneficiary males in the ward showed most community members to be reliant on farming, horticulture and casual labour as their main sources of livelihood. Some households also relied on vending and a very small proportion on gold panning.

**Ward 32** is a less well market-integrated ward in Chivi District. The ward comprises 20 villages. It has two main shopping centres in Berejena and Razi, two primary schools and two secondary schools. There are also four dams in the area that provide sufficient water for horticulture, although current water levels are very low, affecting household horticulture activities. The most populated areas in the community are around the two shopping centres. The poor and rich live amongst one another and are not concentrated in any particular areas.

Christianity is the main religion in the community and the main denominations are the Roman Catholic and Dutch Reform churches.

The majority of community members in rural areas are members of one of these churches.

There are a limited number of NGOs in the community. These include Zienzele, Caritas and a government-run grain loan scheme. The Zienzele project supports women's livelihood groups (basketry) and provides payments for school fees of their children. Caritas provides children with sanitary items. The grain loan scheme provides households with 50 kg of grain for USD 2. In the previous year there was a school feeding programme which provided children porridge in the school (through the WFP) but this year it was not carried out.

As in ward 7, local key informants estimated high levels of poverty in the ward (see Table 2.5). The 'very poor' were characterized as those with no assets, poor housing, and no food and were reliant on well-wishers for support. The 'poor' too had limited assets – "a few chickens" – that they could sell to buy soap and sugar and had "one meal a day". What differentiated the poor from the very poor was their greater ability to engage in casual labour to meet their subsistence needs. Despite very high levels of poverty, many of the beneficiaries in this ward were viewed as non-deserving. As shown in Table 2.5, 47 percent of HSCT households were reported to come from the middle income group. This is further highlighted in section 3.4.1.

# Table 2.5Community well-being analysis, conducted by Child Protection<br/>Committee members and teachers, Ward 32, Chivi District

Wealth	Vakafuma – Rich	Varinani –	Vanotambura –	Vanotamburisa – Very
Category	<i>vakajuma</i> – Kich	Middle	Poor	Poor
Percentage of	2	16	40	42
population*				
Percentage	0	47	20	33
within HSCT				
Program	771 1 1	<b>T</b> 1 1 C .		
Characteristics	They have shops,	They have five to	They rely on	No proper houses " <i>Ndo</i>
	but there is	six head of cattle	m <i>aricho</i> (casual	bedhuru ndopekurara
	nothing in them.	per household.	labour).	Zvese ipapo, anongova munhu"/"The bedroom
	The car at home is	Good houses;	They have small	and kitchen are one and
	on the stones.	some houses	livestock such as	the same."
	They have better	made of bricks	chickens and sell	
	houses made of	and thatched.	them to buy soap	These persons are are
	bricks and	They can pay	or sugar.	practically nobodies.
	asbestos roofing.	school fees.	They are not able	There is no food; they
	They have oxen	They can afford	to pay school	rely on gifts from well-
	carts (scotch	two meals a day	fees.	wishers and at most will
	carts).	<i>"Hakona 3</i>	They can afford	have one meal a day, be
	,	mameals mwanangu	one meal per day.	it in morning or evening,
	They have cattle.		· ·	depending on well-
	Some of the	asikana pasika	Some are farmers	wishers.
	houses have	vaenzi"/"If we	but the area is	Their clothes are torn.
	fences.	have visitors we	drought stricken.	Their children are not
	They are able to	can make	Some of the	educated; they engage in
	pay school fees	arrangements for	children on the	maricho from early age.
	and send their	three meals, but	BEAM.	
	children to school.	usuallytwo"	They are almost	Some cannot engage in
	Even the richast	Some of them are	the same as the	any form of labour as
	Even the richest, are rich just in	on salary (civil	very poor and not	they are very old.
	name and in	servants).	part of many	'Vazukuru', or
	general most	They can afford to	groups.	grandchildren, are the
	people in this area	buy fertilisers.	What separates	breadwinners.
	are very poor.	-	the poor from	They cannot give
			very poor is the	offerings in church.
			ability to provide	They cannot join social
			labour; otherwise	networks or groupings
			they are just the	such as burial societies
			same.	because they cannot
				afford the membership
				fees.
				They stand on their own.

Notes: \*The percentage of population in each wealth category is based on a proportional pilling exercise where key informants were asked to allocate 100 stones representing the entire ward across the different wealth categories. \*\* Being young and able bodied does not mean an beneficiary is ineligible as they may be taking care of many dependents or caring for a chronically ill member, however they must be poor (see targeting section).

The main livelihoods in the community according to a group of female non-beneficiaries were horticulture and casual labour. People were also engaged in agriculture, but the drought in recent years had discouraged households from working and in investing in their land. In addition to these livelihood opportunities households also engaged in basketry and in a very few cases in gold panning, carpentry and fishing (see Table 2.6).

Respondents also noted high reliance on remittances, with family members sending some income and goods from bigger cities in Zimbabwe or from further afield in South Africa.

In both wards one of the reasons for high levels of perceived poverty was the drought. There were many households in the poor well-being categories due to the prevailing climatic conditions. Some members of these groups were able to shift out of poverty in the event of repeated good harvests. In the past two years these areas had witnessed very poor rains and the resultant drought had severely affected their harvests.

Occupation		percent employed in whole community	Risk (Score: 1-4) (1=high)	Reliability (Score 1-4) (1=high)	Overall Preference Score 1-4) (1=high)
Zvikwindi work)	(Basketry	18 percent	1 Making a single <i>chikwindi</i> requires surmountable time, yet the price is very low (a 30 cm <i>chikwindi</i> costs USD 3 and a 20 cm <i>chikwindi</i> costs USD 2) If one is not a member of the Zenzile group (education support group), then it's even difficult to make sales of the baskets.	2 The market is very poor for this product. Only those who are in Zenzile have the market. "You may wait three monthswithout be ableto dispose of the basketry work,"	2 At least one can generate extra income to meet some of the daily expenditures. Producing <i>zvikwindi</i> can be done in one's own free time when relaxing. If you are a Zenzile member or linked to Zenzile, then you may prefer it because you are linked to the market.
Gardening Hor	ticulture)	17 percent	2 They do not have readily available markets. There is a shortage of water for watering their crops. Farmers do not have fenced gardens which make them vulnerable to stray animals.	1 It is critically needed for household consumption. "We are also able to receive extra proceeds from the sales of our horticultural products."	1 It is a major source of relish for households. One can also earnt extra money from the sales of vegetables.
Farming ( <i>Kurima</i> )		8 percent	1 There have been constant droughts every year. A lack of inputs and equipment (fertilisers and seeds are received very late each season)	4 Unpredictable climatic conditions. Farmers are not able to receive seeds on time.	1 "We generally love farming because we were raised on it and have mastered it over the years. Farming is life to us. A good harvest means we will buy less food."
Gold panning (Kuzungura)		4 percent	1 It is prohibited. It is dangeroussome people died after debris fell on them in the Runde river. It also poses serious long-term health problems	4 It is not certain that one will obtaint the gold after intensive panning. "Unovhunika musana asi chabuda hapana" ("Your back will break for nothing.")	4 It is a very risky and illegal activity and is labour intensive. It is not easy even to gather half of a gram. The activity is also seasonal, usually before the rains when the rivers are dry.
Fishing (Kuredza)		1 percent	4 Generally, fishermen do not face any risk in catching fish.	3 Dams are drying up. It is also seasonal – no fishing is practised in wintertime. At times you might fail to get buyers. Fishing is also	3 "It iss a source of dietary diversity, though we sell some." However, they are perishable and can rot easily as the market is very poor. Sometimes dams dry up because rains are minimal.

### Table 2.6 Livelihoods analysis conducted by group of female non-beneficiaries, Ward 32, Chivi District

			regarded as poaching and so is prohibited especially using nets ( <i>kukukusva</i> ). It's not always the case that one will catch fish.	
Casual labour ( <i>Maricho</i> )	39 percent	1 Sometimes you may not receive your payment on time. Itis very difficult to secure <i>maricho</i> , especially during droughts.	2 There are various kinds of <i>maricho</i> not only in our ward, but in nearby communities. One is able to raise cash quickly when in need.	4 "People are very pompous especially when they feel that they are in a better position than the one in need" [the poor are taken advantage of]. One won't be able to work in one's own field and the rewards are too low. "There is no option and we do it because of poverty." It is also labour intensive "because one is used like a donkey."
Carpentry (Kuveza)	2 percent	2 It is prohibited for one to cut down trees for timber. There are no markets for the products.	3 There are no markets and no access to timber ( <i>mbudzi mee</i> ).	2 A light job done mainly by men in their spare time."It is out of <i>Kuveza</i> that we obtain important traditional farming kits (yokes). Women will get cooking sticks."
Selling firewood (Huni)	3 percent	1 It is prohibited to cut down trees: "one has to pay with a goat if caught in such an act.".	4 It is prohibited to cut down trees. Everyone has access to firewood – so you may not find buyers.	4 It is prohibited. There are no markets. <i>Kumusha</i> – those in need of firewood will gather for themselves.
Food for work	4 percent	2 Overworking/exploitation means "you die manually uprooting huge trees."	2 It is certain that one will receive the money after completing the work.	3 Hard labour with low rewards. Uncertainty sbout continuity of the projects.
HSCT (Mundende)	4 percent	4 <i>Mudyandigere</i> – there is no effort needed for one to receive this money.	4 You never know when it will be stopped. Only a few individuals from the community are benefitting from this programme. If you are not among the targeted group, you cannot rely on it. The money is too little and cannot meet all one's needs.	1 It is helping those who are poverty stricken and are labour constrained. It creates circulation of money in the local economy. It creates more bargaining power for the beneficiaries. It is a free gift, it helps beneficiaries to meet their basic needs and wants (beer and offerings in church).

#### 2.2. Goromonzi District, Mashonaland East Province

#### District context

Goromonzi District is one of the nine districts of Mashonaland East Province (see Figure 2.1). The district is bordered by Marondera to the east, Harare to the west, Manyame to the south and Murehwa and Domboshava to the north. The district is predominantly rural with less than 4 percent of the population living in urban areas (2002 Census). According to the 2012 Rural Livelihoods Assessment, food insecurity was low in Goromonzi with less than 10 percent of the households being food insecure.

The District of Goromonzi is largely covered by the Highveld Prime Cereal and Cash Crop Resettlement Zone. This zone has some of the most fertile soils in Zimbabwe and enjoys high levels of annual rainfall (mean average of 750-1,000 mm), making it suitable for rain-fed crop production. Whilst the zone covers prime agricultural land and is a food secure zone – with the potential for surplus, its population has a varying ability to meet their food needs. The A1 farmers24 and commercial farmers are generally food secure, whilst the former commercial farm workers who are not allocated land face higher risks of food insecurity and are more mobile in search of seasonal casual labour.<sup>25</sup> These workers currently provide temporary casual labour to new commercial farms.

This zone covers prime (resettled) agricultural land. In general, it is a food secure zone with the potential to produce surplus. The major crops are maize, tobacco, soya beans and groundnuts which are grown for both food and cash and supplemented by livestock production. There are several distinct population groups in the zone. Whereas the A1 farmers and commercial farm owners are typically food secure, the (ex-commercial) farm workers are highly mobile and often at risk of food insecurity.

Small segments of the northern part of the district are covered by the Highveld prime communal zone which also includes highly productive farming due to similarly high levels of rainfall. The area is, however, more densely populated, with lower levels of livestock than the neighboring areas and has poorer quality soil. The main constraints to livelihoods in this district include lack of access to agriculture inputs, labour and infrastructure rather than availability or fertility of the land.

The main livelihood in the area is cash crop production and households also heavily rely on their own production as the major source of income. Households are also engaged in production of garden vegetables, petty trading and casual labour.

#### Community context

Wards 11 & 21 were selected for this research.

 $<sup>^{24}</sup>$  The A1 model is defined by government as the decongestion model for the majority of landless people who benefitted from the Fast Track Land Reform Programme. Each smallholder household is allocated at least 3 ha of arable land and the rest for grazing.

<sup>&</sup>lt;sup>25</sup> ZIMVAC (2010) op cit.

**Ward 11** is a relatively well market-integrated community in Goromonzi District. This is the largest ward in the district, with 52 villages in total. Most people are situated along Dzvete road which is a stretch from Juru growth point to Nyaguwe river. The ward includes three shopping centres and the growth point is just outside the ward. There are two health facilities for the entire ward and some travel up to 16 kilometres to access facilities. The ward contains three primary schools and one secondary school. Some children walk 7-12 km to reach these facilities.

There a number of churches for the different denominations, including Apostolic End, Methodist, AFM, End Time Ministries and United Family Institutions.

Consistent with the other wards, the poor and vulnerable are characterised by their limited livelihood options, lack of assets, poor living condition and household composition – often headed by the elderly or containing many dependents (see Table 2.7). The better off in these communities are endowed with more livestock, have better housing and schooling and have access to agriculture inputs. CPC key informants estimated that the HSCT was well targeted at the poorest households. The main livelihoods in this ward are farming and horticulture and some also hold some livestock. Households with limited access to inputs and fertilisers are also engaged in casual labour, typically seasonal farm work between November and April. Some household members noted relying on remittances from family members in Harare and other bigger cities.<sup>26</sup>

Wealth Category Percentage of population*	Vakafuma – Rich 5	Varinani – Middle 17	Vanotambura – Poor 36	Vanotamburisa – Very Poor 42
Percentage within HSCT	No beneficiaries from this group.	No beneficiaries from this group.	A few beneficiaries come from this group.	Most beneficiaries come from this group.
Characteristics	They have more than ten head of cattle. Chidren go to Peterhouse school [this is one of the most prestigious schools in the area]. They have shops. They have big farms and engage in commercial farming. They can also rent	Their children go to school and some may also go to the Peterhouse school. They can go to the clinic. They have mixed houses [some have houses made of clay and some are made with corrugated iron sheet]. They have solar panels and	They have one meal a day. The children are sometimes sent away from school because of school fees and some can afford only one term. They have land but do not have farming implements. They do maricho between November and April, but when the harvest comes	There are child- headed households. There are many elderly people, crippled people and albinos. Their houses are not good. They are chronically ill. They do not have food.

# Table 2.7 Community well-being analysis, conducted by Child Protection Committee members and teachers, Ward 11, Goromonzi District

<sup>&</sup>lt;sup>26</sup> Note that key informants within the community suggest that beneficiaries were less likely to report receiving remittances, although some acknowledged receiving this from time to time. Secondary sources also suggest it is likely that remittances play a bigger role than acknowledged by beneficiary households.

some farms.	generators.	they have nothing	They do not have
They have grinding	They sometimes	from their own land	clothes.
mills.	cultivate land and	and their plots are not	They do not have
They are landlords.	food lasts until the	cultivated.	livestock.
They go to better	following season.	They also harvest	They do not go to
hospitals.	They harvest up to	other peoples lands.	hospital.
They have private doctors. They have cars. They have great harvests. They have good houses. They can always eat whatever they want. They have children working outside the country and in places overseas, like Amsterdam.	Some were formerly employed. They have 4-9 head of cattle. Children also get around by bicycle. They children carry snacks and drinks to school.	but have 2-3 chickens They are into clay pot making. They also vend tomatoes and onions. They also trade their clothes for food. They live in traditional huts. They harvest very little. If there are good rains they are fine. They used to do some netting but they no longer do it because of cheap clothes coming from China and second hand clothes.	

Notes: \*The percentage of population in each wealth category is based on a proportional pilling exercise where key informants were asked to allocate 100 stones representing the entire ward across the different wealth categories.

**Ward** 21 is a relatively weakly ward comprised of A2 and A1 farms which are part of the Fast Track Land Resettlement Programme (FTLRP). The A2 are large-scale commercial farms with land sizes averaging up to 200 ha. The A1 farms have a maximum of 6 ha. although this varies.

The community is concentrated in the A1 schemes and there are a total of six villages (farms) where more households are found in Manner A and B, and Bronton Farms. Households are comprised of resettled farmers, some of whom were previously employed in other places such as Harare, Marondera and Mutare before moving on to the plots. Former commercial farm workers also reside in these villages or migrate seasonally from A2 farm compounds to provide casual labour within the A1 plots.

Amenities include three primary schools, two of which require proper infrastructure as school children are currently using temporary premises. One secondary school is currently under construction although most students cross over to Ward 22 to attend another secondary school located there. Students walk for 7-10 km to reach the schools.

There is no clinic in Ward 21; the nearest clinic is also located in Ward 22 which is about 7 km away. The church is regarded as an important unifying factor in the community. There are a number of churches in Ward 21, including Seventh Day Adventist, Salvation Army and

Methodist, all of which use school premises to conduct their services. Various apostolic sects also exist and these usually hold their services in open spaces.

As in Ward 11, the poorest households in the ward are identified as asset poor, with poor diets and health problems. CPC members in a well-being analysis FGD noted that children from the poorest households do not attend school regularly and are chased away for non-payment of fees. Those poor households with economically active members engage in *maricho* (casual labour). They may have their own plots of land but lack the capital to make that land productive (see Table 2.8). CPC key informants, as well as people in the wider community, estimated that the majority of HSCT beneficiaries were from the poorest households, suggesting their targeting was perceived effective and fair (see further below).

Poverty	Vapfumi- the wealthy	Varinani – the better off	Vanotambura – the
Distribution			poorest
Percentage of population*	14	30	56
Percentage within HSCT Program		One or two beneficiaries may belong to this group but they are seen as deserving as they care for orphans and have chronically ill household members.	Almost all beneficiaries are in this group.
Characteristics	These are usually from the A2 households (commercial farms) with very few from A1 households. Access to all equipment for traction/tillage and harvesting. Large-scale farming of maize and tobacco is practiced in a timely manner with full package of inputs. Employers – providing employment to those seeking casual labour in their fields or other enterprises such as pig/chicken rearing. All members of the household are healthy and can go to private hospitals for treatment when ill. The parents in these households may be formally employed in the nearby towns where they go on a daily basis or reside during the week, returning home over the weekend. Livestock assets can range from 500 cows, pigs, goats and 3 000 chickens. Well-built houses constructed since they are residing on the land or living in a farmhouse.	Former farm workers, mostly A1 households, both parents may be alive or one may still be surviving while the other is deceased. Household size varies as some may be looking after extended family members, especially children left in their care following the death of their parents. They use hired draught power – cows or tractors to prepare their land. These families may at times afford to hire casual labour ( <i>maricho</i> ). Livestock assets include cows, goats, and chickens. The numbers vary for instance, 1-25 cows, 1-15 goats and up to 30 indigenous chickens. Some of the households also rear broilers for business keeping 50-100 at any given time as a means of generating income. Other households in this category provide casual labour to the A2 commercial farmers to raise money for school fees and immediate food requirements. Children from this	General characteristics include the chronically ill, HIV and AIDS infected, mentally challenged and disabled people. Child-headed households are found in this category since they have no one taking care of them after the death of their parents. Children from these households do not attend school and in the event that they are able to go to school they are often chased away for non- payment of fees. Homesteads are thatched and poorly built and there are not more than three homesteads on these houses. Some homesteads are well-built and have been left in the custody of surviving spouses, children or relatives who struggle to make a living. Cases of child abuse are found more in these house subdivided by a cloth. One meal per day usually sadza and vegetables or left over sadza.
	community events.	Children from this category attend school	It is not uncommon to find

### TABLE 2.8. Community well-being analysis, Child Protection Committee and teachers, Ward 21, Goromonzi District

Den internet in 1	although challenges in	these household members
Remittances are received	paying the full amount	begging and some even
from children residing	(about USD 17 for	stealing from other
abroad.	primary school) are	households.
Children of school-going age are sent to private schools such as Watershed and Diggleford.	experienced regularly. Children attend government schools and parents may not be able to afford the full school attire.	A few had assets such as cattle and goats (ranging from one to three) but sold these off to raise money to buy food and pay for
	Meals in the home are	school fees.
	(morning and evening) although some can	This group also looks for casual labour from the A1 and A2 farms.
	manage three meals per day.	Some of the households have their own land but
	Average land size is 6 ha although production is only done on a few hectares due to shortage of inputs and money to purchase all the required inputs particularly fertiliser.	are unable to work the land because of serious resource constraints – for example, seeds and fertiliser.

Farming and gardening are the main livelihoods in Ward 21 (see Table 2.9). Crops such as maize, tobacco, millet are grown on a larger scale while vegetables such as cucumbers, onions, tomatoes and leafy vegetables are grown for local consumption. Casual labour is provided for the farming activities and is seasonal in nature. Livestock asset ownership amongst community members varies, with some having cattle, goats, pigs and chickens. Regarding natural resources, the analysts noted that there are four main rivers that supply water through these villages. Several homesteads have wells dug on their premises to provide closer water access.

Two main business centres, Bromley and Surrey, located along the Harare-Mutare highway provide services such as grocery shops, bottle stores and an abattoir for Ward 21 villagers. Within the villages, there are two smaller business centres (at Elders and Enterios) and a few tuck shops that provide grocery requirements, as well as grain milling. Produce markets are located in main towns such as Marondera and Chitungwiza (for vegetable sales), while Harare is the main market for maize and tobacco since the Grain Marketing Board (GMB) and tobacco auction floors are located there.

# Table 2.9Livelihoods analysis conducted by group of male non-beneficiaries,<br/>Ward 21, Goromonzi District

Occupation	percent employed in whole community	Income (Score 1-4) (1=high)	Reliability (Score) (1=high)	Overall Preference (Score) (1=high)
<i>Maricho</i> - Casual labour is mostly focused towards agro-based activities which are seasonal such as land preparation, planting, weeding, harvesting. Other types of <i>maricho</i> include thatching, herding cattle, brick moulding, working in homestead gardens.	25 percent	2	1	4
<b>Vending</b> - Selling green vegetables such as covo, rape and tomatoes is common although few people in the ward are able to do that work. Others sell fresh and sour milk depending on its availability.	7 percent	3	2	2
<b>Farming</b> - Growing maize and tobacco are the mainstay of the Ward's livelihoods.	43 percent	1	1	1
<b>Gardening</b> - Gardening is usually done to provide for the family with a few focusing on market gardening.	8 percent	2	2	1
<b>Poultry rearing</b> - Some households who can afford to are involved in rearing broilers for sale. These households can keep an average of 50- 100 chicks at a time and look for different markets to sell their broilers.	10 percent	3	1	1
<b>Welding</b> - Welding is a specialist livelihood which requires the person involved to be well versed in the activity; only a few villagers are able to weld.	5 percent	2	1	1
<b>Cash transfer</b> - The very poor households are relying on the cash transfer because they cannot work due to chronic illness ( <i>varwere</i> ) or old age ( <i>vakwegura</i> ).	2 percent	2	1	1
TOTAL	100			

## 3. Research Findings

This section presents synthesised findings from the qualitative research in Goromonzi and Chivi Districts. The narrative is organised according to the four research themes, with findings presented under a series of sub-headings linked to the research hypotheses introduced above.

#### 3.1. Household Economy

This sub-section explores the impact of the HSCT on beneficiary household welfare and (risk-averse) coping strategies. Beyond this, it focuses on the hypothesis:

The introduction of a small but predictable flow of cash income improves livelihood choices and productive investments, although vulnerable households will be more highly constrained in their decision making on how to use the additional cash.

#### 3.1.1 Household coping and welfare

Nationally, the HSCT is targeted at labour-constrained, food-poor households who are often elderly, chronically ill, child-headed or have a large number of dependents. In fact, 67 percent of beneficiary households are headed by the elderly (over 60) and three percent are headed by children under 18.<sup>27</sup>

In the arid and relatively food insecure Chivi District, the majority of beneficiary households had limited livelihood options that were not sufficient to cover their needs and some were entirely reliant on the HSCT. Prior to the HSCT many of these households were engaged in casual labour or petty trading, and some were reliant on the generosity of their friends and neighbours for survival. As a group of CPC members in Chivi noted, "the situation was very bad, there was too much poverty and the poor would ask for help or go outside the community looking for casual work." In one beneficiary's own words:

"Before the cash transfer I struggled to even get food, I ate rotten cabbage and the little money I got from casual labour I used for food."<sup>28</sup>

Despite its profile as a more food secure district, the situation of HSCT beneficiaries in Goromonzi was also very difficult, as this quote from a group of female non beneficiaries illustrates:

"The beneficiaries are very poor and have nothing while looking after orphans, they have no cattle or goats, or even indigenous chicken and most deserve to be receiving this [cash transfer]."<sup>29</sup>

Confirming and elaborating on the district poverty statistics and well-being analysis introduced earlier, beneficiary households in Chivi District were extremely asset poor. Most had a small piece of land, growing maize and sorghum for subsistence in a climatic context

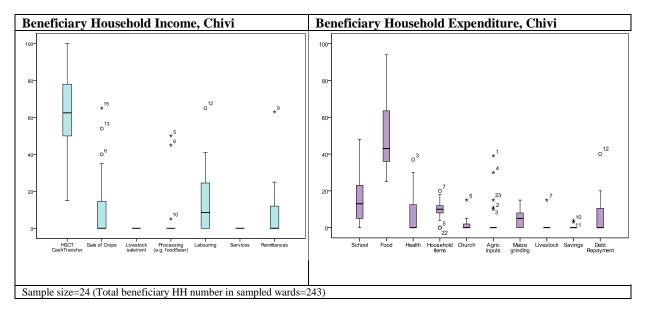
<sup>&</sup>lt;sup>27</sup> MLSS (2012) op cit.

<sup>&</sup>lt;sup>28</sup> Male beneficiary, FGD, Ward 32, Chivi District.

<sup>&</sup>lt;sup>29</sup> Female non-beneficiary, Ward 11, Goromonzi District.

where cereal production was becoming impossible. They also tended not to have surplus adult labour. In Chivi District sampled wards, the median income<sub>30</sub> from the HSCT was over 60 percent of total beneficiary household income (Figure 3.1); this analysis was based on a 10 percent sample of beneficiaries in those wards. Cash remittances from household relatives living outside the community were small and unreliable, contributing less than 10 percent of household income. Beneficiary households in Chivi with able-bodied household members continued to rely on *maricho* (casual labour) to supplement their household income, with an upper quartile of 20 percent of household income derived from casual labour. This is discussed further in Section 3.1.2.

Figure 3.1 Distribution (percent) of beneficiary household income and expenditure, Chivi District



Beneficiary households in Chivi spent most of their money on food and education. The median combined expenditure amongst beneficiaries in Chivi District on food and school costs was close to 60 percent (see Figure 3.1). Beneficiaries explained (in group discussions) that, through the HSCT, they now had better diets and were healthier. They were now able to keep their children in school rather than having them sent home for being late with fee payments (see section below on access to education). Older beneficiaries and those with chronically ill household members explained how they were now able to allocate some of their household budget towards medical consultation and prescription expenses. Debt repayment represented a small but significant proportion of household spending amongst beneficiary households. One focus group explained that paying off debt incurred during the hard times before the HSCT transfer was a priority for the households concerned. It also explained their reluctance to go back into debt by taking loans or credit (discussed further below). Beneficiaries in Chivi also explained that formal savings options were still unattainable for them and that many even remained unable to contribute to the widespread marrounds (informal rotating savings groups) as they had to prioritise spending on food, school and health (see discussion in Section 3.3.1 below).

<sup>&</sup>lt;sup>30</sup> Based on data collected through the income and expenditure analysis.

While beneficiary households in Chivi District spent up to 10 percent of their household budget on grinding their maize, the median expenditure on agricultural inputs – seeds, fertiliser and labour to increase productivity – remained very low amongst beneficiaries. Beneficiaries explained that with their priority to eat better and keep children in school, combined with a scarcity of fertile land and poor climatic conditions, spending on agricultural inputs could not be a priority for them (discussed below).

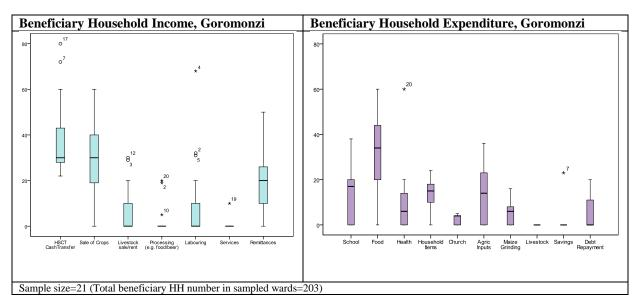
In Goromonzi District, sources of income and forms of household expenditure for HSCT beneficiaries were more diversified than in Chivi (See Figure 3.2). The median household income from HSCT of 30 percent was far lower than in Chivi. This reflects the fact that beneficiary households had more assets and higher aggregate incomes, including larger areas of productive land to grow and sell cash crops, and more livestock, including cows, for household consumption (milk, meat, eggs) or to rent out for ploughing, or to sell. These livestock were also thought of as an important form of savings. The HSCT also enabled beneficiary households in Goromonzi to reduce their reliance on *maricho* casual labour (with a median of zero) and instead divert their resources and energy into making their own plots more productive (see discussion below).

Finally, close to 20 percent of the median income of the HSCT beneficiaries was derived from remittances from family and relatives elsewhere.

In Goromonzi District, beneficiary household expenditure on household survival/basic needs was also lower than in Chivi District, although within the context of a higher overall household income. Beneficiary households spent a little over one third of their household budget on food. Beneficiaries in Goromonzi explained that with land available and a favourable climate they were able to grow a lot of their own food and so did not need to spend as much on additional food items. What money they did spend on food allowed them to diversify and improve their diet. Proportional spending on school costs was actually higher in Goromonzi than in Chivi, with close to one fifth of beneficiary household budget spent on school fees, books, uniforms and stationary. FGD participants explained how important education was for their children's growth and future prospects and were unanimous in prioritising HSCT funds towards keeping their children/grandchildren in school. Informants also reported they were now able to purchase other essential items, such as blankets, shoes and proper clothing. In addition, some reported they were able to save some small amount (for examples see Boxes 3.2 and 3.5 below).

Proportional spending on agricultural inputs such as fertilisers, seeds and labour, was much higher in Goromonzi than in Chivi. Beneficiaries explained that the HSCT enabled them to make their land more productive, as discussed and illustrated below. Hence in addition to paying to grind maize, median spending on agricultural inputs represented 15 percent of household budgets. Beneficiaries prioritised these inputs over investing in livestock as this area is more densely populated and grazing land is very limited. As in Chivi, those beneficiary households that had become indebted as a survival strategy before the arrival of HSCT, were now able to prioritise paying off their debt (see section on risk aversion below).

## Figure 3.2 Distribution (percent) of beneficiary household income and expenditure, Goromonzi District



The HSCT had also resulted in beneficiaries having better access to health care services and education in both districts. Institutional analysis in both districts showed beneficiaries felt closer to education and health services following the introduction of the HSCT. They were now better able to negotiate a 'payment plan' with the school and their children were less likely to be turned away. Moreover they were better able to meet their medical costs in times of illness.

"I used to barter with groundnuts to pay for the hospital but I can now use cash."<sup>31</sup>

To summarise, the cash transfer in both Chivi and Goromonzi was enabling these households to move from survival to coping in meeting their daily needs and requirements. HSCT beneficiaries were engaging less in negative risk-coping behaviour such as distress sales of animals or withdrawal of children from school. Beneficiary households were also better able to meet their food requirements, had a more diversified diet (see section on food security and improved nutrition), paid for their children's school fees and educational needs – a spending priority (see section on improved access to education), and met their health care costs. These findings are further discussed below.

#### Reducing distress sale of assets and indebtedness

The HSCT was enabling the beneficiaries, particularly in Chivi, to reduce distress sale of assets and livestock and reduce the indebtedness of the households. As highlighted in Section 2, poor households had very few animals or livestock, if any. Typically for beneficiaries who had animals this consisted of a few chickens and sometimes goats and, in some rare cases, cows. For beneficiaries with livestock, sale of goats and chickens to meet unexpected costs was a strategy utilised in some instances in both Chivi and Goromonzi. One group of female beneficiaries in Chivi revealed selling their goats and livestock to pay for school fees and settling outstanding debts prior to the HSCT (Figure 3.1). Even after the HSCT these

<sup>&</sup>lt;sup>31</sup> Female beneficiary, FGD, Ward 7, Chivi District.

households depended on their other sources of livelihoods because "the household has many requirements that cannot be met by the transfer alone". Some beneficiaries noted that they might still be forced to sell a "few chickens" to cover their costs or enter into debts as a means of coping between payment periods.

Moreover the HSCT was enabling many beneficiaries to reduce their debts and many reported using part of their transfer for payment of previously incurred debts. Whilst HSCT was increasing the credit worthiness of beneficiary households they were wary of undertaking unnecessary borrowing (see risk aversion under section 3.1.2).

#### Food security and improved nutrition

As shown in Figures 3.1 and 3.2, HSCT beneficiaries in all research communities spent a large proportion of their household budget on food requirements. The transfer had enabled beneficiaries to increase the quantity and variety of food they consumed:

"We can now afford to have two meals per day, in the morning and in the evening."<sup>32</sup>

For the most vulnerable and food insecure beneficiary households this meant purchasing more staple food (maize) and for those better able to meet their staple food requirements from own harvest, this has meant increased purchases of other food items such salt, sugar and cooking oil:

"Before the cash transfer I used to buy one bucket of maize [20 kg] and now I'm able to buy 50 kg for 12."<sup>33</sup>

It was also reported that the transfer enabled some beneficiaries to purchase increased quantities of staple food to store for later, a form of insurance.<sup>34</sup>

The drought in Chivi and poor harvests meant beneficiaries in this district were spending a larger proportion of their transfer on purchasing maize and grinding it. This is illustrated in Box 3.1 where the female beneficiaries were spending between 31 and 54 percent of their income on the purchase of maize alone. Stories elsewhere (see Box 3.2) in the district painted a similar picture in which HSCT beneficiaries were buying larger quantities of maize and purchasing other items such as salt, sugar and cooking oil (Box 3.4). Consistent with this, in one FGD a group of male non beneficiaries noted that "beneficiaries are now able to buy food and that the money is a 'platform' on which the households can build on and meet some of their needs".<sup>35</sup> Other than food, they did not however notice any other significant changes in beneficiary households.

<sup>&</sup>lt;sup>32</sup> Female beneficiary, Wward 7, Chivi District

<sup>&</sup>lt;sup>33</sup> Male beneficiary, FGD, Ward 11, Goromonzi District.

<sup>&</sup>lt;sup>34</sup> Male beneficiary, KII, Ward 11, Goromonzi District.

<sup>&</sup>lt;sup>35</sup> Male non-beneficiary, FGD, Ward 11, Goromonzi District.

#### Box 3.1 Case studies of female beneficiaries, Ward 7, Chivi District

**Elizabeth** is 57 years old and lives with seven household members, including one grandchild who is not yet in school, three grandchildren in primary and two grandchildren in secondary school (Form 2 and Form 3). They live in two thatched round houses in their homestead and owns a small piece of land for cultivation during the rainy season. She also has three goats and a few chickens. Before the cash transfer Elizabeth used to survive through begging and casual labour. Since registering with HSCT she receives USD 25 per month. She uses a third of her money to buy maize, a quarter on school fees and around 40 percent on loan repayments. The remainder of her money is spent on toiletries, other food stuff (cooking oil, salt, sugar, etc.) and on grinding.

**Sheila** is 67 years old. She lives with one grandchild who is in grade 2. She owns a small piece of land but has no assets. She used to have three goats but sold all of them to cater for living expenses. She lives in one round thatched house and a one-roomed brick house roofed with pieces of asbestos and corrugated sheets. Before the CT, she used to survive through casual labour. Now she receives USD 10 per month from the CT. She still undertakes vending and half her annual income comes from this source. The rest of her income comes from the CT. Sheila spends 37 percent of her transfer on maize, 17 percent on loan repayment, 13 percent on school fees and an equal amount on grinding. She spent the remainder of her income on toiletries, health and other food stuff.

**Alice** is 66 years old and lives with three grandchildren (Grade 3, Grade 7, Form 1). She used to own a cow but it died from hunger. Her homestead has two round thatched houses and a field where they occasionally plant. Before the CT., she provided for the household through selling wild fruits (*shomwe*). Now she receives USD 15 per month from the CT. This accounts for about 65 percent of her income. She spends 54 percent of her income on maize, 12 percent on loan repayment, and10 percent on school fee; the remainder is spent on grinding, toiletries and other food stuff.

#### Box 3.2 A beneficiary's story, Ward 32, Chivi District

**John** is 63 years old. His wife is dead and he lives with his mentally ill son. He engages in carpentry (making farming tools) and also undertakes casual work. He has no livestock and also has hearing problems. Before HSCT he used to get maize or cash through *maricho* and he could buy salt, cooking oil and grinding meal and one bar of soap per month. After receiving CT he is able to buy three buckets of maize, soap, salt and sugar for his son (1kg) and he also pays for grinding mill. The CT is increasing his food consumption and purchasing power and he buys more maize and sugar which the previously did not buy. He also saves the remainder of the money. Since he receives CT he never engages in *maricho* but still continues to do carpentry. Close to four-fifths of John's income comes from the cash transfer and he is very dependent on this "I really depend and rely on the CT". The remainder of his income comes from carpentry. However, there are challenges to undertaking carpentry, he says, because "the chief doesn't allow for us to cut trees down," and the market for what he makes is limited (low demand).

Some beneficiary households were also able to diversify their diet and consume more protein. However, this was only done occasionally around payment dates and was reported less frequently in Chivi compared to Goromonzi:

"Now when we crave meat I can buy some dried fish (*kapenta*); I [also] buy meat of the dying animals (due to drought) as they are cheaper."<sup>36</sup>

"We buy the chicken cuts from time to time when we get money. We buy it when there is strong craving and when we haven't had it for a long time."<sup>37</sup>

<sup>&</sup>lt;sup>36</sup> Male beneficiary, FGD, Ward 32, Chivi District.

<sup>&</sup>lt;sup>37</sup> Male beneficiary, Ward 11, Goromonzi District.

The situation in Goromonzi was significantly different, where favourable climatic conditions meant many households were able to meet their staple food requirements from their own harvests. Beneficiary households with no access to farm inputs had lower harvests and did supplement their food requirements from other sources, including the cash transfers, but for other beneficiaries who were able to meet their own food requirements and had relatively more assets, the cash transfer was used to purchase other groceries or non-food items and, in some instances, fertilisers and other farm inputs (Box 3.3).

#### Box 3.3 Case studies, male beneficiaries, Ward 21, Goromonzi District

**Augustine** is 76 years old. He lives with his wife, two daughters and three grandchildren. He owns 6 hectares of land but only cultivates 4 hectares, getting a yield of about 2 tonnes; livestock assets include four cows (the fifth one was sold to raise school fees) and seven chickens. Before the CT, his household survived through the offering of draught power. He has a labourer who goes out to plough the fields on his behalf and when paid, he pays the labourer his fee and he keeps the rest. They also have a garden which is only for food purposes. Before his son passed away in 2011, he used to send money, but now "we are looking after his two children". There are three homesteads; one three-roomed house with corrugated iron sheets and two thatched round huts. Since registration in the HSCT, he receives USD 25 per month. Close to 70 percent of his income comes from labouring, with the remainder coming from CT. He uses half of his transfer on cooking oil, salt and sugar and a quarter on school fees and loan repayment. The rest of his income goes to the purchase of toiletries and grinding maize.

**James** is 70 years old he lives with his wife, his son and daughter-in-law, and his grandchild. He owns less than an acre of land and has five chickens. The homestead he lives in includes one three-roomed house, and one thatched round hut. Before the CT, he used to survive through *maricho* and was earning about USD 10 per activity. He also has a daughter who sends some money, but not always. He now receives USD 25 per month from the CT but over 70 percent of his income still comes from labouring and remittances. He uses his transfer to buy food items including cooking oil, salt and sugar. Part of the money was also used to pay for debts (he owed a neighbour who had lent him money when things were difficult for his family). He buys two buckets of maize each month because he has not been able to produce his own due to lack of inputs. He also spends money on his wife's health costs; she suffers from hypertension and diabetes.

#### Improved access to education

As discussed above in analysing the beneficiary spending, education was highly valued in the both Chivi and Goromonzi and was seen as necessary for future aspirations of the households:

"The school is important to us because they equip our children with knowledge so that they can be able to look after us in the future ... When there is no education there is no life."  $^{38}$ 

Financial costs of education were a real barrier to education for poor households. In one KII with a head teacher for example, it was estimated that only half of eligible school children attended school in Goromonzi, mostly due to their inability to pay fees.<sup>39</sup> In both research areas poor households were reportedly often unable to send their children to school and if they did, they were sent back for not paying the school fees. Analysis of poverty profiles of the community found one of the common characteristics of the poorest households in the

<sup>&</sup>lt;sup>38</sup> Female beneficiary, Ward 7, Chivi District.

<sup>&</sup>lt;sup>39</sup> Teacher, KIIs, Ward 11, Goromonzi District.

research communities to be their inability to send their children to school. In Goromonzi, CPC members explained that the children from the poorest households did not attend school and in the event they were able to go to school they were often chased away for non-payment of fees.<sup>40</sup> The situation was similar in Chivi where the children from the poorest households were often not educated and some were "engaged in casual labour from an early age" and, as one group of respondents put it, "the grandchildren are the bread winners".<sup>41</sup>

Not surprisingly, education was a priority expenditure area for most beneficiary households with children. HSCT beneficiaries reported spending a large proportion of their cash transfer on school fees and other educational needs. The beneficiary households were better able to negotiate payment plans with their children's school as they were now seen as more creditworthy. This meant fewer disruptions to the education of the children who were now no longer sent home due to lack of school fees:

"I'm now able to negotiate payment plan for school fees when I don't have cash."<sup>42</sup>

This finding was also confirmed by other community members who noted that the beneficiaries of the cash transfer programme were now better able to pay part of their children's school fees. In addition, with children now able to bathe and buy uniforms, they were reported to be more inclined to attend school:

"They can afford to buy uniform, soap. These children are now bathing. There is a notable change in attendance and appearance."  $^{43}$ 

"There is a slight change since the introduction of the cash transfer because beneficiaries are able to buy maize and pay part of their school fees."<sup>44</sup>

"There have been no changes in the [well-being] of beneficiaries, they just buy some uniforms, pay school fees and food and the money is not enough for anything else."<sup>45</sup>

The GoZ also provides education support for the most vulnerable households across the country through the Basic Education Assistant Module (BEAM). However only a very few of the households interviewed as part of this research reported to be benefiting from BEAM, or if they were it was not for all their children. Enabling HSCT households to automatically benefit from BEAM is the intention of GoZ, to build complementarities and value for money across social protection programmes. This would create significant resources for households to divert to more productive uses, since a large proportion of the HSCT cash transfer is being spent on education (see operations on complementarities 3.4.3 below).

<sup>&</sup>lt;sup>40</sup> CPC members, FGD, Ward 21, Goromonzi District.

<sup>&</sup>lt;sup>41</sup> CPC members, FGD, Ward 32, Chivi District.

<sup>&</sup>lt;sup>42</sup> Male beneficiary, FGD, Ward 11, Goromonzi District.

<sup>&</sup>lt;sup>43</sup> Child Protection Committee members, Ward 32, Chivi District.

<sup>&</sup>lt;sup>44</sup> CPC members, FGD, Ward 11, Goromonzi District.

<sup>&</sup>lt;sup>45</sup> Male non-beneficiary, FGD, Ward 32, Chivi District.

#### 3.1.2 Household economic activity

#### Beneficiary livelihood strategies and reduction in casual labour

Farming and horticulture were the main and most preferred livelihood strategies in the research communities visited (see Livelihood matrix Table 2.6). When climatic conditions were favourable and when households had access to agriculture inputs, they preferred to work on their own land and harvest their own food. And if the harvest was good they sold their surplus to meet their other food and non-food requirements.

In Chivi, the erratic weather of the past two years had adversely affected production in the area. In ward 32, some community members felt that the production of cereal crops was becoming impossible due to the climate changes – a farmer is highly effective only when water is available<sup>46</sup> – and they had failed to produce much for their community in the previous year, with no surplus to sell. Despite this, households continued to engage in agriculture as they had always relied on this and viewed it as their "way of life and source of food":

"We generally love farming because we were raised through it and have mastered it over the years. Farming is life to us."  $^{47}$ 

In Goromonzi, the climatic conditions and soil condition were found to be more favourable and the main constraint for beneficiary households in yielding good harvests was lack of access to farm inputs, fertilisers and in some instances lack of labour.

Faced with poor harvests due to the climatic conditions (Chivi) and lack of access to agricultural inputs (Goromonzi), many households (beneficiary and non beneficiary) engaged in other livelihood activities to earn some income. A great proportion of households in both Chivi and Goromonzi engaged in casual labour (*maricho*) to meet their needs. Casual labour was viewed as the backbone activity of the community, with common opportunities – including preparation of land, weeding, digging pit latrines and thatching roofs for the community – seen as a quick means of "raising cash when needed". Casual labour was often intensive and required physically strong and healthy individuals. For one day's work (or weeding 11 rows of a field) the workers earned USD 3-5 or one bucket of maize (17.5 kg). Though common practice, it was, however, seen as the least preferred source of livelihoods because of the "effort required carrying out the work," with "little income realised from the work" and only done in the absence of alternative sources of income, as a strategy of "last resort":

"No one enjoys doing *maricho* but there are very few options for us."<sup>48</sup>

"The problem with *maricho* is that it comes at the expense of your own land. You prefer naturally to work on your own land but if you have nothing you are forced to do *maricho*."<sup>49</sup>

<sup>&</sup>lt;sup>46</sup> Male non-beneficiary, FGD, Ward 7, Chivi District.

<sup>&</sup>lt;sup>47</sup> Female non-beneficiary, FGD, Ward 32, Chivi District.

<sup>&</sup>lt;sup>48</sup> Male non-beneficiary, FGD, Ward 21, Goromonzi District.

<sup>&</sup>lt;sup>49</sup> Teacher, KII, Ward 32, Chivi District.

Moreover households reported that *maricho* came at the cost of not working on one's own land:

"The very poor do *maricho* between November and April and when the harvest comes they have nothing in their own land and their own plots are not cultivated, and they end up harvesting other people's land." <sup>50</sup>

Many HSCT beneficiaries reported undertaking less casual work or stopping altogether following payments. The younger or able-bodied beneficiaries did so to work on their own land, particularly in Gormonzi where the climate is more favourable and land more fertile. In Chivi, and in particular for the elderly and chronically ill beneficiaries, it was explained that "they now had an opportunity to rest from *maricho* as the cash transfer helps them meet their food requirements".

The cash transfer also provided the opportunity for labour-constrained households to hire labour. However this was not typical amongst HSCT households, with only a very few HSCT beneficiaries reporting being able to hire casual workers to undertake piecemeal jobs for them, as the transfer was not deemed sufficient to meet all their needs.

In the comparison communities, too, agriculture was stated as the preferred choice of livelihood on the basis of 'habit' and availability of fields. In Ward 33 of Masvingo, close to 50 percent of the population was either engaged in farming or cattle rearing. Whilst cattle rearing was preferred, the lack of available cattle meant most people were engaged in farming as their main source of livelihood. In Seke, on the other hand, brick moulding was the dominant livelihood strategy with close to 40 percent of the community engaged in it, followed by horticulture in which 20 percent of the community members were employed.<sup>51</sup>

In Seke, respondents noted that casual labour was the least preferred option, often undertaken by the poor. A group of female respondents from the CPC in the District of Seke noted that "casual labour forms the basis of the poor people's income-generating activities". The poor and the better-off groups were hired by the rich for either small amounts of cash, clothes or food. They also noted that, "the poor are failing to harvest enough for their families because they spend more time doing casual work for money".<sup>52</sup>

#### Increasing household consumption but limited productive investments

The HSCT is by design a safety net aimed at labour-constrained and food-poor households. As highlighted in the previous section, many of the beneficiary household heads are elderly and have limited livelihood opportunities and often reverted to distress sale of assets and other negative risk coping mechanisms to meet their daily needs and requirements. In both Chivi and Goromonzi, the cash transfer had enabled these beneficiary households to reduce their indebtedness and distress sale of assets, and to increase their food consumption and

<sup>&</sup>lt;sup>50</sup> CPC members, FGD, Ward 11, Goromonzi District.

<sup>&</sup>lt;sup>51</sup> Male, FGD, Ward 1, Seke District. The proportion of community engaged in each livelihood is derived through

livelihoods analysis and proportion pilling exercise.

<sup>&</sup>lt;sup>52</sup> CPC members, FGD, Ward 1, Seke District.

meet their health and educational needs. On the whole, the HSCT had not resulted in a noticeable shift in the patterns of expenditure of the beneficiary households.

"They [beneficiaries] don't make investments. They don't have the chance to invest, whenever the money comes they have to pay those that they have borrowed from and with the remainder they buy food."<sup>53</sup>

In Chivi, the demographic nature of beneficiary households, their severe vulnerabilities and immediate subsistent needs, unfavourable climatic conditions, smaller plot sizes and limited economic opportunities were all factors limiting the opportunity and incentive for productive economic investment of households. Some 70 percent<sup>54</sup> of total beneficiary household heads in Chivi were over the age of 60 and the research found very little direct evidence of investments in any economic or productive assets by beneficiary households (see spread of spending in Figure 3.1), with the exception of one or two anecdotal cases of "someone knowing of some beneficiary in the village buying a goat".

In the relatively resource-rich and climatically favourable Goromonzi District, in contrast, there was a higher reported incidence of investments oriented towards higher productivity and diversified livelihoods. In Goromonzi, analysis of income and expenditures by beneficiary households revealed significantly less reliance on maricho, lower expenditures on food and higher spending on productive investments, such as the purchase of agricultural inputs (see Figure 3.2). The CPC members in Ward 21 in Goromonzi, as well as some beneficiaries interviewed, noted renovation of homestead, purchases of goats and broilers, buying milk for resale, improving poultry production, as some of the examples of investments by beneficiaries in their ward. Beneficiaries interviewed in Goromonzi were found to be less food insecure than the beneficiaries encountered in Chivi. The main challenge faced by beneficiary households in Goromonzi was not the availability of land or unfavourable climatic conditions but rather access to seeds and fertilisers. Many households had up to 6 acres of land but only worked on 1-3 acres due to lack of seed and fertilisers. Application of fertiliser to the land had a significant impact on the volume of harvest for households. An interview with one chief in Goromonzi indicated that one acre of land using fertiliser could yield around 2-3 tonnes of harvest, whereas without fertiliser the harvest would be anywhere between 8 and 18 bags (50 kg) of maize (still less than one tonne).

"If you don't use fertiliser and have a big family you cannot sell food and you need to find other sources of income; that is why people do *maricho*."<sup>55</sup>

The HSCT was enabling some beneficiary households in Goromonzi to buy fertilisers and seeds (see Box 3.3). In one FGD, two beneficiaries noted that they were doing less *maricho* and were focusing more on producing for themselves in their fields since they now had enough money to purchase fertilisers and maize seed:

"I am now using my energy on my field because I can now afford fertiliser."<sup>56</sup>

<sup>55</sup> Key Informant Interview with village chief, Ward 11, Goromonzi District.

<sup>&</sup>lt;sup>53</sup> CPC members, FGD, Ward 32, Chivi District.

<sup>&</sup>lt;sup>54</sup> According to the revised implementation manual 2 762 out 3 968 beneficiaries were over 60 in Chivi and in Goromonzi 1 060 households out of the total of 1 802 beneficiary households were in the same category (60 percent).

<sup>&</sup>lt;sup>56</sup> Male beneficiary, Ward 21, Goromonzi District.

The beneficiaries further explained that if they produced more for their families, they could use the maize for their own consumption as well as a means of paying for school fees or hired labour.

#### Risk aversion

Beneficiary households in both Chivi and Goromonzi were overall risk averse and avoided unnecessary debt. In FGDs, beneficiaries explained how important it was for them to become debt free, since they did not want to be burdened with debt and struggle to clear it with future earnings which were not necessarily certain or secure (see boxes 3.4 and 3.5 below). They generally only borrowed if their immediate needs were not met. A group of beneficiaries in Ward 11 in Goromonzi noted that they completely avoid buying anything on credit because they fear failing to pay back:

"What if I fail to get the money to pay for the debt at the store? It's better not to get anything on credit at all."<sup>.57</sup>

In Chivi, the research also found more examples of households using the HSCT to settle previously incurred debts than in Goromonzi. The higher incidence of food insecurity meant that households were more desperate to meet their food requirements and would borrow to meet these urgent basic needs if they had to. Additionally, whilst the overall proportion of households undertaking *maricho* was found to be higher in Chivi, opportunities for *maricho* were generally found to be lower, therefore limiting opportunities to seek alternative employment as a means of meeting immediate needs. Added to this, the beneficiaries in Chivi were on average older and frailer than the beneficiaries in Goromonzi and therefore less able to revert to casual labour. This pushed them to borrow more frequently to meet their needs.

<sup>&</sup>lt;sup>57</sup> Male beneficiary, Ward 21, Goromonzi District.

<sup>&</sup>lt;sup>58</sup> In each ward 10-20 beneficiaries were randomly selected from the beneficiary list for the Focus Group Discussions and the researchers observed that those from Chivi were on average much older and frailer than those encountered in Goromonzi. This information is also corroborated by demographic profiles of beneficiaries which showed a significantly higher number of the elderly in Chivi compared to Goromonzi as explained elsewhere.

#### Box 3.4 Beneficiary livelihoods in Ward 11, Goromonzi District

Alice\* is 37 years old and the female-headed household beneficiary of the HSCT, receiving USD 50 bimonthly. She lives in Ward 21, Great Bromley Ward of Goromonzi District, with the ten children she cares for: four of whom are her own, two are orphans of her deceased brother, two of her sister's children – who has since left the locality, and two from her father's household.

Alice does not have access to farm land, as she is relatively new to the area, having migrated initially to join her former husband from whom she has now separated. She engages in casual labour, such as seasonal farm work or thatching roofs to earn income, spent mostly on food and paying school fees for the nine of the ten children attending primary school.

Alice says the meager income and the CT combined is hardly sufficient to make ends meet, but she manages as best she can. With few people to turn to, she does however have some reliable support networks including a former employer living nearby, for whom she once worked as a domestic help, and who continues to support her through occasional household and child support, including in emergencies. She also relies on members of the Child Protection Committee (CPC), who have provided invaluable support in offering guidance, counselling regarding the use of the CT, and continuous moral support during frequent household visits.

Despite the insufficiency of the CT, Alice confirms it has improved the well-being of the household, notably by providing more and more diverse foods to eat. They now eat three meals a day rather than two, and include rice and sugar more often in their diet. She also now pays school fees. Only three children were able to attend school before the cash transfer; now she is able to pay for six more children to attend. She is also now able to purchase bathing soap and clothing more frequently.

Previously, before the CT, she was barely coping, and forced to sell assets such as her chickens. She would like to revive poultry production activities to earn money, and has been planning on this since the CT started, but is still lacking adequate start-up capital. She refuses categorically to buy on credit, because debts cause her too much stress and worry concerning repayment. She is averse to assuming too much risk right now, as she feels she still needs cash for meeting immediate, pressing needs. Going to the nearby market in Surrey in proper clothes gives her dignity and more confidence, she explains, "and now people come to visit me more often than before".

The CT has given her a sense of relief, she says, she now feels less desperate with assurance that the CT will come: "now I sleep better" – "*ikozvino ndava kurara zvakanaka*."

\*This is not the real name of the beneficiary.

## Box 3.5 Livelihood diversification in beneficiary households, Ward 11, Goromonzi District

**Patrick and James** are former commercial farm workers of Kiltulagh Farm A2 in Ward 21 of Goromonzi District and HSCT male-headed household beneficiaries. They are among those beneficiaries whoreceived their first payment only in mid-October, <sup>59</sup> which was paid as a lump-sum comprising four payments at once, the equivalent of USD 200. This is a lot of money they confirmed, "sometimes we cannot find a dollar in the house." The farm has since transferred to a new owner, but they continue to reside in their former compounds despite no longer working as permanently employed farm labourers. They continue to do seasonal labour on Kiltulagh Farm and other farms to earn much-needed cash and also resort to begging – asking others for help – as a last resort. They most often turn to neighbours for help – typically in foodstuffs, and can also turn to the farm manager if in desperate need for cash. Patrick is a New World church member and can also approach his congregation for help if needed.

Both men would readily cease doing casual labour if they had alternative income sources, but for now, they require cash relatively frequently. This explains why they prefer bi-monthly CT payment periods, rather than larger ('lumpier') payments at less frequent intervals. Patrick proudly explained that he prepares a household budget plan jointly with his wife, inclusive of the CT, with a breakdown of: 25 percent on food; 25 percent on blankets; 15 percent on savings for emergencies; and 15 percent each on clothes and hospital (treating his asthma). Having savings, says Patrick, is very important: "I can rely now on myself". James, with four children in primary school, plans to spend his CT with about 60 percent on school fees and 40 percent on food and other household items. They would allot the use of the CT mostly in the same manner even if the payments were more frequent.

With the CT both households are able to eat better, with three meals per day and a more varied diet. Now they can eat rice instead of just *sadza*. Both men confirmed they had little awareness of how the CT programme functioned (e.g. times and frequency of payments, how they were selected, rules of use of the CT) and received no guidance. Somewhat surprisingly, they expressed confidence in receiving future CT payments and both have even developed plans to build their own houses. They hesitate beginning these ventures too soon however, opting to invest only in what they are sure of, given their current limited resource base. Regarding possible social stigma or jealousies by others due to the CT, both men believe they are known and viewed by others as poor, and that others see their status as "deserving". "When enumerators came to question people, many ran away in fear, this is not our fault if they are now not receiving cash."

#### 3.1.3 Gender differences in access to and control over household resources

There is an extensive literature on cash transfers and gender relations. This builds a body of evidence demonstrating the impact of putting cash directly into the hands of women on their ability to reduce risky coping strategies<sup>60</sup> and spend in ways that improve household welfare.<sup>61</sup> Beyond practical welfare improvements, cash transfers can also have a more strategic or empowering effect on women. In Mexico's Progresa/Oportunidades programme cash transfers strengthened women's decision-making role in household expenditure, financial security, self-esteem and social status.<sup>62</sup> In Brazil's Bolsa Familia programme, the

<sup>&</sup>lt;sup>59</sup> It was because these beneficiaries missed the previous three payments due to late notification of the payment date. On the fourth payment they were notified earlier by a CPC member.

<sup>&</sup>lt;sup>60</sup> See Schubert, B. and Huijbregts, M. (2006). *The Malawi Social Cash Transfer Pilot Scheme: preliminary lessons learnt*. Paper presented at the conference *Social protection initiatives for children, women and families: an analysis of recent experiences*. UNICEF, New York, October 30-31.

<sup>&</sup>lt;sup>61</sup> See Arnold, C. with Conway T. and Greenslade M. (2011), op cit., p. 40.

<sup>&</sup>lt;sup>62</sup> See World Bank, 2008. For protection and promotion: the design and implementation of effective safety nets. Washington DC.

cash transfer increased women's labour market participation.<sup>63</sup> In other contexts where women did not gain more influence over overall resource allocation decisions, their household bargaining position, along with their respect, at least strengthened more generally as a result of cash transfers.<sup>64</sup>

In this study most beneficiary households stated that the decisions on resource allocation were made by the head of the households in consultation with the rest of the family. Nationally, some 62 percent of all HSCT beneficiary households are headed by woman,<sup>65</sup> de facto making them the main decision makers on how the HSCT is spent. The research found no evidence to suggest another male (elder brother, uncle, son, etc.) related to the family having control over the decision making of female-headed households. In general, women in Zimbabwe are believed to have significant control or influence over certain household decisions and are more likely to have the sole final say than their partners over their own health care, household purchases, and what food to cook, with decisions concerning large purchases and visiting relatives primarily being made jointly.<sup>66</sup>

In Chivi and Goromonzi, FGDs with female beneficiaries confirmed that they were the ones making decisions on how the cash was spent. They would make the decisions and budget to ensure the money "took them through to the next payment" and avoided "reckless spending".67

Whilst the cash transfer was providing the female-headed households with autonomy regarding HSCT spending, there was no evidence that it was challenging or transforming deeper patriarchal norms in the society. The majority of male-headed beneficiary households reported making decisions in consultation with their wives. A group of male beneficiaries in Goromonzi explained that they sat down and planned together on how to use the cash they received before spending it. They said "the mother of the household knows what is required for us and it is always best to consult and plan with her".<sup>68</sup>

In Chivi too, male beneficiaries explained that the decision making regarding use of income was the joint responsibility of the father and mother in the households: When the father goes to receive the cash payment, he sits down with his wife to budget for the household's priorities.69

The research did not find any discernible difference in patterns of expenditure between maleand female-headed beneficiary households. Moreover, the research did not discern any difference in the level of assets (including land) or ability to undertake work between male and female beneficiaries. This corroborates an existing study in Chivi, which found that

<sup>&</sup>lt;sup>63</sup> Veras, F., Ribas, R. and Osorio, R., 2007. Evaluating the impact of Brazil's Bolsa Família: cash transfer programmes in comparative perspective. International Poverty Centre (IPC), Brasilia.(also available at http://www.ipcundp.org/pub/IPCEvaluationNote1.pdf).

<sup>&</sup>lt;sup>64</sup> See Wallace T. and Chapman J. (2011) Walking the Talk: Cash Transfers and Gender Dynamics, Oxfam and Concern Worldwide.

<sup>65</sup> MLSS (2011) op cit.

<sup>&</sup>lt;sup>66</sup> Hindin, M. (2000), Women's autonomy, women's status and fertility-related behaviour in Zimbabwe, Population Research & *Policy Review*, Volume 19, Issue 3, pp. 255 – 285, 2000. <sup>67</sup> Female beneficiary, Ward 7, Chivi District.

<sup>&</sup>lt;sup>68</sup> Male beneficiaries, Ward 21, Goromonzi District.

<sup>&</sup>lt;sup>69</sup> Male beneficiary, FGD, Ward 7, Chivi District.

asset-based wealth, class, access to remittances income and education were more likely determinants of household well-being and vulnerability than gender or ethnicity.<sup>70</sup>

#### 3.2 Local Economy

Beyond the household level, the research explored the impacts of the HSCT transfer on the local economy and the hypothesis:

The whole community, including non-beneficiaries, will benefit economically from the injection of cash through multiplier effects on local goods, services and labour markets, although this will be mediated by the political, economic and social context.

#### **3.2.1 Economic exchanges**

#### HSCT had no impact on prices

The HSCT had not resulted in any opportunistic price increases in any of the research communities visited. Beneficiaries and non-beneficiaries both unanimously stated that prices did not increase during cash transfer payment dates. A shopkeeper in Chivi District, for instance, stated that her prices were determined by the wholesale price and cost of transportation and that with the growing competition shops cannot just increase their prices. This statement was confirmed by other shopkeepers interviewed who noted that prices are based on a fixed mark-up on the cost of goods and transportation and are not affected by locally-induced cash injections.

Shopkeepers were aware of the competition and aimed to build their business by selling goods at low profit, but at higher turnover. Shopkeepers in general responded to increases in demand by increasing their stocks rather than changing prices:

"If we increase prices opportunistically we will chase our customers away."<sup>71</sup>

#### Impact of HSCT on local economy was positive but marginal

In both Chivi and Goromonzi, the businesses around the research communities were gradually improving as the wider economy was growing, selling more goods and introducing new stocks. For small shops near the HSCT pay points, and where a significant number of beneficiaries live, their volume of sale improved during the HSCT payment day and subsequent couple of days. For them, the pay days were similar to a weekend or end of month day when sales are generally higher. One tuck shop owner in Goromonzi estimated a 50-100 percent increase in his daily average on pay days, increasing sales from USD 20 to USD 30-40.

A small shop owner in Chivi District noted a fourfold increase in her sales during pay day (Box 3.6).

<sup>&</sup>lt;sup>70</sup> Campbell. B.M, Jeffrey. S, Kozanayi. W, Luckert.M, Mutamba.M, Zindi. C (2002), *Household Livelihoods in Semi-Arid Regions: Options and Constraints*, Centre for International Forestry Research.

<sup>&</sup>lt;sup>71</sup> Shopkeeper, Ward 11, Goromonzi District.

#### Box 3.6 Impact of the HSCT: A shopkeeper's story, Ward 32, Chivi District

**Hettie's** shop has been operating since 1980. It has closed and reopened a number of times due to drought and theft. The shop has remained open since 1990, after her children had finished school.

Hettie buys her supplies from Chivi growth point some 50 kilometres away. She buys ten cartons of sugar and flour once a month and sometimes twice monthly. The transport costs are high but she has to put up with it and she needs to keep her shop open. The best trading months for her are May-July when the groundnut seeds are sold and afterwards when the sorghum is harvested. The worst month is October when people are ploughing and people do not have food.

The cash transfer beneficiaries do come to her shop to buy goods. They will buy some sugar and salt, but they do not buy too much as they have to pay for school fees. She does not increase the prices. The prices are determined by the wholesale price and transportation costs. At a business centre, where there are manyshops. one cannot just increase prices as there is a lot of competition.

She gives credit to those who are programme beneficiaries. They come and borrow sugar and mealie meal. They say they will pay her back when the cash transfer comes. She does not give credit to non-beneficiaries as they do not have any means of paying the money back. People on average borrow USD 5-10.

There is a lot of exchange around payment days and she brings more orders for the shop. The daily income she receives depends on how well stocked the shop is. If you have a lot of stock you make a lot of money. On average she can make USD30-50 and during the cash transfer payment she can make around USD 200; this diminishes in the subsequent days.

She cannot take full advantage of the cash transfer as she does not have the capital to fully restock. On the days prior to the cash transfers she does not earn enough money as she also has her own costs to meet. She thinks that over time she may be able to save enough to fully restock. She thinks cash is better than food aid as it enables households to meet their varied needs compared to food aid that does not allow for school fees to be paid. People always buy beer. If more beneficiaries are male you will find a certain proportion buying beer but if you pay woman they do not then buy beer.

For larger shops around trading centres, or those near a growth point, the HSCT injection was not noticeable due to the relatively small number of beneficiary households as a proportion of overall local population. The volume of trade in these areas was determined by the payment of civil servants and other salaried individuals at the month's end or by seasonal variations aligned with the agricultural calendar (with high trading during harvest) or seasonal festivities (Christmas).

Two shopkeepers interviewed in Ward 11 in Goromonzi District, for instance, were not even aware of when the HSCT beneficiaries where paid: "we are not sure when the transfer comes, you should ask the councillor who will know". For them monthly business peaked when the teachers were paid and during the weekend. Moreover the harvest season between May and August were the best months for trade.

Shop owners interviewed were optimistic about the future and had strategies to expand and diversify their stock as more capital was built. Some needed more time to build their stocks and felt that if the cash transfer continued operating for another year their businesses would undoubtedly improve. For them, cash interventions were preferable to other in kind contributions and support as they benefited them more directly:

"As a business person I prefer cash because it circulates and builds our relationships."<sup>72</sup>

#### Beneficiary credit worthiness increased

The HSCT had increased the credit worthiness of beneficiary households, who were in some instances better able to buy goods on credit. Some shopkeepers were completely averse to giving credit, whereas other shopkeepers would lend if they knew the person well and knew that they were working and could afford to pay back the loan.

The beneficiary households were also better able to borrow goods from their neighbours and relatives, as they were seen as able to pay this back:

"These people can now borrow. These people are now known as beneficiaries and [are] more creditworthy."<sup>73</sup>

Some beneficiary households felt that access to credit from shopkeepers had not changed significantly, as two months was seen as a long period of time in terms of borrowing. This was also affected by the uncertainty about payment dates, which made lending less enticing to the shopkeepers.

#### Farm productivity

As noted earlier, the impressions gained from the field were that beneficiaries in Chivi were more labour constrained compared to Goromonzi and were more likely to significantly reduce or stop casual labour to 'rest'. In Goromonzi, constraints to labour, within the household, were less binding and households diverted time from casual labour to their own farm production. Whether this can result in increased productivity depends on whether the overall climatic conditions are favourable and households have timely access to inputs. Currently many households in Goromonzi noted that access to fertilisers was a binding constraint to improved production that was not generally addressed through the HSCT due to size. Overall, it is too early for the HSCT to show any impact on farm production.

#### Size of labour market

A significant number of beneficiary households undertook less casual labour following the introduction of the CT. However, the research found no indications that this had affected either the availability of *maricho* in the market or the wage rates, as the programme's size was small in relation to the total population size, with labour supply abundant. As the programme continues and expands it is important to monitor the impact of the transfer on availability of labour and corresponding wage rates.

## 3.3 Social Networks

In this section we examine the research hypotheses around social networks and economic impacts:

<sup>&</sup>lt;sup>72</sup> Shopkeeper, Ward 11, Goromonzi District.

<sup>&</sup>lt;sup>73</sup> Child Protection Committee members, Ward 32, Chivi District.

Cash transfers increase beneficial risk sharing arrangements and economic collaboration underpinned by social capital (trust-based reciprocity).

Changes in social networks linked to CT positively affected the most vulnerable and least powerful people in a community through greater inclusion in decision making processes (including through an increased ability to make 'social contributions') and increased their entitlement set and livelihood choices.

#### **3.3.1 Risk sharing arrangements**

#### Nuclear and extended family relations

Nuclear family and kin-based relations are central to a household's ability to cope and deal with unexpected shocks. The type of shocks or needs may include lack of labour, draught power, a poor harvest, medical expenses, funeral costs or loss or damage to property or loss of assets. In these instances households revert to existing networks to address these shocks. This support is embedded in the customary traditions of communities within Zimbabwe – a contribution-based social obligation for households that is difficult to neglect or ignore.<sup>74</sup> Analysis of household response to shocks in communal and re-settled areas found 42 percent of the respondents to rely on network responses (support from kin and non-kin social networks) compared to only 14 percent on individual response that relies on the household's own labour, borrowing or sale of assets. Moreover just over half of the network responses were from kin-based relations, and more amongst blood relations<sup>75</sup>.

Institutional analysis in Chivi and Goromonzi provided a mixed picture of the importance and social connectedness of extended family. In Chivi, beneficiaries were more positive about the importance and role of relatives in their lives (see Table 3.1 & Figure 3.3). They were the ones beneficiaries could go to in times of need and support and "share their problems with":

"These are my blood relatives therefore they can assist me whenever a problem is encountered. They remember and they do not go about discussing one's problems to others."<sup>76</sup>

"They [friends and relatives] are very close to us, if we run out of food we go to them." $^{77}$ 

Beneficiaries and non-beneficiaries in the research communities in Goromonzi viewed their relatives in less positive terms. Although some relatives were there to help them when they had problems, others were seen as less supportive: "even if you have relatives, they are stingy and do not help you".<sup>78</sup>

Moreover some of the relatives were seen as "destructive" and a "burden" that keep households down:

"The strangers have no hard feelings whatever you do but your relatives are always pulling you down and trying to destroy you."<sup>79</sup>

<sup>&</sup>lt;sup>74</sup> Dekker. M (2004), Risk, Resettlement and Relations: Social Security in Zimbabwe, January.

<sup>&</sup>lt;sup>75</sup> Relations based on decedents rather than relations formed through marriages.

<sup>&</sup>lt;sup>76</sup> Female beneficiary, Ward 7, Chivi District.

<sup>&</sup>lt;sup>77</sup> Female beneficiary, FGD, Ward 32, Chivi District.

<sup>&</sup>lt;sup>78</sup> Female non-beneficiary, FGD, Ward 11, Goromonzi District.

<sup>&</sup>lt;sup>79</sup> Female beneficiary, FGD, Ward 11, Goromonzi District.

However a caveat to this finding is remittances from close family members. A common source of support to beneficiary households, particularly in time of acute need, were family members from elsewhere (typically Harare or other regions).

The contrast in views on the relative importance and social connectedness with extended family and relatives, between the research communities in Chivi and Goromozi, are likely in part to stem from the different economic vulnerabilities and shocks faced by these districts. In Chivi, basic needs were more immediate and economic vulnerabilities and food insecurity more pronounced across the entire population, perhaps creating a greater need for reciprocal support and solidarity. People realize they may need others' help in the future, so their attitudes toward voluntary sharing and reciprocity are stronger. Acute need is likely to heighten risk-sharing networks in this case. In the more food secure Goromonzi, households had higher aspirations than meeting their basic needs and viewed relatives as impeding on this.

#### Relationships with the wider community

In rural Zimbabwe, community members are expected to support one another, especially the less well-off during important ceremonies, particularly funerals (*chema* payments). Community members usually agree to take part in *chema* payments and jointly agree on how much to contribute. Moreover the relatives of the deceased are expected to pay higher contributions, even if they come from far away.<sup>80</sup>

In Chiva and Goromonzi, traditional contribution-based customs and risk sharing arrangements of households in the research communities went beyond the nuclear and extended family and included the wider community within which the individuals lived, including the church, friends, neighbours and other informal economic networks such as savings groups and funeral societies:

"According to our custom everyone supports the poor and makes contributions for their funeral. If it was not for this custom you would not see these rich people contributing."<sup>81</sup>

In both districts, the beneficiaries and non-beneficiaries were most dependent on church organizations, friends and neighbours in times of need and solace. Some communities also relied on informal rotational saving clubs (*marrounds*) and women's livelihood groups. For the community, the church was a key source of material and spiritual support regardless of status of contributions. They would support community members unconditionally during times of need. Friends were also perceived as an important social network that provided them with advice and emotional support and were sometimes viewed more favourably than relatives:

"Relatives are destructive. They are jealous. They do not give us help when we are in real need. Friends are better than relatives because friends don't get jealous, they help us most and they are genuine."<sup>82</sup>

<sup>80</sup> Dekker (2012) op cit.

<sup>&</sup>lt;sup>81</sup> CPC, FGD, Ward 32, Chivi District.

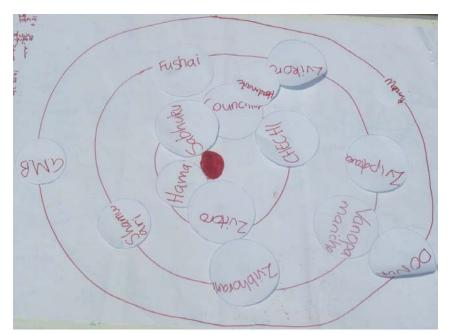
In Ward 21 in Goromonizi, some beneficiaries who were former farm workers and still worked on others' commercial farms reported being able to depend and rely on them for urgent needs (e.g. illness and funerals). Others mentioned the village heads, councillors and even teachers as providing some assistance during emergencies.

In Chivi (Figure 3.3), there was less evidence of beneficiaries being part of any informal savings or lending clubs. The needs in these communities were more immediate and the money was viewed as insufficient to engage in *marrounds* (merry-go-rounds) or *fushai* despite interest:

*"Marrounds* are there but they are far from us at the moment, you try to think of *marounds* but you are also thinking of school fees and food."<sup>83</sup>

As shown in Figure 3.3, their wards councillors, churches and village heads were identified as very important<sup>84</sup> and socially close<sup>85</sup>, and institutions such as the police are rated as less important and socially distant. This figure is also presented numerically under Table 3.1 with individuals and institutions that very important or socially close are marked as one and conversely those less important or socially distant marked as three.

Figure 3.3 Institutional analysis, female beneficiary focus group, Ward 7, Chivi



<sup>&</sup>lt;sup>82</sup> Female beneficiary, FGD, Ward 11, Goromonzi District.

<sup>&</sup>lt;sup>83</sup> Female beneficiary, FGD, Ward 32, Chivi District.

<sup>&</sup>lt;sup>84</sup> Relative importance in their lives.

<sup>&</sup>lt;sup>85</sup> Represented by factors such as accessibility and cooperation/contact.

Institution	Importance *	Social distance	Participant analysis	
Church	1	1	It teaches and guides community members on how to live well with each other in the community. "The church can restrain wayward personalities in the community.".People from different churches relate well with each other despite belonging to different denominations (Zion, Methodist, ZAOGA, AFM, Ngoni, Postori [Apostolic Sect], SDA, Roman Catholic, RCZ). "We all worship the same God."	
Schools	1	2	"The schools are important to us because they equip our children with knowledge so that they can be able to look after us in the future."	
Hospitals	1	2	"The hospitals have good programmes such as vaccination against diseases and for children." "There are no hospitals in our ward so we have to travel long distances on foot since we do not have money for transport."	
Ward councillor	1	1	"He is our father figure who knows that his children are experiencing hunger.". "He is actively seeking solutions/assistance for us and helps in finding food for the community."	
Village head (Sabhuku)	1	1	"Nothing can be done in this community without the <i>Sabhuku</i> 's involvement", he is the father figure in the community therefore highly important. His main role is intermediary in the sense that he receives people's concerns and challenges and puts them forward for consideration by the councillor.	
Fushai (Savings clubs)	1	2	In terms of accessing credit particularly in times of emergencies or problems requiring urgent attention such as sudden illness and funerals, and unforeseen challenges that may arise particularly when the household has no money. The money is usually returned after a month with interest.	
Donors	1	3	Donors such as CARE provide food aid, and another NGO brings inputs that include maize and fertiliser packages to the community. However these donors come once after long periods of absence.	
<i>Maricho</i> (seasonal casual labour)	1	2	"They are important to us as they help us when we have no means of supporting our families." "After working for them, we are paid in cash or kind (a bucket of maize)." Eeven as old as one is, one can participate in <i>maricho</i> as long as one can manage the tasks required."	
Boreholes	1	2	The boreholes provide reliable water for household use. However, most of those located nearer to the homesteads are no longer functional. The only ones working are located further away from the homesteads.	
Stores	1	1	Stores are where people purchase their groceries and where all basic goods are found.	
Relatives	2	1	"These are my blood relatives therefore they can assist me whenever a problem is encountered." "They remember and they do not go about discussing one's problems to others."	
Friends	2	2	They provide advice on some of the problems, with some assisting. However, they can suddenly change their perceptions and attitudes. It is not surprising to hear that they go about gossiping about the beneficiaries' living conditions and challenges.	
Grain Marketing Board	2	3	They provide maize to the community. It is a government initiative to provide maize through the grain loan. The locals pay money towards photocopying identity documents and for transport. The GMB, however, may take 3-4 months to bring the maize supplies.	
Headmaster	2	2	He is relatively important, because he makes the final decision. The household, especially after the cash transfer, is in a better position to negotiate for payment plans for grandchildren attending school. "I would cry bitterly together with my grandson."	
Police	3	3	No close relations. If disputes or problems arise the village head usually addresses them. The police are rarely in the ward.	

\* (1-3) 1=high; \*\* (1-3) 1=close

#### Community relations – Jealousy

The research findings indicate the HSCT had created some tension and jealousy amongst community members in targeted districts, but this had not resulted in visible changes in the relationship between beneficiary and non-beneficiaries. In Goromonzi, beneficiaries felt that they "generally relate well with fellow villagers although one can never know if someone is jealous"<sup>86</sup>. In Chivi, community members shared the same sentiment:

"... the relationships are still the same although people talk about it."<sup>87</sup>

Non-beneficiaries were generally happy for those who had been selected for the programme and felt that they were deserving beneficiaries, however they also felt there were many more deserving people who were currently excluded from the programme:

"Nothing has changed significantly; in fact those who used to see us struggling are at least happy that we are now receiving assistance."<sup>88</sup>

Part of the jealousy and resentment of non-beneficiaries stemmed from limited knowledge on how and why people were selected in the first place:

"People were upset in the village about how it was done but when it was understood they were satisfied."<sup>89</sup>

People knew that the selection was not done at the community level and therefore did not blame the beneficiaries for their lack of selection. However many informants said some blame was channelled to the CPC members who supported the DSW in announcing the programme beneficiaries and in verifying their eligibility. Some CPCs felt that they were despised by some community members who perceived that they influenced the selection process. This had created tension between them and these members.<sup>90</sup>

Some complaints are also directed towards village heads, although they are not formally part of the programme and were not consulted in targeting and selecting programme beneficiaries. Sensitisation of community members following the implementation of the programme has been limited to prepayment talks during disbursement days, and even these were not always undertaken. This has resulted in prolonged confusion, misunderstanding and frustration amongst community members.

Some of the jealousy and tension within the community has been diffused by limiting the ability of beneficiaries to benefit from the other programmes of support by the community. This is limiting the potential synergy with other programmes for the benefit of the recipients, and is intended to be redressed by DSW and partners (See 3.3.2 further below).

<sup>&</sup>lt;sup>86</sup> Male beneficiary, FGD, Ward 7, Goromonzi District.

<sup>&</sup>lt;sup>87</sup> Male beneficiary, FGD, Ward 32, Chivi District.

<sup>&</sup>lt;sup>88</sup> Elderly female beneficiary, FGD, Ward 7, Chivi District.

<sup>&</sup>lt;sup>89</sup> Male non-beneficiary, FGD, Ward 21, Goromonzi District.

<sup>&</sup>lt;sup>90</sup> CPC members, FGD, Ward 11, Goromonzi District.

#### 3.3.2 Beneficiary social inclusion and economic impacts

#### Beneficiary self-esteem

In addition to its material impact in enabling beneficiaries to better meet their immediate food and basic needs, the HSCT showed positive impacts on the psychological well-being of individual beneficiaries. The beneficiaries in both districts had a higher sense of self-esteem emanating from their ability to better meet their own needs and "stand on their own two feet". Moreover many felt greater self-worth due to their perceived increased respect and deference shown to them by the wider community.

In Chivi, the beneficiaries noted that friends and relatives regarded them more highly – "they now see us as real people with worth" – and better respected by business people ("we are now their kings"). Beneficiaries in Goromonzi had similar sentiments, they felt confident amongst friends and relatives and also "felt respected amongst others". In Ward 21, for example, one respondent said she feels better, carries less worry and stress, is less desperate and can sleep better now (see Box 3.4).

#### Beneficiary social inclusion and entry into contribution-based social networks

As discussed above, informal social and economic networks within rural communities in Zimbabwe are often characterised by reciprocity and contribution. In Chivi and Goromonzi Districts, the HSCT was gradually enabling some individuals to rebuild and solidify their existing social networks and to better engage with their communities through church offerings, funeral contributions and generally through increased opportunity for reciprocity with their friends and neighbours.

In Chivi District, beneficiaries felt they were better able to participate in traditional festivities and to socialise with neighbours and friends. Some beneficiaries also reported an increased number of visitors to their households due to increased availability of food, although others felt that the frequency of visitors was more or less the same.

In addition to better access to credit from shops, beneficiaries were also better able to engage in borrowing from friends and relatives as they were now seen as better able to reciprocate and return what they had borrowed. Some beneficiaries also lent resources to nonbeneficiaries but this was purported to be rare, especially in Chivi:

"We are in hard times, you cannot just lend."<sup>91</sup>

"We help each other [beneficiaries and non-beneficiaries] in whatever way we can when we also have food to spare. Now they are also in a position to share since they have begun receiving cash transfers."<sup>92</sup>

<sup>&</sup>lt;sup>91</sup> CPC members, FGD, Ward 32, Chivi District.

<sup>&</sup>lt;sup>92</sup> Female non-beneficiaries, Ward 7, Chivi District.

Most of the beneficiaries in Chivi did not lend to their relatives, neighbours or friends who had asked for support as they did not deem the money was sufficient to go beyond immediate household needs, and also had their own doubts about the trustworthiness of the loan in a context where many households were struggling economically:

"The beneficiaries don't lend money because it causes problems because firstly the money is not enough for the beneficiary and also because the money will not be repaid."<sup>93</sup>

Beyond these lending arrangements, there were a number of contribution-based institutions in Chivi and Goromonzi Districts. The most common were women's savings groups – *fushai* – and other women's livelihoods clubs. The HSCT had not resulted in any significant changes in membership and access to these informal savings and livelihood groups, as significant financial barriers still remained. This barrier was further exacerbated due to the irregular nature of disbursements. The start-up capital required for joining some of the livelihoods groups was also deemed beyond the financial capability of beneficiary households. Some female beneficiaries in Goromonzi, for instance, were interested in joining their women's club that met on a weekly basis in their village but could not afford the money required for some of the projects such as buying material or contributing towards chicken feed:

"The amount of cash received does not allow us to contribute [to savings groups] due to household needs."<sup>94</sup>

#### Beneficiary exclusion from other interventions

The HSCT was designed with the view of providing complementary services to vulnerable households. Those receiving the cash transfer are also meant to be linked to health, education and social services (see section 3.4.3). However one of the unintended consequences of the cash transfer had been exclusion of beneficiaries from other forms of support provided to the community:

"When you are a CT beneficiary you can't be included in other sources of support."95

The community members in both districts seemed to hold an egalitarian view of how resources should be distributed amongst community members so that the entitlement of some benefits often resulted in exclusion from other benefits distributed through the community. In Ward 7 in Chivi, for instance, the HSCT had created tensions about who should be entitled to a government-supported grain loan scheme, and some members of the community began to question the inclusion of HSCT beneficiaries into this programme. The ward councillor and village heads together with CPC focal point had intervened to explain the complementarity of the two interventions and to ensure that the grain loan benefitted the poorest in the

<sup>&</sup>lt;sup>93</sup> Male beneficiary, FGD, Ward 11, Goromonzi District.

<sup>&</sup>lt;sup>94</sup> Female beneficiary, FGD, Ward 7, Chivi District.

<sup>&</sup>lt;sup>95</sup> Male beneficiary, FGD, wWrd 32, Chivi District.

community. Despite this, some beneficiaries believed, wrongly, that they were not eligible for other programmes of support:

"Since the programme [HSCT] started I'm not able to join anything else."<sup>96</sup>

Overall, the cash transfer had not resulted in the formation of new groups in the researched wards, with the exception of one example in Goromonzi where a group of beneficiaries pooled their resources together to pay for the school fees of their children. The HSCT had created some tensions with the existing power relations within the community by bypassing the traditional power structures and marginalising village heads from the operations of the programme, especially during the selection of beneficiaries. The village heads were unsurprisingly unhappy about being undermined and felt "they knew their community members well" and should have been consulted, particularly in the selection process:

"This programme was supposed to go through us. Because we have knowledge of our people. The village head is the one who understands the needs of his people and poverty in his community but it didn't happen like that..... There are a lot of poor people in this community and as I have reiterated I understand the community better and I know who is supposed to be benefiting. It is also written in the bible that the leader knows his people best."<sup>97</sup>

Whilst the traditional authorities felt there were many deemed deserving who were not part of the programme, they did not feel that those selected were not deserving. It is not clear whether the inclusion of the traditional authorities would have resulted in improved inclusion errors or increased exclusion errors. Whilst community-based targeting is viewed as being better placed in identifying the target population, they may also result in exclusion of the marginalised segments of the community and result in elite capture<sup>98</sup>. Indeed, part of the disgruntlement of the traditional authority may be due to loss of control of resources and patronage rather than poor targeting of deserving beneficiaries.

The community members had mixed reactions to this. Some felt that the village head or at least CPC members should have been involved in community selection; others however felt that the village heads were biased and would have selected their friends and relations. Nevertheless, as mentioned earlier, village leaders are involved de facto in programme operations, particularly in mediating grievances and interacting closely with CPC members.

<sup>&</sup>lt;sup>96</sup> Male beneficiary, Key Informant Interview, Ward 7, Chivi District.

<sup>&</sup>lt;sup>97</sup> Village Head, Ward 11, Goromonzi District.

<sup>&</sup>lt;sup>98</sup> OPM briefing note (2009), Effective targeting of poverty-focussed programmes – how to reach the poorest household'; Coady, D, Grosh. M, Hoddinott. J, Targeting of Transfers in Development Countries: Review of Lessons and Experiences.

### 3.4 **Operational Issues**

This section looks at the operational issues related to the impact of the HSCT and addresses the following hypothesis:

Cash and in-kind transfers can be improved through a better understanding of likely household and local economic impacts.

#### 3.4.1 HSCT targeting

#### Perceived exclusion and inclusion errors

There was a perception by both beneficiaries and non-beneficiaries in our research communities that most of those selected by the HSCT programme were deserving beneficiaries. Beneficiaries were largely from the poorest groups within the community that were often characterised as those containing child-headed households ("the child is the mother"), the chronically ill, disabled and elderly members who were unable to work or did so with difficulty and, as one non-beneficiary male elder in Chivi put it, "for this group it is all death". As one shop owner across the pay point in Goromonzi noted:

"Some people were not happy with the selection criteria but I'm satisfied with what I see with my own eyes. If you get the community to select there will be a lot of hatred and people will be bewitching each other. The method used was fair."<sup>99</sup>

The exception to this was Ward 32 in Chivi, where community members felt that many of those who were selected for the programme were not the most vulnerable or poorest members in the community (reference well-being table). In this ward many of the beneficiaries were perceived to come from the better off group that were richer in assets, could afford "2-3 meals a day", were able to pay for school fees and some were salaried households.

To this effect, in Chivi, CPC focal persons noted that a list of non-deserving beneficiaries was compiled (using form 11) and sent to DSSO for review and removal, however "their names kept reappearing on disbursement days and they continue to receive payments". Upon further inquiry on continued reappearances of the non-deserving beneficiaries, the explanation given was that "the computer with the database was not working" and, on a subsequent payment, CPC focal points were informed that "what there is, is what we will continue working with for the time being". An interview with the DSS in Goromonzi also elicited that the forms of non-deserving beneficiaries were sent to the Ministry but were not responded to and continued to reappear.

Whilst the inclusion errors were generally perceived to be low, there was a view, particularly in Goromonzi, that many eligible households were not included in the programme:

<sup>&</sup>lt;sup>99</sup> Shopkeeper, Ward 11, Goromonzi District.

"We have so many poor/destitute households deserving inclusion in the HSCT."<sup>100</sup>

Following the first payment the CPC focal persons were advised to prepare a list of potential beneficiaries that might have been left out. These lists were duly prepared and submitted to the DSS. However, a subsequent decision was made not to update the beneficiary list although this information did not seem to have uniformly filtered through to the community. Some CPC members were still expecting the DSS staff to come to the communities to conduct interviews with these potential beneficiaries, whilst others were told that this was the final list of beneficiaries until the retargeting exercise in two years' time:

"We have come up with 130 potential beneficiaries but they have not been included, Mr... from DSS said they would come and conduct interviews but they are yet to do so.<sup>101</sup>

Whilst the programme resources and staff capacity may have dictated the need for periodic retargeting, if there are significant exclusion errors, many extremely vulnerable people have to cope with their constraints for another two years. As one potential non-beneficiary put it during the community debrief:

"Two years is a very long time to wait, in two years people might be dead and children may not be going to school."<sup>102</sup>

#### Targeting procedure

Beneficiaries and non-beneficiaries in both districts were not aware of how and why some community members were selected and others were not, this was to some extent driven by how the programme was designed and partly due to poor communication with community members subsequent to beneficiary selection and enrolment.

With the intention of minimising local elite capture and political tinkering, the programme was initially implemented discreetly. This initial secrecy during the targeting stage had, as highlighted in the previous section, minimised the inclusion errors in the programme. However it had also created some tension and resentment amongst community members and angered the traditional leaders who felt marginalised. These tensions and resentments could have been mitigated through a better communication strategy. Whilst the programme officials and CPCs did inform the communities about the purpose of the programme and its intended beneficiaries during the first payment, it was only done at the pay points, a central point shared by a number of communities, some a fair distance away. DSS officials in the research districts noted that pre-disbursement speeches were not consistently undertaken due to time pressures.

<sup>&</sup>lt;sup>100</sup> CPC members, Ward 7, Chivi District.

<sup>&</sup>lt;sup>101</sup> CPC focal point, Ward 7, Chivi District.

<sup>&</sup>lt;sup>102</sup> Female non-beneficiary, community debrief, Ward 11, Goromonzi District.

Part of the resentment and jealousy within the community arose from the fact that many equally deserving households had been left out. This finding tallies with the findings of an analysis of the process and results of the targeting report, which also found significant exclusion errors<sup>103</sup>. The report highlights a number of factors resulting in this high exclusion error, including omission of a number of villages within the wards at some stage of the targeting process, absenteeism of households during callback visits and systematic problems regarding data entry and processing. The qualitative research in Chivi and Goromonzi Districts corroborates some of these findings. CPCs in the wards felt that some villages were entirely left out and some individuals were missed due to their absence during the enumerators' visit to the community:

"[for the census] A commuter minibus moved through the villages, but it did not cover all villages and some villages were completely left out, which resulted in some deserving households being excluded. Callbacks were made on absentee households although some were still not found to be at home."<sup>104</sup>

Whilst the operational manual provides a number of validation and verification steps to minimise inclusion and exclusion errors, these were only designed for the period immediately after the initial targeting was done and had not always been systematically followed. This, combined with lack of formalised redressal system where grievances of beneficiary and non-beneficiary community members can be channeled or dealt with, had resulted in potentially significant exclusion errors.

Despite not being part of the programme or consulted, the traditional leaders and councillors are de facto dealing with a number of grievances related to the HSCT. Non-beneficiaries who felt they should have been included went to the traditional leaders to complain about not being selected and seek explanation as why some members of the community were selected and others not. The traditional authority and councillors were also dealing with the tension arising between community members and had intervened in instances were beneficiaries were excluded from other programmes.

Programme monitoring reports and findings from the field suggest that the HSCT validation and monitoring activities had not been implemented in accordance with the manual of operations. This had largely been driven by time constraints but also perhaps due to limited resources and low capacity of the key implementing institutions, including DSSO and CPC members.

DSSO and CPCs were often notified last minute on the next payment date and subsequently struggled to mobilise beneficiaries on time. CPCs sometimes covered long distances on foot to notify beneficiary households and had not yet received the bicycles they were meant to be given as part of their work (see Box 1.1). Overall, the CPCs demonstrated high-level commitment and interest in the programme, however further support and capacity

<sup>&</sup>lt;sup>103</sup> Schubert and Chirchir (2012) op cit.

<sup>&</sup>lt;sup>104</sup> CPC members, FGD, Ward 21, Goromonzi District.

development is required for them to provide an effective role in the implementation of this programme.

#### 3.4.2 Payments

Concerned with the fiduciary risks involved around disbursement of large sums of cash to communities, the international development partners require an audit of the previous payment cycle before releasing the subsequent disbursements. This has meant that while beneficiaries in the two districts were supposed to be paid every two months, they were in effect paid less regularly and alerted of the payment dates very late. In general, the beneficiaries were not aware of the payment dates: "we are paid every two to three months".

These delays in payments and late notifications have had serious ramifications on the operational effective of the programme and more importantly on the well-being of the ultimate beneficiaries.

The delays and uncertainty around payments have affected beneficiaries' ability to plan and meet their necessities and consider investments, in the case of Goromonzi, (See Box 3.5). The uncertainty has also encouraged continued distress sale of productive assets and additional borrowing, especially for the most vulnerable who have no other sources of livelihoods. As one beneficiary in Chivi describes it:

"Due to late disbursements of the transfer, some debts do accumulate and when this happens the person falls into poverty."<sup>105</sup>

The beneficiaries were also less creditworthy than they would otherwise have been as shopkeepers/lenders were not certain about when they would be paid. Shopkeepers and wider business communities too were less able to take full advantage of the payments and restock their shops in time, due to lack of awareness of payment dates.

Finally, the payment distances were deemed too far apart for many beneficiaries, especially the elderly and disabled who were covering long distances on foot.

#### **3.4.3 HSCT transformative potential**

#### Building on household and local economic impacts

This programme is targeted towards labour-constrained and food-poor households and primarily functions as a safety net. Households mostly used the transfer on immediate food needs and on school and health needs of the family. Productive investments and accumulation of assets were very limited, especially in the highly food insecure District of Chivi. Additionally, given the nature of the targeted beneficiaries who were predominately composed of elderly, the chronically ill and labour-constrained households, the additional source of income was used as a substitute to arduous and physically taxing casual labour that

<sup>&</sup>lt;sup>105</sup> Male beneficiary, Key Informant Interview.

these households undertake in order to meet their immediate needs. Therefore, by design, the programme is limited in its ability to transform the economic potential of the beneficiary households and their wider local economy.

Nevertheless, findings of this research indicate that household and local economic impacts of the programme can be further optimised and enhanced through improvements in the operations of the programme. Certainly a regular, predictable timing of payments enables households to better plan and meet their requirements and access credit more easily and it also provides more certainty to the shopkeepers to stock up during payments dates. Given that the cash transfers are used to meet regular and more immediate needs, beneficiaries preferred to have payments on a periodic and more consistent monthly basis instead of every two months, as needs were noted as more immediate and regular<sup>106</sup>.

Many households noted the amount to be insufficient to meet their entire needs especially for larger families. Nevertheless, they saw the cash transfer as a gift and were grateful for receiving this and viewed it as enabling them to at least meet some of their basic needs.

Finally, concerning programme coverage, people generally expressed the view that greater coverage rather than increasing the amount of payment was their preference.

#### Complementarity with other development initiatives

The operational design of the programme is meant to take a holistic view of the needs of the vulnerable beneficiaries and provide them with a number of complementary services.

HSCT beneficiaries are meant to be eligible for the Assisted Medical Treatment Orders (AMTOs) and the Basic Education Assistance Module (BEAM).<sup>107</sup> "Institutional Grants" for support to residential institutions for children and "Support to Families in Distress", meanstested, non-contributory public assistance transfers, and travel warrants too are meant to provide complementary services to the HSCT programme.

Following expenditure on food items, education and health contributed to the largest proportion of household expenditures. Integration of the above-mentioned complementary services into a package of support for beneficiary households would enhance their resilience and ability to shift their resources from dealing with immediate shocks and daily needs to longer term economic investments. However provision of complementary services to the same beneficiary households, at the expense of excluding other equally vulnerable or marginally better off households in the community, might go against the egalitarian ethos of community members and be difficult to implement without sufficient community sensitisation.

<sup>&</sup>lt;sup>106</sup> Female beneficiary, FGD, Ward 11, Goromonzi district

<sup>&</sup>lt;sup>107</sup> AMTOs is a fee waiver voucher from MOLSS for referral hospitals/clinics and BEAM is a cash grant for school fees, exam fees and levies.

## 4. Conclusions and Recommendations

## 4.1 Conclusions

Household economic impacts

The report aimed to test the following hypothesis at the household level:

The introduction of a small but predictable flow of cash income improves livelihood choices and productive investments, although vulnerable households will be more highly constrained in their decision making on how to use the additional cash.

Cumulative findings from international research on cash transfer impacts in different countries has confirmed that small but reliable cash transfers can help poor households to diversify livelihoods and increase income by avoiding short-term distress sales of labour or assets 108 and by supporting longer term investment in assets. Cash transfer experiences, for example from Maharashtra, India and from Ethiopia, provide evidence that "transfers allow households to make small investments; and in some cases take greater risks for higher returns".<sup>109</sup>

This research found HSCT to mainly function as a safety net for the beneficiaries as designed by the programme. The CT enabled beneficiary households to reduce distress sale of assets and reduce indebtedness of households. It helped beneficiaries be more self-reliant and better meet their food requirements. Beneficiary households were able to purchase more quantities of food and in some instances diversify their diets in and around the payment dates.

The HSCT also enabled the households to negotiate payment plans with schools and pay their children's school fees, thus building human capital and investment in the future. There were some indications of productive economic investments in Goromonzi where households were more food secure and had a more productive resource base as climatic conditions were more favourable. However, overall, investments were limited and in the District of Chivi very scarce.

Beneficiary households were more creditworthy than non-beneficiaries and borrowed to meet their immediate food needs. In general, however, they remained risk averse and disinclined to borrow when not urgent.

Most beneficiary households stated that the decisions on resource allocation were made by the head of the households in consultation with the rest of the family. Well over half of the beneficiary households were headed by woman, de facto making them the main decision makers on how the HSCT was spent.

<sup>&</sup>lt;sup>108</sup> See for example, Slater, R. et al (2006) *PSNP policy, programme and institutional linkages, Final Report*. ODI, the IDLgroup and Indak International, London, September.

<sup>&</sup>lt;sup>109</sup> Arnold, C. with Conway T. & Greenslade M. (2011) op cit., p. 35.

Households receiving CT were also doing less casual labour – physically demanding and poorly paid *maricho* – and restricting their casual work to times of need and as a measure of last resort. Instead they were diverting their labour into increasing the productivity of their own plots, backed up in some cases in Goromonzi by investment in fertilisers and other productive inputs. This implies to some extent that households were undergoing a process of increased economic autonomy and self-reliance; however, this is too early to fully capture.

#### Local economy impacts

The research looked at the following hypothesis at the local economy level

The whole community, including non-beneficiaries, will benefit economically from the injection of cash through multiplier effects on local goods, services and labour markets, although this will be mediated by the political, economic and social context.

Existing research on the local economy impacts of cash transfers is quite limited, with more research required on this second order impact.<sup>110</sup> There is, however, some scattered evidence that cash transfers provide a local economy stimulus in the shape of increased demand for consumption goods, inputs or assets. These findings are supported by the tendency for poor people to spend locally, and on locally produced rather than imported goods. An impact assessment of the Child Grant Programme (CGP) in Lesotho, for instance, found real economic multiplier impacts of 1.36 Maloti for every Loti disbursed<sup>111</sup>. In Kenya, multiplier effects are of the magnitude of 1.08 and 1.23 for every Kenyan Shilling transferred.<sup>112</sup>

This research did not confirm this hypothesis and overall, no evidence of perceived significant changes in the local economy was captured. The research found no evidence of opportunistic price increases due to the introduction of the HSCT. Prices were determined based on application of fixed profit margins to the cost of inputs and transportation. Businesses reacted to increases in demand by increasing the supply of goods sold.

Around pay day, the HSCT injection of cash had a noticeable impact on demand in the small shops close to pay points and where a large proportion of beneficiary households lived. The programme however had not had significant impact on the economic activity of larger shops whose trading activity and takings were determined by the seasonal agriculture calendar, festive periods and more regularly on the income of salaried civil servants.

Although the HSCT resulted in beneficiaries reducing causal labour (*maricho*), the research found no indications that this had affected either the availability of *maricho* in the market or the wage rates as the programme's size was small in relation to the total population size, with

<sup>&</sup>lt;sup>110</sup> Arnold, C. with Conway T. & Greenslade M. (2011) op cit., p.35.

<sup>&</sup>lt;sup>111</sup> Taylor, J.E. Thome, K. Filipski, M. (2013), *Evaluating Local General Equilibrium Impacts of Lesotho's Child Grants Programme*, FAO.

<sup>&</sup>lt;sup>112</sup> Taylor, J.E. Kagin, J. Filipski, M, Thome, K. (2013), *Evaluating general equilibrium impacts of Kenya's cash transfer programme for orphans and vulnerable children* (CT-OV), FAO.

labour supply abundant. As the programme continues and expands it is important to monitor in the impact of the transfer on availability of labour and corresponding wage rates.

#### Social networks

The report also examined the following two hypotheses:

Cash transfers increase beneficial risk sharing arrangements and economic collaboration underpinned by social capital (trust-based reciprocity).

Changes in social networks linked to CT positively affected the most vulnerable and least powerful people in a community through greater inclusion in decision-making processes (including through an increased ability to make "social contributions") and increased their entitlement set and livelihood choices.

Wider research on the impact of cash transfers is limited but suggests that transfers can build self-esteem, status and increase choice amongst vulnerable people, including the elderly, enabling them to be active members of their households and communities, rather than perceived as "burdens".<sup>113</sup> Qualitative research in Namibia and Lesotho found that social pensions have improved the status of older people without relatives, who might otherwise have been isolated and excluded from community life.<sup>114</sup>

In this research households were found to rely heavily on their kin-based relations, family and friends and faith-based organizations. Whilst the CT had created some tensions and jealousy in the community, it had not overall affected the relations between community members.

The HSCT was enabling beneficiaries to become more self-reliant and have more self-esteem. The HSCT was gradually enabling some individuals to rebuild and solidify their existing social networks and better engage with their communities through church offerings, funeral contributions and generally through increased opportunity for reciprocity with their friends and neighbours.

The CT had not resulted in the creation of new social groups nor had it significantly altered access to informal rotational savings and livelihoods support groups as financial barriers and irregularity of payments still prohibited access.

The programme does not operate directly through local administrative or traditional power structures (village head, headman, etc.) during its implementation, creating some dissatisfaction amongst traditional leaders. There was no indication that the programme targeting would have been more effective had the local authorities been involved in selection of the beneficiaries. Local leaders, however, are involved in the programme by default, as

<sup>&</sup>lt;sup>113</sup> Arnold, C. with Conway T. & Greenslade M. (2011) op cit., p. 41.

<sup>&</sup>lt;sup>114</sup> Save the Children UK, HelpAge International &Institute of Development Studies (2005). *Making cash count*. Brighton: Institute of Development Studies.

focal points for grievances and for providing information. Their leadership roles and subsequent support across the different interventions that target rural communities are central.

#### **Operational issues**

Finally, the report also detailed the operational issues related to the impact of the HSCT in addressing the following hypothesis:

Cash and in-kind transfers can be improved through a better understanding of likely household and local economic impacts.

The final hypothesis addressed by the research is somewhat delinked from existing evidence on cash transfers but builds on the broader notion that impact evaluation can feed back into what is described as "evaluative practice", in which reflections on impact motivate improvements in design and delivery.<sup>115</sup> The focus in this research was on the relationship between understanding household and economic impacts and improving operational support for a more transformative, productive use of the cash transfer.

Overall, the programme was found to be well targeted with low perceived inclusion errors, with the exception of one ward in Chivi District. There was a wider perception, however, that many deserving households were excluded as a result of the programme's operations both at mobilisation and also during verification. Moreover as retargeting is planned as a bi-annual activity the programme risks excluded deserving beneficiaries for long periods of time when needs are immediate and urgent.

There were severe delays in the last payment (one month late) due to heavy condition prior to release of payments. This was having a negative effect on beneficiary households' ability to cope, maintain their asset base, remain credit-worthy (and so spread their lumpy income), and engage in contribution-based activity, thus threatening to dismantle many of the positive gains of the programme. The uncertainty of payments limits household budgeting and planning and may actually cause further borrowing and accumulation of debt.

The programme lacks a comprehensive and ongoing community strategy and, in practice, only organised information campaigns during the first payments (for the programme under phase I). This heightened community tensions and contributed to their continued lack of understanding about the programme. It also presents a missed opportunity for raising awareness and providing counselling on specific issues, such as HIV/AIDs, use of cash, among others. The programme also lacked a formal redressal mechanism to deal with communities' complaints or consider the case of potentially deserving households.

<sup>&</sup>lt;sup>115</sup> See for example Abbott D., Brown S. & Wilson G. (2007). Development management as reflective practice, in *Journal of International Development* 19(2), pp. 187-203.

## 4.2 Recommendations

#### Timely payments for beneficiaries

Although still at an early stage, the HSCT programme has made some positive contributions to beneficiary well-being enabling them to be more self-sufficient and provide for their immediate needs. However, some of these benefits are being stalled and risk being regressed due to delays and uncertainty about payment dates. While the concerns of donors on financial risks pertaining to the programme are understood, it seems that the negative ramifications outweigh their potential benefit. The delays and uncertainty about payments affect beneficiaries' ability to plan and budget and shopkeepers' ability to restock and invest. The effects are disproportionately worse for the most vulnerable households who may have to continue depleting their assets or become heavily indebted when payments do not come on time.

It is recommended that the payments' conditionality be delinked for the payment audit reports. Since the initial audit reports show the programme reaching its intended targeted population an annual or biannual audit is proposed, instead of the quarterly audits currently undertaken that are costly and affect the effectiveness of the programme.

#### The role of community power structures

Despite not being part of the programme or consulted, the traditional leaders and councillors are de facto, dealing with a number of grievances related to the HSCT. Given this fact and the purportedly high exclusion errors, careful consideration to the grievances of community members and engagement with the traditional authorities is warranted. It is recommended that a review be undertaken of the implementation arrangements at local levels to identify how best to involve local leadership structures, including local administration, elected leaders, formal and informal/traditional leaders. Given the new functions, it will be critical to plan for capacity development of these people.

To improve implementation and operations at community levels, it is also recommended that the CPCs are provided adequate and ongoing support to effectively perform their functions. This would include a first training followed up by refreshers, adequate transport (bicycles as planned), sufficient stipends to operate, and ongoing and more regular backstopping from DSW.

#### Communication and awareness raising

Linked with the engagement of local power structures, a more comprehensive and specifically periodic communications strategy targeted at the community level (as opposed to pay points) will help community members better understand the purpose of the programme and diffuse unnecessary resentment and tension within the community. It is recommended therefore that the communication strategy of the programme is reviewed to incorporate systematically community-wide awareness-raising and payment communication programmes that cover a range of issues relevant to beneficiaries in the specific as well as the wider community.

#### Complementarities between programme initiatives

The integration of complementary services into a package of support for beneficiary households will enhance their ability to shift their resources from dealing with immediate shocks and daily needs to longer term economic investments. However, provision of complementary services to the same beneficiary households at the expense of excluding other equally vulnerable or marginally better off households in the community may go against the egalitarian ethos of community members and be difficult to implement without sufficient community sensitisation. Given the GoZ intention and priority to harmonise programmes, notably to optimise value for money, this report endorses this view, but also recommends caution to analyse how to prevent tensions and possible conflict and resentment in communities. This could be mediated by communication campaigns, and increasing or offering other types of services such as agricultural extension, micro-finance services, income-generating support, etc. It should be highlighted that these proposed ideas were actually raised by community members during the community feedback sessions. An opportunity and entry point to respond to local-level demand-driven recommendations are clearly present.