COMMISSION DU CODEX ALIMENTARIUS



Organisation des Nations Unies pour l'alimentation et l'agriculture



Viale delle Terme di Caracalla, 00153 Rome, Italie - Tél: (+39) 06 57051 - Courrier électronique: codex@fao.org - www.codexalimentarius.org
Point 4 de l'ordre du jour
FH/47 CRD/6

PROGRAMME MIXTE FAO/OMS SUR LES NORMES ALIMENTAIRES COMITÉ DU CODEX SUR L'HYGIÈNE ALIMENTAIRE

Quarante-septième session

Boston, Massachusetts, États-Unis d'Amérique, 9 – 13 novembre 2015

RAPPORT DU GROUPE DE TRAVAIL PHYSIQUE SUR L'AVANT-PROJET DE DIRECTIVES SUR LA MAÎTRISE DES *SALMONELLA* SPP. NON TYPHIQUES DANS LA VIANDE DE BŒUF ET LA VIANDE DE PORC

Généralités

Lors de sa quarante-sixième session, le Comité du Codex sur l'hygiène alimentaire est convenu de créer un groupe de travail physique (GTp) qui se réunirait la veille de la séance plénière de la quarante-septième session. Ce GTp s'est réuni l'après-midi du dimanche 8 octobre 2015. La réunion a duré trois heures, puis elle s'est interrompue et les discussions ont repris dans la matinée du lundi 9 novembre pendant une heure.

Le document de travail soumis à discussion lors de la réunion du GTp recueillait toutes les observations formulées par les pays concernant le document CX/FH 15/47/5, ainsi que les recommandations émanant de la réunion du groupe de travail d'experts de la FAO/OMS. Ce document de travail a été diffusé en tant que CRD3. Le GTp a analysé chacun des paragraphes du CRD3.

Les points clé ayant été abordés par le GTp comprennent :

1. Un certain nombre de délégations ont demandé que l'inspection ante-mortem soit ajoutée en qualité d'étape additionnelle dans les diagrammes de flux concernant le bœuf et le porc, et qu'elle soit discutée dans le corps du document.

Décision : Le GTp est convenu que la discussion portant sur l'inspection ante-mortem serait ajoutée en tant que section à part à l'étape de stabulation, tant pour la viande de bœuf que pour la viande de porc.

2. Certaines délégations ont demandé des explications sur la mention du traitement bactériophage dans la Section portant sur les bonnes pratiques d'hygiène (BPH) du document sur la viande de bœuf. Ces délégations se demandaient s'il s'agit d'une mesure fondée sur les BPH ou sur les dangers, si elle repose sur des bases scientifiques, et si elle est amplement utilisée dans les pays membres. Il leur a été répondu que, la littérature scientifique ne pouvant apporter aucun élément permettant de quantifier l'efficacité de cette mesure, le Groupe de travail d'experts de la FAO/OMS n'a pu la classifier comme une mesure fondée sur les dangers.

Décision : Ces directives doivent être flexibles, et laissent à la discrétion des pays membres le choix des mesures à utiliser. S'agissant d'une mesure approuvée et utilisée dans certains états membres, il a été décidé de retenir cette mesure dans le document à titre de mesure d'exemple. Toutefois, le GTp a modifié la tournure de la phrase pour qu'il soit bien clair que cette mesure figure à titre d'exemple ou d'option, et que les pays membres ont la liberté de choisir s'ils souhaitent l'adopter ou non.

3. La question de savoir s'il serait opportun d'ajouter que les animaux devraient jeûner avant l'abattage a été soulevée. Le GTp a considéré qu'il s'agit plutôt d'une mesure qui doit être appliquée au niveau de la ferme, et qui devrait donc être incluse dans le projet de document de l'OIE sur le bétail. Le délégué de l'OIE a exprimé son accord et a déclaré qu'il en ferait état au groupe de rédaction de l'OIE. Une discussion visant à déterminer si la durée du jeûne devrait être spécifiée a aussi eu lieu.

Décision : Bien que l'OIE ait déclaré que ce sujet serait soumis à son groupe de rédaction, le GTp a décidé d'en faire mention dans les directives, dans la section relative à la stabulation, afin de rappeler l'importance de cette mesure. Il n'a pas été possible de spécifier la durée spécifique du jeûne, car celle-ci varie selon les pays ou les régions.

4. La question s'est posée de savoir si l'utilisation de l'adjectif « excessive » à plusieurs reprises dans le document pour définir la contamination, était pertinente et appropriée.

Décision : Le GTp a recommandé de retenir l'adverbe « excessivement », qui permet une certaine flexibilité et laisse entendre que chaque pays peut déterminer ce qui leur semble approprié, plutôt que « excessive ».

5. Le GTp a rappelé au groupe de travail technique que plusieurs des commentaires concernant le document relatif au bœuf seraient également pertinents pour le document relatif au porc.

Décision : Le groupe de travail technique est convenu de réviser les observations et d'apporter les modifications nécessaires au document relatif au porc.

À l'issue de la réunion, le GTp était d'avis que le document était complet. Ainsi, le GTp a recommandé que ce document soit soumis au CCFH pour examen par la plénière à l'étape 5/8.

DRAFT GUIDELINES FOR THE CONTROL OF NONTYPHOIDAL SALMONELLA SPP. IN BEEF AND PORK MEAT

CAC/GL XX-XXXX

Table of Contents

- 1. Introduction
- 2. Objectives
- 3. Scope and use of the Guidelines
 - 3.1 Scope
 - 3.2 Use
- 4. Definitions
- 5. Principles applying to control of Salmonella in beef and pork meat
- 6. Risk Profiles
- 7. Primary production-to-consumption approach to control measures
 - 7.1 Generic flow diagram for application of control measures
 - 7.2 Availability of Salmonella control measures at specific process flow steps addressed in these Guidelines
- 8. Control measures (Primary Production)
- 9. Control measures (Processing)
- 10. Control measures (Distribution Channels)
- 11. Control measures
 - 11.1 Development of risk-based control measures
- 12. Implementation of control measures
 - 12.1 Prior to validation
 - 12.2 Validation
 - 12.3 Implementation
 - 12.4 Verification of control measures
- 13. Monitoring and review
 - 13.1 Monitoring
 - 13.2 Review
 - 13.2 Public health goals
- Annex I Specific Control Measures for Beef (for Sections 7 to 10)
- Annex II Specific Control Measures for Pork (for Sections 7 to 10)

1. INTRODUCTION

1. Salmonellosis is one of the most frequently reported foodborne diseases worldwide with beef and pork meat considered important food vehicles. The burden of the disease and the cost of control measures are significant in many countries and contamination with zoonotic nontyphoidal *Salmonella*¹ has the potential to disrupt trade between countries.

2. The large degree of variation exhibited by *Salmonella* in their biological properties, host preferences, and environmental survival presents a particular challenge for controlling the presence of *Salmonella* in animal production. In practice, this means that there is no "one size fits all" solution, and different production systems may require different approaches to control the various serovars of *Salmonella*.

3. These Guidelines apply a risk management framework (RMF) approach as advocated in *Principles and Guidelines for the* Conduct *of Microbiological Risk Management (MRM)* (CAC/GL 63-2007). "Preliminary Risk Management Activities" and "Identification and Selection of Risk Management Options" are represented by the guidance developed for control measures at each step in the food chain. The following sections on "Implementation" and "Monitoring" complete the application of all the components of the RMF.

4. The Guidelines build on general food hygiene provisions already established in the Codex system and propose potential control measures specific for *Salmonella* strains of public health relevance in beef and pork meat. In this context, the Codex Alimentarius Commission (CAC) is committed to develop standards that are based on sound science². Potential control measures for application at single or multiple steps of the food chain are presented in the following categories:

- <u>Good hygienic practice (GHP) based:</u> They are generally qualitative in nature and are based on empirical scientific knowledge and experience. They are usually prescriptive and may differ considerably betweenamong countries.
- <u>Hazard based:</u> They are developed from scientific knowledge of the likely level of control of a hazard at a step (or series of steps) in a food chain. They are based on a quantitative base estimate in the prevalence and/or concentration of *Salmonella*, and can be validated as to their efficacy in hazard control at a specific step. The benefit of a hazard-based measure cannot be exactly determined without a specific risk assessment; however, any significant reduction in pathogen prevalence and / or concentration is expected to provide a certain level of human health benefit.

5. Examples of control measures that are based on quantitative levels of hazard control have been subjected to a rigorous scientific evaluation in development of the Guidelines. Such examples are illustrative only and their use and approval may vary amongst member countries. Their inclusion in the Guidelines illustrates the value of a quantitative approach to hazard reduction throughout the food chain.

6. The Guidelines are presented in a flow diagram format so as to enhance practical application of a primary production-to-consumption approach to food safety.

- 7. This format:
 - Demonstrates the range of the approaches of control measures for Salmonella.
 - Illustrates relationships between control measures applied at different steps in the food chain.
 - Highlights data gaps in terms of scientific justification / validation for control measures.
 - Facilitates development of hazard analysis and critical control points (HACCP) plans at individual establishments and at national levels.
 - Assists in judging the equivalence³ of control measures for beef and pork meat applied in different countries.
 - Illustrates the interdependent relationship between Codex <u>guidelines</u> and OIE <u>guidelines</u> <u>standards</u> throughout the food chain. These Guidelines do not deal with matters of animal health unless directly related to food safety or suitability.
- 8. In doing so, the Guidelines provide flexibility for use at the national (and individual processing) level.

¹ Human pathogens of public health relevance only. For the purposes of this document, all references to *Salmonella* relate only to human pathogens.

² Strategic Goal 2 of the Strategic Plan of the Codex Alimentarius Commission is to "Ensure the application of risk analysis principles in the development of Codex standards" and the CAC Procedural Manual states that "Health and safety aspects of Codex decisions and recommendations should be based on a risk assessment, as appropriate to the circumstances" - 23st Edition, page 218.

³ Guidelines on the Judgement of Equivalence of Sanitary Measures Associated with Food Inspection and Certification Systems (CAC/GL 53-2003).

2. OBJECTIVES

9. These Guidelines provide information to governments and industry on the control of nontyphoidal *Salmonella* in beef and pork meat that aim to reduce foodborne disease whilst ensuring fair practices in the international food trade. The Guidelines provide a scientifically sound international tool for robust application of GHP- and hazard-based approaches for control of *Salmonella* in beef and pork meat according to national risk management decisions. The control measures that are selected can vary between countries and production systems.

10. The Guidelines do not set quantitative limits for *Salmonella* in beef and pork meat in international trade. Rather, the Guidelines follow the example of the overarching *Code of Hygienic Practice for Meat* (CAC/RCP 58-2005) and provide an "enabling" framework which countries can utilise to establish control measures appropriate to their national situation.

3. SCOPE AND USE OF THE GUIDELINES

3.1. Scope

11. These Guidelines are applicable to all nontyphoidal *Salmonella* that may contaminate beef and pork meat-(*Bos indicus, Bos taurus* and *Sus scrofa domesticus*) and cause foodborne disease. The primary focus is to provide information on practices that may be used to prevent, reduce, or eliminate nontyphoidal *Salmonella* in fresh⁴ beef and pork meat. Other measures, in addition to those described here, may be needed to control *Salmonella* in offal.

12. These Guidelines in conjunction with the relevant OIE standards can apply from primary production-toconsumption for beef and pork meat produced in commercial production systems.

3.2. Use

13. The Guidelines provide specific guidance for control of nontyphoidal *Salmonella* in beef and pork meat according to a "primary production-to-consumption" food chain approach, with potential control measures being considered at each step, or group of steps, in the process flow. The Guidelines are supplementary to and should be used in conjunction with the *General Principles of Food Hygiene* (CAC/RCP 1 – 1969), the *Code of Hygienic Practice for Meat* (CAC/RCP 58-2005), the *Code of Practice for Animal Feed* (CAC/RCP 54-2004), and the *Code of Practice for the Processing and Handling of Quick Frozen Foods* (CAC/RCP 8-1976) and the *Guidelines to the Validation of Food Safety Control Measures* (CAC/GL 69/2008).

14. These general and overarching provisions are referenced as appropriate and their content is not duplicated in these Guidelines.

15. The primary production section of these Guidelines is supplementary to and should be used in conjunction with the relevant chapters of the OIE Terrestrial Animal Health Code⁵.

16. The Guidelines systematically present GHP-based control measures. and examples of hazard-based control measures. GHPs are pre-requisites to making choices on hazard-based control measures. <u>Hazard-based measures will likely vary at the national level and therefore these Guidelines only provide examples of hazard-based controls</u>. Examples of hazard-based control measures are limited to those that have been scientifically demonstrated as effective. Countries should note that these hazard-based control measures are indicative only and the references provided should be reviewed to assist application. The quantifiable outcomes reported for control measures are specific to the conditions of particular studies and would need to be validated under local commercial conditions to provide an estimate of hazard reduction⁶. Government and industry can use choices on hazard-based control measures to inform decisions on critical control points (CCPs) when applying HACCP principles to a particular food process.

16.

17. Several hazard-based control measures as presented in these Guidelines are based on the use of physical, chemical and biological decontaminants to reduce the prevalence of *Salmonella* positive carcasses and/or its concentration on positive carcasses. The use of these control measures is subject to approval by the competent authority, where appropriate. Also these Guidelines do not preclude the choice of any other hazard-based control measure that is not included in the examples provided herein, and that may have been scientifically validated as being effective in a commercial setting.

⁴ Code of Hygienic Practice for Meat (CAC/RCP 58-2005)

⁵ http://www.oie.int/en/international-standard-setting/terrestrial-code/access-online/

⁶ FAO/WHO, 2009b.

18. Provision of flexibility in application of the Guidelines is an important attribute. They are primarily intended for use by government risk managers and industry in the design and implementation of food safety control systems. The control measures are articulated in this guideline at appropriate steps, however if they could be performed hygienically and effectively they could be applied in other steps in the food chain.

19. The Guidelines should be useful when comparing, or judging equivalence of, different food safety measures for beef and pork meat in different countries.

4. **DEFINITIONS**

Cattle:	Animals of the species of Bos indicus, and Bos taurus, and Bubalus
	<u>bubalis</u> .

Lairage: Pens, yards and other holding areas used for accommodating animals in order to give them necessary attention (such as water, feed, rest) before they are moved on or used for specific purposes including slaughter.

Nontyphoidal *Salmonella*: Serovars belonging to the species *Salmonella* enterica excluding the typhoidal serovars of subspecies enterica: serovar Typhi, serovar Paratyphi var. A, B and C, and serovar Sendai⁷.

Pigs: Animals of the species Sus scrofa domesticus.

5. PRINCIPLES APPLYING TO CONTROL OF SALMONELLA IN BEEF AND PORK MEAT

20. Overarching principles for good hygienic practice for meat production are presented in the *Code of Hygienic Practice for Meat* (CAC/RCP 58-2005) section 4: *General Principles of Meat Hygiene*. Two principles that have particularly been taken into account in these Guidelines are:

- a. The principles of food safety risk analysis should be incorporated wherever possible and appropriate in the control of *Salmonella* in beef and pork meat from primary production-to-consumption.
- b. Wherever possible and practical, competent authorities should formulate risk management metrics⁸ so as to objectively express the level of control of *Salmonella* in beef and pork meat that is required to meet public health goals.

6. RISK PROFILES

21. Risk profiles were not produced for these Guidelines.

6....7. PRIMARY PRODUCTION-TO-CONSUMPTION APPROACH TO CONTROL MEASURES

8. CONTROL MEASURES (PRIMARY PRODUCTION)

9. CONTROL MEASURES (PROCESSING)

10. CONTROL MEASURES (DISTRIBUTION CHANNELS)

22. Sections 7 through 10 contain beef and pork specific measures. The beef Sections 7 to 10 are found in Annex I and the pork Sections 7 to 10 are found in Annex II.

11. CONTROL MEASURES

23. GHP provides the foundation for most food safety control systems. Where possible and practicable, food safety control systems should incorporate hazard-based control measures and risk assessment. Identification and implementation of risk-based control measures based on risk assessment can be elaborated by application of a risk management framework (RMF) process as advocated in the *Principles and Guidelines for the Conduct of Microbiological Risk Management (MRM)* (CAC/GL 63-2007).

24. While these Guidelines provide generic guidance on development of GHP-based and hazard-based control measures for *Salmonella*, development of risk-based control measures for application at single or multiple steps in the food chain are primarily the domain of competent authorities at the national level. Industry may derive risk-based measures to facilitate application of process control systems.

⁷ The zoonotic serovars *S*. Java and *S*. Miami share antigenic structure with *S*. Paratyphi B and *S*. Sendai, respectively, and confusion should be avoided.

⁸ Principles and Guidelines for the Conduct of Microbiological Risk Management (MRM) (CAC/GL 63-2007).

11.1. Development of risk-based control measures

25. Competent authorities operating at the national level should develop risk-based control measures for *Salmonella* where possible and practical.

26. When risk modelling tools are developed, the risk manager needs to understand the capability and limitations⁹.

27. When developing risk-based control measures, competent authorities may use the quantitative examples of the likely level of control of a hazard in this document.

28. Competent authorities formulating risk management metrics¹⁰ as regulatory control measures should apply a methodology that is scientifically robust and transparent.

12. IMPLEMENTATION OF CONTROL MEASURES

29. Implementation ¹¹ involves giving effect to the selected control measure(s), development of implementation plan, communication on the decision on control measure(s), ensuring a regulatory framework and infrastructure for implementation exists, and a monitoring and evaluation process to assess whether the control measure(s) have been properly implemented.

12.1 Prior to Validation

30. Prior to validation of the hazard-based control measures for *Salmonella*, the following tasks should be completed:

- Identification of the specific measure or measures to be validated. This would include consideration of any measures agreed to by the competent authority and whether any measure has already been validated in a way that is applicable and appropriate to specific commercial use, such that further validation is not necessary.
- Identification of any existing food safety outcome or target, established by the competent authority or industry. Industry may set stricter targets than those set by the competent authority.

12.2 Validation

31. Validation of measures may be carried out by industry and/or the competent authority.

32. Where validation is undertaken for a measure based on hazard control for *Salmonella*, evidence will need to be obtained to show that the measure is capable of controlling *Salmonella* to a specified target or outcome. This may be achieved by use of a single measure or a combination of measures. The *Guidelines* for the Validation of Food Safety Control Measures (CAC/GL 69 -2008) provides detailed advice on the validation process (Section VI).

12.3 Implementation

33. Refer to the Code of Hygienic Practice for Meat (CAC/RCP 58-2005), Section 9.2.

12.3.1 Industry

34. Industry has the primary responsibility for implementing, documenting, applying and supervising process control systems to ensure the safety and suitability of beef and pork meat, and these should incorporate GHP and hazard-based measures for control of *Salmonella* as appropriate to national government requirements and industry's specific circumstances.

35. The documented process control systems should describe the activities applied including any sampling procedures, specified targets (e.g. performance objectives or performance criteria) set for *Salmonella*, industry verification activities, and corrective and preventive actions.

12.3.2 Regulatory systems

36. The competent authority should provide guidelines and other implementation tools to industry as appropriate, for the development of the process control systems.

37. The competent authority may approve the documented process control systems and stipulate verification frequencies. Microbiological testing requirements should be provided for verification of HACCP systems where specific targets for control of *Salmonella* have been stipulated.

⁹ Principles and Guidelines for the Conduct of Microbiological Risk Assessment (CAC/GL 30-1999); amended 2014.

¹⁰ Principles and Guidelines for the Conduct of Microbiological Risk Management (MRM) (CAC/GL 63-2007).

¹¹ See Section 7 of the Codex Principles and Guidelines for the Conduct of Microbiological Risk Management (MRM) (CAC/GL 63-2007).

38. The competent authority may use a competent body to undertake specific verification activities in relation to the industry's process control systems. Where this occurs, the competent authority should stipulate specific functions to be carried out.

12.4 Verification of control measures

39. Refer to the Code of Hygienic Practice for Meat (CAC/RCP 58-2005), Section 9.2 and the Guidelines for the Validation of Food Safety Control Measures (CAC/GL 69 -2008), Section IV.

12.4.1 Industry

40. Industry verification should demonstrate that all control measures for *Salmonella* have been implemented as intended. Verification should include observation of monitoring activities, documentary verification, and sampling for *Salmonella* and other microbiological testing as appropriate.

41. Verification frequency should vary according to the operational aspects of process control, the historical performance of the establishment and the results of verification itself.

42. Record keeping is important to facilitate verification and for traceability purposes.

12.4.2 Regulatory systems

43. The competent authority and/or competent body should verify that all regulatory control measures implemented by industry comply with regulatory requirements, as appropriate, for control of *Salmonella*.

13. MONITORING AND REVIEW

44. Monitoring and review of food safety control systems is an essential component of application of a risk management framework (RMF)¹². It contributes to verification of process control and demonstrating progress towards achievement of public health goals.

45. Information on the level of control of *Salmonella* at appropriate points in the food chain can be used for several purposes, e.g. to validate and/or verify outcomes of food control measures, to monitor compliance with hazard-based and risk-based regulatory goals, and to help prioritize regulatory efforts to reduce foodborne illness. Systematic review of monitoring information allows the competent authority and relevant stakeholders to make decisions in terms of the overall effectiveness of the food safety control systems and make improvements where necessary.

13.1 Monitoring

46. Monitoring should be carried out at appropriate steps throughout the food chain using a validated diagnostic test and randomized or targeted sampling as appropriate¹³.

47. For instance the monitoring systems for *Salmonella* and/or indicator organisms, where appropriate, in beef and pork may include testing at the farm and animal level, in the slaughter and processing establishments, and the retail distribution chains.

48. Regulatory monitoring programmes should be designed in consultation with relevant stakeholders, taking into account the most cost-efficient resourcing option for collection and testing of samples. Given the importance of monitoring data for risk management activities, sampling and testing components should be standardized on a national basis and be subject to quality assurance.

49. The type of samples and data collected in monitoring systems should be appropriate for the outcomes sought. Enumeration and sub-typing of microorganisms generally provides more information for risk management purposes than presence or absence testing.

50. Monitoring information should be made available to relevant stakeholders in a timely manner (e.g. to producers, processing industry, consumers).

51. Monitoring information from the food chain should be used to affirm achievement of risk management goals. Wherever possible, such information should be combined with human health surveillance data and food source attribution data to validate risk-based control measures and verify progress towards risk-reduction goals. Activities supporting an integrated response include:

¹³ Refer to OIE Manual of Diagnostic Tests and Vaccines for Terrestrial Animals 2014, Chapter 2.9.9 Salmonellosis and the relevant chapters of the OIE Terrestrial Animal Health Code. Refer to the OIE website: Manual of Diagnostic Tests and Vaccines for Terrestrial Animals 2014, Chapter 2.9.9 Salmonellosis at http://www.oie.int/en/international-standard-setting/terrestrial-manual/access-online/ and the relevant chapters of the OIE Terrestrial Animal Health Code at http://www.oie.int/en/international-standard-setting/terrestrial-code/access-online/

¹² See Section 8 Principles and Guidelines for the Conduct of Microbiological Risk Management (MRM) (CAC/GL 63-2007).

- Surveillance of clinical salmonellosis in humans
- Epidemiological investigations including outbreaks and sporadic cases

13.2 Review

52. Periodic review of monitoring data at relevant process steps should be used to inform the effectiveness of risk management decisions and actions, as well as future decisions on the selection of specific control measures, and provide a basis for their validation and verification.

53. Information gained from monitoring in the food chain should be integrated with human health surveillance, food source attribution data, and withdrawal and recall data, where available to evaluate and review the effectiveness of control measures from primary production-to-consumption.

54. Where monitoring of hazards or risks indicates that regulatory performance goals are not being met, risk management strategies and/or control measures should be reviewed.

13.3 Public health goals

55. Countries should consider the results of monitoring and review when revaluating and updating public health goals for control of *Salmonella* in foods, and when evaluating progress. Monitoring of food chain information in combination with food source attribution data and human health surveillance data are important components¹⁴.

¹⁴ International organizations such as WHO provide guidance for establishing and implementing public health monitoring programmes. WHO Global Foodborne Infections Network (GFN) http://www.who.int/salmsurv/en/

SPECIFIC CONTROL MEASURES FOR BEEF (For Sections 7 to 10)

7. PRIMARY PRODUCTION-TO-CONSUMPTION APPROACH TO CONTROL MEASURES

1. These Guidelines incorporate a "primary production-to-consumption" flow diagram that identifies the main steps in the food chain where control measures for *Salmonella* may potentially be applied in the production of beef. While control in the primary production phase can decrease the number of animals carrying and/or shedding *Salmonella*, controls after primary production are important to prevent the contamination and cross-contamination of carcasses and meat products. The systematic approach to the identification and evaluation of potential control measures allows consideration of the use of controls in the food chain and allows different combinations of control measures to be developed. This is particularly important where differences occur in primary production and processing systems between countries. Risk managers need the flexibility to choose risk management options that are appropriate to their national context.

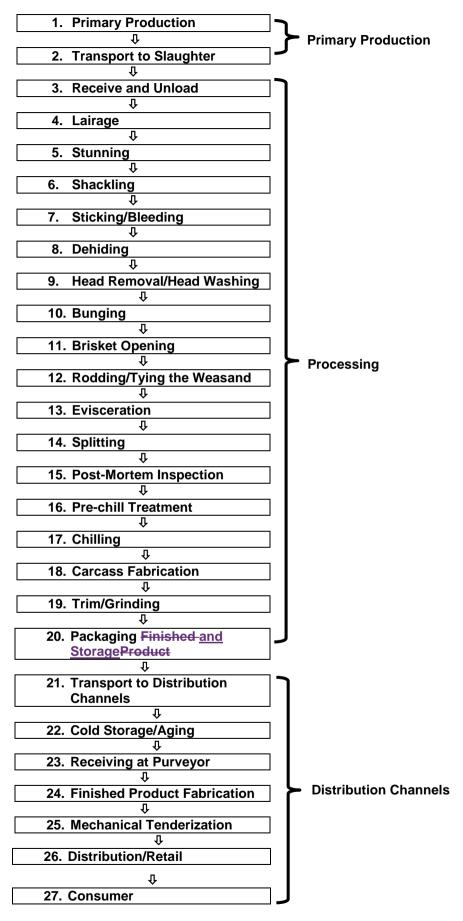
7.1. Generic flow diagram for application of control measures

2. A generic flow diagram of the basic beef production processes is presented on the following pages. GHP- or hazard-based interventions that may be applied during processing have been identified at the appropriate process step(s) in the flow diagram

3. Individual establishments will have variations in process flow and, if possible or required by national law, should develop and adapt HACCP plans accordingly. In countries where HACCP is not widely used, the fundamental principles and practices of HACCP may still be applicable.

4. The basic steps in the slaughter process are to a large extent common but they may be carried out differently in different slaughterhouses or countries. Therefore the necessity to use supplementary mitigation steps will also vary among individual slaughterhouses and countries. The use of supplementary mitigation steps will depend on the food safety targets set, for example, by the competent authorities or customers (e.g. retail chains) and will be influenced by a range of factors, e.g. animal feed, hygienic slaughter procedures, age of livestock, farming practices, size of establishment, equipment, automation, slaughter line speed, and the initial *Salmonella* load from incoming animals (for example, seasonal variation). A variety of interventions may be used to reduce contamination with *Salmonella* throughout processing. While the effect on *Salmonella* of the individual interventions can be variable, there is clear evidence that use of multiple interventions throughout different production and processing steps as part of a "multiple-hurdle" strategy will provide a more consistent reduction of *Salmonella*.





These process steps are generic and the order may be varied as appropriate. This flow diagram is for illustrative purposes only. For application of control measures in a specific country or an establishment, a complete and comprehensive flow diagram should be drawn up.

7.2. Availability of control measures at specific process flow steps addressed in these Guidelines

5. The following table illustrates where specific control measures for *Salmonella* may be applied at each of the process flow steps of the food chain. Control measures are indicated by a check mark and their details are provided in these Guidelines and <u>relevant chapters of</u> the OIE *Terrestrial Animal Health Code*¹⁵ in the case of GHP. A blank cell means that a specific control measure for *Salmonella* has not been identified for the process flow step.

6. Decontamination treatments may be applied at multiple steps (see following table) within the process flow and may vary <u>amongbetween</u> countries, establishments or type of process flow. <u>However</u>, <u>decontamination treatments should not be considered to replace or reduce GHP-based control measures to</u> <u>maintain food safety</u>. Such treatments should not contribute to possible chemical risks.

I

Availability of Control Measures at Specific Steps in the Process Flow

Process Step	GHP-based Control Measures	Hazard-based Control Measures
1. Primary Production ↓	Refer to ^{16,17}	incasules
2. Transport to Slaughter	Refer to <u>^{16,172,3}</u>	
3. Receive and Unload ↓	✓Refer to ^{16,172,3}	
4. Lairage ✔	✓ Refer to <u>16,172,3</u>	
5. Stunning ♥	\checkmark	\checkmark
6. Shackling ✔	\checkmark	√#
7. Sticking/Bleeding ↓	\checkmark	√#
8. Dehiding ♥	\checkmark	\checkmark
9. Head Removal/Head Washing ↓	\checkmark	<u>√</u> #
10. Bunging ✔	\checkmark	
11. Brisket Opening ✔	\checkmark	
12. Rodding/Tying the Weasand ↓	\checkmark	
13. Evisceration ↓	\checkmark	√*
14. Splitting ♥	\checkmark	√*
15.Post-Mortem Inspection ↓	\checkmark	
16.Pre-chill Treatment ↓		√*
17. Chilling	\checkmark	
18. Carcass Fabrication	\checkmark	
19. Trim/Grinding ↓	\checkmark	\checkmark
20. Packaging Finished Productand Storage ↓	\checkmark	\checkmark
21. Transport to Distribution Channels ✔	\checkmark	
22. Cold Storage/Aging	\checkmark	
23. Receiving at Purveyor	✓	
24. Finished Product Fabrication ↓		
25. Mechanical Tenderization	✓	
26. Distribution/Retail ↓	✓	
27. Consumer	✓	

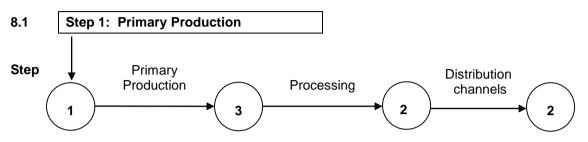
¹⁶ OIE Terrestrial Animal Health Code: Refer to the OIE website: http://www.oie.int/en/international-standard-setting/terrestrial-code/access-online/

setting/terrestrial-code/access-online/. ¹⁷ Code of Hygienic Practice for Meat (CAC/RCP 58-2005). # Details for specific hazard-based controls can be found under Step 5, Stunning *Details for specific hazard-based controls can be found under Step 8, Dehiding

8. CONTROL MEASURES FOR PRIMARY PRODUCTION (STEPS 1 TO 2)

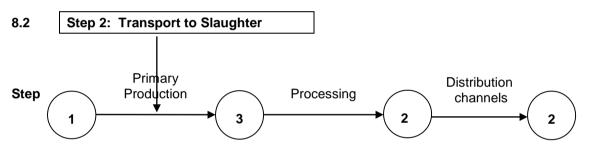
7. These Guidelines should be used in conjunction with, <u>relevant chapters of</u> the OIE Terrestrial Animal Health Code², the Code of Practice on Good Animal Feeding (CAC/RCP 54-2004) and Code of Hygienic Practice for Meat (CAC/RCP 58-2005).

8. It has been shown in some production systems that control of *Salmonella* in beef can begin on the farm. Practical measures to control *Salmonella* during primary production should be implemented where possible.



8.1.1 GHP-based control measures

9. Refer to relevant chapters of the OIE Terrestrial Animal Health Code².



8.2.1 GHP-based control measures

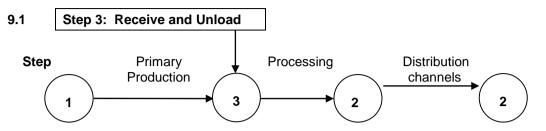
10. Refer to relevant chapters of the OIE Terrestrial Animal Health Code² and Code of Hygienic Practice for Meat (CAC/RCP 58-2005).

9. CONTROL MEASURES FOR PROCESSING (STEPS 3 TO 20)

11. General control measures including those identified in the *Code of Hygienic Practice for Meat* (CAC/RCP 58-2005) should be implemented to prevent the contamination or cross-contamination of carcasses throughout the slaughter process. Control measures that may have particular impact on the control of *Salmonella* include:

- a. Personal equipment and the environment should be kept clean and disinfected as required.
- b. Cleaning and disinfection procedures should be employed regularly and performed in a manner to prevent spread of pathogens.
- c. Water accumulation on the floor should be avoided and good floor drainage design should be ensured.
- d. Equipment should be maintained and designed to avoid contamination and build-up of organic material.
- e. Knives should be cleaned and disinfected between carcasses.
- f. Personnel should be trained both on operations and food safety aspects of slaughtering. The line speed should leave adequate time to perform all process steps in the operations.
- g. <u>Proper Maintain proper employee hygiene practices should be maintained</u> to prevent the creation of unsanitary conditions (e.g. touching product with soiled hands, tools, or garments). Personal hygiene should include the washing of hands to prevent cross-contamination.

- h. Water used for decontamination or cleaning and disinfection of equipment should be potable¹⁸ or water with equivalent quality. In steps prior to stunning clean water may be used.
- i. Personnel health.
- 12. Also refer to relevant chapters of the OIE Terrestrial Animal Health Code².



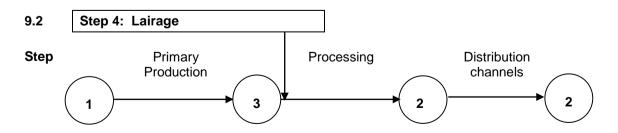
13. This is the point where cattle arrive at the establishment and the aAnte-mMortem process may begin. There is an increased potential for contamination with enteric pathogens such as *Salmonella* during this time because of their presence on the hide and in feces of cattle. Additionally, transportation to the slaughter facility, handling during transport and unloading, and interaction with other cattle may cause stress and increased shedding of pathogens. Also refer to <u>relevant chapters of</u> the OIE *Terrestrial Animal Health Code*² and *Code of Hygienic Practice for Meat* (CAC/RCP 58-2005).

9.1.1 GHP-based control measures

14. Loading docks should be maintained clean and should be disinfected as often as practical, taking into account environmental conditions.

15. When receiving the cattle the slaughterhouse should

- a. Consider any information provided by the farm or feedlot, on the production systems or feedlot controls for *Salmonella*. Effective farm and feedlot management and control can reduce fecal shedding of the organism, as well as reduce the microbial load on the animals, and in the intestinal tract.
- b. The availability of food chain information prior to slaughter, e.g. in the form of electronic or paper records would allow food business operators, meat inspectors and risk managers to take steps to minimize cross-contamination during slaughter. Where the Salmonella status is known, this information should be communicated to the slaughterhouse before arrival/receiving. Based on thise Salmonella incidence in the herdinformation for the herd, the establishment may choose to segregate and process cattle at the end of the production day. Additional measures such as reduction of the slaughter speed as well as other control measures could be considered. Consider whether other factors that may contribute to the frequency, quantity and location of Salmonella in or on cattle, for example the age, type of cattle received (e.g. veal calves), season (i.e. high prevalence season) or geography represent a concern related to pathogen load and therefore whether adjustments to the food safety system need to be made.
- c. Establishments should make determinations at receiving/holding about the overall cleanliness of cattle received and classify lots of cattle according to their level of cleanliness. Specific contamination or cross-contamination control measures can be taken <u>based on such determinations</u> by mud score classification. For example, establishments may decide to slow the line speed down to give employees more time to effectively dress the cattle with higher mud scores.



¹⁸ Codex Guidelines on General Principles of Food Hygiene (CAC/RCP 1-11969).

16. This is the point where the cattle are held before slaughter. There is an increased potential for contamination with *Salmonella* during this time because of their presence on the hide and in feces of cattle. Additionally, interaction with other cattle may cause stress and increased shedding of pathogens.

9.2.1 GHP-based control measures

17. Applying a water mist in the holding pens may reduce dust and dirt particles that may carry Salmonella.

18. Routinely cleaning the lairage areas, pens and watering <u>points</u>-sources may help reduce crosscontamination. Cleaning of areas when stock are not in the pens and walkways could avoid contamination of cattle through aerosols.

19. Care should be taken to control pest animals (e.g. birds and rodents) in the lairage areas in order to reduce the cross-contamination by these animal vectors.

20. Hide washing measures can be performed on the live animal or on a slaughtered animal before the hide is removed. To prevent the spread of contamination to the environment and subsequently to carcasses (i.e. cross-contamination of carcasses) the following strategies may be employed:

- a. Identify or segregate animals with excessive macroscopic visible contamination.
- b. Limit the overspray of water.
- c. Remove excess water from the hide after the wash to decrease cross-contamination during dehiding.
- d. Avoid pooling of water around the anus of the carcass prior to dropping the bung.

21. <u>Applying a B</u>bacteriophage treatment <u>may be applied</u> to appropriately clean cattle and allowing the bacteriophage appropriate contact time can reduce the bacterial load present on the animal prior to slaughter.

<u>22.</u> Time spent at lairage and stocking density should be kept to a minimum.

9.2.2 Ante-mortem Inspection

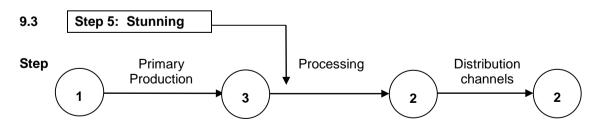
22bis Ante-mortem inspection should be carried out as soon as practicable after delivery of animals to the lairage. Procedures may be needed for animals designated as potentially infected at the farm level or for animals identified as suspected cases of salmonellosis, for the purposes of minimizing contamination of the lairage by segregation.

22tris Ante-mortem inspection may serve as a control step for identifying excessive soiling of the hide with feces - a risk factor for subsequent cross-contamination from the hide to the carcasses.

22cuartro Also refer to the relevant chapters of the OIE Terrestrial Animal Health Code.

Ante-mortem inspection at this point can detect sick animals with illnesses that may be due to infection, including salmonellosis. Sick animals and animals Hheavily contaminated animals with feces may pose risk of shedding and spreading Salmonella, so detection and elimination of animals with of diarrhea and elimination of animals with diarrhea may reduce risk of spreading and cross-contamination.

22.23. Also refer to relevant chapters of the OIE Terrestrial Animal Health Code².



<u>23.24.</u> This is the point where the animal is rendered unconscious. This can result in a shedding reflex and become a cross-contamination point due to animal contact with the ground after stunning.

9.3.1 GHP-based control measures

24.25. Keep skids outside and inside the stunning box clean.

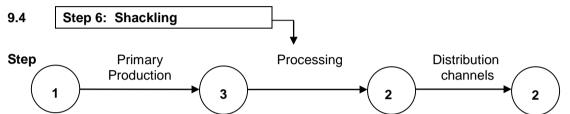
<u>25.26.</u> In case of shedding reflex, feces should be removed in a sanitary manner.

9.3.2 Hazard-based control measures

<u>26.27.</u> Decontamination treatments have been shown to be effective in the reduction of pathogens including *Salmonella* on cattle hides. Examples of decontamination treatments are listed below. These hide-on treatments can be used after stunning or at subsequent steps until dehiding. Care should be taken to minimize cross-contamination especially after the hide has been opened at any time.

27.28. Washes containing various organic acids, such as lactic acid and, acetic acid, etc., may be effective to reduce *Salmonella*. A commercial study found the prevalence of *Salmonella* was reduced from 74% to 30 - 70% following the application of a lactic acid wash(s), for example from 74% to 50% (confidence interval 30 - 70%)¹⁹(Scanga et al., 2011).

28.29. Washes containing other chemicals, such as peroxyacetic acid <u>and</u>, acidified sodium chlorite, <u>etc.</u> may be effective to reduce *Salmonella*. Commercial studies found the prevalence of *Salmonella* was reduced from 62% to 18 - 36% following the application of hydrogen bromide, chlorine, or sodium hydroxide, for example from 62% to 26% (range 18 - 36%) (Arthur et al., 2007; Scanga et al., 2011; Bosilevac et al., 2009; Schmidt et al., 2012).

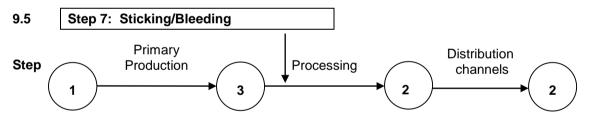


29.30. This is the area where the carcass is attached to a device to suspend it to facilitate bleeding and/or dressing.

9.4.1 GHP-based control measures

<u>30.31.</u> Animals should be shackled, hung or placed in the bleeding area in such a way that contact between stick wounds and external surfaces of this or other animals (e.g. hide/hooves) is avoided.

31.32. Electrical stimulation can be used to hasten the attainment of rigor-mortis and reduction of pH.



<u>32.33.</u> This is the point in the process where the animal is bled. Regardless of the slaughter method, it is important for the establishment to minimize contamination of the carcass during any cut made at this step, avoiding any contamination by opening.

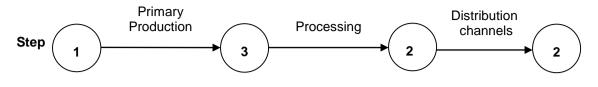
9.5.1 GHP-based control measures

33.34. Measures to prevent contamination of the carcass underlying the hide during the initial cut can include:

- a. Using the smallest effective cut possible to accomplish bleeding.
- b. Using a validated one- or two-knife system including the hand and knife cleaning and knife disinfecting between sticking each carcass as necessary.
- c. It may be necessary to clean the carcass area prior to sticking. For decontamination, a<u>A</u> mechanical process like scraping the hide surface to remove physical contamination, can be utilized.
- d. Be aware of mud-contamination moving downwards into the cut.

9.6 Step 8: Dehiding

¹⁹ For all numerical values in hazard-based measures, refer to Interventions for the Control of Nontyphoidal *Salmonella* spp. In Beef and Pork. Report of the Joint FAO/WHO Expert Meeting, 2015.



<u>34.35.</u> This is the point in the process where the hide is removed from the animal. Hides are a significant source of potential contamination with *Salmonella*. It is important to maintain sanitary conditions when handling the hide.

9.6.1 GHP-based control measures

<u>35.36.</u> Hide-removal measures to prevent direct contamination of the carcass during the opening of the hide (other than sticking) can include:

- a. Removing visible contamination at the intended cut line (e.g. with air knives, by using dedaggers or by steam vacuuming).
- b. Using a two-knife system whereby one knife is used for opening the hide and another disinfected knife is used for dehiding by leading the knife between skin and meat surface.
- c. Removing the udder in such a way that the surface and the contents do not contaminate the carcass.
- d. Following procedures to prevent contamination of the exposed carcass from the hide, a soiled knife or other utensils or employee hand, for example.

36.37. Measures to limit cross-contamination of carcasses during hide removal can include:

- a. Employing shields/barriers (e.g. legging-papers) to prevent contamination and cross-contamination of carcasses.
- b. Severing or removing the switch on the tail when using hide pullers to minimize the possibility that contaminants become airborne from splattering or flapping of the hide.
- c. When employing a mechanical hide puller:
 - i. ensure mechanical hide pullers pull the hide away from the carcass in a downward or backwards motion (i.e. not upward), thereby reducing the potential for contamination to drip, splatter, or flap onto the carcass or employees handling de-hided carcasses.
 - ii. ensure the exterior side of the hide does not touch, slap, or flap onto the carcass when being removed.
- d. Maintain equipment contacting the de-hided carcass clean including the mechanical hide puller contact points with the hide, hands and garments of the employees handling the hide and the carcass, knives, etc.
- e. Ensuring adequate distance between carcasses throughout the slaughter dressing process to minimize carcass-to-carcass contact and cross-contamination.

<u>37.38.</u> Line speed and other process parameters should be monitored and adjusted during instances of excessive hide contamination to ensure proper removal of the hide.

<u>38.39.</u> Contamination detection techniques, for example, chlorophyll detection equipment, may be used, at this point or later in the dressing process, as a means to identify faecal material on carcasses.

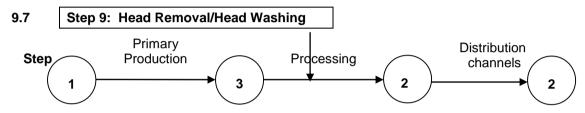
9.6.2 Hazard-based control measures

<u>39.40.</u> Decontamination treatments after the hide has been removed have been shown to be effective in the reduction of pathogens including *Salmonella* on carcasses. Examples of decontamination treatments are listed below. These hide-off decontamination treatments can be used immediately after hide removal and at subsequent steps. Equipment for decontamination treatment should be monitored to ensure that the treatment is performed according to the validation parameters.

40.41. Thermal treatments (water and steam) in an appropriate combination of temperature and time, have been shown to reduce *Salmonella*. It is generally accepted that the carcass surface temperature should reach at least 70°C. A commercial study found thermal treatments (hot water at 74-88°C at the pipe for 18-39 seconds) reduced the prevalence of *Salmonella* from 30 to 2% (Reagan et al., 1996). Reductions between 1 and 2 log₁₀ CFU/cm² could be expected under commercial setting.

41.42. Organic acid washes, such as lactic acid and, acetic acid, etc., at an appropriate temperature, have been shown to reduce *Salmonella* concentration. Challenge studies under laboratory and pilot establishment conditions found organic acid washes reduced *Salmonella* levels from almost no reduction up to 3 log₁₀ CFU/cm² compared to water (Dickson and Anderson, 1991; Greer and Dilts, 1992; Hardin et al., 1995; Bell et al., 1997; Castillo et al., 1998; Dorsa et al., 1998a; Dorsa et al., 1998b; Cutter, 1999; Cutter and Rivera-Betancourt, 2000; Arthur et al., 2008b; Niebuhr et al., 2008; Sawyer et al., 2008; Njongmeta et al., 2011; Yoder et al., 2012). Reductions exceeding 1 log₁₀ CFU/cm² would not be expected under commercial setting.

42.43. Other chemical washes, such as peroxyacetic acid_and, acidified sodium chlorite, etc., have been shown to reduce *Salmonella* concentration. Challenge studies under laboratory and pilot establishment conditions found other chemical washes reduced *Salmonella* levels between almost no reduction to 2.6 log₁₀ CFU/cm² compared to water (Kim and Slavik, 1994; Bell et al., 1997; Dorsa et al., 1998a; Dorsa et al., 1998b; Castlllo et al., 1999; Cutter, 1999; Cutter and Rivera-Betancourt, 2000; Cutter et al., 2000; Castillo et al., 2003; Reyes et al., 2003; King et al., 2005; Arthur et al., 2008b; Niebuhr et al., 2008; Sawyer et al., 2008; Kalchayanand et al., 2009; Njongmeta et al., 2011; Yoder et al., 2012). Reductions exceeding 1 log₁₀ CFU/cm² would not be expected under commercial setting.



43.44. This is the point in the slaughter process where the head is totally or partially removed from the carcass. It is important to maintain hygienic conditions because cross-contamination can occur if the head comes into contact with other carcasses or heads, equipment and employees.

9.7.1 GHP-based control measures

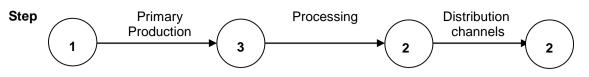
44.45. Measures to minimize contamination of heads, equipment, and employees can include:

- a. Removing heads in a manner that avoids contamination with digestive tract contents.
- b. Tying the esophagus (weasand) as soon as possible after stunning to minimize contamination of buccal cavity and head with ingesta.
- c. If necessary, adequately washing heads, including thoroughly flushing the nasal cavities and mouth, before washing the outside surfaces.
- d. Limiting the splashing of water when washing heads in order to prevent cross-contamination and to limit airborne contaminants.
- e. Properly maintaining, cleaning and disinfecting knives as needed.
- f. Ensuring that:
 - i. excessively contaminated heads do not enter the cabinet,
 - ii. the equipment holding the head does not contaminate the head,
 - iii. spray from the cabinet does not spread contamination to adjacent heads if a head wash cabinet is used at this point in the slaughter process, or
 - iv. if a wash is being used, it does not contaminate the cheek meat and tongue of the head being washed and inspected.
- g. Horns should be removed with surrounding hides to minimize contamination.
- h. De-hided heads should be kept in a manner to minimize contamination with other hides, floors or inner walls.

45.46. After dehiding and removal of the head and before passing the carcass on to brisket/midline opening, any visible fecal contamination and residual hairs should be removed. This can be done by knife trimming where visible contamination is cut off and discarded. Knives should be cleaned and disinfected regularly, at least between each carcass trimmed, and hands should also be washed between carcasses as necessary.

9.8 Step 10: Bunging

FH/47 CRD/6



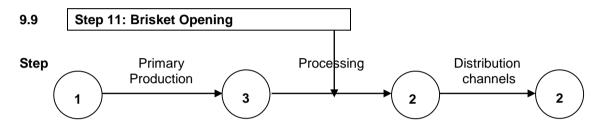
46.47. This is the point in the slaughter process where a cut is made around the rectum (i.e. terminal portion of the large intestine) to free it from the carcass, and then it is tied off to prevent spillage of faecal material.

9.8.1 GHP-based control measures

47.<u>48.</u> Measures to prevent carcass contamination during bunging can include:

- a. Completing bunging operations prior to hide removal.
- b. Putting plastic bags and ties on the bung in a sanitary manner.

48.49. Clean and disinfect equipment between carcasses, for example by using organic acids or heat, where applicable.

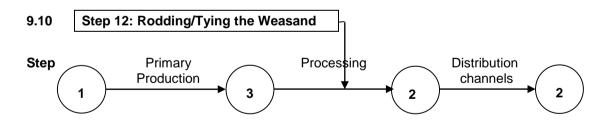


49.50. This is the point in the process where the brisket is split (i.e. cut along the centerline).

9.9.1 GHP-based control measures

50.51. Measures to prevent the introduction of contamination into the carcass during brisket opening can include:

- a. Cleaning and disinfecting the brisket saw and knife between each carcass and ensuring that the gastrointestinal tract is not punctured.
- b. If the gastrointestinal tract has been punctured causing a major contamination, <u>the carcass</u> <u>-no</u> <u>further work</u>-should be <u>identified and additional procedures to avoid cross-contamination should be</u> <u>performed.carried out on the carcass until it has been removed from the slaughterline.</u>



54.52. This is the point in the process where the establishment uses a metal rod to free the esophagus (weasand) from the trachea and surrounding tissues. Weasand meat may be recovered from the gastrointestinal tract for use in raw ground beef production. The weasand should be closed (i.e. tied) to prevent rumen spillage. It is important, at this point in the process, that contamination is not transferred from the exterior of the carcass to the interior or onto the weasand. In addition, if, during the rodding process, the gastro-intestinal tract is punctured, it can cause contamination of the carcass interior and exterior with ingesta content.

9.10.1 GHP-based control measures

53. bis The weasand should be closed (i.e. tied) to prevent rumen spillage.

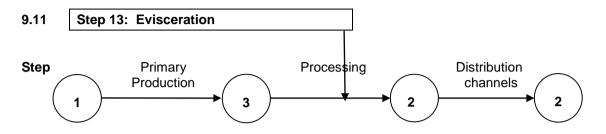
52.53. Measures to prevent cross-contamination of the carcass during rodding the weasand can include:

a. Changing or disinfecting the weasand rod between each carcass.

b. Cleaning the weasand to minimize cross-contamination, and chilling it quickly to prevent the growth of *Salmonella*.

c. If the gastrointestinal tract has been punctured causing a major contamination, the carcass should be identified and additional procedures to avoid cross-contamination should be performed.

c. If the gastrointestinal tract has been punctured causing a major contamination no further work should be carried out on the carcass until it has been removed from the slaughterline.



53.54. This is the point in the process where the removal of the viscera (e.g. the edible offal that includes the heart, intestines, rumen, liver, spleen, and kidneys when presented with viscera) occurs. If the viscera are not handled properly, or if employee hygiene practices are not being followed, contamination of the carcass and edible offal can occur.

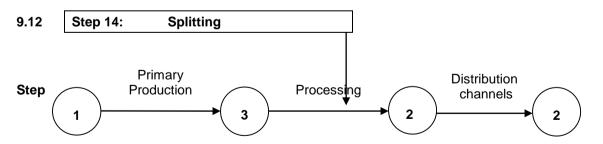
9.11.1 GHP-based control measures

54.55. Measures to prevent contamination of the viscera during removal can include:

- a. Removing visible contamination from the area to be cut (e.g. by trimming, by using air knives, or by steam vacuuming) before the cut is made. This should be done in a timely manner and in accordance with commonly accepted reconditioning procedures.
- b. If pregnant, removing the uterus in a manner that prevents contamination of the carcass and viscera.
- c. Cutting through tonsils should be avoided because of the risk of spreading Salmonella from tonsil tissue.

55.56. Measures to ensure that employees do not contaminate carcasses during evisceration can include:

- a. Properly using knives to prevent damage (i.e. puncturing) to the rumen and intestines.
- b. Using footbaths or separate footwear by employees on moving evisceration lines to prevent contaminating other parts of the operation.
- c. <u>Only skilled, tTrained and experienced individuals should perform the evisceration; this is particularly important experienced individuals are needed at higher line speeds.</u>
- d. If the gastrointestinal tract has been punctured causing a major contamination no further work should be carried out on the carcass until it has been removed from the slaughterline.

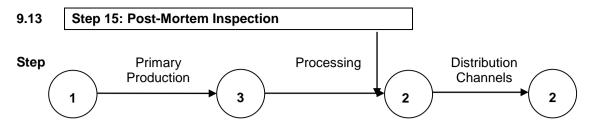


56.57. This is the point in the process where carcasses are split vertically into two halves.

9.12.1 GHP-based control measures

57.58. Measures to prevent the split carcass from becoming contaminated can include:

- a. Cleaning to remove organic material and disinfecting the saws and knives between each carcass.
- b. Allowing adequate distance between carcasses (i.e. avoid carcass-to-carcass contact) and walls and equipment.



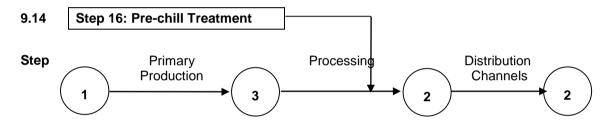
58.59. This is the point in the process where detailed inspection of carcasses is carried out.

9.13.1 GHP-based control measures

59.60. Line speeds and the amount of light should be appropriate for effective post-mortem inspection of carcasses.

60.61. The procedures should be planned to avoid cross-contamination. Touching the carcasses with hands, tools or garments may cause cross-contamination (Vieira-Pinto et al., 2006).

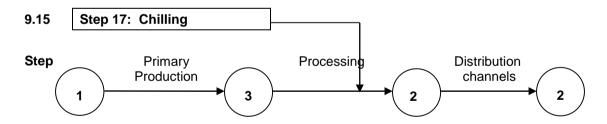
61.62. The need for routine palpations and incisions during post-mortem inspection, should be weighed against the potential impact on cross-contamination with *Salmonella* through the application of these with the potential risk of *Salmonella* cross-contamination, should be weighed against the potential impact on public or animal health by hazards for which these techniques are applied during post-mortem inspection.



62.63. At this stage in the process, the carcass may be subject to a treatment in order to remove Salmonella and other contaminants contamination from the surface of the carcass prior to entering the chilling room. The treatment may be also applied at other suitable stages.

9.14.1 Hazard-based control measures

63.64. Hazard-based control measures identified in step 8, Dehiding, can be used at this stage in the slaughter process to reduce *Salmonella*.



64.65. This is the point in the process where the carcass is chilled.

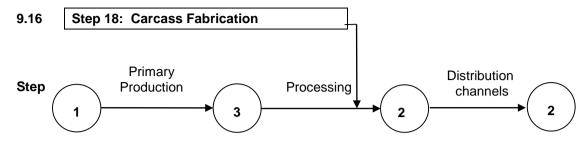
9.15.1 GHP-based control measures

66bis. Chilling inhibits the growth of Salmonella. The effect of chilling depends on carcass spacing, air flow, and cooling capacity. Ensure that carcasses are adequately spaced to allow for effective cooling and prevention of cross-contamination.

65.66. Carcass chilling should begin within one hour of bleed-out. The chilling room should be kept at temperatures that will prevent the growth of *Salmonella*.

66.67. Implement effective temperature control to achive and maintain a carcass surface temperature to prevent the growth of *Salmonella*. Implement temperature control and cleaning and disinfecting procedures (e.g. define and monitor refrigeration parameters so that carcasses reach a temperature that will prevent the growth of *Salmonella*).

67.68. Maintain sanitary conditions in the chilling room. Ensure efficient air circulation by providing adequate distance between carcasses, walls, and equipment, to prevent cross-contamination and provide effective chilling.



68.69. These steps include cutting and deboning that can result in wholesale pieces.

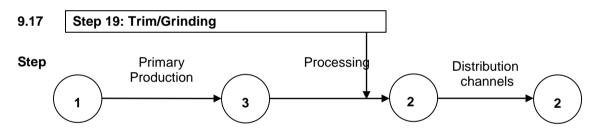
9.16.1 GHP-based control measures

69.70. Boning and fabrication rooms should be kept at a temperature that limits the ability for Maintain a cool processing room temperature to reduce the potential for Salmonella to growth.

70.71. In order to reduce time out of chilling room, and to limit the growth of Salmonella, a reasonable flow of products should be ensured.

71.72. Knives, saws, slicers, and other food contact surfaces should be cleaned and disinfected as frequently as necessary to prevent the creation of unsanitary conditions-.

72.73. Airflow should be controlled to prevent cross-contamination from Cross-contamination from slaughter operations e.g. positive air pressure in carcass fabrication area relative to other areas in the slaughter operations.should be prevented by maintaining adequate airflow.



73.74. This is the point where during carcass fabrication, trim may be generated and used for the production of ground beef.

9.17.1 GHP-based control measures

74.75. Products should be stored at temperatures to prevent the growth of Salmonella.

75.76. Equipment used for this operation should be adequately maintained and adjusted.

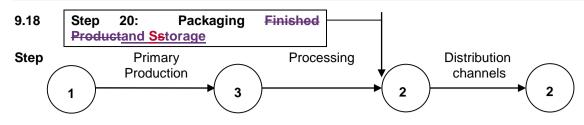
76.77. In order to avoid cross-contamination, equipment and environment should be cleaned on a regular basis and good personal hygiene practices should be followed by employees.

77.78. Processes such as mechanical tenderization or grinding, may potentially spread contamination in the meat. There should be increased awareness when handling of the meat throughout the rest of the food chain.

78.79. If equipment is used to process meat of a different risk profile (e.g. adult beef vs. veal) the equipment should be cleaned when changing from higher risk product to lower risk products. Alternatively lower risk product should be processed first.

9.17.2 Hazard-based control measures

79.80. Chemical washes, such as lactic acid and, peroxyacetic acid, etc., have been shown to reduce Salmonella concentration. Challenge studies under laboratory and pilot establishment conditions found other chemical washes reduced Salmonella levels between almost no reduction to 4 log₁₀ CFU/g compared to water (Podolak et al., 1995; Echeverry et al., 2009; Echeverry et al., 2010; Mehall et al., 2012; Tango et al., 2014; Harris et al., 2012; Pohlman et al., 2014). Reductions exceeding 1 log₁₀ CFU/g would not be expected under commercial setting.



9.18.1 GHP-based control measures

804bis. Packing rooms should be kept at a temperature that limits the growth of Salmonella. 80-81. Use of various technology packaging may limit the growth of Salmonella. (e.g. modified atmosphere packaging).

81.82. The storage room should be maintained at a temperature that will prevent the growth of Salmonella.

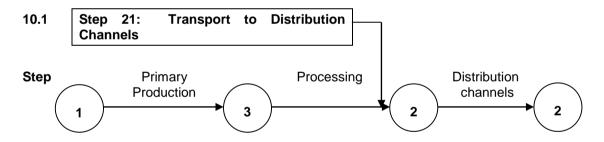
82.83. The temperature of the storage room and meat should be monitored and documented.

Use of various technology packaging may limit the growth of Salmonella (e.g. modified atmosphere packaging).

9.18.2. Hazard-based control measures

83.84. Various doses of ionizing radiation Gamma rays or electron beams applied to warm, chilled, or frozen carcasses_have been shown to be effective at eliminating Salmonella in warm, chilled or frozen beef. Where irradiation is permitted, levels should be validated and approved by the competent authority (General Standard for Irradiated Foods (CODEX STAN 106-1983)). Application and control of the process should take into consideration the General Standard for Irradiated Foods (CODEX-STAN 106-1983)). Application and control of the process should take *Recommended International* Code of Practice for Radiation Processing of Foods (CAC/RCP 19-1979). Irradiation of ground beef resulted in D₁₀ values (kGy) of 0.618-0.661 for Salmonella spp., with differences possible between serovars (Farkas, 1998).

10. CONTROL MEASURES FOR DISTRIBUTION CHANNELS (STEPS 21 TO 27)

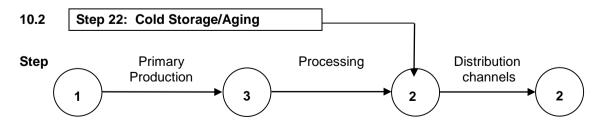


10.1.1 GHP-based control measures

84.85. Transportation vehicles should be kept clean and free of pests.

85.86. Transportation vehicle should be maintained at a temperature that ensures the temperature of the chilled meat is adequate should be maintained to prevent the growth of Salmonella.

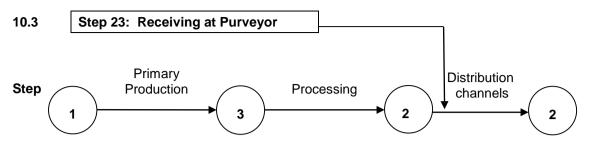
86.87. Temperature of vehicle and meat should be monitored and documented. Meat should be chilled before loading onto the vehicle for transport.



10.2.1 GHP-based control measures

87.88. Storage room temperature should be maintained at a temperature that Products should be stored at temperatures to prevents the growth of *Salmonella* in the chilled meat.

88.89. During dry-aging, the humidity should be kept low to prevent the growth of Salmonella.

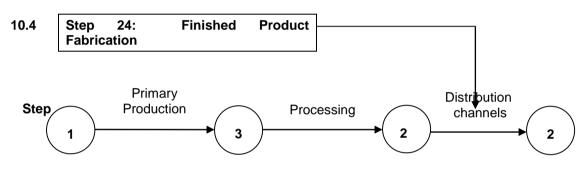


10.3.1 GHP-based control measures

<u>89.90.</u> The state of products shipped, the containers, their content and the temperature of the product should be verified.

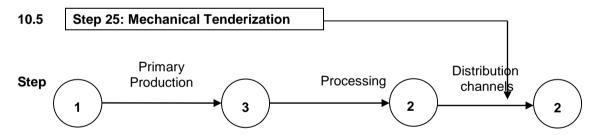
<u>90.91.</u> An agreement between the abattoir and the purveyors for sharing microbiological testing results of the material received may need to be established. The agreement could include whether presumptive or confirmed results are required and the actions that will be taken in the event of a positive result.

91.92. Products should be kept at a temperature to prevent the growth of Salmonella.



10.4.1 GHP-based control measures

92.93. Products should be stored at temperatures to prevent the growth of Salmonella.



<u>93.94.</u> This is the point in the process where the meat is subjected to the process of breaking fibers mechanically or manually. This step can be a cross-contamination point if the procedures and handling are not performed in a sanitary manner and by skilled-trained and experienced employees.

10.5.1 GHP-based control measures

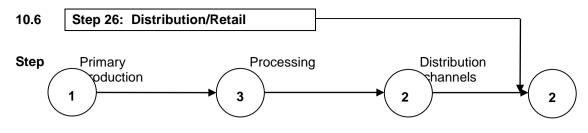
94.95. Products should be stored at temperatures to prevent the growth of Salmonella

95.96. Equipment used for this operation should be adequately maintained and adjusted.

<u>96.97.</u> In order to avoid cross-contamination, Regular cleaning of equipment, and the environment should be cleaned on a regular basis and adherence to good personal hygiene practices should be followed by employees should be done to avoid cross-contamination and avoid build up.

<u>97.98.</u> Processes such as mechanical tenderization may potentially increase contamination in the meat. There should be increased awareness when handling of the meat throughout the rest of the food chain.

98. Recycling of brine or marinade during injection, without a decontamination process (e.g. validated UV lights), should be discouraged to minimize the potential for cross-contamination or spread of contamination.



10.6.1 GHP-based control measures

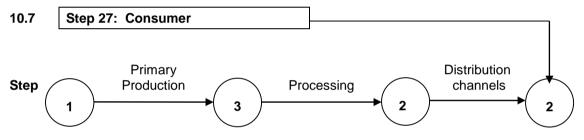
99. Fresh meat should be stored held at a temperature that prevents the growth of Salmonella.

100. The temperature of the storage room and display cases and meat should be monitored and documented.

101. Cross-contamination from or to other food items should be prevented.

102. Food business operators serving meat for direct consumption to consumers (e.g. caterers, restaurateurs) should take appropriate measures to:

- a. Prevent cross-contamination.
- b. Maintain appropriate storage temperature.
- c. Ensure proper cleaning.
- d. Ensure proper cooking.



10.7.1 GHP-based control measures

103. Consumers should be informed on the potential risk associated with finished beef product in order to follow instruction and make informed choices on how to avoid the spread and growth of *Salmonella* (e.g. storage and thawing temperature, hygiene cooking temperature, hand washing and prevention of cross-contamination). The WHO Five keys to safer food²⁰ assists in this process.

104. Cooking of beef can reduce or eliminate Salmonella.

105. Consumers should be appropriately informed of raw treated meat (e.g. mechanically tenderized, minced meat) so they can take appropriate actions to make sure meat is properly cooked.

106. Special attention should be paid to the education of all persons preparing food, and particularly to those preparing food for the young, old, pregnant and immuno-compromised.

107. Consumers should wash and disinfect food contact surfaces and utensils after raw beef preparation to significantly reduce the potential for cross-contamination in the kitchen.

108. The above information to consumers should be provided by the competent authority, local government, health agencies, manufacturers, retailers or other consumer sources and through multiple channels such as national media, health care professionals, food hygiene trainers, product labels, pamphlets, school curriculae and cooking demonstrations.

14. SCIENTIFIC REFERENCES

Arthur TM, Kalchayanand N, Bosilevac JM, Brichta-Harhay DM, Shackelford SD, Bono JL, Wheeler TL, Koohmaraie M. Comparison of effects of antimicrobial interventions on multidrug-resistant Salmonella, susceptible Salmonella, and Escherichia coli O157:H7. J Food Prot. 2008 Nov;71(11):2177-81.

²⁰ http://www.who.int/foodsafety/consumer/5keys/en/

Arthur, T. M., J. M. Bosilevac, D. M. Brichta-Harhay, N. Kalchayanand, S.D. Shackelford, T.L. Wheeler, and M. Koohmaraie. 2007. Effects of a Minimal Hide Wash Cabinet on the Levels and Prevalence of Escherichia coli O157:H7 and Salmonella on the Hides of Beef Cattle at Slaughter. J. Food Prot. 70: 1076–1079.

Bell, K.Y., Cutter, C.N., Sumner, S.S., 1997. Reduction of foodborne micro-organisms on beef carcass tissue using acetic acid, sodium bicarbonate, and hydrogen peroxide spray washes. Food Microbiol. 14, 439.

Bosilevac, J.M., Arthur, T.M., Bono, J.L., Brichta-Harhay, D., Kalchayanand, N., King, D.A., Shackelford, S.D., Wheeler, T.L., Koohmaraie, M., 2009. Prevalence and enumeration of Escherichia coli O157:H7 and Salmonella in U.S. abattoirs that process fewer than 1,000 head of cattle per day. J. Food Prot. 72, 1272.

Castillo, A., L. M. Lucia, K. J. Goodson, J. W. Savell, G. R. Acuff. 1998. Comparison of Water Wash, Trimming, and Combined Hot Water and Lactic Acid Treatments for Reducing Bacteria of Fecal Origin on Beef Carcasses. J. Food Prot. 61: 823-828.

Castillo, A., McKenzie, K.S., Lucia, L.M., Acuff, G.R., 2003. Ozone treatment for reduction of Escherichia coli O157:H7 and Salmonella serotype Typhimurium on beef carcass surfaces. J. Food Prot. 66, 775.

Cutter, C.N., 1999. Combination spray washes of saponin with water or acetic acid to reduce aerobic and pathogenic bacteria on lean beef surfaces. J. Food Prot. 62, 280.

Cutter, C.N., Dorsa, W.J., Handie, A., Rodriguez-Morales, S., Xiang, Z., Breen, P.J., Compadre, C.M., 2000. Antimicrobial activity of cetylpyridinium chloride washes against pathogenic bacteria on beef surfaces. J. Food Prot. 63, 593.

Cutter, C.N., Rivera-Betancourt, M., 2000. Interventions for the reduction of Salmonella Typhimurium DT 104 and non-0157:H7 enterohemorrhagic Escherichia coli on beef surfaces. J. Food Prot. 63, 1326.

Dorsa, W.J., Cutter, C.N., Siragusa, G.R., 1998a. Bacterial profile of ground beef made from carcass tissue experimentally contaminated with pathogenic and spoilage bacteria before being washed with hot water, alkaline solution, or organic acid and then stored at 4 or 12°C. J. Food Prot. 61, 1109-1118.

Dorsa, W.J., Cutter, C.N., Siragusa, G.R., 1998b. Long-term bacterial profile of refrigerated ground beef made from carcass tissue, experimentally contaminated with pathogens and spoilage bacteria after hot water, alkaline, or organic acid washes. J. Food Prot. 61, 1615-1622.

Echoverry, A., Brooks, J.C., Miller, M.F., Collins, J.A., Loneragan, G.H., Brashears, M.M., 2009. Validation of intervention strategies to control Escherichia coli O157:H7 and *Salmonella* Typhimurium DT 104 in mechanically tenderized and brine-enhanced beef. J. Food Prot. 72, 1616.

Echeverry, A., Brooks, J.C., Miller, M.F., Collins, J.A., Loneragan, G.H., Brashears, M.M., 2010. Validation of lactic acid bacteria, lactic acid, and acidified sodium chlorite as decontaminating interventions to control Escherichia coli O157:H7 and *Salmonella* Typhimurium DT 104 in mechanically tenderized and brine-enhanced (nonintact) beef at the purveyor. J. Food Prot. 73, 2169.

Farkas, J. 1998. Irradiation as a method for decontaminating food: a review. Int. J. Food Microbiol., 44(3): 189–204.

Hardin, M.D., G. R. Acuff, G.R., L. M. Lucia, J. S. Oman, and J. W. Savell. 1995. Comparison of Methods for Decontamination from Beef Carcass Surfaces. J. Food Prot. 58: 368-374.

Harris D, Brashears MM, Garmyn AJ, Brooks JC, Miller MF. Microbiological and organoleptic characteristics of beef trim and ground beef treated with acetic acid, lactic acid, acidified sodium chlorite, or sterile water in a simulated commercial processing environment to reduce Escherichia coli O157:H7 and Salmonella. Meat Sci. 2012 Mar;90(3):783-8.

Kalchayanand, N., T. M. Arthur, J. M. Bosilevac, D. M. Brichta-Harhay, M. N. Guerini, S. D. Shackelford, T. L. Wheeler, and M. Koohmaraie. 2009. Effectiveness of 1,3-Dibromo-5,5 Dimethylhydantoin on reduction of Escherichia coli 0157:H7- and Salmonella-inoculated fresh meat. J. Food Prot. 72(1): 151-456.

King, D.A., Lucia, L.M., Castillo, A., Acuff, G.R., Harris, K.B., Savell, J.W., 2005. Evaluation of peroxyacetic acid as a post-chilling intervention for control of Escherichia coli O157:H7 and Salmonella Typhimurium on beef carcass surfaces. Meat Sci. 69, 401.

Mehall, L.N., Pohlman, F.W., Brown, A.H., Dias-Morse, P., McKenzie, L.M., Mohan, A., 2012. The impact of cetylpyridinium chloride, trisodium phosphate, potassium lactate, sodium metasilicate, or water as antimicrobial interventions on microbiological characteristics of beef biceps femoris muscles. Arkansas Animal Science Department Report 2011, 101.

Niebuhr, S.E., Laury, A., Acuff, G.R., Dickson, J.S., 2008. Evaluation of nonpathogenic surrogate bacteria as process validation indicators for *Salmonella* enterica for selected antimicrobial treatments, cold storage, and fermentation in meat. J. Food Prot. 71, 714.

Njongmeta, N.L.A., Benli, H., Dunkley, K.D., Dunkley, C.S., Miller, D.R., Anderson, R.C., O'Bryan, C.A., Keeton, J.T., Nisbet, D.J., Crandall, P.G., Ricke, S.C., 2011. Application of acidic calcium sulfate and ε-polylysine to pre-rigor beef rounds for reduction of pathogens. J. Food Saf. 31, 395.

Pohlman, F., Dias-Morse, P., Pinidiya, D., 2014. Product safety and color characteristics of ground beef processed from beef trimmings treated with peroxyacetic acid alone or followed by novel organic acids. Journal of Microbiology, Biotechnology and Food Sciences 4, 93.

Reagan, J.O., Acuff, G.R., Buege, D.R., Buyck, M.J., Dickson, J.S., Kastner, C.L., Marsden, J.L., Morgan, J.B., Nickelson II, R., Smith, G.C., Sofos, J.N., 1996. Trimming and washing of beef carcasses as a method of improving the microbiological quality of meat. J. Food Prot. 59, 751-756.

Sawyer, J.E., Greiner, S.T., Acuff, G.R., Lucia, L.M., Cabrera-Diaz, E., Hale, D.S., 2008. Effect of xylitol on adhesion of Salmonella Typhimurium and Escherichia coli O157:H7 to beef carcass surfaces. J. Food Prot. 71, 405. Scanga, J.A., Buschow, A.W., Kauk, J.L., Burk, T.E., Koohmaraie, B., Zerda, D.L., Motlagh, A.M., Samadpour, M., Koohmaraie, M., 2011. Localized chemical decontamination of cattle hides to reduce microbial loads and prevalence of foodborne pathogens. Food Protection Trends 31, 569-574.

Schmidt, J. W., R. Want, N. Kalchayanand, T. Wheeler, and M. Koohmaraie. 2012. Efficacy of hypobromous acid as a hide-on carcass antimicrobial intervention. J. Food Prot. 75(5):955-958.

Vieira-Pinto, M., et al., 2006. Unveiling contamination sources and dissemination routes of *Salmonella* sp. in pigs at a Portuguese slaughterhouse through macrorestriction profiling by pulsed-field gel electrophoresis. International Journal of Food Microbiology, n.110, p.77-84, 2006.

Yoder SF, Henning WR, Mills EW, Doores S, Ostiguy N, Cutter CN. Investigation of chemical rinses suitable for very small meat plants to reduce pathogens on beef surfaces. J Food Prot. 2012 Jan;75(1):14-21.

Annex II

SPECIFIC CONTROL MEASURES FOR PORK

(For Sections 7 to 10)

7. PRIMARY PRODUCTION-TO-CONSUMPTION APPROACH TO CONTROL MEASURES

1. These Guidelines incorporate a "primary production-to-consumption" flow diagram that identifies the main steps in the food chain where control measures for *Salmonella* may potentially be applied in the production of pork. While control in the primary production phase can decrease the number of animals carrying and/or shedding *Salmonella*, controls after primary production are important to prevent the contamination and cross-contamination of carcasses and meat products. The systematic approach to the identification and evaluation of potential control measures allows consideration of the use of controls in the food chain and allows different combinations of control measures to be developed. This is particularly important where differences occur in primary production and processing systems between countries. Risk managers need the flexibility to choose risk management options that are appropriate to their national context.

7.1. Generic flow diagram for application of control measures

2. A generic flow diagram of the basic pork production processes is presented on the following pages. GHP- or hazard-based interventions that may be applied during processing skin-on carcasses have been identified at the appropriate process step(s) in the flow diagram.

3. Individual establishments will have variations in process flow and, if possible or required by national law, should develop and adapt HACCP plans accordingly. In countries where HACCP is not widely used, the fundamental principles and practices of HACCP may still be applicable.

4. The basic steps in the slaughter process are to a large extent common for processing pigs skin-on, but they may be carried out differently in different slaughterhouses or countries. Therefore the necessity to use supplementary mitigation steps will also vary among individual slaughterhouses and countries. The use of supplementary mitigation steps will depend on the food safety targets set, for example, by the competent authorities or customers (e.g. retail chains) and will be influenced by a range of factors, for example animal feed, hygienic slaughter procedures, age of livestock, farming practices, size of establishment, equipment, automation, slaughter line speed, and the initial *Salmonella* load from incoming animals (e.g. seasonal variation). A variety of interventions may be used to reduce contamination with *Salmonella* throughout processing. While the effect on *Salmonella* of the individual interventions can be variable, there is clear evidence that use of multiple interventions throughout different production and processing steps as part of a "multiple-hurdle" strategy will provide a more consistent reduction of *Salmonella*.

I

I

I

Process Flow Diagram: Primary Production to Consumption - Pork

		¬ ▶
1.	Primary Production	
	Ţ.	Primary Production
2.	Transport to Slaughter	J
	ţ.	
3.	Receive and Unload	
	Û	_ \
4.	Lairage	
	Û	
5.	Stunning	
	Û	
6.	Sticking/Bleeding	
	Û	
7.	Scalding	
	Û	
8.	Dehairing	
	Û	
9.	Gambrelling	
	Û	
10.	Singeing	
	Û	
11.	Polishing	
	Û	
12.	Bunging	
	Û	
13.	Midline Opening	Processing
	Φ	
14.	Evisceration	
	¢	
15.	Splitting	
	Û	
16.	Head Dropping/Removal	
	<u></u>	_
17.	Post-Mortem linspection	
	Û	_
18.	Pre-chill <u>T</u> treatment	
	<u></u>	_
19.	Chilling	
	Û	_
20.	Carcass Fabrication	
	<u></u>	_
21.	Mechanical Tenderization/Mincing	
	<u></u>	¬ /
22.	Packaginging and Storage Product	
	<u></u>	
23.	Transport to Distribution Channels	ן <u>ר</u>
	Û	¬
24.	Cold Storage	
	Û	Distribution
		Channels
25.	Distribution/Retail	
	₽	- ↓
26.	Consumer	

These process steps are generic and the order may be varied as appropriate. This flow diagram is for illustrative purposes only. For application of control measures in a specific country or an establishment, a complete and comprehensive flow diagram should be drawn up.

7.2. Availability of *Salmonella* control measures at specific process flow steps addressed in these Guidelines

- 5. The following table illustrates where specific control measures for *Salmonella* may be applied at each of the process flow steps of the food chain. Control measures are indicated by a check mark and their details are provided in these Guidelines and <u>relevant chapters of</u> the OIE *Terrestrial Animal Health Code*²¹ in the case of GHP. A blank cell means that a specific control measure for *Salmonella* has not been identified for the process flow step.
- <u>6.</u> Decontamination treatments may be applied at multiple steps (see following table) within the process flow and may vary between among countries, establishments or type of process flow. However, -decontamination treatments should not be considered to replace or reduce GHP-based control measures to maintain food safety. Such treatments should not contribute to possible chemical risks.

²¹ Refer to the OIE website: http://www.oie.int/en/international-standard-setting/terrestrial-code/access-online/www.oie.int.

Process Step GHP-based control measures Hazard-based Control Measures 1. Primary Production Refer to 22,23 L Refer to 22,223 2. Transport to slaughter 3. Receive and Unload ✓ also Refer to ^{21,223} L ✓ also-Refer to ^{21,223} 4. Lairage / 5. Stunning 6. Sticking/Bleeding ./ 7. Scalding ~ \checkmark 8. Dehairing ~ Ψ 9. Gambrelling ~ ┶ 10. Singeing ~ ~ ↓ 11. Polishing ~ ↓ 12. Bunging ✓ √ 13. Midline Brisket Opening Ł 14. Evisceration 1 Ψ 15. Splitting / ~ **√**# 16. Head Dropping/Removal ~ 17. Post-Mortem Inspection ┶ 18. Pre-chill Ttreatment ~ ~ 19. Chilling ~ Ł 20. Carcass Fabrication L 21. Mechanical Tenderization/Mincing Ł ~ ~ 22. Packaginging and Storage Product Ψ 23. Transport to Distribution Channels $\mathbf{1}$ 24. Cold Storage ~ $\mathbf{1}$ 25. Distribution/Retail ~ $\mathbf{\Psi}$ 26. Consumer ~

Availability of Control Measures at Specific Steps in the Process Flow

²² <u>Refer to OIE website: http://www.oie.int/en/international-standard-setting/terrestrial-code/access-online/ OIE Terrestrial Animal Health Code: www.oie.int.</u>

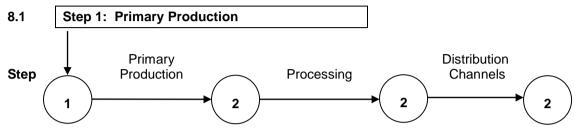
²³ Codex Code of Hygienic Practice for Meat (CAC/RCP 58-2005).

[#] Details for specific hazard-based controls can be found under Step 18, Pre-chill

8. CONTROL MEASURES FOR STEP 1 TO 2 (PRIMARY PRODUCTION)

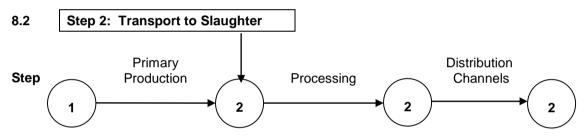
5.7. These Guidelines should be used in conjunction with <u>relevant chapters of</u> the OIE *Terrestrial Animal* Health Code, the Code of Practice on Good Animal Feeding CAC/RCP 54-2004, and Code of Hygienic Practice for Meat (CAC/RCP 58-2005).

6.8. It has been shown in some production systems that control of *Salmonella* in pork can begin on the farm. *Salmonella* prevalence in the herd is a factor for determining the *Salmonella* prevalence and numbers on carcasses (Alban and Stark, 2005). Practical measures to control *Salmonella* during primary production should be implemented where possible.



8.1.1 GHP-based control measures

7.9. Refer to relevant chapters of the OIE Terrestrial Animal Health Code.



8.2.1 GHP-based control measures

8-10. Refer to relevant chapters of the OIE Terrestrial Animal Health Code and Code of Hygienic Practice for Meat (CAC/RCP 58-2005).

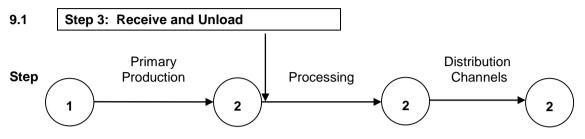
9. CONTROL MEASURES FOR STEPS 3 TO 21 (PROCESSING)

9.11. An increased diversity of S. *enterica* serovars has been observed after slaughter compared to that of isolates from pen mates on the farm (Hurd et al., 2002). The larger diversity suggests that pigs may be exposed to other serovars after leaving the farm i.e. during transport, in lairage and at slaughter. Therefore there should be focus on cross-contamination during these steps.

10.12. General control measures including those identified in the Code of Hygienic Practice for Meat (CAC/RCP 58-2005) should be implemented to prevent the contamination or cross-contamination of carcasses throughout the slaughter process. Control measures that may have particular impact on the control of Salmonella include:

- a. Personal equipment and the environment should be kept clean and disinfected as required.
- b. Cleaning and disinfection procedures should be employed regularly and performed in a manner to prevent spread of pathogens.
- c. Water accumulation on the floor should be avoided and good floor drainage design should be ensured.
- d. Equipment should be maintained and designed to avoid contamination and build-up of organic material.
- e. Knives should be cleaned and disinfected between carcasses.
- f. Personnel should be trained both on operations and food safety aspects of slaughtering. The line speed should leave adequate time to perform all process steps in the operations.

- g. Proper employee hygiene practices should be maintained to prevent the creation of unsanitary conditions (e.g. touching product with soiled hands, tools, or garments). Personal hygiene should include regular washing of hands to prevent cross-contamination.
- h. Water used for decontamination or cleaning and disinfection of equipment should be potable²⁴ or with equivalent quality. At steps prior to stunning clean water may be used.
- i. Personnel health (Gomes-Neves et al., 2012).
- 11.13. Also refer to relevant chapters of the OIE Terrestrial Animal Health Code.



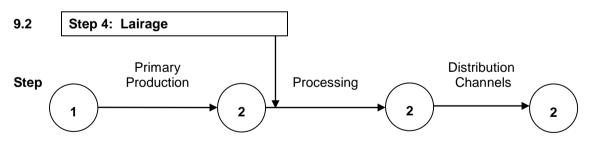
<u>42.14.</u> This is the point where the pigs arrive at the establishment and the ante-mortem process may begin. There is an increased potential for contamination with enteric pathogens such as *Salmonella* during this time because of their presence in pig's feces. Additionally, transportation to the slaughter facility, handling during transport and unloading, and interaction with other pigs may cause stress and increased shedding of pathogens.

9.1.1 GHP-based control measures

<u>43.15.</u> Loading docks should be maintained clean and should be disinfected as often as practical, taking into account environmental conditions.

44.16. The availability of food chain information prior to slaughter, e.g. in the form of electronic or paper records would allow food business operators, meat inspectors and risk managers to take steps to minimize cross-contamination during slaughter. Where the *Salmonella* status is known, this information should be communicated to the slaughterhouse before arrival/receiving. Based on this informatione *Salmonella* incidence in for the herd, the establishment may choose to segregate and process pigs at the end of the production day. Additional measures such as reduction of the slaughter speed as well as other control measures could be considered (Alban and Stark 2005).

45.17. Also refer to relevant chapters of the OIE Terrestrial Animal Health Code and Code of Hygienic Practice for Meat (CAC/RCP 58-2005).



<u>16.18.</u> This is the point where the pigs are held before slaughter. There is an increased potential for contamination with *Salmonella* during this time because of their presence in pig's feces. Additionally, interaction with other pigs may cause stress and increased shedding of pathogens.

9.2.1 GHP-based control measures

<u>47:19.</u> Refer to relevant chapters of the OIE Terrestrial Animal Health Code and Code of Hygienic Practice for Meat (CAC/RCP 58-2005).

18.20. Ensure proper cleaning and disinfection of holding pens. The design and maintenance at lairage should also be appropriate to allow effective cleaning process.

²⁴ Codex Guidelines on General Principles of Food Hygiene (CAC/RCP 1-11969).

19.21. Ante-mortem inspection at this point can detect animals with illnesses that may be due to infection, including salmonellosis. Sick animals and animals heavily contaminated with faeces may pose risk of shedding and spreading *Salmonella*, so detection and elimination of animals with diarrhoea may reduce risk of spreading and cross-contamination.

20.22. Care should be taken to control pest animals (e.g. birds and rodents) in the lairage areas in order to reduce the cross-contamination by these animal vectors.

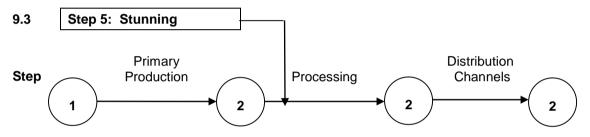
21.23. Applying a water shower in the holding pens may reduce dust and dirt particles that may carry Salmonella. Ensure that pigs are dry enough to prevent dripping at the time of stunning.

<u>22.24.</u> Time spent at lairage and stocking density should be kept to a minimum.

24bis. Feed should be withdrawn before slaughter in order to reduce the volume of intestinal content and therefore it may reduce the risk of intestinal spillage at evisceration.

9.2.2 Ante-mortem Inspection

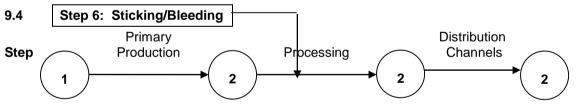
24tris Ante-mortem inspection should be carried out as soon as practicable after delivery of animals to the lairage. Procedures may be needed for animals designated as potentially infected at the farm level or for animals identified as suspected cases of salmonellosis, for the purposes of minimizing contamination of the lairage by segregation.



23.25. This is the point where the pig is rendered unconscious. This can result in a shedding reflex and become a cross-contamination pinoint due to animal contact with the ground after stunning.

9.3.1 GHP-based control measures

24.26. In case of shedding reflex, feces should be removed in a sanitary manner.



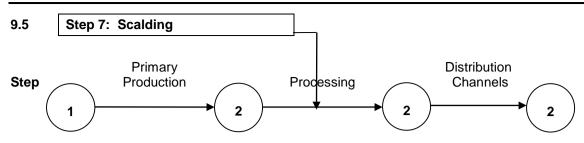
<u>25.27.</u> This is the point in the process where the animal is bled. Regardless of the slaughter method, it is important for the establishment to minimize contamination of the carcass during any cut made at this step, avoiding any contamination by opening.

9.4.1 GHP-based control measures

<u>28.</u> Measures should be taken to avoid cross-contamination; cleaning and disinfection of the processing environment should be maintained and carcass contact with the floor while being transferred to the line should be avoided (Bolton et al., 2002a).

28 bis Measures to prevent contamination of the carcass underlying the skin during the initial cut can include:

- a. Using the smallest effective cut possible to accomplish bleeding.
- b. Using sticking procedures including hand and knife cleaning and knife disinfecting between each carcass as necessary.
- c. It may be necessary to clean the carcass area prior to sticking.



26.29. This is the point in the process where the carcass is sprayed with or immersed into hot water to facilitate the removal of hair and hooves in the succeeding step. Scalding can efficiently reduce *Salmonella* prevalence; however, at an inappropriate temperature, or in the presence of organic matter in the water, scalding can be a source of *Salmonella* contamination of carcasses. This may be a particular concern with contamination of the pig's pharynx, as subsequent carcass decontamination steps would not address this internal contamination.

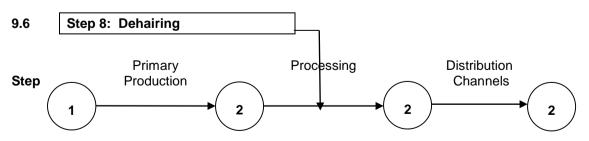
9.5.1 GHP-based control measures

27.30. As the cleanliness of the pigs and the microbiological status of the scald water are factors that are significantly associated with the presence of *Salmonella* on the carcasses at the end of the slaughter process (Letellier et al., 2009), the following measures or equivalent processes should be considered:

- a. Sanitary conditions should be maintained. Ensure that the scalder is easy to clean and in good condition and repair. Accumulations of hair and protein in the scalder should be prevented where possible and should be removed before and during operations as needed to maintain sanitary conditions. Condensation should also be controlled as needed. Drain and clean the scalder at least once a day. Pay particular attention to seams weld sites and rough, scratched areas in the interior of the tank to ensure adequate cleaning.
- b. A clean supply of water should be maintained. Recirculation of water may result in greater accumulation of hair and residue and affect the control of temperature fluctuations. Re-use of the scalding tank water in multiple processing batches was associated with a higher Salmonella prevalence on carcass swabs (Tadee et al., 2014). The scald water should be changed at least once a day to prevent organic load build up. Use countercurrent water flow (fresh or recirculated scald water that flows into the scalder in an opposite direction from that of the carcasses) to increase heating efficiency and water cleanliness.
- c. Vertical scalding using steam may improve the bacteriological quality of the meat and prevent bacterial contamination of lungs-(Gracey, 1992). A vertical steam scald at 100 °C (212°F) allows for a constant supply of clean steam and prevents the accumulation of organic load as opposed to a water system.

9.5.2 Hazard-based control measures

28.31. Scalding efficiently reduces the level of *Salmonella* on carcasses (Bolton et al., 2002a; Davies et al., 1999; Da Silva et al., 2012; Cocora et al. 2013; Hernandez et al., 2013; O'Connor et al., 2012; Pearce et al., 2004). There is evidence of prevalence reduction on carcasses from 35% of carcasses to 1.5% (range 8-1%). Scalding water temperature should be at least 61°C (142°F) for 8 minutes or 70°C (158°F) for 2-3 minutes or another combination of time and temperature that can achieve an equivalent *Salmonella* reduction²⁵ (Bolton et al., 2002b; Davies et al., 1999; Hernandez et al., 2013; Pearce et al., 2004).



29.32. This is the point in the process where the hair is removed from the animal. During dehairing manure is pressed out of the rectum and accumulation of manure and growth of *Salmonella* in the equipment can occur. Among the operations carried out in the unclean area, dehairing and singeing/flaming operations

²⁵ For all numerical values in hazard-based measures, refer to Interventions for the Control of Nontyphoidal Salmonella spp. In Beef and Pork. Report of the Joint FAO/WHO Expert Meeting, 2015.

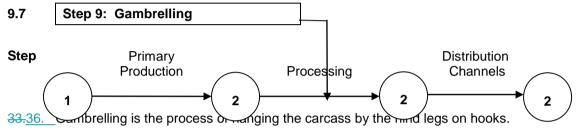
especially affect the number of *Salmonella* on the rind side of the carcass. The combined effect of these two operations can lead to a low prevalence of *Salmonella* after the unclean area (Pearce et al., 2004). *Salmonella* has been detected in air samples at the locations of dehairing and evisceration operations (Pearce et al., 2006).

9.6.1. GHP-based control measures

<u>30.33.</u> Accumulation of hair in the dehairing equipment should be prevented and removed and sufficient water supply should be ensured as necessary, to maintain sanitary conditions.

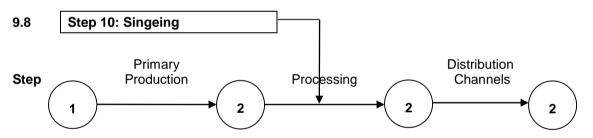
<u>31.34.</u> At the end of the shift, all organic material and debris from dehairing equipment should be removed. Consider the importance of mechanical action and cleaning. Chemical cleaners and disinfectants should be selected based on several factors including but not limited to the nature of dirt, equipment materials and water hardness.

<u>32.35.</u> Special care should be taken to prevent recontamination and increases in bacterial load when using a dehairing machine (Morgan et al., 1987; Gill and Bryant, 1993; Davies et al., 1999; Yu et al., 1999; FRPERC 2007).



9.7.1 GHP-based control measures

<u>34.37.</u> When gambrel tables are used, carcass contamination should be minimized by cleaning and disinfecting gambrel table when needed to remove fecal materials before processing is resumed.



35.38. This is the point in the process where the carcass surface is subjected to direct-fire bursts in order to improve the hair removal and reduce or eliminate the pathogens of skin surface. Singeing has been identified as one of the most important steps for reducing microbial contamination on the surface of pig carcasses, including *Salmonella* (Bolton et al., 2002b; Davies et al., 1999; Da Silva et al., 2012; Cocora et al. 2013; Hernandez et al., 2013; O'Connor et al., 2012; Pearce et al., 2004) –.

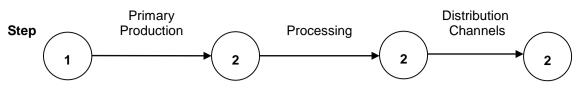
9.8.1 GHP-based control measures

<u>36.39.</u> Singeing is more effective on drier carcasses.

9.8.2 Hazard-based control measures

37.40. Studies have shown that singeing can achieve a reduction of Salmonella incidence-prevalence from 18.1% pretreatment to 5.4% posttreatment (confidence interval 3.3-8.8) (Davies et al., 1999; Da Silva et al., 2012; Hernandez et al., 2013; Pearce et al., 2004) and a 2 % log reduction in Salmonella concentration (Clayton 2002). The reduction depends on the intensity of the singeing/flaming and the time used (Borch et al., 1996). Increasing time spent in the singeing unit was associated with lower Salmonella prevalence in carcass swabs (Marier et al., 2014). Singeing temperature should be homogeneous in on the carcass as areas such as the base of the ears might not reach the required temperature to inactivate Salmonella.

9.9 Step 11: Polishing



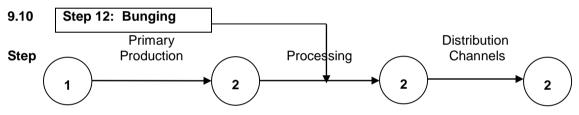
<u>38.41.</u> This is the point in the process where the carcass is subjected to the mechanical finishing process (toilet) of remaining and burned hairs by the previous step. This step aims to eliminate the waste, but polishing is a primary mode of pork carcass recontamination following reductions achieved during singeing (Bolton et al., 2002a; Snijders et al., 1984). Any surviving bacteria may be mechanically disseminated by stainless steel scrapers or nylon brushes used in polishing (Delhalle et al., 2008).

9.9.1 GHP-based control measures

<u>39.42.</u> Polishers <u>must should</u> be cleaned thoroughly because they harbor and allow bacteria to multiply to high numbers (<u>Huis in't Veld 1992</u>). Thorough cleaning and disinfection of the equipment as needed and at the end of the shift will minimize the potential for carcass cross-contamination.

40.43. <u>After polishing and <u>Bb</u>efore passing the carcasses on to the clean area (bunging) a measure should be in place to prevent visibly contaminated carcasses from being passed on. Steam or hot water vacuum is acceptable to remove fecal contamination. -If steam vacuuming is not available, knife trimming can be used to remove fecal contamination and other dressing defects.</u>

41.44. If necessary an additional singeing step, after polishing, may be added to reduce contamination introduced by polishing (<u>Delhalle et al., 2008</u>). Consideration should be given as to whether carcasses have been adequately reconditioned in a sanitary manner, if contaminated by feces voided during the gambrelling step



42.45. This is the point in the slaughter process where a cut is made around the rectum (i.e. terminal portion of the large intestine) to free it from the carcass, and then it is tied off<u>or an automated bunging system is used</u> to prevent spillage of fecal material.

9.10.1 GHP-based control measures

43.46. <u>To-When bung-a carcassing, tie the bung</u>, cut <u>it</u> free from surrounding tissues with a single incision, and avoid contaminating surrounding tissue. If possible, use an automated bunging system instead of manual bung tying, which will reduce cross-contamination.<u>An automated bunging system will reduce cross-contamination</u> by going around the anus and evacuating the rectum.

44.<u>47.</u>

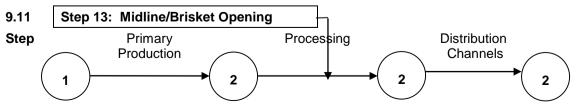
45.48. During separation, prevent contact of bung with carcass or with viscera. A plastic bag can be used to avoid spilling from rectum. Secure bag with a tie or clip.

46.49. Immediately remove any contamination that results from bunging.

47.50. An automated bunging system will reduce cross-contamination by going around the anus and evacuating the rectum.

48.51. Clean and disinfect bung guns, knives, and hooks between each carcass.

49.52. Prevent contaminated water from dripping down the back of the carcass.

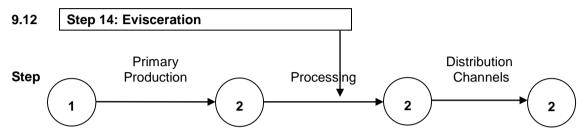


50.53. This is the point in the process where the brisket is split (i.e. cut along the centerline).

9.11.1 GHP-based control measures

51.54. Measures to prevent the introduction of contamination into the carcass during brisket opening include:

- a. Cleaning and disinfecting the brisket saw and knife between each carcass and ensuring that the gastrointestinal tract is not punctured.
- b. Maintaining proper employee hygiene practices to prevent the creation of unsanitary conditions (e.g. touching the carcass with soiled hands, tools, or garments).
- b.c. If the gastrointestinal tract hase been punctured causing a major contamination no further work the carcass should be identified and additional procedures to avoid cross-contamination should be performed.carried out on the carcass until it has been removed from the slaughterline.



52.55. This is the point in the process where the removal of the viscera (e.g. the edible offal that includes the heart, intestines, stomach, liver, spleen, and kidneys when presented with viscera) occurs. If the viscera are not handled properly, or if employee hygiene practices are not being followed, contamination of the carcass and edible offal can occur.

9.12.1 GHP-based control measures

<u>56.</u> Evisceration should be performed carefully to minimize cross-contamination from intestinal contents. <u>Only skilled, tTrained and experienced individuals should perform the evisceration; this is particularly important at higher line speeds.</u>

53.57. Measures to ensure that employees do not contaminate carcasses during evisceration can include:

- a. Properly using knives to prevent damage (i.e. puncturing) to the gastrointestinal tract.
- b. Maintaining proper employee hygiene practices (e.g. wash hands and arms often enough to prevent contamination of the carcass).
- c. Using footbaths or separate footwear by employees on moving evisceration lines to prevent contaminating other parts of the operation.

54.58. To prevent contamination of the carcass or viscera, the rectum should be tied before evisceration. The pluck should be removed along with the esophagus and viscera attached (so there is no leakage).

55.59. Cutting through tonsils should be avoided because of the risk of spreading Salmonella from tonsil tissue.

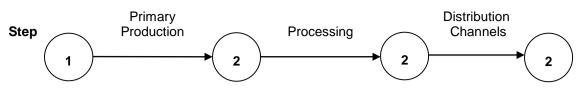
56. Only skilled, trained individuals should perform the evisceration; experienced individuals are needed at higher line speeds.

57.60. When removing stomach and intestines, a minimum of 2 cm of oesophagus should be left on the stomach to minimize leakage of stomach contents.

58.61. Cutting or rupturing of the gut should be avoided. The critical operations are: cutting around the rectum, removal of the intestinal tract, and removal of the pluck.

59.62. Carcasses with visual contamination should be removed from the line and sent for reconditioning (knife trimming or steam vacuuming) before carcass splitting.

9.13 Step 15: Splitting



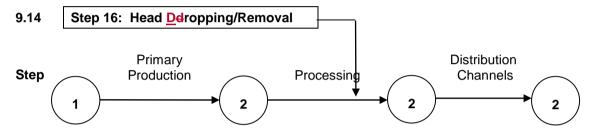
60.63. This is the point in the process where carcasses are split vertically into two halves.

9.13.1 GHP-based control measures

61.64. Care should be taken to avoid cross-contamination, which may occur when carcass splitting saw blades come in contact with the throat.

62.65. Carcass splitting equipment should be cleaned and disinfected during and after each carcass or as appropriate (van Hoek et al., 2012; Smid et al., 2013; Smid et al., 2014).

<u>63.66.</u> When using two blade axe systems, contamination build-up between blades should be controlled by regular cleaning and disinfection with hot water. Cross-contamination should be avoided by allowing adequate distance between carcasses (i.e. avoid carcass-to-carcass contact) and walls and equipment.



64.67. This is the point in the slaughter process where the head is totally or partially removed from the carcass. It is important to maintain sanitary conditions because cross-contamination can occur if the head comes into contact with other carcasses or heads, equipment and employees. Between this step and chilling is where decontamination treatments are likely to be most effective.

9.14.1 GHP-based control measures

65.68. The ingesta, bile, or other contaminants should be removed by flushing the oral cavity before head dropping and head inspection.

66.69. Knives and head dropping equipment should be cleaned and disinfected between carcasses and whenever sectioning of the esophagus occurs.

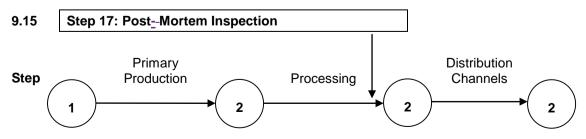
67.70. Personnel should be aware of potential contamination of the head, neck, and carcass by knives or equipment after incision of the oral-pharyngeal cavity or from exposure to fresh stomach contents when dropping heads and processing of head and cheek meat.

68.71. When a contaminated carcass is not adequately cleaned before the final wash, the carcass should be diverted to a holding rail until cleaned or reconditioned.

69.72. Measures to minimize contamination of heads, equipment, and employees can include:

a. Removing heads in a manner that avoids contamination with digestive tract contents.

b. Limiting the splashing of water when washing heads in order to prevent cross-contamination and to limit airborne contaminants.



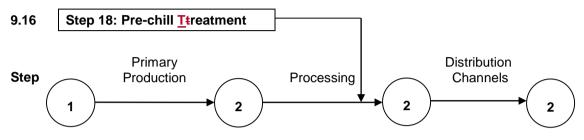
70.73. This is the point in the process where inspection of carcasses is carried out.

9.15.1 GHP-based control measures

71.74. The need for routine palpations and incisions, with the potential risk of Salmonella crosscontamination, should be weighed against the potential impact on public or animal health by hazards for which these techniques are applied during post-mortem inspection. The need for routine palpations and incisions during post-mortem inspection should be weighed against the potential impact on cross-contamination with Salmonella through the application of these techniques.

72.75. Line speeds and the amount of light should be appropriate for effective post-mortem inspection of carcasses.

73.76. The procedures should be planned to avoid cross-contamination. Touching the carcasses with hands, tools or garments may cause cross-contamination (Vieira-Pinto et al., 2006).



74.77. At this stage in the process, the carcass may be subject to a treatment in order to remove Salmonella and other contaminants contamination from the surface of the carcass prior to entering the chilling room. The treatment may be also applied at other suitable stages.

9.16.1 GHP-based control measures

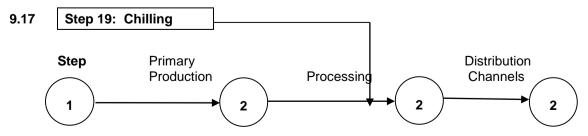
75.78. Full carcass steam-vacuum treatment can be a valuable approach for small slaughterhouses as an alternative to whole carcass thermal treatments. The efficacy to reduce *Salmonella* can be highly variable depending on how it is applied and is related to the training of the operator

9.16.2 Hazard-based control measures

76.79. The following decontamination treatments have shown significant reductions of Salmonella on the carcass:

77.80. Thermal treatments have shown to reduce the prevalence and concentration of *Salmonella*. Hot water at 74 to 881°C for 518 to 3915 seconds and steam at 82-90 °C for 15 to 60 s reduced the prevalence of *Salmonella* from 3013% pretreatment to 12% posttreatment (Eggenberger-Solorzano et al., 2002; Trivedi et al., 2007; Le Roux et al., 2008; Hamilton et al., 2010). Thermal treatments that achieve a carcass surface temperature of at least 70°C would be expected to achieve up to 2 log₁₀ CFU/cm² reduction of the *Salmonella* concentration on the carcass. Time-temperature combinations required to achieve a specific reduction are specific to the establishment.

78.81. Organic acid treatments, as lactic or acetic acid washes can significantly reduce Salmonella prevalence on carcasses. Studies have shown that organic acid treatments reduce prevalence of Salmonella from 78% pretreatment to 2% posttreatment (Epling et al., 1993; Frederick et al., 1994; Eggenberger-Solorzano et al., 2002). Organic acid treatments should be applied uniformly over the carcass at combinations of concentration, time, duration of contact time, and temperature to achieve the intended reduction. Washing concentrations need to be measured at the site of application. Concentrations required to achieve a specific reduction are specific to the establishment and vary between acids. Contact time of washes may need to be considered, especially if followed by a rinse step. Organic acid treatments would be expected to achieve up to 0.5 to 1 log₁₀ CFU/cm² reduction of the Salmonella concentration on the carcass.



79.82. This is the point in the process where the carcass is chilled.

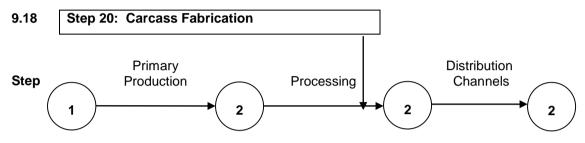
9.17.1 GHP-based control measures

80.83. Chilling inhibits the growth of Salmonella. The effect of chilling depends on carcass spacing, air flow, and cooling capacity. Ensure that carcasses are adequately spaced to allow for effective cooling and prevention of cross-contamination.

81.84. Maintain sanitary conditions in the chilling room.

82.85. Implement effective temperature control to achieve and maintain a carcass surface temperature to Maintain the cooler at a temperature that ensures a decreasing temperature of the carcass surfaces until they are at a temperature which prevents the growth of Salmonella.

83.86. -Blast chilling involves initial blasting carcasses with air at temperatures below -15°C (5°F) resulting in a surface that is frozen. Freezing of the surface during blast chilling may yield better reductions in the prevalence of *Salmonella* on carcasses (EFSA 2014).



84.87. These steps include cutting and deboning that can result in wholesale pieces.

9.18.1 GHP-based control measures

<u>88.</u> Boning and fabrication rooms should be kept at a temperature that limits the ability for *Salmonella* to grow.

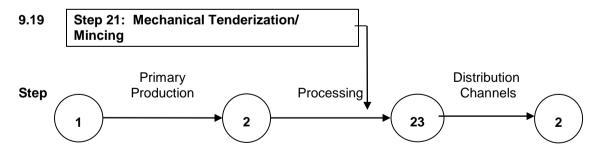
85.89. In order to reduce t∓ime out of chilling room, and the cooled conditions should be as short as possible to limit the growth of Salmonella, a reasonable flow of products should be ensured.-

86.90. Knives, saws, slicers, and other food contact surfaces should be cleaned and disinfected as frequently as necessary (i.e. ideally between each carcass) to prevent the creation of unsanitary conditions.

87. Fabrication area and equipment should be maintained in a sanitary condition.

88. Conveyor belts should be cleaned and disinfected frequently.

89.91. Airflow should be controlled to prevent cCross-contamination from slaughter operations e.g. positive air pressure in carcass fabrication area relative to other areas in the slaughter operations. should be prevented by maintaining adequate airflow.



<u>90.92.</u> This is the point in the process where the meat is subjected to the process of breaking fibres mechanically or manually. This step can be a cross-contamination point if the procedures and handling are not performed in a sanitary manner and by <u>trained and experienced skilled</u> employees.

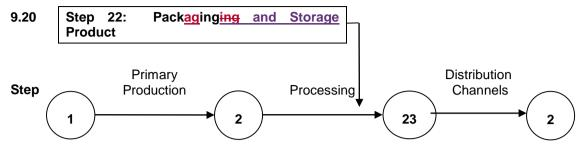
9.19.1 GHP-based control measures

91.93. Products should be stored at temperatures to prevent the growth of Salmonella. Salmonella has a minimum growth temperature of 5°C.

<u>92.94.</u> Equipment used for this operation should be adequately maintained and adjusted.

<u>93.95.</u> In order to avoid cross-contamination, equipment and environment should be cleaned on a regular basis and good personal hygiene practices should be followed by employees.

<u>94.96.</u> Processes such as mechanical tenderization or mincing, may potentially increase contamination in the meat. There should be increased awareness of the risk of contamination when handling of the meat throughout the rest of the food chain.



9.20.1 GHP-based control measures

95.97. Packing rooms should be kept at a temperature that limits the growth of Salmonella.

96.98. Use of various technology packaging may limit the growth of Salmonella.

99. The storage room should be maintained at a temperature that prevents the growth of Salmonella.

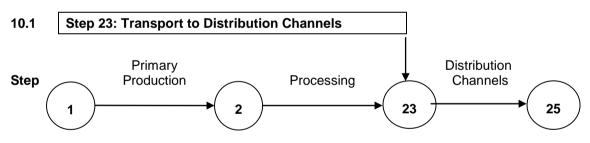
97.100. The temperature of the storage room and meat should be monitored and documented.

98.101. Packing rooms should be kept at a temperature that limits the growth of Salmonella.

9.20.2 Hazard-based control measures

99.102. Various doses of ionizing radiation have been shown to be effective at eliminating Salmonella in warm, chilled or frozen pork. Application and control of the process should take into consideration the General Standard for Irradiated Foods (CODEX STAN 106-1983) and the <u>Recommended International</u> Code of Practice for Radiation Processing of Foods (CAC/RCP 19-1979). Irradiation of minced pork meat has resulted in D-values of 0.403–0.860 kGy for S. Typhimurium (Farkas, 1998).

10. CONTROL MEASURES FOR STEPS 232 TO 265(DISTRIBUTION CHANNELS)

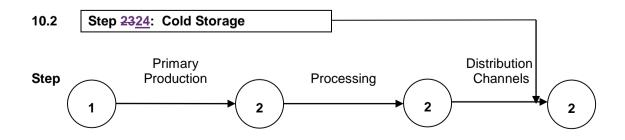


10.1.1 GHP-based control measures

100.103. Transportation vehicles should be kept clean and free of pests.

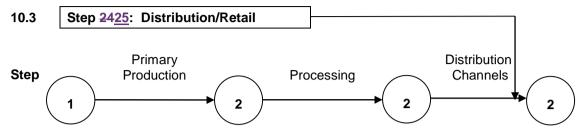
101.104. Transportation vehicles should be maintained at a temperature that ensures the temperature of the chilled meat is adequate to prevent the growth of *Salmonella* (EFSA, 2014).

<u>102.105.</u> Temperature of vehicle and meat should be monitored and documented. Meat should be chilled before loading onto the vehicle for transport.



10.2.1 GHP-based control measures

103.106. Storage room temperature should be maintained at a temperature that prevents the growth of Salmonella (EFSA, 2014) in the chilled meat.



10.3.1 GHP-based control measures

10.3.1.1 Retail

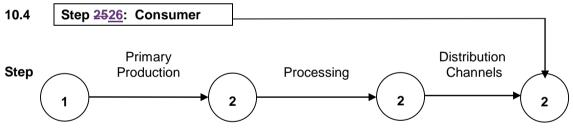
104.107. Fresh meat should be stored held at a temperature that prevents the growth of Salmonella.

<u>105-108.</u> The temperature of the storage room and display cases should be monitored and documented Monitor and document temperature of storage room and meat.

<u>106.109.</u> Cross-contamination from or to other food items should be prevented.

107.110. Food business operators serving meat for direct consumption to consumers (e.g. caterers, restaurateurs) should take appropriate measures to:

- a. Prevent cross-contamination.
- b. Maintain appropriate storage temperature.
- c. Ensure proper cleaning.
- d. Ensure proper cooking.



10.4.1 GHP-based control measures

<u>108.111.</u> Consumers should be informed on the potential risk associated with finished pork product in order to follow instruction and make informed choices on how to avoid the spread and growth of *Salmonella* (e.g. storage and thawing temperature, hygiene and cooking temperature, hand washing). The WHO Five keys to safer safer food²⁶ assists in this process.

<u>109.112.</u> Cooking of pork can reduce or eliminate Salmonella.

<u>113.</u> Consumers should be appropriately informed of raw treated meat (e.g. mechanically tenderized, minced meat) so they can take appropriate actions to make sure meat is properly cooked.

<u>110.114.</u> Special attention should be paid to the education of all persons preparing food, and particularly to those preparing food for the young, old, pregnant and immuno-compromised.

<u>111.115.</u> Consumers should wash and disinfect food contact surfaces and utensils after raw pork preparation to significantly reduce the potential for cross-contamination in the kitchen.

²⁶ http://www.who.int/foodsafety/consumer/5keys/en/

<u>112.116.</u> The above information to consumers should be provided by the <u>competent authorities</u>, local government, <u>competent authorities</u>, health agencies, manufacturers, retailers or other consumer sources and through multiple channels such as national media, health care professionals, food hygiene trainers, product labels, pamphlets, school curriculae and cooking demonstrations.

14. SCIENTIFIC REFERENCES

Alban, L. and Stark, K.D. 2005. Where should the effort be put to reduce the Salmonella prevalence in the slaughtered swine carcass effectively? Preventive Veterinary Medicine 68: 63-79.

Bolton, D.J., Pearce, R., and Sheridan, J.J. 2002a. Risked Based Determination of Critical Control Points for Pork Slaughter. The National Food Centre Research Report No. 56.

Bolton, D.J., Pearce, R.A., Sheridan, J.J., Blair, I.S., McDowell, D.A., and Harrington, D. 2002b. Washing and chilling as critical control points in pork slaughter hazard analysis and critical control point (HACCP) systems. Journal of Applied Microbiology 92: 893-902.

Borch, E., Nesbakken, T., and Christensen, H. 1996. Hazard identification in swine slaughter with respect to food borne bacteria. International Journal of Food Microbiology 30: 9-25.

Botteldoorn, N., Heyndrickx, M., Rijpens, N., Grijspeerdt, K., and Hermen, L. 2003. Salmonella on pig carcasses: positive pigs and cross contamination in the slaughterhouse. Journal of Applied Microbiology 95: 891-903.

Davies, R.H., McLaren, I.M., and Bedford, S. 1999. Distribution of *Salmonella* contamination in two pig abattoirs. Proceedings: 3rd International Symposium on the Epidemiology and Control of *Salmonella* in Pork, 267-272.

Delhalle, L., De Sadeleer, I., Bollaerts, K., Farnir, F., Saegerman, C., Korsak, N., Dewulf, J., DeZutter, A., and Daube, G. 2008. Risk Factors for *Salmonella* and Hygiene Indicators in the 10 Largest Belgian Pig Slaughterhouses. Journal of Food Protection 71 (7):1320-1329.

EFSA. 2014. Scientific Opinion on the public health risks related to the maintenance of the cold chain during storage and transport of meat. Part 1 (meat of domestic ungulates). EFSA Panel on Biological Hazards. EFSA Journal 2014;12(3):3601. (http://www.efsa.europa.eu/en/efsajournal/doc/3601.pdf)

Eggenberger-Solorzano, Luisa, S. E. Niebuhr, G. R. Acuff and J.S. Dickson. 2002. Hot Water and Organic Acid Interventions to Control Microbiological Contamination on Hog Carcasses during Processing. Journal of Food Protection. 65:1248-1252.

Epling, L.K., Carpenter, J.A., Blankenship, L.C., 1993. Prevalence of *Campylobacter* spp. and *Salmonella* spp. on pork carcasses and the reduction effected by spraying with lactic acid. J. Food Prot. 56, 536.

Farkas, J. 1998. Irradiation as a method for decontaminating food: a review. Int. J. Food Microbiol., 44(3): 189–204.

Food Refrigeration and Process Engineering Research Centre (FRPERC). 2007. Reduction of Salmonella contamination of pig meat. University of Bristol. FSA Project MO1038.

Frederick, T.L., Miller, M.F., Thompson, L.D., Ramsey, C.B., 1994. Microbiological properties of pork check meat as affected by acetic acid and temperature. J. Food Sci. 59, 300.

Gill, C.O. and Bryant, J. 1993. The presence of *Escherichia coli*, *Salmonella* and *Campylobacter* in pig carcass dehairing equipment. Food Microbiology 10 (4):337-344.

Gomes-Neves, E., Antunes, P., Tavares, A., Themudo, P., Cardoso, M.F., Gärtner, F., Costa, J.M., Peixe, L., 2012. Salmonella cross-contamination in swine abattoirs in Portugal: Carcasses, meat and meat handlers. Int. J. Food Microbiol. 157, 82-87.

Gracey, J.F. 1992. Meat Hygiene. W.B. Saunders. Lancaster UK.

Hald, T., Wingstrand, A., Swanenburg, M.,von Altrock, A. and Thorberg, B.-M. (2003). The occurrence and epidemiology of Salmonella in European pig slaughterhouses. Epidemiol. Infect. (2003), 131, 1187–1203.

Hamilton D., Holds G., Lorimer M., Kiermeier A., Kidd C., Slade J., Pointon A. (2010) Decontamination of pork carcases with hot water or acidified sodium chlorite - a comparison in two Australian abattoirs. Zoonosis and Public Health. 57 (Suppl. 1):16–22.

Huis In't Veld, J.H. 1992. Impact of animal husbandry and slaughter technologies on microbial contamination of meat: monitoring and control. Proceedings: 38th International Congress of Meat Science and Technology, 79-100.

Hurd, S. H., McKean, J.D., Griffith, R.W., Wesley, I.V., and Rostagno, M.H. 2002. Salmonella enterica infections in market swine with and without transport and holding. Applied Environmental Microbiology 68: 2376-238.

James, S.J., Purnell, G., Wkilkin, C.A., Howell, M., and James, C. 2007. Sources of Salmonella contamination in pig processing. Food Refrigeration and Process Engineering Research Centre (FRPERC), University of Bristol, Churchill Building, Langford, BS40 5 DU, UK.

Letellier. A,, G. Beauchamp, E. Guevremont, S. D'Allaire, D. Hurnik, and S. Quessy. 2009. Risk Factors at Slaughter Associated with Presence of Salmonella on Hog Carcasses in Canada, J. Food Prot. 72(11):2326–2331.

Marier, E.A., Snow, L.C., Floyd, T., McLaren, I.M., Bianchini, J., Cook, A.J.C., Davies, R.H., 2014. Abattoir based survey of *Salmonella* in finishing pigs in the United Kingdom 2006-2007. Prev. Vet. Med. 117, 542.

Morgan, J.R., Krautil, F.L., and Craven, J.A. 1987. Bacterial populations on dressed pig carcasses. Epidemiology and Infection 98:15-24.

Pearce, R.A., Bolton, D.J., Sheridan, J.J., McDowell, D.A., Blair, I.S., and Harrington, D. 2004. Studies to determine the critical control points in pork slaughter hazard analysis and critical control point systems. International Journal of Food Microbiology 90 (3):331-339.

Pearce, R.A., Sheridan, J.J., and Bolton, D.J. 2006. Distribution of airborne microorganisms in commercial pork slaughter processes. The National Food Centre, Ashtown, Dublin 15, Ireland.

Smid et al, 2013, Risk Anal 33: 1100-1115

Smid et al, 2014, Meat Sci 96: 1425-1431

Snijders, J.M., Gerats, G.E., and Logtestijn, J.G. 1984. Good Manufacturing practices during slaughtering. Archives Lebensmittel Hygiene 35:99-103.

Tadee, P., Boonkhot, P., Patchanee, P., 2014. Quantification of contamination levels and particular risk of Salmonella spp. in pigs in slaughterhouses in Chiang Mai and Lamphun provinces, Thailand. Jpn. J. Vet. Res. 62, 171.

Trivedi, S., Reynolds, A.E., Chen, J.R., 2007. Use of a commercial household steam cleaning system to decontaminate beef and hog carcasses processed by four small or very small meat processing plants in Georgia. J. Food Prot. 70, 635.

Van Hoek et al, 2012, Int J Food Microbiol 153: 45-52

Vieira-Pinto, M,, et al., 2006. Unveiling contamination sources and dissemination routes of Salmonella sp. in pigs at a Portuguese slaughterhouse through macrorestriction profiling by pulsed-field gel electrophoresis. International Journal of Food Microbiology, n.110, p.77-84, 2006.

Yu, S.I., Bolton, D., Laubach, C., Kline, P., Oser, A., and Palumbo, S.A. 1999. Effect of dehairing operations on microbiological quality of swine carcasses. Journal of Food Protection 62 (12):1478-1481.