C)

Food and Agriculture Organization of the United Nations

EUROPEAN PRICE REPORT

Issue 9/2016 September 2016

LATEST TRENDS

September is generally a quiet month for fish consumption in Europe as it falls between the main sales periods, which are summer and Christmas. However, buying for year-end demand will be starting as early as next month.

GROUNDFISH

Prices for wet-salted cod fillets from frozen raw material (*Gadus macrocephalus*) are still increasing. Buying interest for this species as raw material is coming from China, Japan and Europe, and supply is unable to meet high demand.

Prices are also increasing for wet-salted cod fillets (*Gadus morhua*) from fresh raw material of Faroese and Icelandic origin. This due also to the strong demand of fresh fish as raw material for fish processing. Fresh cod is exported to the United Kingdom, the United States of America, France, and Spain. In the coming months, prices are likely to rise further as the fishing period will come to an end soon.



Index for prices

Groundfish	8
Flatfish	10
Tuna	11
Small Pelagics	12
Cephalopods	12
Crustaceans	14
Bivalves	17
Salmon	17
Trout	18
Freshwater fish	18
Non Traditional	
Species	19
Seabass-Seabream-	
Meagre	19

The **European Fish Price Report**, based on information supplied by industry correspondents, aims to provide guidance on broad price trends. Price information is indicative and should be used only for forecasting medium- and long-term trends. FAO is not responsible for any errors or omissions. Prices for PBO hake fillets blocks have remained stable compared with last year. However, due to strong demand and the shortage on the Spanish market for hake mince blocks, prices for this product have risen substantially.

Cod is in good demand on the Polish market, and prices have started to rise. This September, prices were almost EUR 0.75/kg above that of the same month last year, which was an all-time low. Further price increases are likely.

Wild flatfish is selling at record prices, with large turbot exceeding EUR 28.00/kg. These price levels are above last year's levels, indicating that demand for flatfish, both from the wild and from aquaculture, is quite strong at the moment.

TURBOT - in Spain, origin: Spain EUR/k 25.0 23.0 23.20 21.0 18.35 19.0 17.0 15.0 5.25 13.0 11.0 9.0 10.00 70 5.0 Jania \$ *%* УС Sali Ser Not Not ુજર Not Soli Not Ser Soli Not Ser Fresh - whole, cultured 0.5-1kg/pc 1-2 kg/pc 2-3 kg/pc 3-4 kg/pc

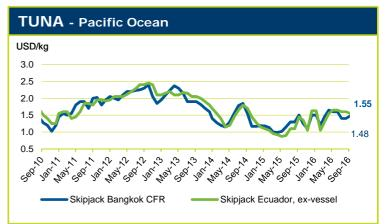
There is an upward price trend for Alaska pollock on the Moscow market, while in the Russian Far East prices have reportedly been stable.

TUNA - BILLFISHES

Fishing effort in the Western and Central Pacific (WCP) has been reduced to a slow-tomoderate rate as the FAD closure moves into its third month. For the Japanese, Kiribati and Republic of Korea fleets, this will be the last month of the closure as they opted to limit their annual FAD sets. The reduction in fish landings from the WCP is being compensated by

arrivals from the Indian Ocean and Thai canneries continue to report healthy raw material inventories. Skipjack prices have increased due to the slowdown in fishing in the WCP.

Fishing in the Eastern Pacific continues to be slow as the 2-month IATTC 'veda' closure remains in force. Local canneries are reporting low raw material inventories and as a result, there has been an increase in carrier arrivals from WCP.



Catches in the Indian Ocean have improved to a moderate-to-good level while local canneries continue to report healthy raw material inventories. Reports point to some fish being transhipped and diverted to the Bangkok market. Both skipjack and yellowfin prices have fallen.

Fishing in the Atlantic Ocean remains at a moderate-to-good level and raw



material inventories at local canneries are healthy. Skipjack and yellowfin prices have fallen.

Due to improved supplies from both the Indian and Atlantic Oceans, European prices for skipjack and yellowfin continue to fall. The market price for cooked, double-cleaned yellowfin loins, however, has risen.

SMALL PELAGICS

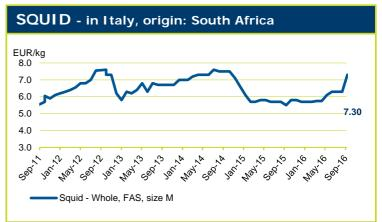
There is a downward price trend for Pacific herring on the Moscow market, which is typical for this time of year. In the Vladivostok area, the price of herring is reportedly stable.

CEPHALOPODS

Squid catches in Morocco have started well after the closed season. The size of the squid is relatively large, and the product is being directed to the high-end restaurant market. Despite the strong arrivals from Morocco and South Africa, the market is still being impacted by the

disappointing South American squid season, and prices are likely to go up further.

Catches on the South African south coast are improving, with the closed season beginning on 19 October, allowing for shipments in time for Christmas. Prices continue to rise, reflecting the shortage on the market. Demand remains strong and further price hikes are likely.



Cephalopod experts will meet in Vigo in early October to discuss the latest developments in the global cephalopod market. Concern about the disappointing catches in the South West Atlantic will be discussed by marine biologists, who will give their opinions on whether squid resources will return to healthy levels during the next season, or whether the decline in catches can be expected to continue.

CRUSTACEANS

Unlike other fish markets, **shrimp** traders are already starting to build up inventories for the Christmas period. Prices are on the rise as the main producing countries are reporting reduced supply. WHITELEG SHRIMP - origin: Ecuador

Ecuadorian production is lower compared with last month, leading to sharp increases in prices. Prices for larger sizes are reported to have risen by 5 percent, while for the smaller sizes the increase is some 4 percent.

Argentina is the exception to the overall decline in shrimp supply, with good catches by the fleet, especially of largesized shrimp. As this production hike is met with strong demand in all major markets, inventories are low and prices are climbing up.

For **lobster** from Canada and the United States of America, production is

relatively low at the moment and traders are waiting for the Maine fishery to pick up. Supply is slow and prices are very high. Demand from the US market for cooked meat is still very strong, pushing prices up, while the tail market is stable. Strong demand has also led to firming prices for European lobster.

Meanwhile, crab prices are relatively firm due to good demand and optimum quality.



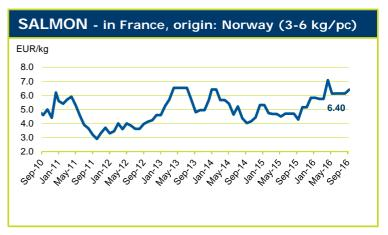
BIVALVES

The French Bouchot and Dutch bottom mussel season is underway at full production. Spanish rope mussels are also widely available on the French market. Promotional effort is significant for product of all origins with French Bouchot filling the top price segment. According to Agrimer in France, domestic fresh mussel consumption remained stable at +0.4 percent in volume in 2015 to reach 43 500 tonnes. Prices rose slightly by 0.9 percent. Domestic oyster consumption rose by 6.5 percent in volume in 2015 to reach 25 400 tonnes, although the average retail price declined by 6.9 percent.

SALMON

After reaching extreme heights earlier this year, prices of Norwegian farmed Atlantic salmon have taken a significant tumble over the last month or so, as summer growth of fish in the pens forced farmers to harvest to stay within biomass limits. This is a seasonal event rather than an unexpected shock, and in fact the price drop still leaves prices well above previous years, with the NASDAQ salmon index weighted price of NOK 55.43/kg in week 36

approximately NOK 15/kg higher than the same week last year. The high price level has not been enough to dampen consumer demand in Norway's main EU markets, and the value of Norwegian salmon exports in the first 8 months of 2016 reached NOK 37.8 billion, 29 percent higher than last year, according to recent figures released by the Norwegian Seafood Council (NSC).



France and Poland are once again the top two markets. France has also become the United Kingdom's top salmon destination this year, pushing the United States of America into second place. The significant drop in the strength of the British pound following the Brexit vote is bad news for seafood importers but should further stimulate demand for Scottish farmed salmon. Overall, the massive mortalities caused by the algal bloom in Chile earlier this year are still having an effect on the salmon market, and the new regulations that have been introduced to prevent overly rapid growth in production volumes there will prevent any significant drop in salmon prices for the foreseeable future. Prices in Europe should start climbing once again next month as harvest volumes drop off, and seasonal demand in November and December will push them further upwards.

TROUT

With strong demand from Belarus, Japan and – increasingly – the US market, the farmed trout industry in Norway has made a strong recovery since the loss of the large Russian

market. In fact, NSC figures put the total value of trout exports in the first 8 months of the year at NOK 2.6 billion, almost double the equivalent figure last year. Export prices for fresh whole fish are also significantly higher than the same period last year, and with tightening biomasses at the farms, this trend looks set to continue.

In Italy, trout production is sufficient for the current demand level, which is

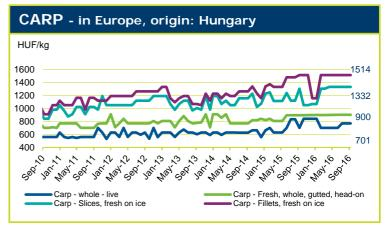


seasonally low. Large-sized salmon trout (>2 kgs) are not available at the moment.

FRESHWATER FISH

The Hungarian carp market is slowly recovering, with supply temporarily unstable. New sale campaigns for carp products are just starting. Prices are likely to move up as the main sales period is approaching.

Pangasius prices are stable on the Spanish market after a long period of declining prices and limited demand. The market is likely to stabilize and even marginally increase from the present level, as the

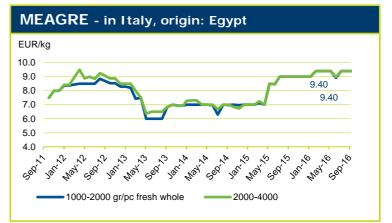


recent negative press seems to have been forgotten by consumers.

SEABASS - SEABREAM - MEAGRE

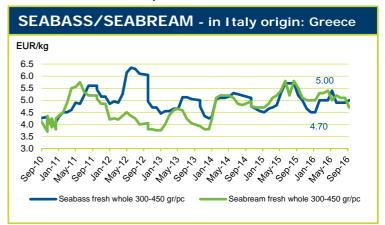
After reduced supply pushed prices up last year, relatively higher harvests of farmed bass and bream by key producers is having the opposite effect in 2016. From January to July, Greece exported 40 407 tonnes of bass and bream compared with 36 570 tonnes last year. Exports of bream have shown only a small increase, while bass volumes were up some 15 percent, but it

is bream prices that have been hit harder. September prices for 300-450 g size bream are down EUR 0.8 this month compared with the same month in 2015, although the effect on larger sizes is less severe. Overall, the Greek industry is still seeing better margins than 2 years ago, although efforts to manage and restructure debt are ongoing, with major aquaculture company Dias recently entering liquidation. The top markets for



Greek bass and bream have remained the same, and Italy was again by far the largest in the first 7 months of 2016 with 20 634 tonnes of Greek fish imported. Turkish exporters of bass and bream are also seeing lower prices in euro terms, but a weak Turkish lira means they have not been impacted. Indeed, despite expectations of lower farm production for the last two years, Turkish export volumes continue to increase to a variety of markets around the world,

with a total of 36 253 tonnes exported in the first 7 months of 2016 (+17 percent compared with 2015), suggesting fish is being diverted away from the domestic market because of a favorable currency situation and good demand. Combined with increased supply from other producers such as Spain, however, the additional supply volumes will continue to negatively affect prices, on top of the seasonal downward trend typically seen from the summer to the year end.



Fish Species	Product Form	Grading	Pric	e per k	g	Reference	Origin
Trade Name			As stated	EUR	USD	& Area	
GROUNDFISH						Se	eptember 2016
Cod/Cabillaud, Morue/	Fresh gutted			1.47	1.65 +	Poland FOB	Baltic Sea
Bacalao	IQF portion, single frozen	100-150 g/pc		7.40	8.33	Italy CIF	Iceland
Gadus morhua	Fresh - fillet	50-100 g/pc		4.00	4.50	CPT	Denmark
		100-200		5.00	5.63		
		200-400		7.35	8.28		
	Fresh - Whole	1-2 kg/pc		5.25	5.91	1	
		2-4		5.75	6.48		
	Fillet - wet salted - 1st quality	700-1000 g/pc		8.50	9.57 =	Italy DDP	Iceland
	produced from fresh raw material						
	Portion single frozen, 10% glaze	100-150 g/pc		7.60	8.56	CIF	
	Stockfish	700 g/pc		23.00	25.90 =	DDP	Norway
Gadus macrocephalus	Fillet - wet salted - 1st quality	400-700 g/pc		7.80	8.78 +	Italy CIP	Denmark
	produced from frozen raw material						
Hake/Merlu/Merluza	Minced block			1.58	1.78 =	Namibia FOB	Namibia
Merluccius capensis						for Spanish market	
	IQF portion, trapeze	90-110 g/pc		5.70	6.42	Italy CIF	
	IQF	100-200 g/pc		6.20	6.98	Europe DDP	South Africa
Merluccius merluccius	Fresh - whole	100-200 g/pc		3.13	3.52	Italy CPT	Croazia
	Fresh - gutted	200-300		5.20	5.86		
		300-400		6.00	6.76		
Merluccius productus	Fillet, PBO			2.63	2.95 =	Spain EXW	USA
	Minced block			1.77	1.98 =		
Alaska pollack/Lieu	Fillet, PBO			2.72	3.05	Netherlands EXW	
de l'Alaska/Colín	Minced block			1.83	2.05		
de Alaska	Fillet, IQF	2-6 oz		2.48	2.79	Europe CFR	China
Theragra chalcogramma	Fillet, baby food quality					DDP	USA
	H&G					Russian Fed.	Russian Fed.
		>25		1.05	1.18 -	wholesale Vladivostok	
		>30		1.06	1.19		
		>25		1.17	1.32 -	wholesale Moscow	

Fish Species	Product Form	Grading	Pric	ce per k	g	Reference	Origin
Trade Name			As stated	EUR	USD	& Area	
GROUNDFISH (cont.)						S	eptember 201
Surimi (Alaska pollack)	Stick - Paprika	250 g/pc		2.55	2.87 +	France CFR	Spain
Hoki	H&G	100-300 g/pc		1.63	1.84	Spain FOB	
Macruronus magellanicus		300-500		1.63	1.84		
		500-900		1.63	1.84		
Saithe/Lieu noir/	Fillet - interleaved	200-400 g/pc	no	quotation		Europe CIF	Faroe Islands
Carbonero (Pollock, Coley)							
Pollachius virens	Fillet - skinless, PBI, interleaved	16-32 oz/pc		4.75	5.35	Spain DDP	Iceland
Monkfish/Baudroie/	Fresh - Tail	< 0.3 kg/pc		8.04	9.05	Italy CPT	UK
Rape		0.3-0.5			10.77		-
Lophius spp.		0.5-1		10.10	11.37		
		1-2		10.97	12.35		
		> 2		12.48	14.05		
	Fresh - whole	0.5-1 kg/pc		5.20	5.86	FCA	France
		1-2		5.60	6.31		
	Tails, skinless	100-250 g/pc		5.75	6.48	Spain DDP	Namibia
	Frozen at land	250-500		6.75	7.60		
	100% net weight	500-1000		8.00	9.01		
		> 1000		8.75	9.85		
Haddock/Eglefin/Eglofino	H&G	< 0.8 kg/pc	NOK 18.00	1.94	2.19 -	Sweden FCA	Norway
Melanogrammus	Fresh	1-1.5 kg/pc		5.20	5.86	Spain CIF	
aeglefinus		> 1.5		5.50	6.19		
		> 2		5.65	6.36		
Ling/Lingue franche/	Fillet - wet salted	1-1.5 kg/pc		5.00	5.63 =	Italy DDP	Faeroe Islands
Maruca	Produced from fresh raw material						
Molva molva	1st quality						
John Dory/	Frozen skin-on	60-100 g/pc		8.38	9.40	Germany CFR	China
Sainte Pierre	PBO, chemical free, 100% net	100-150		0.89	1.00		
Pez de San Pedro	weight, IQF,Bulk, frozen weight	150-200			10.50		
Zeus faber	+count	200-300		9.81	11.00		
	Fresh - gutted	600-800 g/pc		11 80	13.29	Italy CPT	Senegal
	gallou	800-1000			13.29		conogai
		1000-2000			13.29		
Sand steenbras/	Fresh	500/700 g/pc		8.83		FCA	Morocco
Marbré/ Herrera		700/1000			12.09		
Lithognathus mormyrus		Mixed			10.13		
		400-600	1		11.04	1	France
		700-1000			10.81		
		200-300 g/pc		7.60		1	Spain
		300-500			o.56 10.70		Spain
	Mediterroneen						
	Mediterranean	200-300			10.36	0.07	
		300-500		10.00	11.26	CPT	

Fish Species	Product Form	Grading	Pric	e per k	g	Reference	Origin
Trade Name			As stated	EUR	USD	& Area	
FLATFISH						Sa	ptember 2016
			T				- -
Turbot/Rodaballo	Fresh - whole	0.5-1 kg/pc 1-2			11.26	Spain CIF	Spain
Psetta maxima	cultured	2-3			17.17 20.66		
		3-4			26.13		
	Fresh - whole	< 0.5 kg/pc			10.92 +		Netherlands
	wild	0.4-0.6		3.95	4.45		
		0.5-0.8		15.98	18.00		
		0.5-1		10.50	11.82 +		
		0.8-1			15.15		
		1-2			19.09 +		
		2-3 3-4			22.92 +		
		3-4 4-6			29.62 + 32.15 +		
	Fresh - whole	0.4-0-6 kg/pc		6.50	7.32	Italy CPT	Spain/Portugal
		0.8-1			10.36		opani, ronagai
		1-1.5		8.50	9.57		
		1.5-2		9.50	10.70		
		2-2.5		8.50	9.57		
		3-4		11.04	12.43		
		0.5-1		6.94	7.82		
		0.7-1		7.03	7.92		
		1-2 2-3		1.05	1.18 18.24		
		2-3 > 4			18.24 15.77		
		1-2 kg/pc			14.43 +		Netherlands
		2-3			17.43 +		literionando
Sole/Sole/	Fresh - whole	< 170 g/pc			10.70	Spain CIF	
Lenguado	wild	170-220		12.20	13.74		
Solea vulgaris		200-300			19.59 +		
		200-250			19.65		
		300-400			16.84		
		400-500			24.83 +		
	Fresh - whole	500-600 200-300 g/pc			28.32 +		France
	wild	300-400			17.00 18.92		France
	Wild	No. 3			15.54	Italy CPT	-
		No. 4			13.25		
		No. 5			10.78		
	Fresh - whole	No. 2			20.79		Netherlands
		No. 3			17.26		
	For all motion	No. 4			10.36		
	Fresh - gutted	No. 2 No. 3			19.45 15.77		
		No. 4			12.03		
		No. 5			11.86		
	Fresh - whole	No. 2			16.79	CIF	
		No. 3			15.93		
		No. 4		9.92	11.17		
European plaice/	Fresh - whole	300-400 g/pc		3.70		Spain CIF	
Plie d'Europe/		400-600		3.95			
Solla europea		> 600	ļ	4.45	5.01		4
Pleuronectes platessa	IQF, white skin-on, 25% glaze	No. 2		3.85	4.34 -	Netherlands FOB	
	IQF skin-off, 25% glaze		I	4.10	4.62 -	for Italian market	

Fish Species	Product Form	Grading	Pric	e per k	g	Reference	Origin	
Trade Name			As stated	EUR	USD	& Area		
FLATFISH (cont.)						September 2016		
European Flounder/	Fresh - fillets skin-on	Large		3.75	4.22	Italy CPT	Netherlands	
Flet d'Europe/	skinless	Large		5.75	6.48			
Platija europea	whole			1.62	1.82			
Platichthys flesus				1.53	1.72	FCA		
Greenland Halibut/	Fillet - skinoff, boneless,		No	quotations		Denmark FOB	Greenland	
Reinhardtius	blockfrozen							
hippoglossoides								
TUNAS/BILLFISHES						Se	ptember 2016	
Tuna/Thon/Atún	Skipjack - whole	main size		1.32	1.48 +	Bangkok CFR	Western/Central	
Thunnus spp.							Pacific Ocean	
	Skipjack - whole			1.38	1.55 -	Ecuador	Eastern Tropical	
	Yellowfin - whole			2.01	2.25 -	ex-vessel	Pacific Ocean	
	Skipjack - whole	main size		1.09	1.22 -	Seychelles	Indian Ocean	
	Yellowfin - whole			1.91	2.15 -	FOB		
	Skipjack - whole			1.10	1.24 -	Abidjan	Atlantic Ocean	
	Yellowfin - whole	> 10 kg		2.00	2.25 -	ex-vessel		
	Skipjack - whole	1.8-3.4 kg/pc		1.25	1.41 -	Spanish	Various origins	
	Yellowfin - whole	> 10 kg		2.20	2.48 -	Canneries CFR		
	Skipjack - cooked & cleaned	double cleaned		5.26	5.90 +	Italy DDP	Solomon Islands	
	loins - vacuum packed							
	Yellowfin - cooked & cleaned	double cleaned		5.53	6.20 +		Kenya/Mauri-	
	loins - vacuum packed						tius/Solomon Is.	
	Yellowfin - whole	3-10 kg		1.75	1.97	Spain DAT	Atlantic Ocean	
	Bigeye - whole	> 10 kg		1.70	1.91			
	Yellowfin - whole	> 10 kg		1.78	2.00			
	Skipjack - whole	> 3.5 kg		1.50	1.69			
	Yellowfin - frozen loins	_		4.35	4.90	DDP	Eastern Pacific	
	Skipjack - frozen loins	_		3.50	3.94	CFR	Ocean	
	Bigeye - frozen loins	_		3.80	4.28	0.55		
	Albacore - frozen loins	4.0 1		na		CFR	Indian Ocean	
	Skipjack	> 1.8 kg/pc		1.29	1.45 -	Tunisia CFR	Ghana	
	Skipjack - pre-cooked loins			4.81	5.40 -	Europe CFR	Ecuador	
	Yellowfin - pre-cooked loins	double cleaned		5.35	6.00 -			
	Skipjack - whole	single cleaned		5.79	6.50 =			
	Skipjack - whole	1024 kg/pa		1.16 0.89	1.30	Ecuador FOB	_	
	Skipjack - whole	1.9-3.4 kg/pc 3.5-5		0.89	1.00 1.10	Ecuador FOB		
	Yellowfin - pre-cooked loins	double cleaned	-	4.55	5.10			
	relowing pre-cooked joins	single cleaned		4.46	5.00			
	Skipjack - pre-cooked loins	Single cleaned		3.83	4.30			
Swordfish/Espadon/	Frozen at sea, DWT	30-50 kg/pc		6.20	6.98	Spain FOT	Spain	
Pez espada	100% net weight	50-70		6.20 6.10	6.87		Opun	
Francia	Fresh - gutted	< 12 kg/pc			10.11	Italy FCA	-	
	Whole Mediterranean	13-18			10.11			
		19-25		8.77				
		26-35		8.53	9.60 9.61			
	Whole Atlantic	19-25		8.80	9.91	FCA		
		26-35		8.80 8.80	9.91 9.91			
		36-50		8.80 7.65	9.91 8.61			
		> 50		7.65 7.65	8.61 8.61			

Fish Species	Product Form	Grading	Price per	kg	Reference	Origin
Trade Name			As stated EUR	USD	& Area	
SMALL PELAGICS					Sep	otember 2016
Mackerel/Maquereau/	Fresh - whole	4-6 pc/kg	2.8	0 3.15	Italy CPT	France
Caballa	Fresh - Fillets		5.3	5 6.02 =		
Scomber scombrus	butterfly cut					
	Whole	200-400 g/pc	No quotati	ons	Netherlands/Poland	UK
	H&G	300-500 > 200 g/pc		a	FOB for Eastern Europe	Greenl./Faroe. I
	Whole	3-4 pc/kg	1.0		Spain FOB	Spain
Horse Mackerel/	Whole	> 24 cm/pc	1.2		Morocco FOB for	Morocco
Chincard/ Jurel					European market	
Trachurus spp						
Herring/Hareng/Arenque	Fresh - fillet		2.6	2 2.95	Italy CPT	Denmark
Clupeidae	Fresh - whole	250-300 g/pc	0.9	3 1.05 -	Russian Fed.	Russian Fed.
		> 350	1.5	2 1.71	wholesale Moscow	
		> 25	0.7		Russian Fed.	
		> 300	0.8		wholesale Vladivostok	
		> 250	0.9		D atas d FOD	Deltie
Sprat/Sprat/Espadín	_	70-100 g/pc	0.3		Poland FOB	Baltic
Sprattus sprattus			0.2	0 0.22 -		
Sardine/Sardine/ Sardina	Fresh - whole		.0	7 0.98	Italy CPT	Croatia
Sardina pilchardus			1.0			Italy
Gardina pilonardas	Fresh - fillet		4.8		1	France
			4.8			UK
CEPHALOPODS					Sep	otember 2016
Squid/Encornet/Calamar	Whole	S (< 18 cm)	7.1	0 8.00 +	Italy CIF	South Africa
Loligo spp.		M (18-25)	7.3	0 8.22 +		
		L (25-30)	7.5	0 8.45 +		
		XL (>30)	7.5			
Loligo gayi	Whole	18-22 cm	3.0		Spain FCA	Falkland/
		15-18 12-16	4.9			Malvinas Isl.
Loligo vulgaris	Fresh - whole	100-300 g/pc		5 7.83 9 13.28	Italy FCA	Morocco
Longo valgano		300-400		0 12.95		Morocco
		400-600		4 13.90		
		600-1000	13.5	0 15.20		
	Whole	2 small	5.2	0 5.86	Mauritania FOB	Mauritania
		3 small	4.5		for European market	
		4 small	4.0			
		small	5.7			
		medium large	6.0			
Loligo duvacelli	Whole cleaned,	< 5	3.7		Germany CFR	India
U · · · · · · ·	· · · · · · · · · · · · · · · · · · ·	< 10	3.6			
		11-20	2.9			
		21-40	2.5	0 2.80]	
Loligo chinensis		< 3	4.1			China
		3-6	3.3			
		6-10	2.9			
		10-15	2.5			
		15-20	2.2	3 2.50		<u> </u>

Fish Species	Product Form	Grading	Price per k	g	Reference	Origin
Trade Name			As stated EUR	USD	& Area	
CEPHALOPODS (con	t.)				Se	ptember 2016
Dosidicus gigas	Raw fillet	2-4 kg/pc	0.88	0.99	Europe CFR	Chile
			1.52	1.70		Peru
	Raw tentacle	1-2, 2-3 kg/pc	0.88	0.99		Chile
		< 1, 1-2	1.43	1.60		Peru
		> 2	1.47	1.65		
	Raw wings		0.53	0.60		Chile
	whole without cartilage		1.11	1.25		Peru
	Necks		0.58	0.65		Chile
	open with cartilage		1.43	1.60	_	Peru
	Darum membraneless		5.35	6.00	_	
	Boiled wings - skin-on		2.05	2.30		
	Squid rings - thawed		4.17	4.70	Italy CPT	
	Squid stripes - thawed		1.97	2.22		
	Tentacles		2.07	2.33		
Octopus/Poulpe/Pulpo	Whole - FAS	T1	8.95	10.08	Morocco FOB,	Morocco
Octopus vulgaris		T2	7.95	8.95	for Spanish market	
		T3	7.65	8.61		
		T4	7.25	8.16		
	.	T5	6.95	7.83		
	Sushi slice	7 g/pc		14.20	Europe CFR	Indonesia
	100% net weight	9 g		14.20	4	
	boiled cut		7.89	8.85		
	100% net weight	4.0 h = /= =	140	. = 0	-	
	Flower type	1-2 kg/pc	4.19	4.70		
Eledone moschata	90% net weight Fresh	>2	4.59 4.23	5.15 4.67	Halv CDT	Croazia
Eledone moschala	Fresh		4.23	4.67	Italy CPT FCA	Francia
			4.36	4.01 4.78	FCA	Spagna
		extra		4.78	CPT	Croazia
		small	6.89	7.60	GFT	Ciudzia
		medium	4.99	5.50		
		80-120 g/pc	4.39	4.63	-	Tunisia
						Turnsia
		50-80	4.40	4.85		
Cuttlefieh/Seiche/	Whole closest IOF	< 50	4.50	4.96	Germany CFR	India
Cuttlefish/Seiche/	Whole, cleaned, IQF	< 10 pc/kg	3.74	4.20	Germany CFR	India
Sepia	20% glaze	11-20	3.74	4.20	Itoly ECA	France/UK
Sepia spp.	Fresh - whole	300-500 g/pc 500-1000	4.20 4.82	4.73 5.43	Italy FCA CPT	France/UK
	IQF, 10% glaze		4.82	5.43	FOB	Morocco
	IQF, IU% glaze	100-200 g/pc 200-300	5.00	5.86 5.86		Morocco
		300-400	5.20			
		400-600	5.20	5.86 5.86		
		600-800	5.20	5.86		

Fish Species	Product Form	Grading	Pric	e per k	٢g	Reference	Origin
Trade Name			As stated	EUR	USD	& Area	
CRUSTACEANS						Sej	ptember 2016
Whiteleg shrimp/	PD, chemical treatment	31-40 pc/lb		9.40	10.55	Europe CFR	Indonesia
Crevette pattes	100% net weight	41-50		9.00	10.10		
blanches/Camarón	treated with non-phosphate	51-60		8.56	9.60		
patiblanco		61-70		8.02	9.00		
Penaeus vannamei		71-90		7.89	8.85		
		91-120		7.58	8.50		
	Blanched, PD	10-20 pc/g		6.69	7.50		India
	IQF, 20% glaze	16-20		7.22	8.10		
		20-40		6.33	7.10		
		31-40		6.77	7.60		
		41-50		6.24	7.00		
		40-60		4.81	5.40		
		60-80		5.17	5.80		
		80-120		4.28	4.80		
	C&P, deveiled, tail-off	41-60 pc/lb		6.33	7.10		Viet Nam
	IQF, 20% glaze	61-80		6.06	6.80		
	Head-on, shell-on	20-30 pc/kg		9.36	10.50 +		Central
		30-40		7.49	8.40 +		America
		40-50		6.60	7.40 +		
		50-60		6.24	7.00 +		
		60-70		5.71	6.40 +		
		70-80		5.35	6.00 +		
		80-100		4.90	5.50 +		
		100-120		4.46	5.00 +		
		120-140		3.74			
	Tails	21-25 pc/lb			11.97 +		
		26-30			10.63 +		
		31-35		8.29	9.30 +		
		36-40		7.90			
		41-50		7.63			
		51-60		7.07	7.94 +		
		61-70		6.09	6.83		
		71-90		5.60			
		91-110		4.52			
	Head-on, Shell-on	30-40 pc/kg		7.22		South/Central	
		40-50		6.20		America FOB	
		50-60		5.88		for European main	
		60-70		5.30		ports	
		70-80		4.99		- 51.00	
		80-100		4.64	5.20		
		> 100	1	4.04			

Fish Species	Product Form	Grading	Pric	e per k	g	Reference	Origin
Trade Name			As stated	EUR	USD	& Area	
CRUSTACEANS (con	t.)					Se	ptember 201
Green tiger prawn/	Headless, shell-on, block	41-50 pc/kg		6.77	7.60	Europe CFR	Belgium
Crevette tigrée verte/	100% net weight, net count	51-60		6.15	6.90		
angostino tigre verde		61-50		5.79	6.50		
Penaeus semisulcatus		71-90		5.44	6.10		
		91-120		5.08	5.70		
		100-200		4.64	5.20		
		200-300		4.37	4.90		
		300-500		4.01	4.50	-	
	Headless, shell-on, block	71-90 pc/kg		6.33	7.10		
	100% net weight, net count	91-120		6.06	6.80		
	PUD, RAW	100-200		5.79	6.50		
		200-300		5.35	6.00		
		300-500		4.72	5.30		
		Broken		3.65	4.10	-	
	PUD, RAW, IQF, 78% weight&	61-70		4.90	5.50		
	22% glaze	71-90		4.55	5.10		
	100% net weight, frozen count	91-120		4.41	4.95		
		100-200		4.10	4.60		
		200-300		3.74	4.20	4	
	PUD, Cooked, IQF, 78% weight&	61-70		5.53	6.20		
	22% glaze	71-90		5.35	6.00		
	100% net weight, frozen count	91-120 100-200		5.17	5.80		
		200-300		4.99 4.41	5.60 4.95		
Metapenaeus shrimps/	Untreated, net weight, net count	100-200 pc/kg	1	5.97	6.70	-	India
Crevettes Metapenaeus	Ontreated, her weight, her count	200-300		5.13			inula
Camarones		300-500		4.41	4.95		
Metapenaeus		000 000			4.55		
Metapenaeus spp							
Argentine red shrimp/	Head-on, shell-on	10-20 pc/kg	1	7.80	8.78 =	Spain EXW	Argentina
Salicoque rouge/		20-30		7.20		opun Litti	/ a goriand
d'Argentine/Camarón		30-40		6.90			
angostín argentino		40-60		6.70			
Pleoticus muelleri							
Black tiger/Crevette	Headless	8-12 pc/lb	1	12.03	13.50	Europe/	Bangladesh
igrée/Camarón tigre	20% glaze, IQF	13-15		11.59	13.00	Russian Fed.	
Penaeus monodon		16-20		6.60	7.40 -		
		21-25		5.79	6.50		
		26-30		5.62	6.30		
	Headless, shell-on, block	13-15 pc/kg		11.59	13.00	Europe CFR	Belgium
	frozen	16-20		11.59	9.50		
		21-25		8.47	8.20		
		26-30		7.31	7.50		
		31-40		6.69			1
	HOSO, net weight, net count	10-20 pc/kg			16.00	Europe CFR	India
	block frozen	20-30			11.00		
Deep-water rose shrimp/	Fresh - Peeled tail	Mixed		10.00	11.37	Italy CPT	Italy
Crevette rose du large/ Gamba de altura/							
Parapenaeus longirostris			1			1	1

Fish Species	Product Form	Grading	Pric	e per k	g	Reference	Origin
Trade Name			As stated	EUR	USD	& Area	
	.)						
CRUSTACEANS (cont						50	ptember 2016
Common shrimp/	Fresh, shell-on			31.75	35.75	Spain CIF	Netherlands
Crevette grise/Quisquilla							
Crangon crangon	Head-on, shell-on			11.70	13.18		
Norway lobster/	Fresh - Whole	3-5 pc/kg		na		DDP	
Langoustine/Cigala	4X1.5 kg	4-7		25.35	26.97		
Nephrops norvegicus		6-9		20.85	22.18		
		8-12			20.59		
		11-15			24.51		
		16-20			21.76		
		20-30			17.50		
		31-40			13.31		
	Tails	41-50 40-60		8.52	9.59 15.03		
	Whole	00 pc/kg			15.52	Spain CIF	Scotland
	Whole	€ -			13.94	Span On	Ocoliand
		€ 1.00			12.36		
		€ 2.00			10.90		
		€ 3.00		8.48	9.55		
		€ 4.00		7.28	8.20		
		€ 5.00		5.15	5.80		
	Fresh - whole	5-9 pc/kg		21.00	23.65		Netherlands
		11-15		18.90	21.28		
		16-20		15.45	17.40		
		20-30			14.64		
		31-40			12.05		
		41-50		8.55	9.63		
	Fresh - whole, head	8-10 pc/kg			18.81	Italy CPT	Denmark/
		11-15 16-20			18.55		UK
		21-30			14.53 11.25	FCA	
		41-50		9.99 5.29	5.96	FUA	
European lobster/	Live - bulk	400-600 g/pc			20.27 =	France delivered	Ireland
Homard européen/		600-800			20.27 =	to French vivier	in ordanid
Bogavante	Fresh - whole	Large			19.31	Italy CPT	UK
Homarus gammarus		small		16.91	19.04	-	
American lobster/	Live hard shell			15.49	17.44		Canada
Homard américain/	Live hard shell			13.52	15.22		USA
Bogavante americano	Live soft shell			11.71	13.19		
Homarus americanus	Popsicle	< 450 g/pc	CAN 25.00	19.71	17.57	Canada FOB	Canada
		(canner size)				for European mkt	
		> 450	CAN 26.00	19.71	17.57		
		(market size)		10.15	10.00	4	
	Whole cooked netted lobster	canners	CAN 24.00		16.22		
Edible crab/Tourteau/	Live	market T2	CAN 25.00	18.95 2.41	16.89 2.71 -	France Auction	France
Buey de mar		12 13-16 cm		2.41	2.11 -	I TAILE AUGION	Tance
Cancer pagurus							
Spinous spider crab/	Fresh - female			5.30	5.97	Italy CPT	UK
Araignée européenne/	male			4.50			
Centolla europea/	Fresh - female			3.90		1	France
Maja squinado	male			3.33			
. .	Fresh-female	small		2.80	3.15		
	male	small		2.43			

Fish Species	Product Form	Grading	Pric	e per k	g	Reference	Origin
Trade Name			As stated	EUR	USD	& Area	
BIVALVES						Sep	, otember 2016
Oyster/Huître/Ostra	Live	No. 3		4.00	4.50 =	France prod. Price/	Ireland/France
Crassostrea gigas		60-100 g/pc		16 E6	18.65	average export price Spain CIF	Netherlands
		80-100 g/pc		10.50	10.05		Italy
Ostrea edulis		95-110 g/pc		19.19	21.61		Netherlands
		>130		13.85	15.60		
Mussel/Moule/Mejillón	Live - Bottom mussel			2.10	2.36 =	France wholesale	France
Mytilus edulis	Line Dene	CO 00 mo/km		1.80	2.03 =		Netherlands
Mytilus galloprovincialis	Live - Rope Fresh	60-80 pc/kg 20-25 pc/kg	no	2.00 quotation	2.25 =	Spanish market	Spain
	FIESH	20-25 pc/kg 25-30	100	quotation		EXW	
		30-40					
		40-70					
				1.28	1.44	Italy CFA	
				1.28	1.44		Italy
	Fresh - whole			1.29	1.45	Italy FCA	
				1.25	1.41	CPT	
				1.24	1.40	FCA CPT	Spain
		shell on		1.87 2.11	2.11 2.38	FCA	
		Shell Off		2.15	2.30	CPT	
Mytilus chilensis	IQF - shell-off, 7% glaze	200-300 pc/kg		3.40	3.83	CIF	Chile
	Cooked mussel meat IQF	100-200 pc/kg		2.99	3.35	France CIF	
		200-300		2.72	3.05		
		300-500		2.41	2.70		
	Cooked mussel whole shell, IQF	80-100 pc/kg		1.96	2.20		
Razor shell/Couteau/	Fresh	S		7.80	8.78	Spain CIF	Ireland
Navajas - Solenidae		М		8.70 9.40	9.80 10.59		
	Live	10-12 cm/pc		3.50	3.94		Netherlands
SALMON		'				Ser	otember 2016
Atlantic salmon/	Fresh - gutted, head-on	2-3 kg/pc		5.50	6.19	France CIF	Scotland
Saumon de l'Atlantique/	Superior quality	3-4		7.40	8.33		
Salmón del Atlántico		4-5		7.30	8.22		
Salmo salar		5-6		7.30	8.22		
		> 6		7.40			
	Fresh - gutted, head-on	2-3 kg/pc		4.80			Norway
	Superior quality	3-4		6.30			
		4-5 5-6		6.54 6.54			
		> 6		6.54 6.50			
		1-2 kg/pc	NOK 37.54	4.05		Norway FOB	-
		2-3	NOK 44.56	4.80		,	
		3-4	NOK 49.72	5.36			
		4-5	NOK 50.77	5.47	6.16		
		5-6	NOK 51.36	5.54	6.24		
		6-7	NOK 51.54	5.56			
		7-8	NOK 52.04	5.61			
		8-9	NOK 52.50	5.66			
		> 9	NOK 51.21	5.52	6.22		

Fish Species	Product Form	Grading	Pr	ice per k	٢g	Reference	Origin
Trade Name			As stated	EUR	USD	& Area	
SALMON (cont.)						Se	eptember 201
Atlantic salmon/	Fresh	3-4 kg/pc		6.90	7.77	Spain CFR	Norway
Saumon de l'Atlantique/	gutted, head-on	4-5 kg/pc		4.80	5.41	Tunisia CFR	
Salmón del Atlántico		5-6		4.80	5.41		
Salmo salar	Fresh - salmon cubes 8x8x8			9.73	10.96	Europe CFR	
	IQF - salmon slices				10.96		
	Fresh - Whole - Superior	2-3 kg/pc		3.52		Italy FCA	
		3-4		4.44			
		4-5		4.62			
		5-6		4.69			
		6-7		4.77			
		7-8		5.05			
		8-9		na			
		9-10 3-4		na 5 2 2	F 00	CIF	
		3-4 4-5		5.32		CIF	
		4-5 5-6		5.45			
	IQF portion	100-150 g/pc		5.35 10.00	6.02 11.26 -	-	Denmark
	Head-on, gutted, grade 1	6-7 kg/pc		5.08		Denmark DDP	Chile
	Fillet, interleaved	1-2 lb/pc		4.87		Deninark DDF	Crille
	Thet, interleaved	2-4		4.07			
	Fillet, VAC	1-2 lb/pc		6.10			
		3-4		6.15			
	Fillet, IQF	2-3 lb/pc		6.15		1	
	i mot, rer	4-5		6.88	7.75		
	Bits and pieces	10		6.77	7.60 +	Europe CIF	_
	scapped meat			4.90			
TROUT				а		Se	eptember 201
Trout/Truite/Trucha	Whole, gutted, fresh on ice	0.25-0.4 kg/pc	HUF 153	5 4.95	5.58	Hungary ex-farm	Hungary
Salmo trutta	Fillet - farmed	200-400 g/pc		8.20	9.23 =	Italy ex-farm	Italy
	Live - farmed	500-700 g/pc		3.30	3.72 =		licity
Rainbow trout/	Live - farmed	250-400 g/pc		3.20		-	
ruite arc-en-ciel/	Gutted	250-400 g/pc		4.20		1	
Trucha arco iris		01					
Oncorhynchus mykiss							
RESHWATER FISH						Se	eptember 201
Carp/Carpe/Carpa	Live	1.2-5 kg/pc	HUF 77	1 2.49	2.80 =	Hungary	• Hungary
Cyprinus spp.	Fresh, whole, gutted, head-off	0.7-4.5 kg/pc	HUF 112			ex farm	
20 I E'	Fresh on ice - slices	······································	HUF 133			1	
	Fresh on ice - fillets	-1	HUF 151			1	
Crucian Carp/Carassin	Live	0.45-0.9 kg/pc	HUF 39			1	
Carpín							
Carassius carassius							
Grass Carp/ Carpe	Live	0.8-3 kg/pc	HUF 70	1 2.26	2.55 =	1	
chinoise/Carpa China	Fresh, whole, gutted, head-off		HUF 109	3 3.53	3.97		
Ctenopharyngodon idellus							
Bighead carp/Carpe à	Fresh gutted, head-off	0.7-5.0 kg/pc	HUF 69	4 2.24	2.52]	
prosse tête/Carpa	Fresh on ice - slices		HUF 80	6 2.60	2.93]	
capezona	Fresh on ice - fillets	7	HUF 91	9 2.96	3.34]	
		1-5.5 kg/pc				-	1

Fish Species	Fish Species Product Form Grading Price per kg		g	Reference	Origin		
Trade Name			As stated	EUR	USD	& Area	
FRESHWATER FISH	(cont.)					Se	ptember 2016
Nile perch/Perche du	Fillet - skinless	300-500 g/pc		4.90	5.50	EU CFR	Uganda
Nil/Perca del Nilo	Interleaved, 100% net weight	500-1000		4.59	5.15		
Lates niloticus	Fresh whole	200-400 g/pc		2.57	2.89	Italy FCA	
	yellow	200-400 g/pc		3.90	4.39		
	red	200-400 g/pc		3.76	4.23		Tanzania
	green	200-400 g/pc		3.75	4.22		
	Fresh fillet	200-400 g/pc		4.77	5.37		
		400-700		3.76	4.23		_
	Fillet - skinless, PBI, IWP	500-1000 g/pc		4.59	5.15	Spain CFR	
Nile Tilapia/Tilapia du	Fillet - skinless, IQF, PBO	5-7 oz/pc		3.85	4.00		China
Nil/Tilapia del Nilo	non-treated, 10% glaze						
Oreochromis niloticus							
North African catfish/	Fresh - fillets skinless		HUF 1472		5.35	Hungary	Hungary
Poisson chat nord-	Fresh - fillets skin-on		HUF 1675		6.09	ex farm	
africaine/ pez gato	Fresh, whole, gutted, head-off		HUF 1191	3.84	4.33		
Clarias gariepinus							
European catfish/		0.8- 4 kg/pc	HUF 1682		6.11		
Silure glane/Siluro	Fresh on ice - slices		HUF 1121	3.62	4.07		
Silurus glanis	Fresh on ice - fillets		HUF 1606	5.18	5.83		
Pangasius spp.	Fillet refreshed			3.55	4.00	Italy CIF	Vietnam
	Fillet, IQF, white - 20% glaze	120-170 g/pc		1.79	2.02	CPT	
	Fillet, IQF, white - 20% glaze	170-220		1.79	2.02	_	
	Fillet, IQF, white - 5% glaze			3.26	2.02		_
	Fillet, IQF, white - 20% glaze	120-170-220		1.80	2.02	Spain CFR	
	Fillet, 100% net weight, IQF	g/pc		2.23	2.50		
	Fillet, 100% net weight, interlvd			2.18	2.45		
NON-TRADITIONAL S	PECIES					Se	ptember 2016
Sturgeon/Esturgeon/	Frozen - Whole	1.5-2 kg/pc		5.00	5.63	France CIF	France
Esturione	Gutted	5-7 kg/pc		6.50	7.32		
Acipenseridae	Fillets	200-300 g/pc		10.50	11.82		
		800-1000		10.50	11.82]	
A.baeri	Caviar (Aquitaine) metal boxes			1.30	1.46		
Ribbonfish		300-1500 g/pc		2.50	2.82	Europe CFR	Senegal
Trichiurus lepturus							
SEABASS/SEABREA	M/MEAGRE					Se	ptember 2016
Seabass/Bar,	Fresh - whole	200-300 g/pc		3.80	4.28 -	Greece FOB	Greece
Loup/Lubina	farmed	300-450		4.80	5.41 -		
Dicentrarchus labrax		450-600		5.20	5.86 -		
		600-800		6.50	7.32 =		
		800-1000		7.30	8.22 -		
		> 1000		9.00	10.13 =		
		200-300 g/pc		4.00	4.50 -	Italy CIF	1
		300-450		5.00			
		450-600		5.40			
		450-800 600-800			0.00 - 7.54 =		
				6.70			
		800-1000		7.50	8.45 -		
		> 1000		9.20	10.36 =		

Fish Species	Product Form	Grading	Pric	e per k	g	Reference	Origin
Trade Name			As stated	EUR	USD	& Area	
SEABASS/SEABREAI	M/MEAGRE (cont.)		•			Ś	September 2016
Seabass/Bar,	Fresh - whole	200-300 g/pc		4.05	4.56 -	France CIF	Greece
Loup/Lubina	farmed	300-450		5.05	5.69 -		
Dicentrarchus labrax		450-600		5.45	6.14 -		
		600-800		6.75	7.60 =		
		800-1000		7.55	8.50 -		
		> 1000		9.25	10.42 =		
		200-300 g/pc		4.04	4.55 -	Spain CIF	
		300-450		5.04	5.68 -		
		450-600		5.44	6.13 -		
		600-800		6.74	7.59 =		
		800-1000		7.54	8.49 -		
		> 1000		9.24	10.41 =		
		200-300 g/pc		4.07	4.58 -	Germany CIF	
		300-450		5.07	5.71 -		
		450-600		5.47	6.16 -		
		600-800		6.77	7.62 =		
		800-1000		7.57	8.52 -		
		> 1000		9.27	10.44 =		
		200-300 g/pc		4.05	4.56 -	Portugal CIF	
		300-450		5.05	5.69 -		
		450-600		5.45	6.14 -		
		600-800		6.75	7.60 =		
		800-1000		7.55	8.50 -		
		> 1000		9.25	10.42 =		
		200-300 g/pc		4.23	4.76 -	UK CIF	
		300-450		5.23	5.89 -		
		450-600		5.63	6.34 -		
		600-800		6.93	7.80 =		
		800-1000		7.73	8.70 -		
		> 1000		9.43			
		200-300 g/pc		4.39	4.94 -	Italy CIF	
		300-450		5.11	5.75 -		
		450-600		5.55	6.25 -		
		600-800		7.00	7.88 -		
		800-1000		8.12			
		1000-1500			11.41 +		
		> 1500			13.43 +		
		> 2000			17.42 +		
		200-300 g/pc		4.40	4.95	Spain CIF	Canary Island
		300-400		4.70	5.29		(Spain)
		400-600		5.70	6.42		
		600-800		7.91	8.91		
		800-1000			11.50	4	F -
		1000-2000 g/pc			12.16		France
		2000-3000			13.29		
		3000-4000			16.10		
	Fresh - whole - wild	1000-2000 g/pc		na		Italy FCA	Morocco
	Atlantic	> 2000		na			
		> 3000		na			

Fish Species	Product Form	Grading	Pric	e per k	g	Reference	Origin
Trade Name			As stated	EUR	USD	& Area	
SEABASS/SEABREA	M/MEAGRE (cont.)	 	•			Sej	ptember 2016
Seabass/Bar,	Fresh - whole - wild	400-600 g/pc		na		Italy CPT	Egypt
Loup/Lubina	Mediterranean	600-800		12.59	14.18		
Dicentrarchus labrax		800-1000		12.57	14.16		
		1000-2000		12.82	14.44		
		> 2000		12.65	14.25		
		> 3000		33.00	37.16		Italy
	Farmed - Orbetello	Large		10.70	12.05	FCA	
		Medium		9.70	10.92		
		Small		7.59	8.55 *		
Gilthead seabream/	Fresh - whole	200-300 g/pc		4.30	4.84 -	Greece FOB	Greece
Dorade royale/Dorada	farmed	300-450		4.50	5.07 -		
Sparus aurata		450-600		4.50	5.07 -		
		600-800		5.10	5.74 -		
		800-1000		8.50	9.57 -		
		> 1000		10.00	11.26 -		
		200-300 g/pc		4.50	5.07 -	Italy CIF	
		300-400		5.15	5.80		
		300-450		4.70	5.29 -		
		450-600		4.70	5.29 -		
		600-800		5.30	5.97 -		
		800-1000		8.70	9.80 -		
		> 1000		10.20	11.49 -		
		200-300 g/pc		4.55	5.12 -	France CIF	1
		300-450		4.75	5.35 -		
		450-600		4.75	5.35 -		
		600-800		5.35	6.02 -		
		800-1000		8.75	9.85 -		
		> 1000		10.25	11.54 -		
		200-300 g/pc		4.54	5.11 -	Spain CIF	1
		300-450		4.74	5.34 -		
		450-600		4.74	5.34 -		
		600-800		5.34	6.01 -		
		800-1000		8.74	9.84 -		
		> 1000		10.24	11.53 -		
		200-300 g/pc		4.57	5.15 -	Germany CIF	1
		300-450		4.77	5.37 -		1
		450-600		4.77	5.37 -		1
		600-800		5.37	6.05 -		1
		800-1000		8.77	9.88 -		
		> 1000			11.57 -		
		200-300 g/pc	1	4.55	5.12 -	Portugal CIF	1
		300-450		4.75	5.35 -		1
		450-600		4.75	5.35 -		1
		600-800		5.35	6.02 -		1
		800-1000		8.75	9.85 -		
		> 1000			11.54 -		

Fish Species	Product Form	Grading	Pric	e per k	g	Reference	Origin
Trade Name			As stated	EUR	USD	& Area	
SEABASS/SEABREA	M/MEAGRE (cont.)					Se	ptember 2016
Gilthead seabream/	Fresh - whole	200-300 g/pc		4.73	5.33 -	UK CIF	Greece
Dorade royale/Dorada	farmed	300-450		4.93	5.55 -		
Sparus aurata		450-600		4.93	5.55 -		
		600-800		5.53	6.23 -		
		800-1000		8.93	10.06 -		
		> 1000		10.43	11.75 -		
		600-800 g/pc		14.98	16.87	Italy FCA	Morocco
		800-1000		17.31	19.49		
		1000-2000		19.53	21.99		
		> 2000		17.06	19.21		
	farmed	300-400 g/pc		4.72	5.32 -	CIF	Greece
	wild	400-600 g/pc		11.00	12.39	СРТ	Egypt
		600-800		11.94	13.45		
		800-1000		11.96	13.47		
		1000-2000		12.00	13.51		
	farmed Orbetello	Large		10.70	12.05	FCA	Italy
		Medium		9.70	10.92		
		Small		7.60	8.56		
Meagre/Maigre	Fresh - Whole	500-1000 g/pc		5.00	5.63		Greece
commun/Corvina	farmed	1000-2000		4.81	5.42		
Argyrosomus regius		> 2000		4.82	5.43		
		> 3000		4.80	5.41		
		> 2000 g/pc		7.15	8.05 +	CIF	
	wild	600-800 g/pc		8.50	9.57	СРТ	Egypt
		800-1000		9.40	10.59		
		1000-2000		9.40	10.59		
		2000-4000		9,40	10.59		

PRICE REFERENCE (INCOTERMS 2010)

Cost and Freight
Cost, Insurance and Freight
Carriage and Insurance Paid To
Carriage Paid To
Delivered at Terminal
Delivered at Place
Delivered Duty Paid
Ex Works
Free Carrier
Free Alongside Ship
Free on Board

(DAF, DES, DEQ and DDU have been cancelled)

PRODUCT FORM

C&P	Cooked and Peeled
FAS	Frozen at Sea
H&G	Headed and Gutted
HOG	Head on Gutted (salmon)
IQF	Individually Quick Frozen
IWP	Individually Wrapped Pack
PBI	Pinbone In
PBO	Pinbone Off
PD	Peeled and Deveined
PTO	Peeled Tail On
PUD	Peeled, Undeveined

SYMBOLS

- + Price increased in original currency since last report
- Price decreased in original currency since last report
- = Updated but unchanged price
- * New insertion Not updated since last issue

CURRENCY RATES

		USD	EUR
Canada	CAD	1.32	1.48
Hungary	HUF	275.26	309.95
Norway	NOK	8.24	9.27
USA	USD		1.12
EU	EUR	0.89	
Denmark	DKK	6.61	7.44

Exchange Rates: 15.09.2016

The European Fish Price Report is a monthly GLOBEFISH publication. This issue was prepared by Helga Josupeit, Wei Wang and Felix Dent.

It can be ordered from the FISH INFONetwork:

FAO GLOBEFISH

(Network coordinator) Viale delle Terme di Caracalla 00153 Rome - Italy Tel: (39) 06 57055188 Fax: (39) 06 57053020 E-mail: globefish@fao.org Web site: www.globefish.org

INFOPECHE (Africa)

Tour C, 19éme étage, Cité Administrative Abidjan 01 - Côte d'Ivoire Tel: (225) 20228980 Fax: (225) 20218054 E-mail: infopeche@aviso.ci Web site: www.infopeche.ci

INFOPESCA

(Latin America) Julio Herrera y Obes 1296 11200 Montevideo - Uruguay Tel: (598) 2 9028701 Fax: (598) 2 9030501 E-mail: infopesca@infopesca.org Web site: www.infopesca.org

INFOYU (China)

Room 514, Nongfeng Building No. 96 East Third Ring Road Chaoyang District Beijing 100122 – P.R. China Tel: (86-10) 59199614 Fax: (86-10) 59199614 E-mail: infoyu@agri.gov.cn Web site: www.infoyu.net

EUROFISH

(Central and Eastern Europe) H.C. Andersens Blvd 44-46 1553 Copenhagen - Denmark Tel: (45) 33377755 Fax: (45) 33377756 E-mail: info@eurofish.dk Web site: www.eurofish.dk

INFOSAMAK

(Arab Region) 71 blvd Rahal El Meskini Casablanca 20 000 - Morocco Tel: (212) 522540856 Fax: (212) 522540855 E-mail: infosamak@infosamak.org Web site : www.infosamak.org INFOFISH (Asia/Pacific) 1st Floor, Wisma LKIM Jalan Desaria - Pulau Meranti 47120 Puchong, Selangor DE Malaysia Tel: (603) 80649295/80649169 Fax: (603) 80603697 E-mail: info@infofish.org Web site: www.infofish.org

INFOSA - sub-office INFOPECHE (Southern Africa) 89, John Meinert Street- West Windhoek -Namibia Tel: (264) 61279430 Fax: (264) 61279434 E-mail:infosa@infosa.org.na Web site: www.infosa.org.na

GLOBEFISH Market Reports are available from the GLOBEFISH web site: www.fao.org/in-action/globefish

All rights reserved. No part of FAO/GLOBEFISH European Fish Price Report may be reproduced, stored in a retrieval system, or transmitted in any form or by any means (electronic, mechanical, photocopying or otherwise), without prior permission. Requests for use of this material (including purpose and extent) should be addressed to: GLOBEFISH - Fisheries and Aquaculture Department - Food and Agriculture Organization, Viale delle Terme di Caracalla, 00153 Rome, Italy.



Food and Agriculture Organization of the United Nations

Food and Agriculture Organization of the United Nations Fisheries and Aquaculture Policy and Economics Division Products, Trade and Marketing Branch Viale delle Terme di Caracalla 00153 Rome, Italy Tel +39 06 5705 2884 Fax +39 06 5705 3020 www.fao.org/in-action/globefish