

Food and Agriculture Organization of the United Nations

# EUROPEAN PRICE REPORT

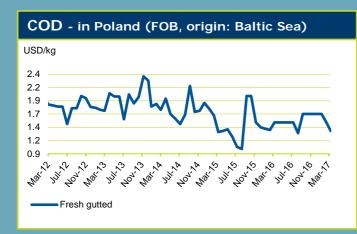
#### Issue 3/2017 March 2017

#### LATEST TRENDS

Seafood sales are generally low during this period of the year, but there has been a return of some buying interest in preparation for the week before Easter, "Holy Week", when seafood consumption increases sharply in Catholic areas of the continent. Prices overall are stable, with the exception of some upward movement in prices for cod products, which have been impacted by a several month long strike in Iceland that continued up until the end of February.

#### GROUNDFISH

After nine weeks of dispute, the longest fishermen's strike in modern Iceland's history came to an end at the end of February. Although only 52.4% voted by ballot to accept the new terms, the fleet is already putting to sea. While some concessions have been made, it remains unclear whether the crews have won full tax-free status for food and other at-sea payments. The effects of the lengthy strike were felt across Europe and brought warnings from UK retailers who voiced fears that some fish products could temporarily disappear from supermarket shelves.



index for prices	
Groundfish	9
Flatfish	10
Tuna	11
Small Pelagics	12
Cephalopods	12
Crustaceans	14
Bivalves	16
Salmon	16
Trout	17
Freshwater fish	17
Non Traditional	
Species	18
Seabass-Seabream-	
Meagre	18

The **European Fish Price Report**, based on information supplied by industry correspondents, aims to provide guidance on broad price trends. Price information is indicative and should be used only for forecasting medium- and long-term trends. FAO is not responsible for any errors or omissions.





It will take some time before the groundfish situation returns to normal, and cod prices, in particular, are reported to be sky high. The same price effects were also felt for cured products such as wet-salted cod fillets (Gadus morhua) from fresh raw material of Faroese and Icelandic origin, for which there is very little raw material currently available due to the strike. The same situation is true for wet-salted cod fillets from frozen raw material (Gadus macrocephalus) and prices are expected to remain at the high level reached over the past month.

Lower prices are being reported for Alaska pollock on the Moscow market due to good supply, although landings of Alaska pollock have declined in recent days following stormy weather. Demand is currently strongest for larger Alaska pollock (30+ and 35+). In Poland, meanwhile, cod prices are declining.

In the surimi market, the appreciation of the euro versus the US dollar over recent days has pushed prices down somewhat,



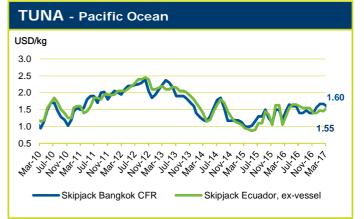
a consequence of the fact that most of the raw material for surimi production in Europe comes from Alaskan fisheries.

### **TUNA - BILLFISHES**

Tuna prices have increased despite good catches in the Eastern Pacific. The only exception is the Bangkok market, were skipjack prices have fallen. As Bangkok is the trend setter

worldwide, it is likely that skipjack prices will soon follow in other markets.

Fishing in the Eastern Pacific has been good, boosted by plentiful rain, and local canneries continue to report healthy raw material inventories. Tuna prices have risen in Ecuador, narrowing the price differential with the Bangkok market. Spanish canneries are buying pre-cooked loins in Ecuador, taking advantage of the lower price there



compared with Thailand as well as the zero-duty regime favouring the Ecuadorian product.

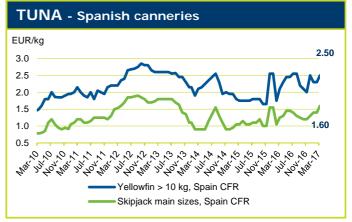


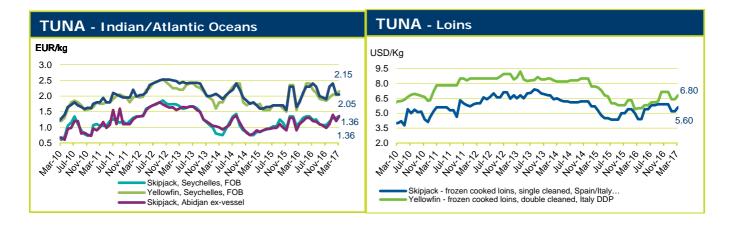
Tuna fishing in the Western and Central Pacific remains slow. However, raw material inventories at Thai canneries remain at healthy levels and some canneries are complaining of slow finished goods sales. As a result, skipjack prices have dropped.

Fishing in the Indian Ocean is ongoing at a moderate rate and raw material inventories at local canneries are reported to be healthy. Skipjack and yellowfin prices are on the rise.

The FAD closure in the Atlantic Ocean ended on 28 February but fishing continues to be poor. Some local canneries are reported to be low on raw material and may have to cease operations until fishing improves.

As a result of the poor fishing, skipjack prices have increased while the market price for cooked, double cleaned yellowfin loins has also risen as the zero-duty quota for Thailand, Indonesia and the Philippines has been used up.





### **SMALL PELAGICS**

Pacific herring is widely available on the Far East and Moscow market, and prices are falling. Baltic herring prices are decreasing in Poland also as demand is still weak, but they are expected to pick up as Easter approaches. Sprat prices in Poland are already moving up on the back of good demand.



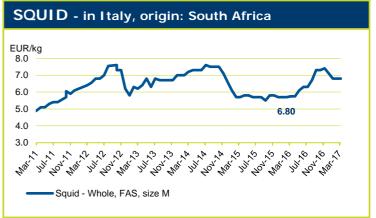
#### CEPHALOPODS

Illex catches in the Southwestern Atlantic, the main product on the European market, are reportedly good this year after a very disappointing season last year. With the expectation of more squid on the market, prices are expected to fall soon.

EUROPEAN

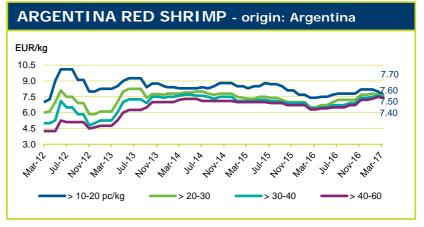
PRICE REPORT

Catches in the South African squid fishery have dropped sharply, and with the 3month closed season starting at the end of March, prices have firmed. The size mix has returned to a more normal pattern, with a lower proportion of small squid in the landings. The local Rand currency has appreciated substantially over the last year or so, but is now showing some weakness. Current stocks have been largely committed and there is no stock overhang to encourage price cuts.



#### CRUSTACEANS

The market for Argentine **shrimp** is unbalanced at present as lower catches in Argentina are leading to price hikes, even though prices have been declining in Spain since the New Year due to continuing oversupply, particularly for the larger 10-20 size. However, the return of buying interest in anticipation of Holy Week sales, combined with lower stocks at origin, should soon create the



market conditions necessary for substantial price increases.



The Shrimp Club of Indonesia has reported 2016 shrimp production of some 265 000 tonnes, a decrease compared with 2015. In the opening months of 2017, raw material supply from Indonesia continues to drop due to various diseases (primarily white feces syndrome, white spot syndrome and infectious mionecrosis) and bad weather. As a result, price are increasing day by day.

The European **lobster** season is now over, as is the Canadian season. The first volumes of the new production will reach the market in May. The **crab** season has also come to an end.

### BIVALVES

The bouchot mussel season has now come to an end, and as usual Irish, Spanish and Dutch mussels have taken over the French market. The Wadden Sea of the Netherlands has had a good production season this year, to the benefit of Dutch packers.

The oyster market has been boosted by the French Salon d'Agriculture which took place in late February and early March. A product testing competition, "Concours Général Agricole", awards gold, silver and bronze winners which helps raise the public profile of the prize-winning oysters.

### SALMON

After a year of record prices, record export revenues and bumper earnings for aquaculture companies, 2017 has started with a stea dy decline in export prices for farmed Atlantic

salmon. The underlying cause of the drop is a combination of greater availability of fish, particularly larger sizes, and the seasonal reduction in demand that is typically seen at this time of year. Increasing biomasses at farms and a high average weight of fish forced harvesting earlier in 2017, but the continuing absence of the major early year importer, Russia, means there has been insufficient buyer interest to support prices at the levels attained during the year-end rush.







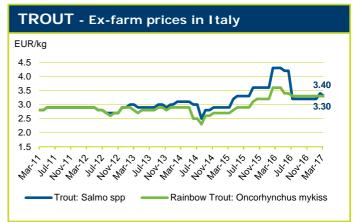
The NASDAQ salmon index in week 9 of 2017 was at NOK 58.44/kg, a 12 week decline of 16% and just below the same week in 2016. The average export price for February as a whole was still higher this year, however, and recent figures from the Norwegian Seafood Council (NSC) put the total value of Norwegian salmon exports in February at NOK 5 billion, 16% more than last year, with flat volumes. UK export prices have also fallen significantly in recent weeks, having resisted the downward pressure for a little longer than their Norwegian counterparts.

Industry analysts expect Norwegian production volumes to return to slow growth in 2017, with Nordea markets predicting total harvest volumes of 1.17 million tonnes (whole fish equivalent) for the year. Together with the expected increase in supply from other sources, this represents one of a number of potential sources of downward pressure on Norwegian prices. Others include a strengthening Norwegian krone and a delayed consumer reaction to more expensive product as processors pass on raw material costs previously shielded by contracts. The forward price markets at FishPool are reflecting these possibilities and have softened their expectations of 2017 prices somewhat, particularly towards the end of the year, although there are still no sustained dips expected below the NOK 60 level.

#### TROUT

The Norwegian trout farming sector has successfully developed a diverse range of markets in Europe, Asia and North America in response to the Russian trade embargo and has

consequently seen demand grow rapidly to the point where biomasses at farms have now been significantly depleted. As a result, export volumes in the first two months of 2017 have fallen substantially below last year, and prices are sky high, reaching almost NOK 75/kg average unit value in February for all products, 63% higher than 2016. Belarus, Japan, Poland, USA, Thailand and Ukraine are now all buying large and increasing volumes of Norwegian



trout and the outlook for the sector is dependent only on the availability of fish to supply the booming demand.



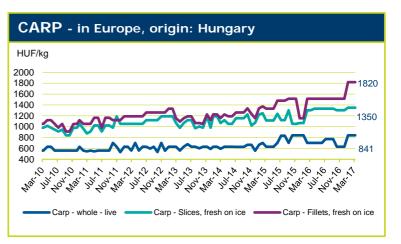
### **FRESHWATER FISH**

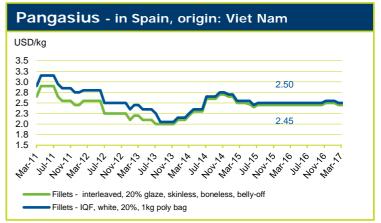
Carp is in sufficient supply on the Hungarian market, but demand remains weak. In an attempt to move the carp supply, supermarkets have launched new sales campaigns.

The supply of tilapia from China to the world market depends on the country's winter climate. Last year, the cold winter led to heavy mortalities in the tilapia ponds, but this year the weather has been milder and there is now a

good stock of product and stable market prices.

The negative media coverage of pangasius in Spain led Carrefour Spain to decide to stop stocking pangasius in late January and to discontinue sales of this particular species in both its fresh seafood (fish counter and self-service) and frozen foods sections. This decision affects both its own-brand products and those of national brands. The same measure was adopted in France, Belgium and Italy. Obviously, demand in Europe





for this species is now very weak. Viet Nam is also increasing its sales prices, which is likely to lead to a further shrinking of its market share in Europe.

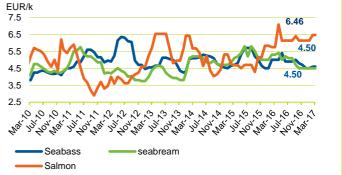
Market conditions for Nile perch in the European market have remained the same for the past year: very good demand, limited catches and very high prices. Sales of fresh product have by now almost completely replaced those of frozen.



### **SEABASS - SEABREAM - MEAGRE**

This time of year is a low period for the European bass and bream market as both species are traditionally summer food items. For Greek fish sold on the Italian market, the only change this month is a minor increase in the price of bass while bream prices have remained stable. Full year trade statistics are now available for both the major producing countries, Greece and Turkey, and the published figures confirm the trends reported by market participants





during 2016. Specifically, while bass supply saw only moderate increases, bream supply was boosted by a 44% year-on-year increase in export volumes out of Turkey, which saw prices drop across all European markets. This increase was largely unexpected by the sector, as the levels of juvenile stocking in Turkey were not widely known, and there is now widespread concern that the much-needed boost in bream prices over the last two years may have been only temporary. Bass prices have not been affected to the same extent so far, but the forecasted production growth in Greece, Spain and Turkey is likely to have an impact over the next couple of years. To prevent a return to the unsustainably low prices that previously crippled the Greek industry, the farmed bass and bream sector as a whole will need to focus on achieving efficiency gains at farm level, expanding the value-added product range and developing new markets to supplement core European demand.



Fish Species	Product Form	Grading	Pric	e per k	g	Reference	Origin
Trade Name			As stated	EUR	USD	& Area	
GROUNDFISH							March 201 <sup>°</sup>
Cod/Cabillaud, Morue/	Fresh gutted			1.25	1.33 -	Poland FOB	Baltic Sea
Bacalao	IQF portion, single frozen	100-150 g/pc		7.80	8.29	Italy CIF	Iceland
Gadus morhua	Fresh - fillet	50-100 g/pc		4.00	4.25	CPT	Denmark
		100-200		6.06	6.44 -		
		200-400		5.84	6.21 +		
	Fresh - Whole	1-2 kg/pc		5.84	6.21 -	1	
		2-4		5.69	6.05 -		
	Fillet - wet salted - 1st quality produced from fresh raw material	700-1000 g/pc		9.30	9.89 +	Italy DDP	Iceland
	Portion single frozen, 10% glaze	100-150 g/pc		7.90	8.40 +	CIF	
	Stockfish	700 g/pc			24.45 =	DDP	Norway
Gadus macrocephalus	Fillet - wet salted - 1st quality	400-700 g/pc		8.40	8.93 =	Italy CIP	Denmark
Cadao mao coopitatao	produced from frozen raw material			0.40	0.00 -		Soundary
Hake/Merlu/Merluza	Minced block			1.71	1.82 +	Namibia FOB	Namibia
Merluccius capensis						for Spanish market	
	IQF portion, trapeze	90-110 g/pc		6.40	6.80 +	Italy CIF	-
	IQF	100-200 g/pc		6.20	6.59	Europe DDP	South Africa
Merluccius merluccius	Fresh - whole	100-200 g/pc		3.80	4.04 =	Italy CPT	Croazia
	Fresh - gutted	200-300		5.24	5.57 -		
		300-400		6.30	6.70 +		
Merluccius productus	Fillet, PBO			2.77	2.95 =	Spain EXW	USA
	Minced block			1.86	1.98 =		
Alaska pollack/Lieu	Fillet, PBO	1		3.04	3.23	Netherlands EXW	
de l'Alaska/Colín	Minced block			2.99	3.18		
de Alaska	Fillet, IQF	2-6 oz		2.48	2.64	Europe CFR	China
Theragra chalcogramma	Fillet, baby food quality					DDP	USA
	H&G					Russian Fed.	Russian Fed.
		>25		1.10	1.17	wholesale Vladivostok	
		>30		1.06	1.13		
		>25		1.28	1.28	wholesale Moscow	
Surimi (Alaska pollack)	Stick - Paprika	250 g/pc		2.57	2.73 =	France CFR	Spain
Hoki	H&G	100-300 g/pc		1.63	1.73	Spain FOB	
Macruronus magellanicus		300-500		1.63	1.73		
		500-900		1.63	1.73		
Saithe/Lieu noir/	Fillet - interleaved	200-400 g/pc	no	quotation		Europe CIF	Faroe Islands
Carbonero (Pollock, Coley)							
Pollachius virens	Fillet - skinless, PBI, interleaved	16-32 oz/pc		4.60	4.89 =	Spain DDP	Iceland
Haddock/Eglefin/Eglofino	H&G	< 0.8 kg/pc	NOK 18.00	1.97	2.09 -	Sweden FCA	Norway
Melanogrammus	Fresh	1-1.5 kg/pc		5.20	5.53	Spain CIF	]
aeglefinus		> 1.5		5.50	5.85		
		> 2		5.65	6.01		
Ling/Lingue franche/	Fillet - wet salted	1-1.5 kg/pc		5.10	5.42 =	Italy DDP	Faeroe Islands
Maruca	Produced from fresh raw material						
Molva molva	1st quality		1				



Fish Species	Product Form	Grading	Pric	e per k	g	Reference	Origin
Trade Name			As stated	EUR	USD	& Area	
GROUNDFISH (cont.)							March 2017
				<sup>-</sup>		k L ODT	
Monkfish/Baudroie/	Fresh - Tail	< 0.3 kg/pc 0.3-0.5		8.00 9.20	8.51 + 9.78 +	Italy CPT	UK
<b>Rape</b> <i>Lophiu</i> s spp.		0.5-1			9.78 + 10.28 +		
		1-2			10.62 +		
		> 2			12.65 -		
	Fresh - whole	0.5-1 kg/pc		4.61	4.90 -	FCA	France
		1-2		5.43	5.77		
	Tails, skinless	100-250 g/pc		5.75	6.11	Spain DDP	Namibia
	Frozen at land	250-500 500-1000		6.75	7.18		
	100% net weight	> 1000		8.00 8.75	8.51 9.30		
John Dory/	Frozen skin-on	60-100 g/pc		8.84	9.30 9.40	Germany CFR	China
Sainte Pierre	PBO, chemical free, 100% net	100-150		0.94	1.00		
Pez de San Pedro	weight, IQF,Bulk, frozen weight	150-200		9.88			
Zeus faber	+count	200-300		10.35	11.00		
	Fresh - gutted	600-800 g/pc			11.70	Italy CPT	Senegal
		800-1000		9.18	9.76 +		
O	Fresh	1000-2000 500/700 g/pc		8.99 8.80	9.56 - 9.36 +	FCA	Morocco
Sand steenbras/□	116511	700/1000 g/pc		8.80	9.36 + 9.36 -	FCA	WOTOCCO
Marbré/ Herrera Lithognathus mormyrus		Mixed		8.80	9.36 -		
Enroghannas mormyras		400-600		9.80			France
		700-1000		9.60			. rance
		200-300 g/pc		6.80	7.23 -		Spain
		300-500		7.35	7.81 -		
	Mediterranean	200-300		6.50	6.91 -		
		300-500		9.50	10.10 -	CPT	
FLATFISH							March 2017
Turbot/Rodaballo	Fresh - whole	0.5-1 kg/pc		8.60	9.14	Spain CIF	Spain
Psetta maxima	cultured	1-2		9.20		••••••	opani
		2-3		10.80	11.48		
		3-4		14.65	15.58		
	Fresh - whole	< 0.5 kg/pc		9.10	9.68		Netherlands
	wild	0.4-0.6		3.90			
		0.5-0.8			16.99		
		0.5-1 0.8-1			13.18 +		
		1-2			11.38 - 15.63 +		
		2-3			21.96 +		
		3-4			29.88 +		
		4-6			32.53 +		
	Fresh - whole	0.4-0-6 kg/pc		6.50	6.91	Italy CPT	Spain/Portugal
		0.8-1		7.70			
		1-1.5		7.65			
		1.5-2		8.73			
		2-2.5 3-4			10.38 = 14.57 -		
		3-4 0.5-1		7.45	7.92		
		0.7-1		7.43			
		1-2			10.69		
		2-3			14.83		
		> 4		21.55	22.91		
	Fresh - whole	1-2 kg/pc			11.24		Netherlands
	wild	2-3		16.16	17.18		



Fish Species	Product Form	Grading	Price	per k	g	Reference	Origin
Trade Name			As stated E	EUR	USD	& Area	
FLATFISH (cont.)							March 2017
	Freeh whole	170 5/20		0.50	10.80	Spain CIF	
Sole/Sole/	Fresh - whole wild	< 170 g/pc 170-220		9.50 12.20		Spain CIP	Netherlands
Lenguado Solea vulgaris	wiid	200-300			12.97		
Solea vulgans		200-300		17.45			
		300-400		14.95			
		400-500			17.65 +		
		500-600			18.23 +		
	Fresh - whole	200-300 g/pc		17.70			France
	wild	300-400		19.70	20.95		
		No. 3		9.11	9.69 -	Italy CPT	
		No. 4		8.34	8.87 -		
		No. 5		6.95	7.39 -		
	Fresh - whole	No. 2		13.38	14.23 -		Netherlands
		No. 3			12.48 -		
		No. 4			10.21 -		
	Fresh - gutted	No. 2			14.78 -		
		No. 3			11.95 -		
		No. 4			10.09 -		
		No. 5			10.44 +		
	Fresh - whole	No. 2		14.91		CIF	
		No. 3		14.15			
	Freeh whole	No. 4			10.55 4.41 +	Spain OIE	4
European plaice/ Plie d'Europe/	Fresh - whole	300-400 g/pc 400-600		4.15 4.40	4.41 +	Spain CIF	
Solla europea		> 600		4.40 5.85	4.08 + 6.22 +		
Pleuronectes platessa	IQF, white skin-on, 25% glaze	No. 2		3.40	3.61 -	Netherlands FOB	-
r leuronecies plaiessa	IQF skin-off, 25% glaze	110. 2		3.80	4.04 -	for Italian market	
European Flounder/	Fresh - fillets skin-on	Large		3.75	3.99	Italy CPT	4
Flet d'Europe/	skinless	Large		5.75	6.11	····· <b>,</b> ····	
Platija europea	whole			2.19	2.33		
Platichthys flesus				1.97	2.09 -	FCA	
Greenland Halibut/	Fillet - skinoff, boneless,		No quo	tations		Denmark FOB	Greenland
Reinhardtius	blockfrozen						
hippoglossoides							
TUNAS/BILLFISHES							March 2017
Tuna/Thon/Atún	Skipjack - whole	main size		1.51	1.60 -	Bangkok CFR	Western/Central
Thunnus spp.	omplaat whole	1110111 3120		1.01	1.00	Dungkok of K	Pacific Ocean
mannao opp.						<b>_</b> .	
	Skipjack - whole			1.46	1.55 +	Ecuador	Eastern Tropical
	Yellowfin - whole			2.21	2.35 +	ex-vessel	Pacific Ocean
	Skipjack - whole	main size		1.36	1.45 +	Seychelles	Indian Ocean
	Yellowfin - whole	_		2.15	2.29 +	FOB	
	Skipjack - whole	101		1.36	1.45 +	Abidjan	Atlantic Ocean
	Yellowfin - whole	> 10 kg		2.05	2.18 -	ex-vessel	
	Skipjack - whole Yellowfin - whole	1.8-3.4 kg/pc		1.60	1.70 +	Spanish	Various origins
	Yellowin - whole	> 10 kg		2.50	2.66 +	Canneries CFR	
	Skipjack - cooked & cleaned	double cleaned		5.27	5.60 +	Italy DDP	Solomon Islands
	loins - vacuum packed						
	Yellowfin - cooked & cleaned	double cleaned		6.40	6.80 +		Kenya/Mauri-
	loins - vacuum packed						tius/Solomon Is.
	Skipjack	> 1.8 kg/pc		1.32	1.40 =	Tunisia CFR	Ghana
	Skipjack - pre-cooked loins			5.36	5.70 =	Europe CFR	Ecuador
	Yellowfin - pre-cooked loins	double cleaned		5.46	5.80 -		
		single cleaned		5.64	6.00 -		4
	Skipjack - whole			1.22	1.30		4
	Skipjack - whole	1.9-3.4 kg/pc		0.94	1.00	Ecuador FOB	
		3.5-5		1.03	1.10		
	Yellowfin - pre-cooked loins	double cleaned		4.80	5.10		
				/	F		
	Skipjack - pre-cooked loins	single cleaned		4.70 4.04	5.00 4.30		



Fish Onasias	Dreduct Form	<b>C</b> reding	Price per ka	Reference	Origin
Fish Species	Product Form	Grading	Price per kg		Origin
Trade Name			As stated EUR USD	& Area	
TUNAS/BILLFISHES (	cont.)				March 2017
Swordfish/Espadon/	Frozen at sea, DWT	30-50 kg/pc	<b>6.20</b> 6.59	Spain FOT	Spain
Pez espada	100% net weight	50-70	<b>6.10</b> 6.49		
Xiphias gladius	Fresh - gutted	< 12 kg/pc 13-18	<b>11.85</b> 12.60	Italy FCA	
	Whole Mediterranean	13-18	<b>11.00</b> 11.70 <b>11.00</b> 11.70		
		26-35	<b>11.00</b> 11.70		
	Whole Atlantic	19-25	<b>11.40</b> 12.12		
		26-35	<b>11.40</b> 12.12		
		36-50 > 50	<b>9.71</b> 10.32		
		> 50	<b>9.23</b> 9.81		
SMALL PELAGICS					March 2017
Mackerel/Maquereau/	Fresh - whole	4-6 pc/kg	<b>2.73</b> 2.90	Italy CPT	France
Caballa	Fresh - Fillets		<b>5.40</b> 5.74		
Scomber scombrus	butterfly cut		<b>5.31</b> 5.65		
	Whole	200-400 g/pc	No quotations	Netherlands/Poland	UK
	H&G	300-500 > 200 g/pc	na	FOB for Eastern Europe	Greenl./Faroe. I
	Whole	> 200 g/pc 3-4 pc/kg	na <b>1.05</b> 1.12	Spain FOB	Spain
Horse Mackerel/	Whole	> 24 cm/pc	<b>1.23</b> 1.31	Morocco FOB for	Morocco
Chincard/ Jurel				European market	
Trachurus spp					
Herring/Hareng/Arenque	Fresh - fillet		<b>2.62</b> 2.79	Italy CPT	Denmark
Clupeidae	Fresh - whole	250-300 g/pc	<b>1.09</b> 1.16	Russian Fed.	Russian Fed.
		> 350	<b>1.52</b> 1.62	wholesale Moscow	4
		> 25	<b>0.75</b> 0.80	Russian Fed.	
		> 300 > 250	<b>0.84</b> 0.89 <b>0.91</b> 0.97	wholesale Vladivostok	
		70-100 g/pc	0.32 0.34	Poland FOB	Baltic
Sprat/Sprat/Espadín			0.22 <b>0.23</b>		
Sprattus sprattus					
Sardine/Sardine/ Sardina	Fresh - whole		<b>0.94</b> 1.00	Italy CPT	Croatia
Sardina pilchardus			<b>1.00</b> 1.06	_	Italy
	Fresh - fillet		<b>4.58</b> 4.87 <b>4.00</b> 4.25		France UK
			4.00 4.25		
CEPHALOPODS				-	March 2017
Squid/Encornet/Calamar	Whole	S (< 18 cm)	<b>6.30</b> 6.70	-	South Africa
Loligo spp.		M (18-25)	<b>6.80</b> 7.23		
		L (25-30) XL (>30)	<b>7.20</b> 7.66 <b>7.20</b> 7.66		
	Frozen	11-14 cm	3.10 <b>3.30</b>		USA
	whole, block frozen	< 5	6.87 <b>7.30</b>		India
		6-15	6.02 <b>6.40</b>		
		10-40	4.28 <b>4.55</b>		
Loligo gayi	Whole	> 40 18-22 cm	3.72 <b>3.95</b> <b>3.00</b> 3.19	- Spain FCA	Falkland/
Longo gayı		15-18	<b>4.95</b> 5.26		Malvinas Isl.
		12-16	<b>5.72</b> 6.08		
Loligo vulgaris	Fresh - whole	100-300 g/pc	<b>10.20</b> 10.84	Italy FCA	Morocco
		300-400	<b>11.50</b> 12.23		
		400-600 600-1000	<b>12.25</b> 13.02 <b>13.50</b> 14.35	·	
	Whole	2 small	<b>5.20</b> 5.53	Mauritania FOB	Mauritania
		3 small	<b>4.50</b> 4.78	for European market	
			<b>4.00</b> 4.25		
		4 small small	<b>4.00</b> 4.25 <b>5.70</b> 6.06		
		medium	<b>6.00</b> 6.38		
		large	<b>6.10</b> 6.49		
Loligo duvacelli	Whole cleaned,	< 5	3.95 <b>4.20</b>	Germany CFR	India
		< 10	5.27 <b>5.60</b>		
		11-20 21-40	4.99 <b>5.30</b> 4.04 <b>4.30</b>		
	1	21-40	4.04 <b>4.30</b>		



Fish Species	Product Form	Grading	Pric	e per k	q	Reference	Origin
Trade Name		Grading	As stated	EUR	USD	& Area	l ongin
			As stated	EUK	030	& Alea	
CEPHALOPODS (cor	nt.)						March 2017
Squid/Encornet/Calamar		< 3		4.37	4.65	Germany CFR	China
Loligo chinensis		3-6		3.57	3.80		
		6-10		3.10	3.30		
		10-15		2.73	2.90		
Desidieus sisse	Raw fillet	15-20		2.35 0.93	2.50 0.99		Chile
Dosidicus gigas	Rawfillet	2-4 kg/pc		1.60	1.70	Europe CFR	Peru
	Raw tentacle	1-2, 2-3 kg/pc		0.93	0.99		Chile
		< 1, 1-2		1.51	1.60		Peru
		> 2		1.55	1.65		
	Raw wings			0.56	0.60		Chile
	whole without cartilage			1.18	1.25		Peru
	Necks			0.61	0.65		Chile
	open with cartilage			1.51	1.60		Peru
	Darum membraneless			5.64	6.00		
	Boiled wings - skin-on	_		2.16	2.30	N. 1. ODT	-
	Squid rings - thawed			2.38	2.53 +	Italy CPT	
	Squid stripes - thawed Tentacles	_		2.41 2.36	2.56 - 2.51 -		
Octopus/Poulpe/Pulpo	Whole - FAS	T1		12.40		Morocco FOB,	Morocco
Octopus vulgaris		T2			12.12 =	for Spanish market	MOIOCCO
Octopus vulgaris		T3			11.06 =		
		T4		9.40	9.99 =		
		Т5		8.40	8.93 =		
	Sushi slice	7 g/pc		14.30		Europe CFR	Indonesia
	100% net weight	9 g		14.30	15.20 +		
	boiled cut			8.89	9.45 +		
	100% net weight						
	Flower type	1-2 kg/pc		5.55	5.90 +		
	90% net weight	>2		6.26	6.65 +		
	Frozen in land, pots and	T3		9.88		Mauritania FOB	Mauritania
	glaciers, 1° and 2°	T4		8.94			
		T5 T6		8.37 6.70	8.90 = 7.13 +		
		T7		6.40	6.80 -		
		Т8		5.88	6.25 -		
	FAS	T3		9.69			
		T4		8.75	9.30 +		
		T5		8.18			
		Т6		6.51	6.93 +		
		Τ7		6.22	6.61 +		
		Т8		5.72	6.09 +		
Eledone moschata	Fresh			3.79	4.18 +	Italy CPT	Croazia
				3.20	3.53	FCA	Francia
		autra	-	2.90	3.20 =	ODT	Spagna
		extra small		7.11	11.73 + 7.84 +	CPT	Croazia
		medium		4.09	7.84 + 4.51 +		
		80-120 g/pc		5.15	5.68 =		Tunisia
		50-80		5.35	5.90 =		- driidid
		< 50		5.50	6.07 =		
Cuttlefish/Seiche/	Whole, cleaned, IQF	< 10 pc/kg		3.95	4.20	Germany CFR	India
Sepia	20% glaze	11-20		3.95	4.20		
Sepia spp.	Fresh - whole	300-500 g/pc	İ	4.20	4.47	Italy FCA	France/UK
		500-1000		5.17	5.50 +	CPT	
	IQF, 10% glaze	100-200 g/pc		5.00	5.32	FOB	Morocco
		200-300		5.20	5.53		
		300-400		5.20	5.53		
		400-600		5.20	5.53		
		600-800		5.20	5.53		
	Frozen, whole block frozen			5.41	5.75 *	Europe	India
			1	7.61	8.09 *		



Fish Species	Product Form	Grading	Pric	e per k	g	Reference	Origin
Trade Name			As stated	EUR	USD	& Area	
CRUSTACEANS							March 201
							1
Whiteleg shrimp/	PD, chemical treatment	31-40 pc/lb			11.60 +	Europe CFR	Indonesia
Crevette pattes	100% net weight	41-50			10.60 +		
olanches/Camarón	treated with non-phosphate	51-60			10.20 +		
oatiblanco		61-70		9.41			
Penaeus vannamei		71-90		9.12	9.70 +		
		91-120		8.94	9.50 +		
	Head-on, shell-on	20-30 pc/kg		8.14	8.65		Central
		30-40		6.63	7.05		America
		40-50		5.83	6.20		
		50-60		4.68	4.98		
		60-70		5.46	5.80		
		70-80		5.27	5.60		
		80-100		4.70	5.00		
		100-120		3.95	4.20		
		120-140		3.95	4.20		
	Tails	21-25 pc/lb		11.61	12.35		
	i alis	26-30		9.85			
		31-35		8.92	9.48		
		36-40		8.50	9.04		
		41-50		8.13	8.64		
		51-60		7.78	8.27		
		61-70		6.43	6.83		
		71-90		5.91	6.28		
		91-110		4.77	5.07		
	Head-on, Shell-on	30-40 pc/kg		8.23	8.75	South/Central	
		40-50		6.68	7.10	America FOB	
		50-60		5.97	6.35	for European main	
		60-70		5.74	6.10	ports	
		70-80		5.50	5.85	F	
		80-100		5.36	5.70		
		> 100		4.61	4.90		
Green tiger prawn/	Headless, shell-on, block	41-50 pc/kg		7.15	7.60	Europe CFR	Belgium
- ·		51-60				Luiope on K	Deigium
Crevette tigrée verte/	100% net weight, net count			6.49	6.90		
angostino tigre verde		61-50		6.11	6.50		
enaeus semisulcatus		71-90		5.74	6.10		
		91-120		5.36	5.70		
		100-200		4.89	5.20		
		200-300		4.61	4.90		
		300-500		4.23	4.50		
etapenaeus shrimps/	Untreated, net weight, net count	100-200 pc/kg		6.30	6.70		India
revettes Metapenaeus		200-300		5.41	5.75		
amarones		300-500		4.66	4.95		
letapenaeus							
letapenaeus spp							
rgentine red shrimp/	Head-on, shell-on	10-20 pc/kg		7.70	8.19 -	Spain EXW	Argentina
	Tiead-on, Sheir-on	20-30		7.60			Argentina
alicoque rouge/		30-40					
'Argentine/Camarón				7.50			
ingostín argentino		40-60		7.40	7.87 -		
leoticus muelleri							
lack tiger/Crevette	Headless	8-12 pc/lb			16.55	Europe/	Bangladesh
grée/Camarón tigre	20% glaze, IQF	13-15			14.50	Russian Fed.	
enaeus monodon		16-20		10.68	11.35		
		21-25		6.49	6.90		
		26-30		5.93	6.30		
	Headless, shell-on, block	13-15 pc/kg		11.48	12.20	Europe CFR	Belgium
	frozen	16-20		11.48	8.40	-	Ŭ
		21-30		7.90	7.10		
		26-30		6.68	7.50		
		31-40		7.05	7.10		
					16.00		India
	HOSO, net weight, net count	10-20 pc/kg					



Fish Species	Product Form	Grading	Pric	e per k	(q	Reference	Origin
Trade Name		Grading	As stated	EUR	USD	& Area	- Chighi
			Abolated	LOK	030	& Alea	
CRUSTACEANS (cont	.)						March 2017
Deep-water rose shrimp/ Crevette rose du large/ Gamba de altura/ Parapenaeus longirostris	Fresh - Peeled tail	Mixed		10.33	11.74 -	Italy CPT	Italy
Common shrimp/	Fresh, shell-on			44.70	47.53	Spain CIF	Netherlands
Crevette grise/Quisquilla							
Crangon crangon	Head-on, shell-on			11.70	12.44		
Norway lobster/ Langoustine/Cigala Nephrops norvegicus	Fresh - Whole 4X1.5 kg	3-5 pc/kg 4-7 6-9 8-12 11-15 16-20 20-30		24.50 19.35 21.30 18.00 14.70	30.27 26.06 20.59 22.66 + 19.14 + 15.63 +	DDP	
		31-40 41-50		11.40 8.52	12.12 - 9.06		
	Tails Whole	40-60 00 pc/kg		14.45	14.19 15.36 =	Spain CIF	Scotland
		0 1 2 3 4 5		11.45	13.88 = 12.17 = 10.69 = 9.09 = 7.60 = 7.18 = 00000000000000000000000000000000000		
	Fresh - whole	5-9 pc/kg 11-15 16-20 20-30 31-40 41-50		21.00 18.90 15.45 13.00			Netherlands
	Fresh - whole, head	8-10 pc/kg 11-15 16-20 21-30 41-50		16.70 14.78 10.00	17.76 15.71 - 10.63 - 10.75 -	Italy CPT FCA	Denmark/ UK
European lobster/ Homard européen/	Live - bulk	400-600 g/pc 600-800			36.15 36.15	France delivered to French vivier	Ireland
Bogavante Homarus gammarus	Fresh - whole	Large		26.85	28.55 22.22	Italy CPT	UK
American lobster/ Homard américain/ Bogavante americano	Live hard shell Live hard shell Live soft shell			17.29 16.47	18.38 17.51 13.09		Canada USA
Homarus americanus	Popsicle	< 450 g/pc (canner size) > 450 (market size)	CAN 25.00 CAN 26.00	19.29	18.13 18.13	Canada FOB for European mkt	Canada
	Whole <b>cooked</b> netted lobster	canners market	CAN 24.00 CAN 25.00		16.74 17.44		
Edible crab/Tourteau/ Buey de mar Cancer pagurus	Live	T2 13-16 cm		4.82		France Auction	France
Spinous spider crab/	Fresh - female			5.30	5.64	Italy CPT	UK
Araignée européenne/ Centolla europea/ Maja squinado	male female male			4.50 3.33 3.33	3.54 -		France
	Fresh-female male	small small		2.60 2.30	2.76 - 2.45 -		



Fish Species	Product Form	Grading	Price	eperk	g	Reference	Origin
Trade Name			As stated	• EUR	USD	& Area	
BIVALVES		· ·	1			1	March 2017
Oyster/Huître/Ostra Crassostrea gigas	Live	No. 3		4.40	4.68 =	France prod. Price/ average export price	Ireland/France
Crassostrea gigas		60-100 g/pc		16.88	17.95 =	Spain CIF	Netherlands
		01					Italy
Ostrea edulis		95-110 g/pc			17.28 =		Netherlands
Mussel/Moule/Mejillón	Live - Bottom mussel	>130		14.62 2.10	15.54 = 2.23 =	France wholesale	France
Mytilus edulis	Live - Boltom musser			1.80	1.91 =		Netherlands
Mytilus galloprovincialis	Live - Rope	60-80 pc/kg		2.00	2.13 =		Spain
	Fresh	20-25 pc/kg	no q	uotation		Spanish market	
		25-30 30-40				EXW	
		40-70					
				1.25	1.33	Italy CFA	
	Freeh whole	-		1.20	1.28		Italy
	Fresh - whole			1.15 1.25	1.22 1.33	Italy FCA CPT	
				1.25	1.33 +	FCA	Spain
				1.30	1.38 -	CPT	
		shell on		2.15	2.29 -	FCA	
Mytilus chilensis	IQF - shell-off, 7% glaze	200-300 pc/kg		1.86 3.20	1.98 - 3.40 -	CPT CIF	Chile
	Cooked mussel meat IQF	100-200 pc/kg		3.15	3.35	France CIF	
		200-300		2.82	3.00		
		300-500		2.54	2.70		
	Cooked mussel whole shell, IQF IQF mussel meat	80-100 pc/kg		2.07	2.20 2.93	Europe CFR	
	whole, vacuum Packed with			3.00	3.19		
	Vacuum Packed without Sauces			2.19	2.33		
D 1 11/0 / /	IQF Half Shell Mussels			3.72	3.96		
Razor shell/Couteau/ Navajas - Solenidae	Fresh	S M		7.80 8.90	8.29 = 9.46 +	Spain CIF	Ireland
		L			10.90 =		
	Live	10-12 cm/pc		3.80	4.04 =		Netherlands
SALMON							March 2017
Atlantic salmon/	Fresh - gutted, head-on	2-3 kg/pc		5.50	5.85	France CIF	Scotland
Saumon de l'Atlantique/	Superior quality	3-4		7.40	7.87		
Salmón del Atlántico		4-5		7.30	7.76		
Salmo salar		5-6		7.30	7.76		
		> 6		7.40	7.87		
	<b>Fresh</b> - gutted, head-on Superior quality	2-3 kg/pc 3-4		4.80 6.30	5.10 6.70		Norway
		3-4 4-5		6.54	6.95		
		5-6		6.54	6.95		
		> 6		6.50	6.91		4
	Fresh - gutted, head-on	1-2 kg/pc 2-3	NOK <b>49.60</b> NOK <b>55.01</b>	5.42 6.01	5.76 - 6.39 -	Norway FOB	
		2-3 3-4	NOK 55.01 NOK 58.60	6.40	6.80 -		
		4-5	NOK 59.40	6.49	6.90 -		
		5-6	NOK 59.30	6.48	6.88 -		
		6-7	NOK 57.79	6.32	6.71 -		
		7-8 8-9	NOK 57.28 NOK 57.02	6.26 6.23	6.65 - 6.62 -		
		> 9	NOK 55.23	6.04			
						-	



Fish Species	Product Form	Grading	Pric	e per kg	Reference	Origin
Trade Name		<b>U</b>	As stated	EUR USD	& Area	
SALMON (cont.)						March 2017
Atlantic salmon/	Freeh	2.4 kg/pa		<b>6.90</b> 7.34	Spain CFR	Norway
	Fresh	3-4 kg/pc				Norway
Saumon de l'Atlantique/	gutted, head-on	4-5 kg/pc		<b>7.85</b> 8.35	Tunisia CFR	
Salmón del Atlántico		5-6		<b>7.85</b> 8.35		
Salmo salar	Fresh - salmon cubes 8x8x8			<b>9.73</b> 10.35	Europe CFR	
	IQF - salmon slices			<b>9.73</b> 10.35		_
	Fresh - Whole - Superior	2-3 kg/pc		<b>3.52</b> 3.74	Italy FCA	
		3-4 4-5		<b>4.44</b> 4.72		
		4-5 5-6		<ul><li>4.62 4.91</li><li>4.69 4.99</li></ul>		
		5-6 6-7		<b>4.69</b> 4.99 <b>4.77</b> 5.07		
		7-8		<b>4.77</b> 5.07 <b>5.05</b> 5.37		
		8-9		na 5.05		
		9-10				
		9-10 3-4		na 5.32 5.66	CIF	1
		3-4 4-5		<b>5.45</b> 5.79		1
		5-6		<b>5.35</b> 5.69		
	IQF portion	100-150 g/pc		9.70 10.31	-	Denmark
	Head-on, gutted, grade 1	6-7 kg/pc		<b>5.08</b> 5.40	Denmark DDP	Chile
	Fillet, interleaved	1-2 lb/pc		<b>4.87</b> 5.18		0
		2-4		<b>4.17</b> 4.43		
	Fillet, VAC	1-2 lb/pc		<b>6.10</b> 6.49	-	
		3-4		<b>6.15</b> 6.54		
	Fillet, IQF	2-3 lb/pc		<b>6.15</b> 6.54		
		4-5		<b>6.88</b> 7.32		
	Bits and pieces			7.15 <b>7.60</b>	Europe CIF	
	scapped meat			5.17 <b>5.50</b>		
TROUT		-	-			March 2017
Trout/Truite/Trucha	Whole, gutted, fresh on ice	0.25-0.4 kg/pc	HUF 1536	4.93 5.25	+ Hungary ex-farm	Hungary
Salmo trutta	Fillet - farmed	200-400 g/pc	1101 1000	8.40 8.93		Italy
	Live - farmed	500-700 g/pc		<b>3.30</b> 3.51		naiy
Rainbow trout/	Live - farmed	250-400 g/pc		<b>3.30</b> 3.51		
Truite arc-en-ciel/	Gutted	250-400 g/pc		<b>4.30</b> 4.57		
Trucha arco iris		01				
Oncorhynchus mykiss						
FRESHWATER FISH						March 2017
Carp/Carpe/Carpa	Live	1.2-5 kg/pc	HUF 841	2.70 2.88	Hungary	Hungary
<i>Cyprinus</i> spp.	Fresh, whole, gutted, head-off	0.7-4.5 kg/pc	HUF 1121	3.60 3.83	ex farm	
	Fresh on ice - slices		HUF 1350	4.34 4.62		
	Fresh on ice - fillets		HUF 1820	5.85 6.22		
Crucian Carp/Carassin	Live	0.45-0.9 kg/pc	HUF 392	1.26 1.34		
Carpín						
Carassius carassius						
Grass Carp/ Carpe	Live	0.8-3 kg/pc	HUF 701	2.25 2.40		1
chinoise/Carpa China	Fresh, whole, gutted, head-off		HUF 1093	3.51 3.74	1	1
Ctenopharyngodon idellus						1
Bighead carp/Carpe à	Fresh gutted, head-off	0.7-5.0 kg/pc	HUF 694	2.23 2.37		1
grosse tête/Carpa	Fresh on ice - slices		HUF 806	2.59 2.76		1
capezona	Fresh on ice - fillets		HUF 919	2.95 3.14	7	1
oapozona						



Fish Species	Product Form	Grading	Pri	ce per k	g	Reference	Origin
Trade Name			As stated	EUR	USD	& Area	
FRESHWATER FISH	(cont.)	-					March 2017
Nile perch/Perche du	Fillet - skinless	300-500 g/pc		5.17	5.50	EU CFR	Uganda
Nil/Perca del Nilo	Interleaved, 100% net weight	500-1000		4.84	5.15		
Lates niloticus	Fresh whole	200-400 g/pc		2.57	2.73	Italy FCA	
	yellow	200-400 g/pc		4.28	4.55 -	]	
	red	200-400 g/pc		5.36	5.70 +		Tanzania
	green	200-400 g/pc		5.32	5.66 +		
	Fresh fillet	200-400 g/pc		5.33	5.67 +		
		400-700		3.83	4.07 -		
	Fillet - skinless, PBI, IWP	500-1000 g/pc		5.93	6.30 +	Spain CFR	
Nile Tilapia/Tilapia du	Fillet - skinless, IQF, PBO	5-7 oz/pc		3.85	4.00 -		China
Nil/Tilapia del Nilo	non-treated, 10% glaze						
Oreochromis niloticus							
North African catfish/	Fresh - fillets skinless		HUF 1886		6.45	Hungary	Hungary
Poisson chat nord-	Fresh - fillets skin-on		HUF 1675		5.73	ex farm	
africaine/ pez gato	Fresh, whole, gutted, head-off		HUF 1191	3.83	4.07		
Clarias gariepinus	Live			F 40	F 75	-	
European catfish/	Live	0.8- 4 kg/pc	HUF 1682		5.75		
Silure glane/Siluro	Fresh on ice - slices		HUF 1121		3.83		
Silurus glanis	Fresh on ice - fillets Fillet refreshed		HUF 1606	5.16 <b>3.10</b>	5.49 3.30 -	Italy CIF	Vietnam
<i>Pangasius</i> spp.	Fillet, IQF, white - 20% glaze	120-170 g/pc		1.91	2.03	CPT	vietriam
	Fillet, IQF, white - 20% glaze	170-220		1.91	2.03		
	Fillet, IQF, white - 5% glaze	170-220		3.09	3.29	-	
	Fillet, IQF, white - 20% glaze	120-170-220		1.98	2.10 +	Spain CFR	_
	Fillet, 100% net weight, IQF	g/pc		2.35	2.10 +	Span CFR	
	Fillet, 100% net weight, interlvd	g/pc		2.30	2.45	-	
NON-TRADITIONAL			1	2.30	2.45	1	March 2017
				5.00	5.00		
Sturgeon/Esturgeon/	Frozen - Whole	1.5-2 kg/pc		5.00	5.32 =	France CIF	France
Esturione	Gutted	5-7 kg/pc		6.50	6.91 =	-	
Acipenseridae	Fillets	200-300 g/pc			12.23 = 12.23 =	-	
Abaari	Caviar (Aquitaine) metal boxes	800-1000	+		12.23 =	-	
A.baeri Ribbonfish	Caviar (Aquitaine) metai boxes	300-1500 g/pc		2.50	2.66	Europe CFR	Senegal
Trichiurus lepturus		300-1300 g/pc		2.50	2.00	Europe CFK	Seriegai
SEABASS/SEABREA	M/MEAGRE						March 2017
Seabass/Bar,	Fresh - whole	200-300 g/pc		3.80	4.04 =	Greece FOB	Greece
Loup/Lubina	farmed	300-450		4.40	4.68 =		
Dicentrarchus labrax		450-600		4.80	5.10 =		
		600-800		5.80	6.17 =		
		800-1000		7.50	7.97 =		
		> 1000		8.50	9.04 =		
		200-300 g/pc		4.00	4.25 =	Italy CIF	
		0.			4.25 = 4.89 =		
		300-450		4.60			
		450-600		5.00	5.32 =		
		600-800		6.00	6.38 =		
		800-1000		7.70	8.19 =		
		> 1000		8.70	9.25 =		



Fish Species	Product Form	Grading	Pric	e per k	q	Reference	Origin
Trade Name		J	As stated	• EUR	USD	& Area	
SEABASS/SEABREAM	/MEAGRE (cont.)						March 2017
			I				
Seabass/Bar,	Fresh - whole	200-300 g/pc		4.05	4.31 =	France CIF	Greece
Loup/Lubina	farmed	300-450		4.65	4.94 =		
Dicentrarchus labrax		450-600		5.05	5.37 =		
		600-800		6.05	6.43 =		
		800-1000 > 1000		7.75 8.75	8.24 = 9.30 =		
				4.04	9.30 = 4.30 =	Spain CIF	-
		200-300 g/pc 300-450		4.64	4.30 = 4.93 =	Spain CIP	
		450-600		4.04 5.04	4.93 = 5.36 =		
		430-800 600-800		5.04 6.04	5.30 = 6.42 =		
		800-1000		7.74	8.23 =		
		> 1000		8.74	9.29 =		
		200-300 g/pc		4.07	4.33 =	Germany CIF	-
		300-450		4.67	4.33 = 4.97 =		
		450-600		5.07	4.97 = 5.39 =		
		600-800		6.07	6.45 =		
		800-1000		7.77	8.26 =		
		> 1000		8.77	9.32 =		
		200-300 g/pc		4.05	4.31 =	Portugal CIF	-
		300-450		4.65	4.94 =	r ontagai on	
		450-600		5.05	5.37 =		
		600-800		6.05	6.43 =		
		800-1000		7.75	8.24 =		
		> 1000		8.75	9.30 =		
		200-300 g/pc		4.23	4.50 =	UK CIF	
		300-450		4.83	5.14 =		
		450-600		5.23	5.56 =		
		600-800		6.23	6.62 =		
		800-1000		7.93	8.43 =		
		> 1000		8.93	9.49 =		
		200-300 g/pc		4.35	4.63 +	Italy CIF	
		300-450		4.69	4.99 -	-	
		450-600		5.05	5.37 -		
		600-800		6.31	6.71 -		
		800-1000		7.94	8.44 =		
		1000-1500		9.52	10.12 -		
		> 1500		11.44	12.16 +		
		> 2000		15.47	16.45 -		
		200-300 g/pc		4.40	4.68	Spain CIF	Canary Island
		300-400		4.70	5.00		(Spain)
		400-600		5.70	6.06		
		600-800		7.91	8.41		
		800-1000		10.21	10.86		
		1000-2000 g/pc		10.80	11.48		France
		2000-3000		11.80	12.55		
		3000-4000		14.30	15.20		
	Fresh - whole - wild	1000-2000 g/pc		na		Italy FCA	Morocco
	Atlantic	> 2000		na			
		> 3000		na			



Fish Species	Product Form	Grading	Pric	e per k	Q	Reference	Origin
Trade Name		j eres i g	As stated	EUR	USD	& Area	
							March 2017
SEABASS/SEABREA						I	
Seabass/Bar,	Fresh - whole - wild	400-600 g/pc		na		Italy CPT	Egypt
Loup/Lubina	Mediterranean	600-800			12.46 -		
Dicentrarchus labrax		800-1000			12.68 -		
		1000-2000			12.56 -		
		> 2000			12.44 -		
		> 3000			35.09	504	Italy
	Farmed - Orbetello	Large Medium			11.38 = 10.31 =	FCA	
		Small		9.70 7.60	8.08		
Gilthead seabream/	Fresh - whole	200-300 g/pc		4.00		Greece FOB	Greece
Dorade royale/Dorada	farmed	300-450		4.00		Greece	Greece
Sparus aurata		450-600		4.30			
Sparao adraid		600-800		4.30 5.00			
		800-1000		6.80			
		> 1000		9.00			
		200-300 g/pc		4.20		Italy CIF	_
		300-450		4.50			
		450-600		4.50			
		600-800		5.20			
		800-1000		7.00			
		> 1000		9.20			
		200-300 g/pc		4.25		France CIF	_
		300-450		4.55			
		450-600		4.55			
		600-800		5.25			
		800-1000		7.05	7.50 =		
		> 1000		9.25	9.83 =		
		200-300 g/pc		4.24	4.51 =	Spain CIF	_
		300-450		4.54			
		450-600		4.54	4.83 =		
		600-800		5.24			
		800-1000		7.04	7.49 =		
		> 1000		9.24	9.82 =		
		200-300 g/pc		4.27	4.54 =	Germany CIF	7
		300-450		4.57	4.86 =		
		450-600		4.57	4.86 =		
		600-800		5.27	5.60 =		
		800-1000		7.07	7.52 =		
		> 1000		9.27	9.86 =		
		200-300 g/pc		4.25	4.52 =	Portugal CIF	
		300-450		4.55	4.84 =		
		450-600		4.55	4.84 =		
		600-800		5.25	5.58 =		
		800-1000		7.05			
		> 1000		9.25	9.83 =		



Fish Species	Product Form	Grading	Price per	ka	Reference	Origin
-	Product Form	Grading				Ongin
Trade Name			As stated EUR	USD	& Area	
SEABASS/SEABREAM/MEAGRE (cont.)						March 2017
Gilthead seabream/	Fresh - whole	200-300 g/pc	4.	<b>43</b> 4.71 =	UK CIF	Greece
Dorade royale/Dorada	farmed	300-450	4.	<b>73</b> 5.03 =		
Sparus aurata		450-600	4.	<b>73</b> 5.03 =		
		600-800	5.	<b>43</b> 5.77 =		
		800-1000	7.	<b>23</b> 7.69 =		
		> 1000	9.	<b>43</b> 10.03 =		
		600-800 g/pc	13.	<b>30</b> 14.14 +	Italy FCA	Morocco
		800-1000	14.	<b>68</b> 15.61 +		
		1000-2000	15.	<b>78</b> 16.78 +		
		> 2000	15.	<b>25</b> 16.21 +		
	farmed	200-300 g/pc	3.	<b>95</b> 4.20 *	CIF	Greece
		300-400	4.	<b>58</b> 4.87 <b>+</b>		
		300-600	4.	<b>15</b> 4.41 *		
	wild	400-600 g/pc	11.	<b>00</b> 11.70	CPT	Egypt
		600-800	11.	<b>08</b> 11.78 -		
		800-1000	8.	<b>80</b> 9.36 -		
		1000-2000	12.	<b>00</b> 12.76 =		
	farmed Orbetello	Large	10.	<b>70</b> 11.38 =	FCA	Italy
		Medium	9.	<b>68</b> 10.29 +		
		Small	7.	<b>60</b> 8.08 <b>+</b>		
Meagre/Maigre	Fresh - Whole	500-1000 g/pc	5.	<b>00</b> 5.32		Greece
commun/Corvina	farmed	1000-2000	4.	<b>75</b> 5.05 -		
Argyrosomus regius		> 2000	3.	<b>50</b> 3.72 -		
		> 3000	7.	<b>75</b> 8.24 +		
		> 2000 g/pc	6.	<b>20</b> 6.59 +	CIF	
	wild	600-800 g/pc	12.	<b>00</b> 12.76	СРТ	Egypt
		800-1000	8.	<b>51</b> 9.05 -		
		1000-2000	8.	<b>46</b> 8.99 -		
		2000-4000	9.	<b>01</b> 9.58 -		



#### **PRICE REFERENCE (INCOTERMS 2010)**

CFR	Cost and Freight
CIF	Cost, Insurance and Freight
CIP	Carriage and Insurance Paid To
CPT	Carriage Paid To
DAT	Delivered at Terminal
DAP	Delivered at Place
DDP	Delivered Duty Paid
EXW	Ex Works
FCA	Free Carrier
FAS	Free Alongside Ship
FOB	Free on Board

(DAF, DES, DEQ and DDU have been cancelled)

#### **PRODUCT FORM**

C&P	Cooked and Peeled
FAS	Frozen at Sea
H&G	Headed and Gutted
HOG	Head on Gutted (salmon)
IQF	Individually Quick Frozen
IWP	Individually Wrapped Pack
PBI	Pinbone In
PBO	Pinbone Off
PD	Peeled and Deveined
PTO	Peeled Tail On
PUD	Peeled, Undeveined

#### **SYMBOLS**

+ Price increased in original currency since last report

- Price decreased in original currency since last report
- = Updated but unchanged price
- \* New insertion Not updated since last issue

#### **CURRENCY RATES**

		US\$	EUR
Canada	CAD	1.35	1.43
Hungary	HUF	292.51	311.32
Norway	NOK	8.61	9.15
USA	USD		1.06
EU	EUR	0.94	
Denmark	DKK	6.99	7.43

Exchange Rates: 14.03.2017

**The European Fish Price Report** is a monthly GLOBEFISH publication. This issue was prepared by Helga Josupeit, Weiwei Wang and Felix Dent.

It can be ordered from the FISH INFONetwork:

#### FAO GLOBEFISH

(Network coordinator) Viale delle Terme di Caracalla 00153 Rome - Italy Tel: (39) 06 57055188 Fax: (39) 06 57053020 E-mail: globefish@fao.org Web site: www.globefish.org

#### **INFOPECHE** (Africa)

Tour C, 19éme étage, Cité Administrative Abidjan 01 - Côte d'Ivoire Tel: (225) 20228980 Fax: (225) 20218054 E-mail: infopeche@aviso.ci Web site: www.infopeche.ci

#### **INFOPESCA**

(Latin America) Julio Herrera y Obes 1296 11200 Montevideo - Uruguay Tel: (598) 2 9028701 Fax: (598) 2 9030501 E-mail: infopesca@infopesca.org Web site: www.infopesca.org

#### **INFOYU** (China)

Room 514, Nongfeng Building No. 96 East Third Ring Road Chaoyang District Beijing 100122 – P.R. China Tel: (86-10) 59199614 Fax: (86-10) 59199614 E-mail: infoyu@agri.gov.cn Web site: www.infoyu.net

#### **EUROFISH**

(Central and Eastern Europe) H.C. Andersens Blvd 44-46 1553 Copenhagen - Denmark Tel: (45) 33377755 Fax: (45) 33377756 E-mail: info@eurofish.dk Web site: www.eurofish.dk

#### **INFOSAMAK**

(Arab Region) 71 blvd Rahal El Meskini Casablanca 20 000 - Morocco Tel: (212) 522540856 Fax: (212) 522540855 E-mail: infosamak@infosamak.org Web site : www.infosamak.org

#### INFOFISH (Asia/Pacific) 1st Floor, Wisma LKIM Jalan Desaria - Pulau Meranti 47120 Puchong, Selangor DE Malaysia Tel: (603) 80649295/80649169 Fax: (603) 80603697 E-mail: info@infofish.org Web site: www.infofish.org

INFOSA - sub-office INFOPECHE (Southern Africa) 89, John Meinert Street- West Windhoek -Namibia Tel: (264) 61279430 Fax: (264) 61279434 E-mail:infosa@infosa.org.na Web site: www.infosa.org.na

#### GLOBEFISH Market Reports are available from the GLOBEFISH web site: www.fao.org/in-action/globefish

All rights reserved. No part of FAO/GLOBEFISH European Fish Price Report may be reproduced, stored in a retrieval system, or transmitted in any form or by any means (electronic, mechanical, photocopying or otherwise), without prior permission. Requests for use of this material (including purpose and extent) should be addressed to: GLOBEFISH - Fisheries and Aquaculture Department - Food and Agriculture Organization, Viale delle Terme di Caracalla, 00153 Rome, Italy.



Food and Agriculture Organization of the United Nations

Food and Agriculture Organization of the United Nations Fisheries and Aquaculture Policy and Economics Division Products, Trade and Marketing Branch Viale delle Terme di Caracalla 00153 Rome, Italy Tel +39 06 5705 2884 Fax +39 06 5705 3020 www.fao.org/in-action/globefish