



Technical Conversion Factors for Agricultural Commodities

Introduction

This publication contains technical conversion factors and ancillary information currently used by the Statistics Division of FAO to compile commodity balances and supply/utilization accounts for nearly all the countries in the world. The main scope of these balances and accounts is ultimately to arrive at approximate estimates of the total availability of food in each country, expressed in terms of quantity as well as in terms of calories, protein and fat.

The contents of this publication differ from that shown in similar publications issued by FAO in the past (1960 and 1972) mainly for three reasons: i) Simple conversion factors used to convert local non-metric measures into metric weight equivalent are no longer shown because almost all countries now report their statistics in metric units. ii) The technical conversion factors shown here are limited almost exclusively to edible products. iii) Technical conversion factors are now restricted, with few exceptions, to primary crops, livestock and primary livestock products up to the first stage of processing, and only for those products for which an account is constructed for a given country

All conversion factors included are based on the most recently available information and are intended to reflect current conditions and practices.

The conversion factors shown in this publication contain the information received in response to a questionnaire sent to member nations. As not all countries replied, this provisional issue of the publication is being released not only to meet the immediate needs of the users, but also to obtain proposals for corrections and for the inclusion of any additional information.

Interested readers will also find in the publication the “Commodity Trees” for the most important primary commodities. A commodity tree is a symbolic representation of the flow from a primary commodity to various processed products derived from it, together with the conversion factors from one commodity to another.

REMARKS

In general, most of the concepts used in this publication are self-explanatory. However, some of them need a few words of explanation. These can be seen in the following paragraphs:

1. Coverage of data – All data relate to national annual averages for the five-year period, 1992-1996.
2. Seeding rates – Amounts of the commodity concerned, expressed in kilograms per hectare, used for sowing purposes; not only for crops harvested dry, but also for crops harvested green for fodder or food.
For vegetables and melons, figures under this heading generally relate to vegetables and melons seeds, and for fruits and berries, to number of plants per hectare.
3. Waste of supply – Amounts of the commodity concerned, expressed as percent of supply – production plus imports – covering waste and losses occurring between the level at which production is recorded and the household - that is, waste in storage and transportation.
4. Extraction rates – This concept relates to processed products only and indicates, in percent terms, the amount of the processed product concerned obtained from the processing of the parent/originating product, in most cases a primary product. For example, flour from wheat, oil from soybeans, shelled from unshelled almonds, cheese from milk, etc.

In certain cases, the extraction rate is higher than 100. This happens when the processed product contains, in addition to the primary product, something else: water, salt, sugar, oil, etc.
5. Birth rate – The number of animals born alive per 100 females having given birth during the whole year.
6. Take-off rate – The number of animals taken out from the national herd during the year to be slaughtered in the country or exported alive. These numbers are expressed as a percent of all animals of the same species which were present in the country at the time

of enumeration of the same year, including newborn animals, for example, day- old chicks.

7. Live weight – This refers to the average live weight of slaughtered animals.
8. Carcass weight – This means dressed carcass weight, i.e. the weight of the carcass after removal of edible and inedible parts, particularly hides and skins, offals and slaughter fats.
9. Edible offals – Those edible parts or organs of the animals, other than fats, which are usually separated in the course of preparation of the carcasses at the slaughterhouses.
10. Slaughter fats – Unrendered fats, edible and inedible, which fall in the course of dressing the carcasses.

Symbols used in the questionnaire:

KG/HA kilograms per hectare

KG/AN kilograms per animal

GR/AN grams per animal

Facteurs de Conversion Techniques

pour les Produits Agricoles

Introduction

Cette publication contient les facteurs de conversion techniques et autres informations actuellement utilisés par la Division de la Statistique de la FAO pour compiler les bilans des produits et les comptes disponibilité/utilisations pour la presque totalité des pays du monde. Le but principal de ces bilans/comptes est d'arriver à la fin à une estimation approximative des disponibilités alimentaires totales dans chaque pays en termes de quantité, de calories, de protéines et matières grasses.

Le contenu de cette publication diffère de celui des publications similaires diffusées par la FAO par le passé (1960 et 1972) pour trois raisons principales: i) Les facteurs de conversions simples utilisés pour convertir les mesures locales non métriques en leur équivalent en poids métrique ne sont plus présents car la quasi-totalité des pays utilisent maintenant les unités métriques pour leur statistique. ii) Les facteurs de conversion technique utilisés ici se limitent presque exclusivement aux produits comestibles. iii) Les facteurs de conversion technique sont limités, à quelques exceptions près, aux produits agricoles primaires, à l'élevage et aux produits primaires de l'élevage, jusqu'au niveau du premier stade de transformation, et uniquement pour les produits retenus pour l'élaboration des comptes dans un pays donné.

Tous les facteurs de conversion retenus sont basés sur les informations les plus récentes et représentent les conditions et pratiques actuelles.

Les facteurs de conversion utilisés dans cette publication tiennent compte des informations reçues en réponse aux questionnaires envoyés aux pays membres. Etant donné que tous les pays n'ont pas répondu, cette publication provisoire est destinée à répondre aux besoins immédiats des utilisateurs, et aussi à obtenir les propositions de corrections et inclusions d'informations additionnelles.

Les lecteurs intéressés pourront également consulter dans la publication « les arbres de produits » pour les informations relatives aux plus importants produits primaires. « L'arbre de produit » est une représentation symbolique du flux partant du produit primaire aux produits dérivés par transformation avec les facteurs de conversion d'un produit à l'autre.

REMARQUES

En général, la plupart des concepts utilisés dans cette publication s'expliquent par eux-mêmes. Néanmoins, certains d'entre eux ont besoin de quelques explications. Celles ci se trouvent aux paragraphes suivants:

1. Couverture des données - Toutes les données se réfèrent aux moyennes nationales annuelles pour la période de cinq ans, 1992-1996.
2. Taux d'ensemencement - Quantités du produit concerné, exprimées en kilogrammes par hectare, utilisées pour la semence; non seulement pour les produits récoltés secs, mais aussi pour ceux récoltés frais pour le fourrage et l'alimentation.

Pour les légumes et melons, les données sous cette rubrique se réfèrent, en général, à semences de légumes et melons, et pour les fruits et baies, à nombre de plantes par hectare.
3. Déchets des disponibilités - Quantités du produit concerné, exprimées en pourcentage des disponibilités - production plus importations - couvrant les pertes et déchets se vérifiant entre le moment du relevé de la production et le ménage – c'est à dire, déchet de stockage et de transport.
4. Coefficients d'extraction - Ce concept se réfère aux produits élaborés obtenus à partir de l'élaboration du produit parent/originel, dans la plupart des cas un produit primaire. Par exemple, la farine à partir du blé, l'huile à partir des graines de soja, les amandes décortiquées à partir de celles en coques, le fromage à partir du lait, etc.

À l'occasion le coefficient d'extraction est plus grand de 100. Cela arrive quand le produit élaboré contient, en plus du produit originel, quelque chose d'autre : eau, sel, sucre, huile, etc.

5. Coefficient de natalité - Le nombre d'animaux nés vivants pour 100 femelles ayant donné naissance pendant toute l'année.
6. Coefficient d'abattages - Le nombre d'animaux pris du troupeau national pendant l'année pour les abattre dans le pays ou les exporter sur pied. Ces chiffres sont exprimés en pourcentage de tous les animaux de la même espèce qui étaient présents dans le pays au moment de l'énumération de la même année, inclus les animaux nouveau-nés, par exemple, poussins d'un jour.
7. Poids- vif – Il s'agit du poids-vif moyen des animaux abattus.
8. Poids de carcasse - Ceci veut dire poids de carcasse parée, i.e. le poids de carcasse après enlèvement des parties comestibles et non comestibles, en particulier les peaux, abats et graisses d'abattage.
9. Abats comestibles - Ces parties comestibles ou organes d'animaux, autres que graisses, qui sont habituellement séparés au cours de la préparation des carcasses aux abattoirs.
10. Graisses d'abattage - Graisses non fondues, comestibles et non comestibles, qui tombent au moment de la préparation des carcasses.

Symboles utilisés dans le questionnaire:

KG/HA Kilogramme par hectare

KG/AN Kilogramme par animal

GR/AN Gramme par animal

COEFICIENTES TÉCNICOS DE CONVERSIÓN

DE PRODUCTOS AGROPECUARIOS

INTRODUCCIÓN

Esta publicación contiene coeficientes técnicos de conversión e información auxiliar actualmente utilizados por la Dirección de Estadística de la FAO para registrar el balance de los productos y las cuentas de suministros y su utilización para casi todos los países del mundo. El principal alcance de estos balances y cuentas es principalmente llegar a las estimaciones aproximadas del total disponible de alimentos en cada país, expresados en términos de cantidad así como en términos de calorías, proteínas y grasa.

El contenido de esta publicación difiere de las publicaciones anteriores publicadas por la FAO en los años 1960 y 1972 principalmente por tres razones: I) No se publican simples factores de conversión usados para convertir medidas locales no pertenecientes al sistema métrico a medidas de peso del sistema métrico ya que la mayoría de los países reportan sus estadísticas en unidades métricas. II) Los factores de conversión que se señalan aquí son limitados casi exclusivamente a productos comestibles. III) Estos factores de conversión se refieren sólo, con algunas excepciones, a los cultivos primarios, ganado, los productos primarios de ganadería en la primera etapa de procesamiento, y solamente a los productos para los cuales una cuenta es construida para un país determinado.

Todos los factores de conversión incluidos aquí están basados en la más reciente información disponible y se intenta mostrar las actuales condiciones y prácticas existentes.

Los factores de conversión de esta publicación contienen la información suministrada en los cuestionarios enviados a los países miembros. Como no todos los países respondieron, esta edición provisional se publica no solamente para satisfacer las inmediatas necesidades de los usuarios, sino también para obtener propuestas para correcciones y para la inclusión de cualquier información adicional.

Los lectores interesados también encontrarán en la publicación los “Árboles de productos” para los más importantes productos primarios. El “árbol” de un producto es una representación simbólica del flujo de un producto primario a varios productos procesados derivados de él, conjuntamente con los factores de conversión de un producto a otro.

OBSERVACIONES

Generalmente la mayor parte de los conceptos empleados en esta publicación se explican por sí mismos. Sin embargo, algunos de ellos requieren algunas explicaciones más, que se ofrecen en los párrafos que siguen.

1. Alcance de los datos – Todos los datos se refieren a medias nacionales anuales para el periodo de cinco años 1992 – 1996.
2. Densidad de siembra – Cantidades del producto en cuestión, expresadas en kilogramos por hectárea, utilizadas para siembra; no sólo para los cultivos cosechados secos, sino también los cosechados verdes para alimentación humana o animal.

Para las hortalizas y melones, los datos bajo este título se refieren en general a semillas de hortalizas y melones, y para las frutas y bayas, al número de plantas por hectárea.
3. Desperdicios del suministro – Cantidades del producto en cuestión, expresadas como porcentaje del suministro – producción más importaciones – que cubren las pérdidas y desperdicios que ocurren entre el momento que se registra la producción y el momento que los productos llegan a los hogares. Prácticamente, pérdidas durante el almacenamiento y el transporte.
4. Coeficientes de extracción – Este concepto se aplica solamente a los productos elaborados, indicando, en porcentaje, la cantidad del producto elaborado que se obtiene con la transformación de un producto padre/original, generalmente un

producto primario. Por ejemplo, harina del trigo, aceite de la soja, almendras peladas de almendras en cáscara, queso de la leche, etc.

A veces el coeficiente de extracción es mayor de 100. Sucede esto cuando el producto elaborado contiene otros productos además del producto original: agua, sal, azúcar, aceite, etc.

5. Coeficiente de natalidad – El número de animales nacidos vivos por 100 hembras que han parido durante el año.
6. Coeficiente de matanzas – El número de animales sacados de la cabaña ganadera nacional durante el año para sacrificarlos en el país o para exportarlos vivos a otros países. Ese número se expresa aquí como porcentaje de todos los animales de la misma especie que eran presentes en el país al momento del censo ganadero del mismo año, incluyendo animales recién nacidos; por ejemplo, polluelos de un día.
7. Peso vivo – Se trata del peso medio en vivo de los animales sacrificados.
8. Peso de la canal - Se trata de la canal preparada, es decir, quitadas las partes comestibles y no comestibles, particularmente cueros y pieles, despojos y grasas de matadero.
9. Despojos comestibles – Son las partes u órganos comestibles de los animales, con excepción de las grasas, que suelen separarse durante la preparación de las canales en los mataderos.

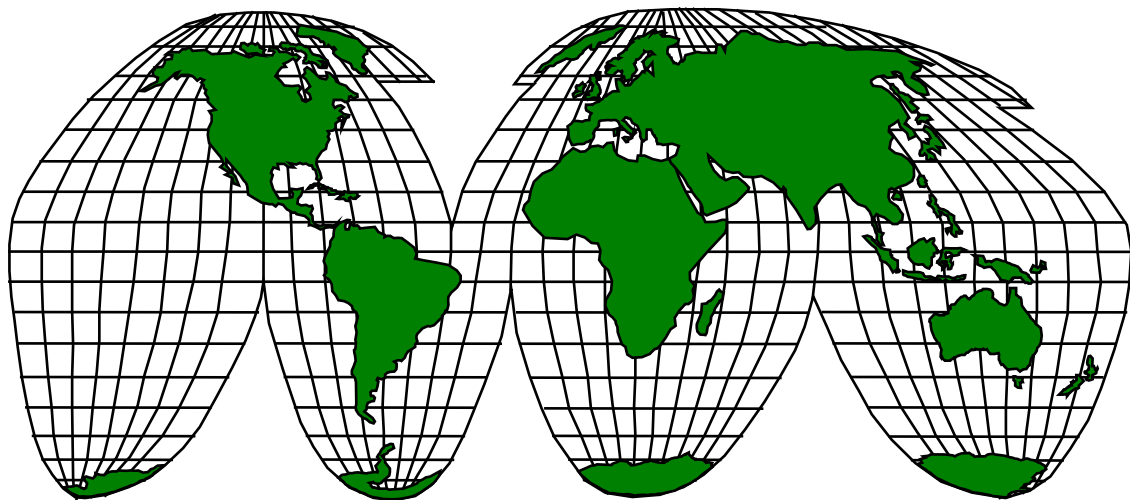
10. Grasas de matadero - Grasas no derretidas comestibles y no comestibles que se desprenden en el proceso de preparación de las canales.

Símbolos empleados en el cuestionario

KG/HA Kilogramos por hectárea

KG/AN Kilogramos por animal

GR/AN Gramos por animal



ALGÉRIE**CULTURES ET PRODUITS DÉRIVÉS**

	Taux d'ensemencement KG/HA	Coefficients d'extraction %	Déchets des disponibilités %
CÉRÉALES			
Blé	73		7.4
Farine de Blé		77	
Son de Blé		20	
Riz, Paddy	130		6
Riz usiné		67	
Son de Riz		10	
Orge	71		6.7
Gruau d'Orge		75	
Son d'Orge		23	
Malt d'Orge		80	
Maïs			7.3
Farine de Maïs		80	
Son de Maïs		18	
Seigle			6
Farine de Seigle		80	
Son de Seigle		20	
Avoine	100		5
Farine de Sorgho		85	
Son de Sorgho		15	
RACINES ET TUBERCULES			
Pommes de Terre	1069		10
LÉGUMINEUSES SÈCHES			
Haricots Secs			6
Fèves Sèches			7
Pois Secs			3.1
Pois Chiches	50		5.2
Lentilles			2.1
Vesces			5
CULTURES SACCHARIFÈRES			
Sucre Raffiné		92	
Mélasses		3.5	
Pulpe Betteraves Sèche		5.5	
FRUITS À COQUE			
Amandes décortiquées		50	
CULTURES OLÉIFÈRES			
Arachides décortiquées		70	
Huile d'Arachide		45	
Tourteaux d'Arachides		50	
Huile d'Olive		15	
Conserves d'Olives		100	

Graines de Tournesol	20	5
Huile de Tournesol	40	
Tourteaux de Tournesol	40	
Graines de Colza		10
Huile de Colza	35	
Tourteaux de Colza	55	
Résidus d'Olives	25	
Huile de Résidus d'Olive	3.8	
Graines de Carthame		5
Huile de Carthame	30	
Tourteaux de Carthame	62	
Graines de Coton	60	5
LÉGUMES ET MELONS		
Choux		5
Artichauts		5
Tomates		8
Pâte de Tomate	30	
Choux-Fleurs		5
Courges et Autres Cucurb		10
Concombres et Cornichons		10
Aubergines		10
Poivrons		5
Oignons Secs		5
Ail		10
Haricots Verts à Ecosser		5
Petits Pois		10
Fèves Vertes		10
Carottes		8
Légumes Frais Nda		10
Légumes Conserv Autres	80	
Légumes En Cons Tempor	100	
Pastèques		10
FRUITS ET BAIES		
Bananes		10
Oranges		5
Jus d'Orange	65	
Tang.Mand.Clément.Satsma		5
Citrons et Limes		10
Pamplemousses+Pomelos		5
Jus de Pamplemousse	65	
Pommes		5
Poires		5
Abricots		5
Abricots secs		5.1
Cerises		5
Pêches et Nectarines		5
Prunes		5
Raisins		3.4
Raisins Secs	32	
Moût de Raisins	80	
Vin	73	
Figues		7

Figues Sèches	37	2	
Ananas		3	
Dattes		4	
Fruits Frais Nda		6	
STIMULANTS ET BOISSONS			
Pâte de Cacao	80		
Coque+Décht Cacao	20		
Beurre Graisse de Cacao	47		
Poudre de Cacao	53		
AUTRES CULTURES			
Fibres de Coton	33		
ANIMAUX D'ÉLEVAGE			
	Coefficient	Coefficient	
	de natalité	d'abattages	
	%	%	
Bovins		45	
Ovins		58	
Caprins		32	
Porcins		55	
Poules		230	
Dindons		101	
Lapins		500	
PRODUITS DE L'ÉLEVAGE			
VIANDE			
	Poids-vif	Poids moyen	Poids de carcasse
	moyen	de la carcasse	en % du poids-vif
	KG ou GR/AN	KG ou GR/AN	%
Bovins	319	166	52
Ovins	32	16	49
Caprins	20	10	50
Porcins	60	40	66
Poules	1300	1000	76
Dindons	6700	5000	74
Chevaux	259	129	50
Chameaux	459	173	37
Lapins	1600	1000	62
ABATS COMESTIBLES			
	Rendement	Contenu d'abats	
	par animal	dans le poids-vif	
	KG	%	
Abats Comestibles,Bovins	25	7.8	
Abats Comestibles Ovins	2	6.2	
Abats Comestib de Chèvre	2	10	
Abats Comestibl. de Porc	4	6.7	
Abats Comestibl Chameau	25	5.4	
GRAISSES D'ABATTAGE			

Rendement Contenu de graisses			
	par animal	dans le poids-vif	
	KG	%	
Graisse de Bovins	3.3	1	
Graisse d'Ovins	0.4	1.2	
Graisse de Caprins	0.3	1.5	
Graisse de Porc	8	13	
Graisse de Chameau	5	1.1	
CUIRS ET PEAUX			
	Poids moyen par	Contenu de peaux	
	unité fraîche	dans le poids-vif	
	KG ou GR	%	
Peaux Fraîches de Bovins	20	6.3	
Peaux Fraîches d'Ovins	2.5	7.7	
Peaux Fraîches Caprins	2	10	
Peaux Fraîches de Cheval	18	6.9	
Peaux Fraîches Chameau	30	6.5	
Peaux de Lapin	400	25	
LAIT			
	Rendement par	Coefficients	Déchets des
	femelle laitière	d'extraction	disponibilités
	KG	%	%
Lait de Vache, Ent, Frai	1037		5
Beurre de Lait de Vache		4.5	
Lait de Brebis	30		
Lait de Chèvre	86		
Lait de Chameau	172		
OEUFS			
	Rendement par	Oeufs à couver %	Poids moyen
	pondeuse	de la production	d'un oeuf
	KG	%	GR
Oeufs de Poule	4	13	50
LAINE			
	Rendement par	Rendement en	
	mouton tondu	laine dessuintée	
	KG	%	
Laine en Suint	1.3	52	
MIEL			
	Rendement en		
	miel par ruche		
	KG		
Miel	7.5		

ANGOLA**CULTURES ET PRODUITS DÉRIVÉS**

	Taux d'ensemencement KG/HA	Coefficients d'extraction %	Déchets des disponibilités %
CÉRÉALES			
Blé	70		5.2
Farine de Blé		76	
Son de Blé		19	
Riz, Paddy	70		3
Riz décortiqué		72	
Riz usiné		67	2
Son de Riz		8	
Maïs	20		10
Farine de Maïs		95	
Son de Maïs		4	
Millet	10		8
Farine de Millet		90	
Son de Millet		8	
RACINES ET TUBERCULES			
Pommes de Terre			10
Patates Douces			10
Manioc			2
Manioc sec		25	
LÉGUMINEUSES SÈCHES			
Haricots Secs	30		5
Farine de Légumineuses		80	
Son de Légumineuses séch		20	
CULTURES SACCHARIFÈRES			
Canne à sucre			5
Sucre de Canne (Brut)		9.4	
Sucre Raffiné		92	
Mélasses		3.5	
Bagasse		25	
CULTURES OLÉIFÈRES			
Arachides Non décortiq	30		5
Arachides décortiquées		70	
Huile d'Arachide		45	
Tourteaux d'Arachides		54	
Palmistes		6	
Huile de Palme		20	
Huile de Palmiste		45	
Tourteaux de Palmiste		50	
Graines de Ricin	10		5
Huile de Ricin		45	
Graines de Tournesol	12		3

Huile de Tournesol		35	
Tourteaux de Tournesol		55	
Graines de Sésame	10		3
Graines de Coton	60	66	3
Huile de Coton		18	
Tourteaux de Coton		45	
LÉGUMES ET MELONS			
Tomates			10
Oignons+Echalotes Frais			10
Légumes Frais Nda			10
Légumes déshydratés		20	
FRUITS ET BAIES			
Bananes			15
Agrumes Nda			10
Ananas			10
Ananas en Boîte		50	
Jus d'Ananas		20	
Fruits Frais Nda			10
STIMULANTS ET BOISSONS			
Pâte de Cacao		80	
Coque+Décht Cacao		20	
Beurre Graisse de Cacao		47	
Poudre de Cacao		53	
Chocolat et Aut Prep		470	
AUTRES CULTURES			
Fibres de Coton		33	
Linters de Coton		4	
ANIMAUX D'ÉLEVAGE			
	Coefficient de natalité	Coefficient d'abattages	
	%	%	
Bovins	70	15	
Ovins	75	22	
Caprins	80	30	
Porcins	70	54	
Poules		123	
PRODUITS DE L'ÉLEVAGE			
VIANDE			
	Poids-vif moyen	Poids moyen de la carcasse	Poids de carcasse en % du poids-vif
	KG ou GR/AN	KG ou GR/AN	%
Bovins	300	150	50
Ovins	33	15	45
Caprins	33	15	45
Porcins	81	65	80
Poules	1200	900	75
ABATS COMESTIBLES			

	Rendement	Contenu d'abats	
	par animal	dans le poids-vif	
	KG	%	
Abats Comestibles,Bovins	24	8	
Abats Comestibles Ovins	2	6.1	
Abats Comestib de Chèvre	1.8	5.5	
Abats Comestibl. de Porc	2.5	3.1	
GRAISSES D'ABATTAGE			
	Rendement	Contenu de graisses	
	par animal	dans le poids-vif	
	KG	%	
Graisse de Bovins	5	1.7	
Graisse d'Ovins	0.4	1.2	
Graisse de Caprins	0.3	0.9	
Graisse de Porc	3	3.7	
CUIRS ET PEAUX			
	Poids moyen par	Contenu de peaux	
	unité fraîche	dans le poids-vif	
	KG ou GR	%	
Peaux Fraîches de Bovins	22	7.3	
Peaux Fraîches d'Ovins	2	6.1	
Peaux Fraîches Caprins	1	3	
LAIT			
	Rendement par	Coefficients	Déchets des
	femelle laitière	d'extraction	disponibilités
	KG	%	%
Lait de Vache, Ent, Frai	489		5
Beurre de Lait de Vache		5	
Fromage (Lait Ent.Vache)		12	
OEUFS			
	Rendement par	Oeufs à couver %	Poids moyen
	pondeuse	de la production	d'un oeuf
	KG	%	GR
Oeufs de Poule	2	15	53
MIEL			
	Rendement en		
	miel par ruche		
	KG		
Miel	20		

BÉNIN

CULTURES ET PRODUITS DÉRIVÉS

	Taux d'ensemencement KG/HA	Coefficients d'extraction %	Déchets des disponibilités %
CÉRÉALES			
Blé			1.6
Farine de Blé		72	2
Son de Blé		25	
Riz, Paddy	40		25
Riz usiné		67	3
Son de Riz		8	
Maïs	19		25
Farine de Maïs		85	2
Son de Maïs		12	
Millet	15		25
Farine de Millet		85	2
Son de Millet		12	
Sorgho	14		10
Farine de Sorgho		85	2
Son de Sorgho		12	
Fonio	15		8
Farine de Fonio		65	2
Son de Fonio		25	
RACINES ET TUBERCULES			
Patates Douces			10
Manioc			13
Farine de Manioc		20	
Manioc sec		25	
Taros (Colocases)	198		9
Ignames	2999		10
LÉGUMINEUSES SÈCHES			
Haricots Secs	19		30
Légumineuses Sèches Nda	59		10
CULTURES SACCHARIFÈRES			
Sucre de Canne (Brut)		9.6	
Sucre Raffiné		92	
Mélasses		5	
Bagasse		25	
FRUITS À COQUE			
Anacardes décortiqués		25	
CULTURES OLÉIFÈRES			
Arachides Non décortiq	69		2
Arachides décortiquées		70	
Huile d'Arachide		46	
Tourteaux d'Arachides		54	

Noix de Coco			10
Coprah		16	
Huile de Coprah		60	
Tourteaux de Coprah		35	
Palmistes		10	
Huile de Palme		9.1	
Huile de Palmiste		44	
Tourteaux de Palmiste		49	
Beurre de Karité		20	
Graines de Ricin	10		
Graines de Sésame	10		
Graines de Coton	34	52	
Huile de Coton		15	
Tourteaux de Coton		65	
LÉGUMES ET MELONS			
Tomates			5
Poivrons			10
Oignons Secs			5
Légumes Frais Nda			10
Légumes Conserv Autres		80	
FRUITS ET BAIES			
Bananes			5
Oranges			10
Mangues			10
Ananas			10
Dattes			5
Fruits Frais Nda			10
AUTRES CULTURES			
Fibres de Coton		41	
ANIMAUX D'ÉLEVAGE			
	Coefficient	Coefficient	
	de natalité	d'abattages	
	%	%	
Bovins		11	
Ovins		33	
Caprins		31	
Porcins		42	
Poules		138	
PRODUITS DE L'ÉLEVAGE			
VIANDE			
	Poids-vif	Poids moyen	Poids de carcasse
	moyen	de la carcasse	en % du poids-vif
	KG ou GR/AN	KG ou GR/AN	%
Bovins	220	110	50
Ovins	20	10	50
Caprins	20	10	50
Porcins	40	28	70
Poules	1100	800	72

ABATS COMESTIBLES

	Rendement	Contenu d'abats
	par animal	dans le poids-vif
	KG	%
Abats Comestibles, Bovins	23	10
Abats Comestibles Ovins	2	10
Abats Comestib de Chèvre	2	10
Abats Comestibl. de Porc	2	5

GRAISSES D'ABATTAGE

	Rendement	Contenu de graisses
	par animal	dans le poids-vif
	KG	%
Graisse de Bovins	3.5	1.6
Graisse d'Ovins	0.3	1.5
Graisse de Caprins	0.3	1.5
Graisse de Porc	2.4	6

CUIRS ET PEAUX

	Poids moyen par	Contenu de peaux
	unité fraîche	dans le poids-vif
	KG ou GR	%
Peaux Fraîches de Bovins	18	8.2
Peaux Fraîches d'Ovins	1.8	9
Peaux Fraîches Caprins	1.8	9

LAIT

	Rendement par	Coefficients	Déchets des
	femelle laitière	d'extraction	disponibilités
	KG	%	%
Lait de Vache, Ent, Frai	130		5
Lait de Chèvre	35		

OEUFS

	Rendement par	Oeufs à couvrir %	Poids moyen
	pondeuse	de la production	d'un oeuf
	KG	%	GR
Oeufs de Poule	1.8	15	47

BOTSWANA**CROPS AND DERIVED PRODUCTS**

	Seeding rates	Extraction rates	Waste of supply
	KG/HA	%	%
CEREALS			
Wheat	120		5
Flour of Wheat		80	3
Bran of Wheat		18	
Germ of Wheat		2	
Milled Paddy Rice		66	2
Bran of Rice		20	
Rice Flour		80	
Maize	13		6.1
Flour of Maize		90	3
Bran of Maize		5	
Millet	15		6
Flour of Millet		90	2
Bran of Millet		8	
Sorghum	15		6.2
Flour of Sorghum		90	2
Bran of Sorghum		8	
ROOTS AND TUBERS			
Potatoes			5
Flour of Potatoes			2
Roots and Tubers Nes			12
PULSES			
Pulses Nes	25		5
Flour of Pulses		80	
Bran of Pulses		20	
SUGAR CROPS			
Sugar Refined		92	
OIL-BEARING CROPS			
Groundnuts in Shell	36		2
Groundnuts Shelled		70	
Oil of Groundnuts		45	
Cake of Groundnuts		54	
Sunflower Seed	7		
Oil of Sunflower Seed		35	
Cake of Sunflower Seed		55	
Cottonseed	20	63	2
Oil of Cotton Seed		17	
Cake of Cotton Seed		47	
VEGETABLES AND MELONS			
Onions, Dry			5
Vegetables Fresh Nes			10

Vegetables Prepared Nes	80		
FRUITS AND BERRIES			
Oranges	5		
Citrus Fruit Nes	4		
Fruit Fresh Nes	10		
STIMULANTS AND BEVERAGES			
Coffee Extracts	33		
OTHER CROPS			
Cotton Lint	31		
Cotton Waste	5		
Cotton Linter	4		
LIVESTOCK NUMBERS			
	Birth rate	Take-off rate	
	%	%	
Cattle	10		
Sheep	34		
Goats	23		
Pigs	83		
Chickens	118		
Rabbits	500		
LIVESTOCK PRODUCTS			
MEAT			
	Average	Average	Carcass weight as
	live weight	carcass weight	% of live weight
	KG or GR/AN	KG or GR/AN	%
Cattle	350	185	52
Sheep	24	14	58
Goats	22	12	54
Pigs	67	50	74
Chickens	1100	800	72
Rabbits	2500	1800	72
EDIBLE OFFALS			
	Yield per	Offals content	
	animal	of live weight	
	KG	%	
Offals of Cattle, Edible	25	7.1	
Offals of Sheep, Edible	2.8	11	
Offals of Goats, Edible	2.4	10	
Offals of Pigs, Edible	3	4.5	
SLAUGHTER FATS			
	Yield per	Fats content	
	animal	of live weight	
	KG	%	
Fat of Cattle	6	1.7	
Fat of Sheep	0.6	2.5	

Fat of Goats	0.5	2.3	
Fat of Pigs	2.7	4	
HIDES AND SKINS			
	Average fresh	Hides content	
	weight per piece	of live weight	
	KG or GR	%	
Cattle Hides, Fresh	25	7.1	
Sheepskins, Fresh	2.2	9.2	
Goatskins, Fresh	2	9.1	
Rabbit Skins	400	16	
MILK			
	Yield per	Extraction rates	Waste of supply
	milking animal		
	KG	%	%
Cow Milk, Whole, Fresh	350		5
Cream, Fresh		5	
Butter of Cow Milk		4.2	
Goat Milk	25		
EGGS			
	Yield per	Hatching eggs as	Average weight
	layer	% of production	of an egg
	KG	%	GR
Hen Eggs	1.8	8.4	48

BURKINA FASO**CULTURES ET PRODUITS DÉRIVÉS**

	Taux d'ensemencement KG/HA	Coefficients d'extraction %	Déchets des disponibilités %
CÉRÉALES			
Farine de Blé		75	2
Son de Blé		20	
Riz, Paddy	50		2
Riz décortiqué		70	2
Riz usiné		65	2
Son de Riz		8	
Maïs	18		5.5
Farine de Maïs		90	2
Son de Maïs		7	
Millet	15		7.3
Farine de Millet		85	2
Son de Millet		12	
Sorgho	17		7.1
Farine de Sorgho		85	2
Son de Sorgho		12	
Fonio	35		7
Farine de Fonio		80	2
Son de Fonio		5	
RACINES ET TUBERCULES			
Pommes de Terre			5
Patates Douces			10
Manioc			5
Ignames			10
LÉGUMINEUSES SÈCHES			
Pois à Vache Secs	14		5
Légumineuses Sèches Nda	40		5
CULTURES SACCHARIFÈRES			
Canne à sucre			5
Sucre de Canne (Brut)		10	
Sucre Raffiné		92	
Mélasses		5	
Bagasse		25	
FRUITS À COQUE			
Anacardes			4
CULTURES OLÉIFÈRES			
Graines de Soja			4
Arachides Non décortiq			4
Arachides décortiquées		70	
Huile d'Arachide		44	
Tourteaux d'Arachides		54	

Beurre de Karité	25		
Graines de Sésame		4.2	
Graines de Coton	20	61	
Huile de Coton		18	
Tourteaux de Coton		45	
LÉGUMES ET MELONS			
Tomates		15	
Oignons+Echalotes Frais		10	
Légumes Frais Nda		10	
Légumes déshydratés		15	
FRUITS ET BAIES			
Mangues		10	
Fruits Tropic Frais Nda		10	
Fruits Frais Nda		10	
AUTRES CULTURES			
Fibres de Coton		42	
ANIMAUX D'ÉLEVAGE			
	Coefficient	Coefficient	
	de natalité	d'abattages	
	%	%	
Bovins		11	
Ovins		24	
Caprins		34	
Porcins		49	
Poules		145	
PRODUITS DE L'ÉLEVAGE			
VIANDE			
	Poids-vif	Poids moyen	Poids de carcasse
	moyen	de la carcasse	en % du poids-vif
	KG ou GR/AN	KG ou GR/AN	%
Bovins	220	110	50
Ovins	18	9	50
Caprins	16	8.1	50
Porcins	34	23	69
Poules	1100	800	72
Chevaux	305	152	50
Chameaux	383	191	50
ABATS COMESTIBLES			
	Rendement	Contenu d'abats	
	par animal	dans le poids-vif	
	KG	%	
Abats Comestibles,Bovins	19	8.6	
Abats Comestibles Ovins	2.5	13	
Abats Comestib de Chèvre	2.2	13	
Abats Comestibl. de Porc	1.6	4.7	
Abats de Cheval	18	5.9	
Abats Comestibl Chameau	30	7.8	

GRAISSES D'ABATTAGE

	Rendement par animal	Contenu de graisses dans le poids-vif
	KG	%
Graisse de Bovins	2.6	1.2
Graisse d'Ovins	0.4	2.2
Graisse de Caprins	0.3	1.9
Graisse de Porc	2.4	7.1
Graisse de Chameau	4.5	1.2

CUIRS ET PEAUX

	Poids moyen par unité fraîche	Contenu de peaux dans le poids-vif
	KG ou GR	%
Peaux Fraîches de Bovins	18	8.2
Peaux Fraîches d'Ovins	2.2	12
Peaux Fraîches Caprins	2.1	12
Peaux Fraîches de Cheval	18	5.9
Peaux Fraîches Chameau	25	6.5

LAIT

	Rendement par femelle laitière	Coefficients d'extraction	Déchets des disponibilités
	KG	%	%
Lait de Vache, Ent, Frai	174		5
Beurre Fondu, Lait Vache		5	
Lait de Chèvre	20		

OEUFS

	Rendement par pondeuse	Oeufs à couvrir % de la production	Poids moyen d'un oeuf
	KG	%	GR
Oeufs de Poule	3.5	15	44

BURUNDI**CULTURES ET PRODUITS DÉRIVÉS**

	Taux d'ensemencement KG/HA	Coefficients d'extraction %	Déchets des disponibilités %
CÉRÉALES			
Blé	80		5
Farine de Blé		82	
Son de Blé		12	
Riz, Paddy	50		5
Riz usiné		60	
Son de Riz		8	
Maïs	30		5.1
Farine de Maïs		90	
Son de Maïs		5	
Millet	10		5
Farine de Millet		90	
Son de Millet		8	
Sorgho	20		5
Farine de Sorgho		90	
Son de Sorgho		8	
RACINES ET TUBERCULES			
Pommes de Terre	1000		5
Patates Douces			5
Manioc			17
Farine de Manioc		25	
LÉGUMINEUSES SÈCHES			
Haricots Secs	70		5.2
Pois Secs	40		5
Pois Cajans	40		5
CULTURES SACCHARIFÈRES			
Sucre de Canne (Brut)		12	
Sucre Raffiné		92	
Mélasses		3.5	
Bagasse		25	
CULTURES OLÉIFÈRES			
Graines de Soja	25		5
Arachides Non décortiq	70		5
Arachides décortiquées		66	
Huile d'Arachide		44	
Tourteaux d'Arachides		54	
Palmistes		10	2
Huile de Palme		13	
Huile de Palmiste		45	
Tourteaux de Palmiste		50	
Graines de Coton	69	57	5

Huile de Coton	12		
Tourteaux de Coton	41		
LÉGUMES ET MELONS			
Légumes Frais Nda		10	
FRUITS ET BAIES			
Bananes		3	
Boissons Ferm. Exc Vin	35	10	
Fruits Frais Nda		10	
AUTRES CULTURES			
Fibres de Coton	40		
Linters de Coton	4		
ANIMAUX D'ÉLEVAGE			
	Coefficient	Coefficient	
	de natalité	d'abattages	
	%	%	
Bovins		20	
Ovins		28	
Caprins		36	
Porcins		151	
Poules		152	
Lapins		335	
PRODUITS DE L'ÉLEVAGE			
VIANDE			
	Poids-vif	Poids moyen	Poids de carcasse
	moyen	de la carcasse	en % du poids-vif
	KG ou GR/AN	KG ou GR/AN	%
Bovins	250	130	52
Ovins	25	12	48
Caprins	20	10	50
Porcins	53	40	75
Poules	1200	900	75
Lapins	1800	1200	66
ABATS COMESTIBLES			
	Rendement	Contenu d'abats	
	par animal	dans le poids-vif	
	KG	%	
Abats Comestibles,Bovins	22	8.8	
Abats Comestibles Ovins	2.5	10	
Abats Comestib de Chèvre	2.2	11	
Abats Comestibl. de Porc	2.5	4.7	
GRAISSES D'ABATTAGE			
	Rendement	Contenu de graisses	
	par animal	dans le poids-vif	
	KG	%	
Graisse de Bovins	3	1.2	
Graisse d'Ovins	0.5	2	

Graisse de Caprins	0.4	2	
Graisse de Porc	4	7.5	
CUIRS ET PEAUX			
	Poids moyen par	Contenu de peaux	
	unité fraîche	dans le poids-vif	
	KG ou GR	%	
Peaux Fraîches de Bovins	25	10	
Peaux Fraîches d'Ovins	2.8	11	
Peaux Fraîches Caprins	2.5	12	
Peaux de Lapin	400	22	
LAIT			
	Rendement par	Coefficients	Déchets des
	femelle laitière	d'extraction	disponibilités
	KG	%	%
Lait de Vache, Ent, Frai	350		5
Beurre Fondu,Lait Vache		5	
Lait de Brebis	20		
Lait de Chèvre	40		
OEUFS			
	Rendement par	Oeufs à couver %	Poids moyen
	pondeuse	de la production	d'un oeuf
	KG	%	GR
Oeufs de Poule	1.9	12	35
MIEL			
	Rendement en		
	miel par ruche		
	KG		
Miel	3.3		

CAMEROUN**CULTURES ET PRODUITS DÉRIVÉS**

	Taux d'ensemencement KG/HA	Coefficients d'extraction %	Déchets des disponibilités %
CÉRÉALES			
Blé	100		2
Farine de Blé		75	2.3
Son de Blé		23	
Riz, Paddy	50		2
Riz décortiqué		70	4
Riz usiné			2.3
Orge			8
Gruau d'Orge		75	
Orge Perlé		55	
Son d'Orge		15	
Farine/Semoule d'Orge		45	
Maïs	30		7.3
Farine de Maïs		90	1
Son de Maïs		7	
Millet	30		4.1
Farine de Millet		90	
Son de Millet		10	
Sorgho	30		4
Farine de Sorgho		90	
Son de Sorgho		10	
RACINES ET TUBERCULES			
Pommes de Terre			10
Patates Douces			10
Manioc			15
Farine de Manioc		25	
Tapioca de Manioc		20	
Manioc sec		35	
Amidon, Manioc		20	
Ignames	708		20
Tubercules+Racines Nda			2.8
LÉGUMINEUSES SÈCHES			
Haricots Secs	59		11
Légumineuses Sèches Nda	50		10
CULTURES SACCHARIFÈRES			
Canne à sucre			2
Sucre de Canne (Brut)		8.3	
Sucre Raffiné		92	
Mélasses		3.5	
Bagasse		25	
CULTURES OLÉIFÈRES			

Arachides Non décortiq	80	5
Arachides décortiquées		67 11
Huile d' Arachide		31
Tourteaux d' Arachides		37
Coprah		16
Huile de Coprah		60
Tourteaux de Coprah		35
Palmistes		5.7 21
Huile de Palme		13 3
Huile de Palmiste		57
Tourteaux de Palmiste		40
Graines de Sésame	10	12
Graines de Coton	59	45
Huile de Coton		25
Tourteaux de Coton		45
LÉGUMES ET MELONS		
Tomates		10
Oignons Secs		10
Légumes Frais Nda		1
Légumes déshydratés		25
Légumes Surgelés		80
Légumes En Cons Tempor		100
FRUITS ET BAIES		
Bananes		7
Plantains		2.9
Boissons Ferm. Exc Vin		5
Avocats		10
Ananas		10
Fruits Frais Nda		15
STIMULANTS ET BOISSONS		
Café Vert		3
Café Torréfié		80
Fèves de Cacao		2.3
Pâte de Cacao		80
Coque+Décht Cacao		20
Beurre Graisse de Cacao		47
Poudre de Cacao		53
Chocolat et Aut Prep		470
AUTRES CULTURES		
Fibres de Coton		39
Linters de Coton		2
ANIMAUX D'ÉLEVAGE		
	Coefficient de natalité	Coefficient d'abattages
	%	%
Bovins		11
Ovins		35
Caprins		37
Porcins		41
Poules		123

Lapins	200		
PRODUITS DE L'ÉLEVAGE			
VIANDE			
	Poids-vif moyen KG ou GR/AN	Poids moyen de la carcasse KG ou GR/AN	Poids de carcasse en % du poids-vif %
Bovins	300	140	46
Ovins	24	12	50
Caprins	20	10	50
Porcins	45	30	66
Poules	1100	800	72
Chevaux	260	130	50
Lapins	2000	1000	50
ABATS COMESTIBLES			
	Rendement par animal KG	Contenu d'abats dans le poids-vif %	
Abats Comestibles, Bovins	23	7.7	
Abats Comestibles Ovins	2	8.3	
Abats Comestib de Chèvre	2	10	
Abats Comestibl. de Porc	3	6.7	
Abats de Cheval	11	4.2	
GRAISSES D'ABATTAGE			
	Rendement par animal KG	Contenu de graisses dans le poids-vif %	
Graisse de Bovins	4.5	1.5	
Graisse d'Ovins	0.3	1.3	
Graisse de Caprins	0.3	1.5	
Graisse de Porc	2.4	5.3	
CUIRS ET PEAUX			
	Poids moyen par unité fraîche KG ou GR	Contenu de peaux dans le poids-vif %	
Peaux Fraîches de Bovins	20	6.7	
Peaux Fraîches d'Ovins	2	8.3	
Peaux Fraîches Caprins	1	5	
Peaux Fraîches de Cheval	16	6.2	
Peaux de Lapin	400	20	
LAIT			
	Rendement par femelle laitière KG	Coefficients d'extraction %	Déchets des disponibilités %
Lait de Vache, Ent, Frai	500		5
Lait de Brebis	20		
Lait de Chèvre	50		

OEUFS			
	Rendement par pondeuse	Oeufs à couvrir % de la production	Poids moyen d'un oeuf
	KG	%	GR
Oeufs de Poule	2	10	39
MIEL			
	Rendement en miel par ruche		
	KG		
Miel	9.3		

CAP-VERT**CULTURES ET PRODUITS DÉRIVÉS**

	Taux d'ensemencement KG/HA	Coefficients d'extraction %	Déchets des disponibilités %
CÉRÉALES			
Blé			1
Farine de Blé		80	2
Son de Blé		17	
Riz usiné			2
Maïs			2
Farine de Maïs		90	2
Son de Maïs		7	
RACINES ET TUBERCULES			
Pommes de Terre	1000		5
Patates Douces			10
Manioc			10
LÉGUMINEUSES SÈCHES			
Légumineuses Sèches Nda	80		5.4
CULTURES OLÉIFÈRES			
Arachides Non décortiq			3
Arachides décortiquées		70	
Noix de Coco			50
Graines de Ricin	10		
LÉGUMES ET MELONS			
Tomates			10
Oignons Secs			10
Légumes Frais Nda			10
FRUITS ET BAIES			
Bananes			10
Mangues			10
Fruits Frais Nda			10

ANIMAUX D'ÉLEVAGE

	Coefficient de natalité %	Coefficient d'abattages %
Bovins	80	15
Ovins	100	28
Caprins	147	35
Porcins	600	33
Poules		100

PRODUITS DE L'ÉLEVAGE

VIANDE			
	Poids-vif moyen KG ou GR/AN	Poids moyen de la carcasse KG ou GR/AN	Poids de carcasse en % du poids-vif %
Bovins	260	133	51
Ovins	50	25	50
Caprins	18	14	77
Porcins	68	54	79
Poules	1400	915	65
ABATS COMESTIBLES			
	Rendement par animal KG	Contenu d'abats dans le poids-vif %	
Abats Comestibles, Bovins	20	7.7	
Abats Comestibles Ovins	2.4	4.8	
Abats Comestib de Chèvre	2.2	12	
Abats Comestibl. de Porc	2.4	3.5	
GRAISSES D'ABATTAGE			
	Rendement par animal KG	Contenu de graisses dans le poids-vif %	
Graisse de Bovins	3	1.2	
Graisse d'Ovins	0.4	0.8	
Graisse de Caprins	0.3	1.7	
Graisse de Porc	3.6	5.3	
CUIRS ET PEAUX			
	Poids moyen par unité fraîche KG ou GR	Contenu de peaux dans le poids-vif %	
Peaux Fraîches de Bovins	25	9.6	
Peaux Fraîches d'Ovins	3	6	
Peaux Fraîches Caprins	2.5	13	
LAIT			
	Rendement par femelle laitière KG	Coefficients d'extraction %	Déchets des disponibilités %
Lait de Vache, Ent, Frai	640		2
Lait de Chèvre	100		
OEUFS			
	Rendement par pondeuse KG	Oeufs à couvrir % de la production %	Poids moyen d'un oeuf GR
Oeufs de Poule	4	15	49

RÉP. CENTRAFRICAINE

CULTURES ET PRODUITS DÉRIVÉS

	Taux d'ensemencement KG/HA	Coefficients d'extraction %	Déchets des disponibilités %
CÉRÉALES			
Farine de Blé		72	3.3
Son de Blé		20	
Riz, Paddy	80		5.1
Riz usiné		60	
Son de Riz		8	
Maïs	30		8.3
Farine de Maïs		90	
Son de Maïs		8	
Millet	40		7.8
Farine de Millet		90	
Son de Millet		7	
Sorgho	40		9.1
Farine de Sorgho		90	
Son de Sorgho		7	
RACINES ET TUBERCULES			
Pommes de Terre	2000		10
Manioc			3
Farine de Manioc		25	
Taros (Colocases)			5
Ignames	5000		5
LÉGUMINEUSES SÈCHES			
Légumineuses Sèches Nda	50		5
CULTURES SACCHARIFÈRES			
Canne à sucre			2
Sucre de Canne (Brut)		11	
Sucre Raffiné		92	
Bagasse		36	
Mélasse		3.2	
CULTURES OLÉIFÈRES			
Arachides Non décortiq	100		10
Arachides décortiquées		70	
Huile d'Arachide		50	
Tourteaux d'Arachides		42	
Palmistes		2	
Huile de Palme		20	
Graines de Sésame	10		10
Huile de Sésame		48	
Tourteaux de Sésame		51	
Graines de Coton	30	57	2
Huile de Coton		15	
Tourteaux de Coton		50	

LÉGUMES ET MELONS			
Courges et Autres Cucurb			10
FRUITS ET BAIES			
Bananes			10
Plantains			10
Oranges			10
Citrons et Limes			10
Pamplemousses+Pomelos			10
Boissons Ferm. Exc Vin			5
Mangues			10
Avocats			10
Ananas			10
AUTRES CULTURES			
Fibres de Coton		43	
ANIMAUX D'ÉLEVAGE			
	Coefficient de natalité %	Coefficient d'abattages %	
Bovins		12	
Ovins		31	
Caprins		20	
Porcins		59	
Poules		102	
PRODUITS DE L'ÉLEVAGE			
VIANDE			
	Poids-vif moyen KG ou GR/AN	Poids moyen de la carcasse KG ou GR/AN	Poids de carcasse en % du poids-vif %
Bovins	280	180	64
Ovins	30	15	50
Caprins	34	17	50
Porcins	60	55	90
Poules	2000	1100	55
ABATS COMESTIBLES			
	Rendement par animal KG	Contenu d'abats dans le poids-vif %	
Abats Comestibles,Bovins	25	9	
Abats Comestibles Ovins	3	10	
Abats Comestib de Chèvre	1.7	5	
Abats Comestibl. de Porc	2.6	4.5	
GRAISSES D'ABATTAGE			
	Rendement par animal KG	Contenu de graisses dans le poids-vif %	
Graisse de Bovins	5	1.8	

Graisse d'Ovins	0.5	1.7	
Graisse de Caprins	0.4	1.3	
Graisse de Porc	3	7.9	
CUIRS ET PEAUX			
	Poids moyen par	Contenu de peaux	
	unité fraîche	dans le poids-vif	
	KG ou GR	%	
Peaux Fraîches de Bovins	22	7.9	
Peaux Fraîches d'Ovins	1.5	5	
Peaux Fraîches Caprins	1.1	3.2	
LAIT			
	Rendement par	Coefficients	Déchets des
	femelle laitière	d'extraction	disponibilités
	KG	%	%
Lait de Vache, Ent, Frai	100		5
OEUFS			
	Rendement par	Oeufs à couvrir %	Poids moyen
	pondeuse	de la production	d'un oeuf
	KG	%	GR
Oeufs de Poule	1.8	12	40
MIEL			
	Rendement en		
	miel par ruche		
	KG		
Miel	15		

TCHAD

CULTURES ET PRODUITS DÉRIVÉS

	Taux d'ensemencement KG/HA	Coefficients d'extraction %	Déchets des disponibilités %
CÉRÉALES			
Blé	49		2.2
Farine de Blé		75	2
Son de Blé		22	
Riz, Paddy	72		4
Riz usiné		67	2.2
Son de Riz		8	
Maïs	30		9.1
Farine de Maïs		90	2
Son de Maïs		7	
Millet	15		10
Farine de Millet		85	2
Son de Millet		10	
Sorgho	15		10
Farine de Sorgho		74	2
Son de Sorgho		15	
Céréales Nda	25		10
RACINES ET TUBERCULES			
Pommes de Terre	500		15
Patates Douces			15
Manioc			5
Taros (Colocases)	200		15
Ignames			15
LÉGUMINEUSES SÈCHES			
Haricots Secs	50		10
Légumineuses Sèches Nda	40		10
CULTURES SACCHARIFÈRES			
Sucre de Canne (Brut)		10	
Sucre Raffiné		92	
Mélasses		3.5	
Bagasse		25	
CULTURES OLÉIFÈRES			
Arachides Non décortiq	69		7.2
Arachides décortiquées		70	
Huile d'Arachide		39	
Tourteaux d'Arachides		61	
Graines de Sésame	10		10
Huile de Sésame		40	
Tourteaux de Sésame		60	
Graines de Coton	60	58	
Huile de Coton		19	

Tourteaux de Coton	45		
LÉGUMES ET MELONS			
Oignons Secs	10		
Légumes Frais Nda	10		
Légumes En Cons Tempor	100		
FRUITS ET BAIES			
Mangues	15		
Dattes	10		
Fruits Frais Nda	10		
AUTRES CULTURES			
Fibres de Coton	38		
ANIMAUX D'ÉLEVAGE			
	Coefficient de natalité	Coefficient d'abattages	
	%	%	
Bovins	65	7	
Ovins		30	
Caprins		29	
Porcins		75	
Poules		133	
PRODUITS DE L'ÉLEVAGE			
VIANDE			
	Poids-vif moyen KG ou GR/AN	Poids moyen de la carcasse KG ou GR/AN	Poids de carcasse en % du poids-vif %
Bovins	283	141	50
Ovins	40	18	45
Caprins	26	13	50
Porcins	35	25	71
Poules	1000	700	70
Chevaux	210	100	47
Chameaux	360	180	50
ABATS COMESTIBLES			
	Rendement par animal KG	Contenu d'abats dans le poids-vif %	
Abats Comestibles,Bovins	24	8.5	
Abats Comestibles Ovins	2.6	6.5	
Abats Comestib de Chèvre	2.2	8.5	
GRAISSES D'ABATTAGE			
	Rendement par animal KG	Contenu de graisses dans le poids-vif %	
Graisse de Bovins	4	1.4	
Graisse d'Ovins	0.4	1	
Graisse de Caprins	0.3	1.2	

CUIRS ET PEAUX

	Poids moyen par unité fraîche	Contenu de peaux dans le poids-vif
	KG ou GR	%
Peaux Fraîches de Bovins	22	7.8
Peaux Fraîches d'Ovins	3	7.5
Peaux Fraîches Caprins	2.4	9.2

LAIT

	Rendement par femelle laitière	Coefficients d'extraction	Déchets des disponibilités
	KG	%	%
Lait de Vache, Ent, Frai	270		5
Beurre de Lait de Vache		5	
Lait de Brebis	25		
Lait de Chèvre	40		
Lait de Chameau	800		

OEUFS

	Rendement par pondeuse	Oeufs à couvrir % de la production	Poids moyen d'un oeuf
	KG	%	GR
Oeufs de Poule	1.8	10	45

MIEL

	Rendement en miel par ruche
	KG
Miel	8

COMORES**CULTURES ET PRODUITS DÉRIVÉS**

	Taux d'ensemencement KG/HA	Coefficients d'extraction %	Déchets des disponibilités %
CÉRÉALES			
Farine de Blé			1
Riz, Paddy	130		6
Riz usiné		67	
Son de Riz		8	
Maïs	25		7
Farine de Maïs		90	1
Son de Maïs		8	
RACINES ET TUBERCULES			
Patates Douces			5
Manioc			3
LÉGUMINEUSES SÈCHES			
Légumineuses Sèches Nda	60		5
CULTURES OLÉIFÈRES			
Noix de Coco			5
Coprah		21	
Huile de Coprah		60	
Tourteaux de Coprah		35	
LÉGUMES ET MELONS			
Légumes Frais Nda			10
FRUITS ET BAIES			
Bananes			5
Fruits Frais Nda			10
STIMULANTS ET BOISSONS			
Pâte de Cacao		80	

ANIMAUX D'ÉLEVAGE

	Coefficient de natalité %	Coefficient d'abattages %
Bovins		18
Ovins		32
Caprins		20
Poules		136

PRODUITS DE L'ÉLEVAGE

VIANDE			
	Poids-vif moyen	Poids moyen de la carcasse	Poids de carcasse en % du poids-vif

	KG ou GR/AN	KG ou GR/AN	%
Bovins	220	110	50
Ovins	30	15	50
Caprins	21	10	47
Poules	1100	800	72
ABATS COMESTIBLES			
	Rendement	Contenu d'abats	
	par animal	dans le poids-vif	
	KG	%	
Abats Comestibles, Bovins	20	9.1	
Abats Comestibles Ovins	3	10	
Abats Comestib de Chèvre	2	9.5	
GRAISSES D'ABATTAGE			
	Rendement	Contenu de graisses	
	par animal	dans le poids-vif	
	KG	%	
Graisse de Bovins	5	2.3	
Graisse d'Ovins	0.5	1.7	
Graisse de Caprins	0.4	1.9	
CUIRS ET PEAUX			
	Poids moyen par	Contenu de peaux	
	unité fraîche	dans le poids-vif	
	KG ou GR	%	
Peaux Fraîches de Bovins	20	9.1	
Peaux Fraîches d'Ovins	3	10	
Peaux Fraîches Caprins	2.5	11	
LAIT			
	Rendement par	Coefficients	Déchets des
	femelle laitière	d'extraction	disponibilités
	KG	%	%
Lait de Vache, Ent, Frai	500		5
OEUFS			
	Rendement par	Oeufs à couvrir %	Poids moyen
	pondeuse	de la production	d'un oeuf
	KG	%	GR
Oeufs de Poule	4	6	40

CONGO, RÉPUBLIQUE DE**CULTURES ET PRODUITS DÉRIVÉS**

	Taux d'ensemencement KG/HA	Coefficients d'extraction %	Déchets des disponibilités %
CÉRÉALES			
Farine de Blé		75	2.2
Son de Blé		18	
Riz, Paddy	40		5
Riz décortiqué		70	
Riz usiné			2
Maïs	15		5
Farine de Maïs		95	
Son de Maïs		3	
RACINES ET TUBERCULES			
Pommes de Terre	1000		10
Patates Douces			10
Manioc			3.4
Farine de Manioc		30	
Ignames			10
Tubercules+Racines Nda			11
LÉGUMINEUSES SÈCHES			
Haricots Secs	40		5
Pois Secs	50		5
CULTURES SACCHARIFÈRES			
Canne à sucre			4.9
Sucre de Canne (Brut)		9.3	
Sucre Raffiné		92	
Mélasses		4	
Bagasse		25	
CULTURES OLÉIFÈRES			
Arachides Non décortiq	70		3
Arachides décortiquées		70	
Huile d'Arachide		40	
Tourteaux d'Arachides		54	
Palmistes		3.3	
Huile de Palme		18	
Graines de Sésame	8		
LÉGUMES ET MELONS			
Tomates			10
Oignons Secs			10
Légumes Frais Nda			10
Légumes Cons Au Vinaigre		100	
FRUITS ET BAIES			
Bananes			10
Plantains			10

Oranges	10
Citrons et Limes	6
Raisins	5
Avocats	10
Ananas	10
Fruits Frais Nda	10

ANIMAUX D'ÉLEVAGE

	Coefficient de natalité %	Coefficient d'abattages %
Bovins		15
Ovins		12
Caprins		29
Porcins		79
Poules		227

PRODUITS DE L'ÉLEVAGE**VIANDE**

	Poids-vif moyen KG ou GR/AN	Poids moyen de la carcasse KG ou GR/AN	Poids de carcasse en % du poids-vif %
Bovins	312	156	50
Ovins	22	10	45
Caprins	20	9	45
Porcins	80	56	70
Poules	1200	1000	83

ABATS COMESTIBLES

	Rendement par animal KG	Contenu d'abats dans le poids-vif %
Abats Comestibles, Bovins	20	6.4
Abats Comestibles Ovins	2	9.1
Abats Comestib de Chèvre	1.8	9
Abats Comestibl. de Porc	2.5	3.1

GRAISSES D'ABATTAGE

	Rendement par animal KG	Contenu de graisses dans le poids-vif %
Graisse de Bovins	3	1
Graisse d'Ovins	0.3	1.4
Graisse de Caprins	0.3	1.5
Graisse de Porc	4	5

CUIRS ET PEAUX

	Poids moyen par unité fraîche KG ou GR	Contenu de peaux dans le poids-vif %
--	--	--

Peaux Fraîches de Bovins	22	7.1	
Peaux Fraîches d'Ovins	1.2	5.5	
Peaux Fraîches Caprins	1.8	9	
LAIT			
	Rendement par	Coefficients	Déchets des
	femelle laitière	d'extraction	disponibilités
	KG	%	%
Lait de Vache, Ent, Frai	500		
OEUFS			
	Rendement par	Oeufs à couvrir %	Poids moyen
	pondeuse	de la production	d'un oeuf
	KG	%	GR
Oeufs de Poule	1.5	21	33

CÔTE D'IVOIRE

CULTURES ET PRODUITS DÉRIVÉS

	Taux d'ensemencement KG/HA	Coefficients d'extraction %	Déchets des disponibilités %
CÉRÉALES			
Farine de Blé		75	2
Son de Blé		18	
Riz, Paddy	109		15
Riz décortiqué		65	
Riz usiné		60	0.5
Son de Riz		10	
Maïs	30		15
Farine de Maïs		90	2
Son de Maïs		7	
Millet	12		10
Farine de Millet		85	2
Son de Millet		10	
Sorgho	15		10
Farine de Sorgho		85	2
Son de Sorgho		10	
Fonio	25		10
Farine de Fonio		65	2
Son de Fonio		15	
Céréales Nda			3.5
RACINES ET TUBERCULES			
Pommes de Terre			2
Patates Douces			15
Manioc			10
Farine de Manioc		25	
Taros (Colocases)	262		10
Ignames	1932		20
LÉGUMINEUSES SÈCHES			
Légumineuses Sèches Nda	60		5
CULTURES SACCHARIFÈRES			
Canne à sucre			1.9
Sucre de Canne (Brut)		10	
Sucre Raffiné		92	
Mélasses		4.3	
Bagasse		25	
FRUITS À COQUE			
Noix du Brésil			5
CULTURES OLÉIFÈRES			
Graines de Soja	110		5
Arachides Non décortiq	80		5
Arachides décortiquées		65	5

Huile d' Arachide		45	
Tourteaux d' Arachides		54	
Noix de Coco desséchées		25	
Coprah		20	
Huile de Coprah		64	
Tourteaux de Coprah		35	
Palmistes		2.9	
Huile de Palme		21	
Huile de Palmiste		45	
Tourteaux de Palmiste		54	
Beurre de Karité		20	
Graines de Sésame	10		5
Graines de Coton	25	51	
Huile de Coton		18	
Tourteaux de Coton		45	
LÉGUMES ET MELONS			
Tomates			15
Pâte de Tomate		30	
Aubergines			20
Poivrons			10
Oignons+Echalotes Frais			10
Maïs Vert			10
Légumes Frais Nda			10
FRUITS ET BAIES			
Bananes			10
Plantains			20
Oranges			10
Agrumes Nda			14
Mangues			5
Avocats			10
Ananas			7
Ananas en Boîte		8.8	
Jus d' Ananas		50	
Fruits Tropic Frais Nda			10
Fruits Frais Nda			10
STIMULANTS ET BOISSONS			
Café Torréfié		80	
Succédanés Du Café		20	
Extraits de Café		36	
Fèves de Cacao			5.2
Pâte de Cacao		80	
Coque+Décht Cacao		20	
Beurre Graisse de Cacao		47	
Poudre de Cacao		53	
Chocolat et Aut Prep		470	
AUTRES CULTURES			
Fibres de Coton		44	
ANIMAUX D'ÉLEVAGE			
	Coefficient de natalité	Coefficient d'abattages	

	%	%
Bovins		11
Ovins		32
Caprins		31
Porcins		84
Poules		156

PRODUITS DE L'ÉLEVAGE**VIANDE**

	Poids-vif moyen KG ou GR/AN	Poids moyen de la carcasse KG ou GR/AN	Poids de carcasse en % du poids-vif %
Bovins	274	137	50
Ovins	20	10	50
Caprins	20	10	50
Porcins	62	50	80
Poules	1300	1100	84

ABATS COMESTIBLES

	Rendement par animal KG	Contenu d'abats dans le poids-vif %
Abats Comestibles, Bovins	31	11
Abats Comestibles Ovins	2.5	12
Abats Comestib de Chèvre	2.5	12
Abats Comestibl. de Porc	2.5	4

GRAISSES D'ABATTAGE

	Rendement par animal KG	Contenu de graisses dans le poids-vif %
Graisse de Bovins	4	1.5
Graisse d'Ovins	0.3	1.5
Graisse de Caprins	0.3	1.5
Graisse de Porc	3	4.8

CUIRS ET PEAUX

	Poids moyen par unité fraîche KG ou GR	Contenu de peaux dans le poids-vif %
Peaux Fraîches de Bovins	18	6.6
Peaux Fraîches d'Ovins	2.5	12
Peaux Fraîches Caprins	2.5	12

LAIT

	Rendement par femelle laitière KG	Coefficients d'extraction %	Déchets des disponibilités %
Lait de Vache, Ent, Frai	164		5

OEUFS

	Rendement par	Oeufs à couvrir %	Poids moyen
	pondeuse	de la production	d'un oeuf
	KG	%	GR
Oeufs de Poule	2	18	45

DJIBOUTI**CULTURES ET PRODUITS DÉRIVÉS**

	Taux d'ensemencement KG/HA	Coefficients d'extraction %	Déchets des disponibilités %
CÉRÉALES			
Farine de Blé		80	4.5
Son de Blé		20	
Maïs	37		7.4
Farine de Maïs		75	1
Son de Maïs		20	
Farine de Sorgho		80	1
Son de Sorgho		15	
CULTURES SACCHARIFÈRES			
Sucre de Canne (Brut)		10	
Sucre Raffiné		92	
Mélasses		5	
LÉGUMES ET MELONS			
Choux			5
Laitue			7.9
Tomates			5
Aubergines			2
Oignons+Echalotes Frais			2
Carottes			7.9
Légumes Frais Nda			10
Pastèques			10
Cantaloups et Autr Melon			10
FRUITS ET BAIES			
Bananes			5
Pommes			5
Raisins			1.1
Dattes			5

ANIMAUX D'ÉLEVAGE

	Coefficient de natalité %	Coefficient d'abattages %
Bovins		25
Ovins		43
Caprins		36

PRODUITS DE L'ÉLEVAGE

VIANDE			
	Poids-vif	Poids moyen	Poids de carcasse

	moyen	de la carcasse	en % du poids-vif
	KG ou GR/AN	KG ou GR/AN	%
Bovins	240	110	45
Ovins	21	10	49
Caprins	27	12	46
Chameaux	340	150	44
ABATS COMESTIBLES			
	Rendement	Contenu d'abats	
	par animal	dans le poids-vif	
	KG	%	
Abats Comestibles, Bovins	20	8.3	
Abats Comestibles Ovins	2	9.5	
Abats Comestib de Chèvre	2.5	9.3	
Abats Comestibl Chameau	25	7.4	
GRAISSES D'ABATTAGE			
	Rendement	Contenu de graisses	
	par animal	dans le poids-vif	
	KG	%	
Graisse de Bovins	4	1.7	
Graisse d'Ovins	0.5	2.4	
Graisse de Caprins	0.5	1.9	
Graisse de Chameau	10	2.9	
CUIRS ET PEAUX			
	Poids moyen par	Contenu de peaux	
	unité fraîche	dans le poids-vif	
	KG ou GR	%	
Peaux Fraîches de Bovins	20	8.3	
Peaux Fraîches d'Ovins	2	9.5	
Peaux Fraîches Caprins	2.5	9.3	
Peaux Fraîches Chameau	30	8.8	
LAIT			
	Rendement par	Coefficients	Déchets des
	femelle laitière	d'extraction	disponibilités
	KG	%	%
Lait de Vache, Ent, Frai	350		5
Lait de Chameau	200		

EGYPT**CROPS AND DERIVED PRODUCTS**

	Seeding rates	Extraction rates	Waste of supply
	KG/HA	%	%
CEREALS			
Wheat	168		8.2
Flour of Wheat		82	2
Bran of Wheat		18	
Rice, Paddy	201		4
Rice, Husked		82	
Milled Paddy Rice		68	2
Bran of Rice		7.3	
Barley	154		6.1
Pot Barley		65	
Bran of Barley		20	
Malt of Barley		80	
Maize	40		8
Flour of Maize		94	2
Bran of Maize		5	
Maize Gluten		12	
Starch of Maize		74	
Sorghum	29		7.2
Flour of Sorghum		92	3
Bran of Sorghum		5	
ROOTS AND TUBERS			
Potatoes	1895		10
Sweet Potatoes			10
Taro (Coco Yam)	2085		10
PULSES			
Beans, Dry	150		
Broad Beans, Dry	150		5.1
Peas, Dry	130		5
Chick-Peas	100		3.2
Cow Peas, Dry	40		5.7
Lentils	100		6.7
Vetches	59		4
Lupins	117		5
Pulses Nes	69		5.3
SUGAR CROPS			
Sugar Cane			1
Cane Sugar		10	
Beet Sugar		14	
Sugar Refined		92	
Molasses		4.1	
Beet Pulp, Dry		5	

Bagasse	25	
NUTS		
Preprd Nuts(Excl.Grnuts)	80	
OIL-BEARING CROPS		
Oil of Soya Beans	18	
Cake of Soya Beans	80	
Groundnuts in Shell	62	3
Groundnuts Shelled	75	
Olives		3
Sunflower Seed	12	3.1
Oil of Sunflower Seed	29	
Cake of Sunflower Seed	50	
Sesame Seed	6.9	3.2
Cottonseed	166	59
Oil of Cotton Seed	18	1
Cake of Cotton Seed	45	
Linseed	137	7
Oil of Linseed	33	
Cake of Linseed	63	
VEGETABLES AND MELONS		
Cabbages		10
Artichokes		10
Lettuce		10
Spinach		10
Tomatoes		10
Cauliflower		10
Pumpkins, Squash, Gourds		10
Cucumbers and Gherkins		10
Eggplants		10
Chillies+Peppers, Green		10
Onions, Dry		10
Garlic		11
Beans, Green		10
Peas, Green		10
Broad Beans, Green		10
Carrots		10
Vegetables Fresh Nes		10
Vegetables Dehydrated	20	
Vegetables Pr by Vinegar	80	
Vegetables Prepared Nes	80	
Vegetables Frozen	80	
Watermelons		10
Cantaloupes+Oth Melons		10
FRUITS AND BERRIES		
Bananas		10
Oranges		10
Tang.Mand.Clement.Satsma		10
Lemons and Limes		10
Grapefruit and Pomelo		10
Citrus Fruit Nes		10
Apples		10
Pears		10

Apricots			10
Peaches and Nectarines			10
Plums			10
Grapes			10
Wine	65		
Figs			10
Mangoes			10
Dates			10
Mango Juice	12		
Mango Pulp	70		
Fruit Fresh Nes			10
STIMULANTS AND BEVERAGES			
Cocoa Paste	80		
Cocoa Husks+Shell	20		
Cocoa Butter	47		
Cocoa Powder and Cake	53		
Chocolate Products Nes	470		
OTHER CROPS			
Cotton Lint	37		
LIVESTOCK NUMBERS			
	Birth rate	Take-off rate	
	%	%	
Cattle	68	42	
Buffaloes	79	42	
Sheep		60	
Goats		84	
Pigs		243	
Chickens		381	
Turkeys		105	
Rabbits		688	
LIVESTOCK PRODUCTS			
MEAT			
	Average	Average	Carcass weight as
	live weight	carcass weight	% of live weight
	KG or GR/AN	KG or GR/AN	%
Cattle	247	150	60
Buffaloes	285	136	47
Sheep	54	24	45
Goats	38	18	48
Pigs	55	43	78
Chickens	1340	1082	80
Ducks		2600	
Geese		4200	
Turkeys	6700	5000	74
Camels	584	279	47
Rabbits	1800	1200	66

EDIBLE OFFALS

	Yield per	Offals content
	animal	of live weight
	KG	%
Offals of Cattle, Edible	20	8.1
Offals of Buffalo, Edible	21	7.5
Offals of Sheep, Edible	3	5.6
Offals of Goats, Edible	3	7.9
Offals of Pigs, Edible	4	7.3
Offals of Camel, Edible	25	4.3

SLAUGHTER FATS

	Yield per	Fats content
	animal	of live weight
	KG	%
Fat of Cattle	3.9	1.6
Fat of Buffalo	3.8	1.3
Fat of Sheep	0.8	1.5
Fat of Goats	0.5	1.3
Fat of Pigs	5	9.1
Fat of Camels	10	1.8

HIDES AND SKINS

	Average fresh	Hides content
	weight per piece	of live weight
	KG or GR	%
Cattle Hides, Fresh	15	6.3
Buffalo Hides, Fresh	15	5.3
Sheepskins, Fresh	3	5.6
Goatskins, Fresh	2.5	6.6
Camel Hides, Fresh	20	3.5
Rabbit Skins	400	22

MILK

	Yield per	Extraction rates	Waste of supply
	milking animal		
	KG	%	%
Cow Milk, Whole, Fresh	935		5
Butter of Cow Milk		5	
Cheese (Whole Cow Milk)		25	
Buffalo Milk	1032		
Butter of Buffalo Milk		6.5	
Cheese of Buffalo Milk		25	
Sheep Milk	49		
Goat Milk	12		

EGGS

	Yield per	Hatching eggs as	Average weight
	layer	% of production	of an egg
	KG	%	GR
Hen Eggs	8	12	40

WOOL		
	Yield per	Clean yield of
	sheep shorn	greasy wool
	KG	%
Wool, Greasy	1.7	44
HONEY		
	Honey yield	
	per beehive	
	KG	
Honey	6.5	

GUINEA ECUATORIAL**CULTIVOS Y PRODUCTOS DERIVADOS**

	Densidad de siembra KG/HA	Coeficientes de extracción %	Desperdicios del suministro %
RAÍCES Y TUBÉRCULOS			
Batatas (Camotes)			10
Yuca (Mandioca)			15
CULTIVOS OLEÍFEROS			
Almendras de Palma		7.5	
Aceite de Palma		12	
Aceite de Almendras Palm		45	
Tortas de Almendras Palm		50	
FRUTAS Y BAYAS			
Bananos			10

GANADERÍA

	Coeficiente de natalidad %	Coeficiente de matanzas %
Ganado vacuno		8.2
Ovinos		21
Caprinos		39
Cerdos		51
Gallinas		87

PRODUCTOS PECUARIOS

CARNE			
	Peso medio en vivo KG o GR/AN	Peso medio de la canal KG o GR/AN	Peso de la canal % peso en vivo %
Ganado vacuno	220	110	50
Ovinos	22	11	50
Caprinos	22	11	50
Cerdos	60	45	75
Gallinas	1100	800	72

DESPOJOS COMESTIBLES

	Rendimiento por animal KG	Contenido de despojos en el peso vivo %
Despojos Comest Vacunos	20	9.1
Despojos Comestib Ovinos	2	9.1

Despojos Comestib Cabra	2	9.1	
Despojos Comestibl Cerdo	5	8.3	
GRASAS DE MATADERO			
	Rendimiento	Contenido de	
	por animal	grasas en	
		el peso vivo	
	KG	%	
Grasas de Vacunos	4	1.8	
Grasas de Ovinos	0.5	2.3	
Grasas de Cabra	0.4	1.8	
Grasas de Cerdo	4	6.7	
CUEROS Y PIELES			
	Peso medio por	Contenido de pieles	
	pieza fresca	en el peso vivo	
	KG o GR	%	
Cueros Frescos Vacunos	20	9.1	
Pieles Frescas de Oveja	3	13	
Pieles Frescas de Cabra	2.5	11	
HUEVOS			
	Rendimiento por	Huevos incubados	Peso medio
	ponedora	% de la producción	de un huevo
	KG	%	GR
Huevos de Gallina	1.5		38

ERITREA**CROPS AND DERIVED PRODUCTS**

	Seeding rates KG/HA	Extraction rates %	Waste of supply %
CEREALS			
Wheat	130		7.3
Flour of Wheat		90	
Bran of Wheat		8	
Barley	150		5.6
Pot Barley		85	
Bran of Barley		12	
Malt of Barley		70	
Maize	28		7
Flour of Maize		95	
Bran of Maize		3	
Millet	5		8.5
Flour of Millet		92	
Bran of Millet		8	
Sorghum	11		7.2
Flour of Sorghum		90	
Bran of Sorghum		10	
Cereals Nes	24		6.1
ROOTS AND TUBERS			
Potatoes	2000		5
Roots and Tubers Nes			5
PULSES			
Broad Beans, Dry	90		5
Peas, Dry	65		5
Chick-Peas	70		5
Lentils	40		5
Vetches	90		5
Pulses Nes	60		5
OIL-BEARING CROPS			
Groundnuts in Shell	155		2
Groundnuts Shelled		72	
Sesame Seed	4.8		3.2
Oil of Sesame Seed		48	
Cake of Sesame Seed		50	
Linseed	28		
Oil of Linseed		34	
Cake of Linseed		45	
VEGETABLES AND MELONS			
Vegetables Fresh Nes			10
FRUITS AND BERRIES			
Fruit Fresh Nes			10

LIVESTOCK NUMBERS

Birth rate

Take-off rate

%

%

Cattle

7.4

Sheep

33

Goats

38

Chickens

161

LIVESTOCK PRODUCTS**MEAT**

Average

Average

Carcass weight as

live weight

carcass weight

% of live weight

KG or GR/AN

KG or GR/AN

%

Cattle

213

106

49

Sheep

21

9.8

46

Goats

18

8.4

46

Chickens

1224

780

63

Camels

300

120

40

EDIBLE OFFALS

Yield per

Offals content

animal

of live weight

KG

%

Offals of Cattle, Edible

22

10

Offals of Sheep, Edible

2

9.5

Offals of Goats, Edible

3

16

Offals of Camel, Edible

30

10

SLAUGHTER FATS

Yield per

Fats content

animal

of live weight

KG

%

Fat of Cattle

4

1.9

Fat of Sheep

0.3

1.4

Fat of Goats

0.4

2.2

Fat of Camels

3

1

HIDES AND SKINS

Average fresh

Hides content

weight per piece

of live weight

KG or GR

%

Cattle Hides, Fresh

21

9.8

Sheepskins, Fresh

1

4.7

Goatskins, Fresh

1

5.5

Camel Hides, Fresh

20

6.7

MILK

Yield per

Extraction rates

Waste of supply

milking animal			
	KG	%	%
Cow Milk, Whole, Fresh	192		
Butter of Cow Milk		5	
Ghee (From Cow Milk)		5	
Cheese (Whole Cow Milk)		20	
Sheep Milk	25		
Goat Milk	50		
Camel Milk	340		
EGGS			
	Yield per layer	Hatching eggs as % of production	Average weight of an egg
	KG	%	GR
Hen Eggs	2.3	8	39
WOOL			
	Yield per sheep shorn	Clean yield of greasy wool	
	KG	%	
Wool, Greasy	0.5	49	

ETHIOPIA**CROPS AND DERIVED PRODUCTS**

	Seeding rates KG/HA	Extraction rates %	Waste of supply %
CEREALS			
Wheat	150		6.2
Flour of Wheat		90	
Bran of Wheat		8	
Barley	90		1.5
Pot Barley		85	
Bran of Barley		12	
Malt of Barley		70	
Maize	27		11
Flour of Maize		95	
Bran of Maize		3	
Oats	80		8.1
Oats, Rolled		70	
Bran of Oats		20	
Millet	8		5
Flour of Millet		92	
Bran of Millet		8	
Sorghum	10		5.6
Flour of Sorghum		90	
Bran of Sorghum		10	
Cereals Nes	24		4.2
ROOTS AND TUBERS			
Potatoes	1900		5
Yams	404		10
Roots and Tubers Nes			10
PULSES			
Beans, Dry	105		20
Broad Beans, Dry	150		5
Peas, Dry	225		5
Chick-Peas	100		5
Lentils	95		5
Vetches	80		5
Pulses Nes	60		5
SUGAR CROPS			
Cane Sugar		11	
Sugar Refined		92	
Molasses		3.4	
Bagasse		25	
OIL-BEARING CROPS			
Soybeans	20		5
Groundnuts in Shell	95		2

Groundnuts Shelled		72
Oil of Groundnuts		45
Cake of Groundnuts		53
Castor Beans	25	
Oil of Castor Beans		45
Rapeseed	11	
Oil of Rapeseed		32
Cake of Rapeseed		63
Safflower Seed	20	
Oil of Safflower		25
Cake of Safflower		58
Sesame Seed	8	
Cottonseed	30	65
Oil of Cotton Seed		13
Cake of Cotton Seed		55
Linseed	45	
Oil of Linseed		34
Cake of Linseed		45
VEGETABLES AND MELONS		
Cabbages	0.4	10
Tomatoes	0.9	10
Onions, Dry	5.5	5
Vegetables Fresh Nes		10
Vegetables Pr by Vinegar		100
Vegetables Prepared Nes		80
Vegetables Frozen		100
Veg. in Temp Preservativ		100
FRUITS AND BERRIES		
Bananas	1920	20
Oranges	480	10
Tang.Mand.Clement.Satsma		10
Lemons and Limes		10
Wine		75
Fruit Fresh Nes		10
OTHER CROPS		
Cotton Lint		32
Cotton Linter		4
LIVESTOCK NUMBERS		
	Birth rate	Take-off rate
	%	%
Cattle		7
Sheep		33
Goats		38
Pigs		115
Chickens		165
LIVESTOCK PRODUCTS		
MEAT		

	Average live weight KG or GR/AN	Average carcass weight KG or GR/AN	Carcass weight as % of live weight %
Cattle	250	110	44
Sheep	20	10	50
Goats	18	10	55
Pigs	65	50	77
Chickens	1256	800	64
Camels	300	120	40
EDIBLE OFFALS			
	Yield per animal KG	Offals content of live weight %	
Offals of Cattle, Edible	22	8.8	
Offals of Sheep, Edible	2.6	12	
Offals of Goats, Edible	3.1	16	
Offals of Pigs, Edible	2.4	3.7	
Offals of Camel, Edible	30	10	
SLAUGHTER FATS			
	Yield per animal KG	Fats content of live weight %	
Fat of Cattle	4.5	1.8	
Fat of Sheep	0.3	1.4	
Fat of Goats	0.4	2.2	
Fat of Pigs	3.6	5.5	
Fat of Camels	3.6	1.2	
HIDES AND SKINS			
	Average fresh weight per piece KG or GR	Hides content of live weight %	
Cattle Hides, Fresh	16	6.4	
Sheepskins, Fresh	2.5	12	
Goatskins, Fresh	2.5	13	
Camel Hides, Fresh	16	5.3	
MILK			
	Yield per milking animal KG	Extraction rates %	Waste of supply %
Cow Milk, Whole, Fresh	206		3
Butter of Cow Milk		5	
Ghee (From Cow Milk)		5	
Cheese (Whole Cow Milk)		15	
Sheep Milk	25		
Goat Milk	50		
Camel Milk	339		
EGGS			

	Yield per	Hatching eggs as	Average weight
	layer	% of production	of an egg
	KG	%	GR
Hen Eggs	2.3	8	45
WOOL			
	Yield per	Clean yield of	
	sheep shorn	greasy wool	
	KG	%	
Wool, Greasy	0.5	52	
HONEY			
	Honey yield		
	per beehive		
	KG		
Honey	16		

GABON**CULTURES ET PRODUITS DÉRIVÉS**

	Taux d'ensemencement KG/HA	Coefficients d'extraction %	Déchets des disponibilités %
CÉRÉALES			
Blé			5
Farine de Blé		70	5
Son de Blé		25	
Riz, Paddy	100		5
Riz usiné		67	3
Son de Riz		10	
Maïs	30		5
Farine de Maïs		90	
Son de Maïs		8	
RACINES ET TUBERCULES			
Pommes de Terre			5
Patates Douces			5
Manioc			44
Farine de Manioc		25	10
Taros (Colocases)	500		29
Ignames			53
LÉGUMINEUSES SÈCHES			
Légumineuses Sèches Nda	30		1
CULTURES SACCHARIFÈRES			
Sucre de Canne (Brut)		9.7	
Sucre Raffiné		92	
Mélasses		3.5	
Bagasse		25	
CULTURES OLÉIFÈRES			
Graines de Soja	44		3
Huile de Soja		16	
Tourteaux de Soja		80	
Arachides Non décortiq	90		7
Arachides décortiquées		70	
Palmistes		2	
Huile de Palme		17	2.1
LÉGUMES ET MELONS			
Légumes Frais Nda			10
FRUITS ET BAIES			
Bananes			10
Plantains			26
Agrumes Nda			10
Ananas			5
Fruits Frais Nda			10

ANIMAUX D'ÉLEVAGE

	Coefficient de natalité %	Coefficient d'abattages %
Bovins		17
Ovins		29
Caprins		29
Porcins		51
Poules		139
Lapins		500

PRODUITS DE L'ÉLEVAGE**VIANDE**

	Poids-vif moyen KG ou GR/AN	Poids moyen de la carcasse KG ou GR/AN	Poids de carcasse en % du poids-vif %
Bovins	265	132	49
Ovins	26	12	46
Caprins	24	10	41
Porcins	40	28	70
Poules	1100	800	72
Lapins	1650	1200	72

ABATS COMESTIBLES

	Rendement par animal KG	Contenu d'abats dans le poids-vif %
Abats Comestibles, Bovins	30	11
Abats Comestibles Ovins	3	11
Abats Comestib de Chèvre	2.8	11
Abats Comestibl. de Porc	2.5	6.3

GRAISSES D'ABATTAGE

	Rendement par animal KG	Contenu de graisses dans le poids-vif %
Graisse de Bovins	4.5	1.7
Graisse d'Ovins	0.5	1.9
Graisse de Caprins	0.4	1.7
Graisse de Porc	1.5	3.8

CUIRS ET PEAUX

	Poids moyen par unité fraîche KG ou GR	Contenu de peaux dans le poids-vif %
Peaux Fraîches de Bovins	25	9.4
Peaux Fraîches d'Ovins	2.8	10
Peaux Fraîches Caprins	2.5	10
Peaux de Lapin	400	24

LAIT			
	Rendement par	Coefficients	Déchets des
	femelle laitière	d'extraction	disponibilités
	KG	%	%
Lait de Vache, Ent, Frai	250		5
OEUFs			
	Rendement par	Oeufs à couvrir %	Poids moyen
	pondeuse	de la production	d'un oeuf
	KG	%	GR
Oeufs de Poule	3.1	15	46

GAMBIA**CROPS AND DERIVED PRODUCTS**

	Seeding rates	Extraction rates	Waste of supply
	KG/HA	%	%
CEREALS			
Flour of Wheat		95	2
Bran of Wheat		3	
Rice, Paddy	70		4.5
Milled Paddy Rice		63	2.1
Bran of Rice		8	
Maize	30		6.9
Flour of Maize		90	2
Bran of Maize		5	
Millet	8		10
Flour of Millet		85	2
Bran of Millet		8	
Sorghum	10		10
Flour of Sorghum		85	2
Bran of Sorghum		10	
Flour of Fonio		66	
Bran of Fonio		8	
ROOTS AND TUBERS			
Cassava			5
PULSES			
Pulses Nes	40		2
OIL-BEARING CROPS			
Groundnuts in Shell	125		4.8
Groundnuts Shelled		72	
Oil of Groundnuts		46	
Cake of Groundnuts		54	
Palm Kernels		5.7	
Oil of Palm		7.7	
Cottonseed		64	
VEGETABLES AND MELONS			
Vegetables Fresh Nes			10
FRUITS AND BERRIES			
Fruit Fresh Nes			10
OTHER CROPS			
Cotton Lint		44	

LIVESTOCK NUMBERS

	Birth rate	Take-off rate
	%	%

Cattle	54	7.8
Sheep	45	30
Goats	52	30
Pigs		64
Chickens		152

LIVESTOCK PRODUCTS**MEAT**

	Average live weight KG or GR/AN	Average carcass weight KG or GR/AN	Carcass weight as % of live weight %
Cattle	240	120	50
Sheep	22	11	50
Goats	22	11	50
Pigs	50	40	80
Chickens	1380	1000	72

EDIBLE OFFALS

	Yield per animal KG	Offals content of live weight %
Offals of Cattle, Edible	23	9.6
Offals of Sheep, Edible	2.6	12
Offals of Goats, Edible	2.6	12
Offals of Pigs, Edible	2	4

SLAUGHTER FATS

	Yield per animal KG	Fats content of live weight %
Fat of Cattle	3.5	1.5
Fat of Sheep	0.4	1.8
Fat of Goats	0.3	1.4
Fat of Pigs	2.5	5

HIDES AND SKINS

	Average fresh weight per piece KG or GR	Hides content of live weight %
Cattle Hides, Fresh	14	5.8
Sheepskins, Fresh	1.4	6.4
Goatskins, Fresh	1.4	6.4

MILK

	Yield per milking animal KG	Extraction rates %	Waste of supply %
Cow Milk, Whole, Fresh	175		5

EGGS

	Yield per	Hatching eggs as	Average weight
--	-----------	------------------	----------------

Technical Conversion Factors

	layer	% of production	of an egg
	<i>KG</i>	<i>%</i>	<i>GR</i>
Hen Eggs	3.3	15	50

GHANA			
CROPS AND DERIVED PRODUCTS			
	Seeding rates	Extraction rates	Waste of supply
	KG/HA	%	%
CEREALS			
Flour of Wheat		72	2
Bran of Wheat		25	
Rice, Paddy	55		15
Milled Paddy Rice		60	2.2
Bran of Rice		8	
Maize	30		15
Flour of Maize		90	2
Bran of Maize		7	
Millet	10		15
Flour of Millet		85	2
Bran of Millet		12	
Sorghum	10		15
Flour of Sorghum		85	2
Bran of Sorghum		12	
ROOTS AND TUBERS			
Potatoes			5
Cassava			25
Flour of Cassava		25	3
Cassava Tapioca		20	
Cassava Dried		30	
Cassava Starch		25	
Taro (Coco Yam)			20
Yams			15
PULSES			
Pulses Nes	15		5
SUGAR CROPS			
Sugar Cane			5
Sugar Refined		92	
Molasses		3.5	
Bagasse		25	
OIL-BEARING CROPS			
Groundnuts in Shell	80		2.8
Groundnuts Shelled		72	
Oil of Groundnuts		38	
Cake of Groundnuts		54	
Prepared Groundnuts		100	
Coconuts			19
Copra		16	
Oil of Coconuts		60	
Cake of Coconuts		35	

Palm Kernels	3.9		
Oil of Palm	11		
Oil of Palm Kernels	30		
Cake of Palm Kernels	50		
Butter of Karité Nuts	35		
Cottonseed	40	59	
VEGETABLES AND MELONS			
Tomatoes		10	
Eggplants		10	
Chillies+Peppers, Green		10	
Onions, Dry		10	
Okra		10	
FRUITS AND BERRIES			
Bananas		10	
Plantains		10	
Oranges		10	
Lemons and Limes		10	
Lemonjuice Single-Streng	37		
Mangoes		10	
Avocados		10	
Pineapples		10	
Pineapplejuice Sing-Stre	40		
Fruit Fresh Nes		10	
STIMULANTS AND BEVERAGES			
Coffee Extracts	33		
Cocoa Paste	80		
Cocoa Husks+Shell	20		
Cocoa Butter	52		
Cocoa Powder and Cake	47		
OTHER CROPS			
Cotton Lint	39		
LIVESTOCK NUMBERS			
	Birth rate	Take-off rate	
	%	%	
Cattle		14	
Sheep		24	
Goats		24	
Pigs		82	
Chickens		96	
LIVESTOCK PRODUCTS			
MEAT			
	Average	Average	Carcass weight as
	live weight	carcass weight	% of live weight
	KG or GR/AN	KG or GR/AN	%
Cattle	230	115	50
Sheep	22	11	50
Goats	20	9.5	47

Pigs	35	28	80
Chickens	1240	900	72
EDIBLE OFFALS			
	Yield per	Offals content	
	animal	of live weight	
	KG	%	
Offals of Cattle, Edible	25	10	
Offals of Sheep, Edible	2.2	10	
Offals of Goats, Edible	2	10	
Offals of Pigs, Edible	2	5.7	
SLAUGHTER FATS			
	Yield per	Fats content	
	animal	of live weight	
	KG	%	
Fat of Cattle	3.7	1.6	
Fat of Sheep	0.3	1.4	
Fat of Goats	0.3	1.5	
Fat of Pigs	2.5	7.1	
HIDES AND SKINS			
	Average fresh	Hides content	
	weight per piece	of live weight	
	KG or GR	%	
Cattle Hides, Fresh	14	6.3	
Sheepskins, Fresh	1.8	8.2	
Goatskins, Fresh	1.8	9	
MILK			
	Yield per	Extraction rates	Waste of supply
	milking animal		
	KG	%	%
Cow Milk, Whole, Fresh	130		5
EGGS			
	Yield per	Hatching eggs as	Average weight
	layer	% of production	of an egg
	KG	%	GR
Hen Eggs	2.7	10	41

GUINÉE

CULTURES ET PRODUITS DÉRIVÉS

	Taux d'ensemencement KG/HA	Coefficients d'extraction %	Déchets des disponibilités %
CÉRÉALES			
Farine de Blé			2
Riz, Paddy	50		20
Riz décortiqué		70	2
Riz usiné			2.1
Maïs	29		20
Farine de Maïs		90	2
Son de Maïs		7	
Millet	25		20
Farine de Millet		83	2
Son de Millet		10	
Sorgho	25		19
Farine de Sorgho		83	2
Son de Sorgho		10	
Fonio	14		19
Farine de Fonio		65	2
Son de Fonio		25	
RACINES ET TUBERCULES			
Patates Douces			14
Manioc			10
Taros (Colocases)	710		10
Ignames			15
LÉGUMINEUSES SÈCHES			
Légumineuses Sèches Nda	45		8
CULTURES SACCHARIFÈRES			
Canne à sucre			5
Sucre de Canne (Brut)		9.7	
Sucre Raffiné		92	
Mélasses		5	
Bagasse		25	
CULTURES OLÉIFÈRES			
Arachides Non décortiq	50		5
Arachides décortiquées		70	
Huile d'Arachide		45	
Tourteaux d'Arachides		50	
Coprah		20	
Huile de Coprah		60	
Tourteaux de Coprah		35	
Palmistes		6.5	
Huile de Palme		6.3	
Huile de Palmiste		46	

Tourteaux de Palmiste		50	
Graines de Sésame	10		
Graines de Coton	59	49	
LÉGUMES ET MELONS			
Maïs Vert			5
Légumes Frais Nda			10
FRUITS ET BAIES			
Bananes			29
Plantains			15
Agrumes Nda			10
Mangues			50
Ananas			8
Fruits Tropic Frais Nda			10
AUTRES CULTURES			
Fibres de Coton		41	
ANIMAUX D'ÉLEVAGE			
	Coefficient de natalité	Coefficient d'abattages	
	%	%	
Bovins		7	
Ovins		22	
Caprins		23	
Porcins		58	
Poules			
PRODUITS DE L'ÉLEVAGE			
VIANDE			
	Poids-vif moyen KG ou GR/AN	Poids moyen de la carcasse KG ou GR/AN	Poids de carcasse en % du poids-vif %
Bovins	250	109	43
Ovins	25	12	48
Caprins	25	16	64
Porcins	80	47	59
Poules	1200	900	75
ABATS COMESTIBLES			
	Rendement par animal KG	Contenu d'abats dans le poids-vif %	
Abats Comestibles,Bovins	20	8	
Abats Comestibles Ovins	2.4	9.6	
Abats Comestib de Chèvre	2.2	8.8	
Abats Comestibl. de Porc	1.8	2.3	
GRAISSES D'ABATTAGE			
	Rendement par animal KG	Contenu de graisses dans le poids-vif %	

Graisse de Bovins	3	1.2	
Graisse d'Ovins	0.4	1.6	
Graisse de Caprins	0.3	1.2	
Graisse de Porc	2.6	3.3	
CUIRS ET PEAUX			
	Poids moyen par unité fraîche	Contenu de peaux dans le poids-vif	
	KG ou GR	%	
Peaux Fraîches de Bovins	18	7.2	
Peaux Fraîches d'Ovins	2	8	
Peaux Fraîches Caprins	1.8	7.2	
LAIT			
	Rendement par femelle laitière	Coefficients d'extraction	Déchets des disponibilités
	KG	%	%
Lait de Vache, Ent, Frai	185		5
Beurre de Lait de Vache		5	
Lait de Brebis	20		
Lait de Chèvre	40		
OEUFS			
	Rendement par pondeuse	Oeufs à couvrir % de la production	Poids moyen d'un oeuf
	KG	%	GR
Oeufs de Poule	2.1	10	35

GUINÉE-BISSAU

CULTURES ET PRODUITS DÉRIVÉS

	Taux d'ensemencement KG/HA	Coefficients d'extraction %	Déchets des disponibilités %
CÉRÉALES			
Riz, Paddy	95		5
Riz usiné		67	
Son de Riz		8	
Malt d'Orge		80	
Maïs	25		5
Farine de Maïs		90	2
Son de Maïs		7	
Millet	12		5
Farine de Millet		85	2
Son de Millet		12	
Sorgho	9		5
Farine de Sorgho		85	2
Son de Sorgho		12	
Fonio	13		5
Farine de Fonio		75	2
Son de Fonio		20	
RACINES ET TUBERCULES			
Pommes de Terre			3
Tubercules+Racines Nda			10
LÉGUMINEUSES SÈCHES			
Légumineuses Sèches Nda	60		5
FRUITS À COQUE			
Anacardes			11
CULTURES OLÉIFÈRES			
Arachides Non décortiq	60		5
Arachides décortiquées		70	
Huile d'Arachide		40	
Tourteaux d'Arachides		54	
Coprah		20	
Huile de Coprah		63	
Tourteaux de Coprah		35	
Palmistes		10	
Huile de Palme		5.6	
Huile de Palmiste		48	
Tourteaux de Palmiste		50	
Graines de Coton	55	64	
LÉGUMES ET MELONS			
Oignons Secs	4		5
Légumes Frais Nda	0.3		20
FRUITS ET BAIES			

Plantains		20
Mangues	100	10
Ananas	300	10
Papayes	160	10
Fruits Frais Nda		20
AUTRES CULTURES		
Fibres de Coton		28

ANIMAUX D'ÉLEVAGE

	Coefficient de natalité %	Coefficient d'abattages %
Bovins		7.3
Ovins		24
Caprins		30
Porcins		76
Poules		119

PRODUITS DE L'ÉLEVAGE**VIANDE**

	Poids-vif moyen KG ou GR/AN	Poids moyen de la carcasse KG ou GR/AN	Poids de carcasse en % du poids-vif %
Bovins	180	85	48
Ovins	19	9	47
Caprins	17	8	47
Porcins	45	25	55
Poules	1000	600	60

ABATS COMESTIBLES

	Rendement par animal KG	Contenu d'abats dans le poids-vif %
Abats Comestibles,Bovins	20	8.9
Abats Comestibles Ovins	2.4	12
Abats Comestib de Chèvre	2.2	12
Abats Comestibl. de Porc	2	3.8

GRAISSES D'ABATTAGE

	Rendement par animal KG	Contenu de graisses dans le poids-vif %
Graisse de Bovins	3	1.3
Graisse d'Ovins	0.2	1.1
Graisse de Caprins	0.1	0.6
Graisse de Porc	0.5	1.1

CUIRS ET PEAUX

	Poids moyen par unité fraîche	Contenu de peaux dans le poids-vif
--	----------------------------------	---------------------------------------

	KG ou GR	%	
Peaux Fraîches de Bovins	25	11	
Peaux Fraîches d'Ovins	2.5	12	
Peaux Fraîches Caprins	2.4	13	
LAIT			
	Rendement par femelle laitière	Coefficients d'extraction	Déchets des disponibilités
	KG	%	%
Lait de Vache, Ent, Frai	190		5
Lait de Brebis	25		
Lait de Chèvre	40		
OEUFS			
	Rendement par pondeuse	Oeufs à couvrir % de la production	Poids moyen d'un oeuf
	KG	%	GR
Oeufs de Poule	2.4	9	38
MIEL			
	Rendement en miel par ruche		
	KG		
Miel	49		

KENYA**CROPS AND DERIVED PRODUCTS**

	Seeding rates	Extraction rates	Waste of supply
	KG/HA	%	%
CEREALS			
Wheat	79		2.1
Flour of Wheat		75	
Bran of Wheat		23	
Wheat Starch		85	
Wheat Gluten		10	
Rice, Paddy	69		2
Milled Paddy Rice		63	
Rice Gluten		10	
Rice, Starch		90	
Bran of Rice		8	
Barley	80		2
Malt of Barley		80	
Maize	30		3.3
Germ of Maize		4	
Flour of Maize		90	
Bran of Maize		5	
Oil of Maize		45	
Cake of Maize		50	
Maize Gluten		13	
Starch of Maize		80	
Oats	50		8
Oats, Rolled		50	
Bran of Oats		20	
Millet	20		10
Flour of Millet		90	2
Bran of Millet		5	
Sorghum	19		10
Flour of Sorghum		90	2
Bran of Sorghum		5	
ROOTS AND TUBERS			
Potatoes	800		10
Flour of Potatoes		25	
Potatoes, frozen		70	
Potato Starch		15	
Potato Offals		15	
Sweet Potatoes			10
Cassava			3
Cassava Dried		25	
Cassava Starch		20	
Roots and Tubers Nes			10

PULSES		
Pulses Nes	40	10
Flour of Pulses		80
Bran of Pulses		20
SUGAR CROPS		
Cane Sugar		10
Sugar (Noncentrifugal)		10
Sugar Refined		92
Molasses	3.5	2.5
Bagasse	25	
NUTS		
Cashew Nuts		3
Cashew Nuts Shelled	22	
Preprd Nuts(Excl.Grnuts)	100	
OIL-BEARING CROPS		
Groundnuts in Shell	60	5
Groundnuts Shelled	66	
Coconuts		5
Copra	20	2
Oil of Coconuts	62	
Cake of Coconuts	38	
Castor Beans	15	
Oil of Castor Beans	45	
Sunflower Seed	15	5
Oil of Sunflower Seed	25	
Cake of Sunflower Seed	58	
Sesame Seed	10	3.4
Cottonseed	29	66
Oil of Cotton Seed	12	
Cake of Cotton Seed	50	
Linseed	30	
Oil of Linseed	33	
Cake of Linseed	65	
VEGETABLES AND MELONS		
Tomatoes		10
Tomatojuice Single-Stren	80	
Tomato Paste	20	
Peeled Tomatoes	80	
Onions, Dry		10
Vegetables Fresh Nes		10
Vegetables Dehydrated	16	
Vegetables Pr by Vinegar	100	
Vegetables Prepared Nes	80	
Vegetables Frozen	80	
Veg. in Temp Preservativ	100	
FRUITS AND BERRIES		
Bananas		15
Plantains		10
Oranges		10
Oranjuc Single-Strengt	50	
Tang.Mand.Clement.Satsma		5
Grapefruit and Pomelo		5

Grapefruitjuice Sing-Str	50		
Citrus Fruit Nes		10	
Ferm. Beverages Exc Wine	35	10	
Pears		5	
Berries Nes		5	
Mangoes		5	
Pineapples		10	
Pineapples, Canned	50		
Pineapplejuice Sing-Stre	20		
Fruit Tropical Fresh Nes		5	
Fruit Fresh Nes		10	
STIMULANTS AND BEVERAGES			
Coffee Roasted	80		
Coffee Extracts	33		
Cocoa Paste	80		
Cocoa Husks+Shell	20		
Cocoa Butter	47		
Cocoa Powder and Cake	53		
Chocolate Products Nes	470		
OTHER CROPS			
Cotton Lint	32		
Cotton Waste	0.8		
Cotton Linter	4		
LIVESTOCK NUMBERS			
	Birth rate	Take-off rate	
	%	%	
Cattle	14		
Sheep	33		
Goats	36		
Pigs	77		
Chickens	161		
Rabbits	500		
LIVESTOCK PRODUCTS			
MEAT			
	Average	Average	Carcass weight as
	live weight	carcass weight	% of live weight
	KG or GR/AN	KG or GR/AN	%
Cattle	259	129	50
Sheep	25	12	48
Goats	23	11	47
Pigs	80	65	81
Chickens	1560	1200	76
Camels	650	300	46
Rabbits	1800	1200	66
EDIBLE OFFALS			
	Yield per	Offals content	

	animal	of live weight
	KG	%
Offals of Cattle, Edible	25	9.6
Offals of Sheep, Edible	2.5	10
Offals of Goats, Edible	2.3	10
Offals of Pigs, Edible	4.5	5.6
Offals of Camel, Edible	25	3.8

SLAUGHTER FATS

	Yield per animal	Fats content of live weight
	KG	%
Fat of Cattle	4.5	1.7
Fat of Sheep	0.3	1.2
Fat of Goats	0.3	1.3
Fat of Pigs	4	5
Fat of Camels	6	0.9

HIDES AND SKINS

	Average fresh weight per piece	Hides content of live weight
	KG or GR	%
Cattle Hides, Fresh	21	8.1
Sheepskins, Fresh	2.4	9.6
Goatskins, Fresh	3.5	15
Camel Hides, Fresh	30	4.6
Rabbit Skins	400	22

MILK

	Yield per milking animal	Extraction rates	Waste of supply
	KG	%	%
Cow Milk, Whole, Fresh	492		5
Cream, Fresh		9	
Butter of Cow Milk		3.8	
Ghee (From Cow Milk)		4	
Whole Milk, Condensed		25	
Whole Milk, Evaporated		33	
Dry Whole Cow Milk		12	
Cheese (Whole Cow Milk)		12	
Sheep Milk	20		
Goat Milk	50		
Camel Milk	600		

EGGS

	Yield per layer	Hatching eggs as % of production	Average weight of an egg
	KG	%	GR
Hen Eggs	2.4	8	45

WOOL

	Yield per	Clean yield of
--	-----------	----------------

	sheep shorn	greasy wool
	KG	%
Wool, Greasy	0.3	50
HONEY		
	Honey yield	
	per beehive	
	KG	
Honey	10	

LESOTHO**CROPS AND DERIVED PRODUCTS**

	Seeding rates KG/HA	Extraction rates %	Waste of supply %
CEREALS			
Wheat	60		15
Flour of Wheat		80	10
Bran of Wheat		18	
Milled Paddy Rice			2
Barley	60		5
Pot Barley		70	
Bran of Barley		23	
Maize	15		10
Flour of Maize		90	5
Bran of Maize		5	
Oats	60		5
Oats, Rolled		50	
Bran of Oats		18	
Sorghum	8		1
Flour of Sorghum		85	2
Bran of Sorghum		12	
ROOTS AND TUBERS			
Potatoes	1700		12
PULSES			
Beans, Dry	45		5
Peas, Dry	55		5
VEGETABLES AND MELONS			
Vegetables Fresh Nes			20
Vegetables Prepared Nes		80	
FRUITS AND BERRIES			
Fruit Fresh Nes			15

LIVESTOCK NUMBERS

	Birth rate %	Take-off rate %
Cattle	66	13
Sheep	80	29
Goats	70	19
Pigs	75	60
Chickens		98

LIVESTOCK PRODUCTS

MEAT			
	Average	Average	Carcass weight as
	live weight	carcass weight	% of live weight
	KG or GR/AN	KG or GR/AN	%
Cattle	250	130	52
Sheep	45	19	42
Goats	17	9	53
Pigs	45	23	73
Chickens	2000	1500	75
EDIBLE OFFALS			
	Yield per	Offals content	
	animal	of live weight	
	KG	%	
Offals of Cattle, Edible	24	9.6	
Offals of Sheep, Edible	4.1	9.1	
Offals of Goats, Edible	1.6	9.4	
Offals of Pigs, Edible	3.5	7.8	
SLAUGHTER FATS			
	Yield per	Fats content	
	animal	of live weight	
	KG	%	
Fat of Cattle	4.5	1.8	
Fat of Sheep	2.3	5.1	
Fat of Goats	0.2	1.2	
Fat of Pigs	3	6.7	
HIDES AND SKINS			
	Average fresh	Hides content	
	weight per piece	of live weight	
	KG or GR	%	
Cattle Hides, Fresh	28	11	
Sheepskins, Fresh	2.5	13	
Goatskins, Fresh	1.5	8.8	
MILK			
	Yield per	Extraction rates	Waste of supply
	milking animal		
	KG	%	%
Cow Milk, Whole, Fresh	250		6
EGGS			
	Yield per	Hatching eggs as	Average weight
	layer	% of production	of an egg
	KG	%	GR
Hen Eggs	15	10	55
WOOL			
	Yield per	Clean yield of	
	sheep shorn	greasy wool	

	KG	%
Wool, Greasy	3	56

LIBERIA**CROPS AND DERIVED PRODUCTS**

	Seeding rates	Extraction rates	Waste of supply
	KG/HA	%	%
CEREALS			
Flour of Wheat		80	2
Bran of Wheat		17	
Rice, Paddy	50		8.2
Rice, Husked		70	3
Milled Paddy Rice			1
ROOTS AND TUBERS			
Potatoes			5
Sweet Potatoes			10
Taro (Coco Yam)			10
Yams			10
PULSES			
Pulses Nes	50		5
SUGAR CROPS			
Sugar Cane			24
Cane Sugar		11	
Sugar Refined		92	
Molasses		5	
Bagasse		25	
OIL-BEARING CROPS			
Soybeans	50		5
Groundnuts in Shell	50		5
Groundnuts Shelled		70	
Coconuts			10
Palm Kernels		6.6	
Oil of Palm		26	
Oil of Palm Kernels		46	
Cake of Palm Kernels		50	
VEGETABLES AND MELONS			
Green Corn (Maize)			15
Vegetables Fresh Nes			10
FRUITS AND BERRIES			
Bananas			8
Plantains			8
Oranges			10
Pineapples			10
Fruit Tropical Fresh Nes			10

LIVESTOCK NUMBERS

	Birth rate	Take-off rate	
	%	%	
Cattle		16	
Sheep		30	
Goats		32	
Pigs		83	
Chickens		167	
LIVESTOCK PRODUCTS			
MEAT			
	Average	Average	Carcass weight as
	live weight	carcass weight	% of live weight
	KG or GR/AN	KG or GR/AN	%
Cattle	250	125	50
Sheep	20	10	50
Goats	18	9	50
Pigs	50	40	80
Chickens	1100	800	72
Ducks		1000	
EDIBLE OFFALS			
	Yield per	Offals content	
	animal	of live weight	
	KG	%	
Offals of Cattle, Edible	22	9	
Offals of Sheep, Edible	1.8	9	
Offals of Goats, Edible	1.6	8.9	
Offals of Pigs, Edible	2	4	
SLAUGHTER FATS			
	Yield per	Fats content	
	animal	of live weight	
	KG	%	
Fat of Cattle	2.5	1	
Fat of Sheep	0.2	1	
Fat of Goats	0.2	1.1	
Fat of Pigs	2.5	5	
HIDES AND SKINS			
	Average fresh	Hides content	
	weight per piece	of live weight	
	KG or GR	%	
Cattle Hides, Fresh	20	8	
Sheepskins, Fresh	2.9	14	
Goatskins, Fresh	2	11	
MILK			
	Yield per	Extraction rates	Waste of supply
	milking animal		
	KG	%	%

Cow Milk, Whole, Fresh	130	5
EGGS		
	Yield per	Hatching eggs as
	layer	% of production
	KG	%
Hen Eggs	2.4	11
Eggs Excl Hen	2	55

LIBYA**CROPS AND DERIVED PRODUCTS**

	Seeding rates	Extraction rates	Waste of supply
	KG/HA	%	%
CEREALS			
Wheat			3.1
Flour of Wheat		75	5
Bran of Wheat		22	
Milled Paddy Rice			4.7
Barley	143		3.5
Pot Barley		75	
Bran of Barley		15	
Maize	30		5.9
Flour of Maize		70	
Bran of Maize		20	
Millet	25		5
ROOTS AND TUBERS			
Potatoes	1000		5
PULSES			
Beans, Dry			5
Broad Beans, Dry	40		5
Peas, Dry	60		5
Chick-Peas	79		5
Pulses Nes			5.3
NUTS			
Almonds			3
OIL-BEARING CROPS			
Groundnuts in Shell	80		5
Groundnuts Shelled		65	
Coconuts, Dessicated			3
Olives			12
Oil of Olive		20	
Olives, Preserved			3
Olive Residues		53	
Oil of Olive Residues		5	
VEGETABLES AND MELONS			
Cabbages			10
Tomatoes			10
Tomato Paste		13	
Cauliflower			10
Pumpkins, Squash, Gourds			5
Cucumbers and Gherkins			10
Eggplants			10
Chillies+Peppers, Green			5
Onions+Shallots, Green			5

Onions, Dry	5		
Garlic	10		
Peas, Green	5		
Broad Beans, Green	10		
Carrots	5		
Vegetables Fresh Nes	10		
Watermelons	10		
Cantaloupes+Oth Melons	10		
FRUITS AND BERRIES			
Bananas	10		
Oranges	10		
Tang.Mand.Clement.Satsma	10		
Lemons and Limes	10		
Citrus Fruit Nes	10		
Apples	10		
Pears	10		
Apricots	10		
Peaches and Nectarines	10		
Plums	10		
Stone Fruit Nes, Fresh	10		
Grapes	10		
Figs	10		
Figs, Dried	10		
Dates	6		
Fruit Tropical Fresh Nes	10		
Fruit Fresh Nes	2		
STIMULANTS AND BEVERAGES			
Coffee Roasted	75		
Cocoa Paste	80		
Cocoa Husks+Shell	20		
Cocoa Butter	47		
Cocoa Powder and Cake	53		
LIVESTOCK NUMBERS			
Birth rate	Take-off rate		
%	%		
Cattle	19		
Sheep	35		
Goats	34		
Chickens	297		
LIVESTOCK PRODUCTS			
MEAT			
Average	Average	Carcass weight as	
live weight	carcass weight	% of live weight	
KG or GR/AN	KG or GR/AN	%	
Cattle	400	200	50
Sheep	27	15	55
Goats	23	15	63

Chickens	1600	1300	81
Camels	400	200	50
EDIBLE OFFALS			
	Yield per	Offals content	
	animal	of live weight	
	KG	%	
Offals of Cattle, Edible	22	5.6	
Offals of Sheep, Edible	2.1	7.8	
Offals of Goats, Edible	2.3	9.6	
Offals of Camel, Edible	9.9	2.5	
SLAUGHTER FATS			
	Yield per	Fats content	
	animal	of live weight	
	KG	%	
Fat of Cattle	3.4	0.8	
Fat of Sheep	0.3	1.2	
Fat of Goats	0.3	1.4	
Fat of Camels	9.9	2.5	
HIDES AND SKINS			
	Average fresh	Hides content	
	weight per piece	of live weight	
	KG or GR	%	
Cattle Hides, Fresh	26	6.7	
Sheepskins, Fresh	3.5	12	
Goatskins, Fresh	1.7	7	
Camel Hides, Fresh	14	3.5	
MILK			
	Yield per	Extraction rates	Waste of supply
	milking animal		
	KG	%	%
Cow Milk, Whole, Fresh	1195		4
Sheep Milk	35		
Goat Milk	35		
Camel Milk	200		
EGGS			
	Yield per	Hatching eggs as	Average weight
	layer	% of production	of an egg
	KG	%	GR
Hen Eggs	7.4	13	55
WOOL			
	Yield per	Clean yield of	
	sheep shorn	greasy wool	
	KG	%	
Wool, Greasy	1.5	26	

HONEY	
Honey yield	
per beehive	
KG	
Honey	22

MADAGASCAR

CULTURES ET PRODUITS DÉRIVÉS

	Taux d'ensemencement KG/HA	Coefficients d'extraction %	Déchets des disponibilités %
CÉRÉALES			
Blé	100		
Farine de Blé		68	1
Son de Blé		32	
Riz, Paddy	80		10
Riz décortiqué		70	5
Riz usiné		67	4.1
Son de Riz		10	
Maïs	30		3.6
Farine de Maïs		78	3
Son de Maïs		22	
Sorgho	20		5
Farine de Sorgho		81	
Son de Sorgho		10	
RACINES ET TUBERCULES			
Pommes de Terre	1500		12
Pommes Terre Congelées		85	
Déchets de Pomm.de Terre		15	
Patates Douces			12
Manioc			24
Tapioca de Manioc		20	
Manioc sec		38	3
Amidon, Manioc		18	
Taros (Colocases)			18
LÉGUMINEUSES SÈCHES			
Haricots Secs	65		10
Pois à Vache Secs	30		10
Légumineuses Sèches Nda	60		10
CULTURES SACCHARIFÈRES			
Canne à sucre			
Sucre de Canne (Brut)		10	
Sucre Raffiné		92	
Mélasses		3.5	
Bagasse		25	
FRUITS À COQUE			
Anacardes			15
Anacardes décortiqués		25	
CULTURES OLÉIFÈRES			
Arachides Non décortiq	80		4
Arachides décortiquées		71	
Huile d'Arachide		46	

Tourteaux d'Arachides		54
Noix de Coco		5
Coprah		20
Huile de Coprah		60
Tourteaux de Coprah		40
Palmistes		7.9
Huile de Palme		16
Huile de Palmiste		45
Tourteaux de Palmiste		55
Huile d'Abrasin		20
Graines de Coton	30	59
Huile de Coton		16
Tourteaux de Coton		46
LÉGUMES ET MELONS		
Choux		10
Laitue		10
Tomates		10
Choux-Fleurs		10
Concombres et Cornichons		10
Aubergines		10
Oignons+Echalotes Frais		10
Oignons Secs		5
Ail		10
Haricots Verts à Ecosser		10
Petits Pois		8
Carottes		8
Champignons desséchés		20
Champignons Préparés		80
Légumes Frais Nda		10
Légumes déshydratés		25
Légumes Cons Au Vinaigre		100
Légumes Conserv Autres		80
Légumes Surgelés		100
Légumes En Cons Tempor		100
FRUITS ET BAIES		
Bananes		10
Oranges		10
Citrons et Limes		10
Pamplemousses+Pomelos		10
Pommes		10
Poires		5
Abricots		10
Pêches et Nectarines		10
Prunes		10
Vin	87	
Mangues		15
Avocats		15
Ananas		10
Acajou à pommes		10
Fruits Tropic Frais Nda		10
Fruits Frais Nda		10
STIMULANTS ET BOISSONS		

Café Vert			10
Café Torréfié	80		
AUTRES CULTURES			
Fibres de Coton	39		
Déchets de Coton	1		
Linters de Coton	4.5		
ANIMAUX D'ÉLEVAGE			
	Coefficient	Coefficient	
	de natalité	d'abattages	
	%	%	
Bovins		10	
Ovins		31	
Caprins		34	
Porcins		70	
Poules		184	
Dindons		140	
Lapins		500	
PRODUITS DE L'ÉLEVAGE			
VIANDE			
	Poids-vif	Poids moyen	Poids de carcasse
	moyen	de la carcasse	en % du poids-vif
	KG ou GR/AN	KG ou GR/AN	%
Bovins	255	127	50
Ovins	25	12	48
Caprins	32	15	46
Porcins	90	70	78
Poules	1700	1200	71
Canards		2000	
Oies		3000	
Dindons	3600	3000	83
Chevaux	350	175	50
Lapins	1800	1200	66
ABATS COMESTIBLES			
	Rendement	Contenu d'abats	
	par animal	dans le poids-vif	
	KG	%	
Abats Comestibles,Bovins	25	10	
Abats Comestibles Ovins	2.4	9.6	
Abats Comestib de Chèvre	3	9.4	
Abats Comestibl. de Porc	2	2.2	
Abats de Cheval	12	3.4	
GRAISSES D'ABATTAGE			
	Rendement	Contenu de graisses	
	par animal	dans le poids-vif	
	KG	%	

Graisse de Bovins	3.8	1.5	
Graisse d'Ovins	0.4	1.6	
Graisse de Caprins	0.5	1.6	
Graisse de Porc	4	1.1	
CUIRS ET PEAUX			
	Poids moyen par unité fraîche	Contenu de peaux dans le poids-vif	
	KG ou GR	%	
Peaux Fraîches de Bovins	18	7.1	
Peaux Fraîches d'Ovins	2	8	
Peaux Fraîches Caprins	2	6.3	
Peaux Fraîches de Cheval	16	4.6	
Peaux de Lapin	400	22	
LAIT			
	Rendement par femelle laitière	Coefficients d'extraction	Déchets des disponibilités
	KG	%	%
Lait de Vache, Ent, Frai	274		5
Lait Entier, Condensé		25	
Lait Entier, Evaporé		35	
OEUFs			
	Rendement par pondeuse	Oeufs à couvrir % de la production	Poids moyen d'un oeuf
	KG	%	GR
Oeufs de Poule	1.2	15	42
Oeufs Exc Oeufs de Poule	1.8		50
MIEL			
	Rendement en miel par ruche		
	KG		
Miel	30		

MALAWI**CROPS AND DERIVED PRODUCTS**

	Seeding rates KG/HA	Extraction rates %	Waste of supply %
CEREALS			
Wheat	80		1
Flour of Wheat		75	
Bran of Wheat		23	
Rice, Paddy	56		3
Milled Paddy Rice		66	
Bran of Rice		8	
Maize	32		6.8
Flour of Maize		90	3
Bran of Maize		8	
Millet	14		
Flour of Millet		95	
Bran of Millet		3	
Sorghum	14		10
Flour of Sorghum		95	
Bran of Sorghum		3	
Flour of Buckwheat		65	
Bran of Buckwheat		12	
ROOTS AND TUBERS			
Potatoes	800		10
Cassava Dried		25	14
Roots and Tubers Nes			5
PULSES			
Beans, Dry	70		25
Chick-Peas	70		25
Cow Peas, Dry	60		25
Pigeon Peas	80		25
Pulses Nes			1.1
Flour of Pulses		80	
Bran of Pulses		20	
SUGAR CROPS			
Cane Sugar		10	
Sugar Refined		92	
Molasses		3.8	
Bagasse		25	
NUTS			
Preprd Nuts(Excl.Grnuts)		100	
OIL-BEARING CROPS			
Groundnuts in Shell	80		9.4
Groundnuts Shelled		65	1
Oil of Groundnuts		36	

Cake of Groundnuts		60	
Sunflower Seed	10		3.1
Oil of Sunflower Seed		25	
Cake of Sunflower Seed		50	
Oil of Tung		35	
Cottonseed	30	66	
Oil of Cotton Seed		16	
Cake of Cotton Seed		45	
VEGETABLES AND MELONS			
Cabbages			10
Tomatoes			10
Onions, Dry			5
Vegetables Fresh Nes			10
Vegetables Dehydrated		20	
Vegetables Pr by Vinegar		100	
Vegetables Frozen		100	
Veg. in Temp Preservativ		100	
FRUITS AND BERRIES			
Bananas			10
Plantains			10
Citrus Fruit Nes			5
Mangoes			10
Fruit Fresh Nes			10
STIMULANTS AND BEVERAGES			
Coffee Roasted		80	
OTHER CROPS			
Cotton Lint		26	
Cotton Waste		7.3	
Cotton Linter		5	
LIVESTOCK NUMBERS			
	Birth rate	Take-off rate	
	%	%	
Cattle		10	
Sheep		25	
Goats		30	
Pigs		95	
Chickens		125	
LIVESTOCK PRODUCTS			
MEAT			
	Average live weight	Average carcass weight	Carcass weight as % of live weight
	KG or GR/AN	KG or GR/AN	%
Cattle	400	200	50
Sheep	25	14	56
Goats	22	12	54
Pigs	72	50	69
Chickens	1100	800	72

EDIBLE OFFALS

	Yield per animal	Offals content of live weight
	KG	%
Offals of Cattle, Edible	24	6
Offals of Sheep, Edible	2.2	8.8
Offals of Goats, Edible	2.2	10
Offals of Pigs, Edible	2	2.8

SLAUGHTER FATS

	Yield per animal	Fats content of live weight
	KG	%
Fat of Cattle	4	1
Fat of Sheep	0.4	1.6
Fat of Goats	0.4	1.8
Fat of Pigs	3	4.2

HIDES AND SKINS

	Average fresh weight per piece	Hides content of live weight
	KG or GR	%
Cattle Hides, Fresh	20	5
Sheepskins, Fresh	2.1	8.4
Goatskins, Fresh	2.1	9.5

MILK

	Yield per milking animal	Extraction rates	Waste of supply
	KG	%	%
Cow Milk, Whole, Fresh	454		5

EGGS

	Yield per layer	Hatching eggs as % of production	Average weight of an egg
	KG	%	GR
Hen Eggs	2.6	6.2	43

MALI**CULTURES ET PRODUITS DÉRIVÉS**

	Taux d'ensemencement KG/HA	Coefficients d'extraction %	Déchets des disponibilités %
CÉRÉALES			
Blé	60		
Farine de Blé		75	2
Son de Blé		23	
Riz, Paddy	100		4.1
Riz décortiqué		70	3.1
Riz usiné		64	2
Son de Riz		8	
Maïs	40		6.4
Farine de Maïs		90	
Son de Maïs		7	
Millet	30		7.8
Farine de Millet		85	2
Son de Millet		7	
Sorgho	29		7.4
Farine de Sorgho		85	2
Son de Sorgho		10	
Fonio			7
Farine de Fonio		90	2
Son de Fonio		8	
Céréales Nda			7
RACINES ET TUBERCULES			
Patates Douces			5
Manioc sec		25	
Ignames			5
LÉGUMINEUSES SÈCHES			
Légumineuses Sèches Nda	60		5
CULTURES SACCHARIFÈRES			
Sucre de Canne (Brut)		11	
Sucre Raffiné		92	
Mélasses		4	
Bagasse		25	
CULTURES OLÉIFÈRES			
Arachides Non décortiq	70		2
Arachides décortiquées		70	
Huile d'Arachide		40	
Tourteaux d'Arachides		58	
Beurre de Karité		20	
Graines de Coton	90	60	
Huile de Coton		25	
Tourteaux de Coton		70	

LÉGUMES ET MELONS

Tomates	10
Oignons Secs	10
Légumes Frais Nda	10

FRUITS ET BAIES

Mangues	10
Jus de Mangue	30
Fruits Frais Nda	10

AUTRES CULTURES

Fibres de Coton	42
-----------------	----

ANIMAUX D'ÉLEVAGE

	Coefficient de natalité %	Coefficient d'abattages %
Bovins		15
Ovins		33
Caprins		29
Porcins		84
Poules		140

PRODUITS DE L'ÉLEVAGE

VIANDE			
	Poids-vif moyen KG ou GR/AN	Poids moyen de la carcasse KG ou GR/AN	Poids de carcasse en % du poids-vif %
Bovins	260	130	50
Ovins	26	12	46
Caprins	29	14	48
Porcins	58	40	68
Poules	1100	800	72
Chevaux	200	100	50
Chameaux	300	160	53

ABATS COMESTIBLES

	Rendement par animal KG	Contenu d'abats dans le poids-vif %
Abats Comestibles,Bovins	22	8.5
Abats Comestibles Ovins	2.6	9.7
Abats Comestib de Chèvre	2.6	8.9
Abats Comestibl. de Porc	3	5.2
Abats de Cheval	10	5

GRAISSES D'ABATTAGE

	Rendement par animal KG	Contenu de graisses dans le poids-vif %
Graisse de Bovins	3	1.2
Graisse d'Ovins	0.4	1.5

Graisse de Caprins	0.4	1.4	
Graisse de Porc	2	3.4	
CUIRS ET PEAUX			
	Poids moyen par	Contenu de peaux	
	unité fraîche	dans le poids-vif	
	KG ou GR	%	
Peaux Fraîches de Bovins	20	7.7	
Peaux Fraîches d'Ovins	2.9	10	
Peaux Fraîches Caprins	2	6.9	
Peaux Fraîches de Cheval	18	9	
LAIT			
	Rendement par	Coefficients	Déchets des
	femelle laitière	d'extraction	disponibilités
	KG	%	%
Lait de Vache, Ent, Frai	245		2
Lait de Brebis	30		
Lait de Chèvre	60		
Lait de Chameau	300		
OEUFS			
	Rendement par	Oeufs à couvrir %	Poids moyen
	pondeuse	de la production	d'un oeuf
	KG	%	GR
Oeufs de Poule	1.8	13	41
LAINES			
	Rendement par	Rendement en	
	mouton tondu	laine dessuintée	
	KG	%	
Laine en Suint	0.1		
MIEL			
	Rendement en		
	miel par ruche		
	KG		
Miel	10		

MAURITANIE

CULTURES ET PRODUITS DÉRIVÉS

	Taux d'ensemencement KG/HA	Coefficients d'extraction %	Déchets des disponibilités %
CÉRÉALES			
Blé	60		4.1
Farine de Blé		80	2
Son de Blé		20	
Riz, Paddy	79		3
Riz usiné		65	3.2
Son de Riz		8	
Orge	65		5
Gruau d'Orge		70	
Son d'Orge		23	
Maïs	33		5
Farine de Maïs		90	
Son de Maïs		5	
Millet	20		8
Farine de Millet		90	
Son de Millet		8	
Sorgho	20		6.5
Farine de Sorgho		90	
Son de Sorgho		10	
RACINES ET TUBERCULES			
Pommes de Terre	800		10
Patates Douces			10
Ignames			10
LÉGUMINEUSES SÈCHES			
Pois à Vache Secs	40		10
Légumineuses Sèches Nda	50		10
CULTURES SACCHARIFÈRES			
Sucre Raffiné		92	
CULTURES OLÉIFÈRES			
Arachides Non décortiq	70		2
Arachides décortiquées		70	
Huile d'Arachide		45	
Tourteaux d'Arachides		42	
LÉGUMES ET MELONS			
Légumes Frais Nda			10
Pastèques			10
FRUITS ET BAIES			
Dattes			10
Fruits Frais Nda			10

ANIMAUX D'ÉLEVAGE

	Coefficient de natalité	Coefficient d'abattages	
	%	%	
Bovins		12	
Ovins		19	
Caprins		19	
Poules		119	
PRODUITS DE L'ÉLEVAGE			
VIANDE			
	Poids-vif moyen KG ou GR/AN	Poids moyen de la carcasse KG ou GR/AN	Poids de carcasse en % du poids-vif %
Bovins	272	124	45
Ovins	30	15	50
Caprins	30	15	50
Poules	1100	800	72
Chevaux	320	150	46
Chameaux	424	184	43
ABATS COMESTIBLES			
	Rendement par animal KG	Contenu d'abats dans le poids-vif %	
Abats Comestibles,Bovins	24	8.8	
Abats Comestibles Ovins	2	6.7	
Abats Comestib de Chèvre	2	6.7	
Abats Comestibl. de Porc	2		
Abats de Cheval	12	3.8	
Abats Comestibl Chameau	30	7.1	
GRAISSES D'ABATTAGE			
	Rendement par animal KG	Contenu de graisses dans le poids-vif %	
Graisse de Bovins	3.6	1.3	
Graisse d'Ovins	0.3	1	
Graisse de Caprins	0.3	1	
Graisse de Porc	3		
Graisse de Chameau	5	1.2	
CUIRS ET PEAUX			
	Poids moyen par unité fraîche KG ou GR	Contenu de peaux dans le poids-vif %	
Peaux Fraîches de Bovins	18	6.6	
Peaux Fraîches d'Ovins	2	6.7	
Peaux Fraîches Caprins	1.8	6	
Peaux Fraîches de Cheval	16	5	
Peaux Fraîches Chameau	25	5.9	

LAIT			
	Rendement par femelle laitière	Coefficients d'extraction	Déchets des disponibilités
	KG	%	%
Lait de Vache, Ent, Frai	350		5
Beurre de Lait de Vache		4.2	
Lait de Brebis	55		
Lait de Chèvre	90		
Lait de Chameau	250		
OEUFS			
	Rendement par pondeuse	Oeufs à couvrir % de la production	Poids moyen d'un oeuf
	KG	%	GR
Oeufs de Poule	1.7	10	36

MAURITIUS**CROPS AND DERIVED PRODUCTS**

	Seeding rates	Extraction rates	Waste of supply
	KG/HA	%	%
CEREALS			
Flour of Wheat		72	2
Bran of Wheat		25	
Rice, Paddy	99		2
Milled Paddy Rice		67	5
Bran of Rice		8	
Malt of Barley		80	
Maize	11		2
Flour of Maize		90	
Bran of Maize		8	
Oats, Rolled		70	
Bran of Oats		18	
ROOTS AND TUBERS			
Potatoes	2750		7
Potatoes, frozen		85	
Potato Offals		15	
Sweet Potatoes			10
Cassava			10
Taro (Coco Yam)			10
SUGAR CROPS			
Cane Sugar		9.5	
Sugar Refined		92	
Molasses		3	10
Bagasse		25	
OIL-BEARING CROPS			
Groundnuts in Shell	180		10
Groundnuts Shelled		70	
Oil of Groundnuts		40	
Cake of Groundnuts		53	
Copra		20	
Oil of Coconuts		64	2
Cake of Coconuts		35	5
Oil of Linseed		40	2
Cake of Linseed		54	5
VEGETABLES AND MELONS			
Cabbages	0.1		25
Lettuce	0.1		20
Tomatoes	0.3		20
Cauliflower	0.2		30
Pumpkins, Squash, Gourds	1.3		15
Cucumbers and Gherkins	1		15
Eggplants	0.1		10

Chillies+Peppers, Green	0.3	5	
Onions, Dry	4.5	5	
Garlic	0.6	10	
Beans, Green	60	10	
Peas, Green	55	10	
Carrots	5.5	10	
Vegetables Fresh Nes		10	
FRUITS AND BERRIES			
Bananas	2250	15	
Pineapples	66000	25	
Fruit Fresh Nes		10	
LIVESTOCK NUMBERS			
	Birth rate	Take-off rate	
	%	%	
Cattle	80	25	
Sheep	75	50	
Goats	85	22	
Pigs	90	97	
Chickens		639	
Turkeys		50	
Rabbits		300	
LIVESTOCK PRODUCTS			
MEAT			
	Average	Average	Carcass weight as
	live weight	carcass weight	% of live weight
	KG or GR/AN	KG or GR/AN	%
Cattle	400	182	46
Sheep	16	12	75
Goats	15	7.2	48
Pigs	85	68	80
Chickens	1900	1460	76
Ducks		1500	
Geese		2500	
Turkeys	4100	3500	85
Rabbits	2500	1800	72
EDIBLE OFFALS			
	Yield per	Offals content	
	animal	of live weight	
	KG	%	
Offals of Cattle, Edible	14	3.6	
Offals of Sheep, Edible	2	12	
Offals of Goats, Edible	2	13	
Offals of Pigs, Edible	2.5	2.9	
SLAUGHTER FATS			
	Yield per	Fats content	

	animal	of live weight	
	KG	%	
Fat of Cattle	2	0.5	
Fat of Sheep	0.2	1.3	
Fat of Goats	0.2	1.3	
Fat of Pigs	3.5	4.1	
HIDES AND SKINS			
	Average fresh	Hides content	
	weight per piece	of live weight	
	KG or GR	%	
Cattle Hides, Fresh	25	6.2	
Sheepskins, Fresh	3	18	
Goatskins, Fresh	2.5	17	
Rabbit Skins	400	16	
MILK			
	Yield per	Extraction rates	Waste of supply
	milking animal		
	KG	%	%
Cow Milk, Whole, Fresh	1760		5
EGGS			
	Yield per	Hatching eggs as	Average weight
	layer	% of production	of an egg
	KG	%	GR
Hen Eggs	9	25	60

MAROC

CULTURES ET PRODUITS DÉRIVÉS

	Taux d'ensemencement KG/HA	Coefficients d'extraction %	Déchets des disponibilités %
CÉRÉALES			
Blé	100		8.1
Farine de Blé		80	1
Son de Blé		20	
Amidon de Blé		80	
Gluten de Blé		15	
Riz, Paddy	175		7
Riz décortiqué		78	
Riz usiné		65	
Riz, Gluten		10	
Riz, Amidon		90	
Son de Riz		12	
Farine de Riz		70	
Orge	80		9.7
Gruau d'Orge		75	
Orge Perlé		75	
Son d'Orge		25	
Farine/Semoule d'Orge		45	
Malt d'Orge		78	
Maïs	40		7
Germe de Maïs		6	
Farine de Maïs		75	1
Son de Maïs		18	
Huile de Maïs		45	
Tourteaux de Maïs		54	
Gluten de Maïs		13	
Fécule de Maïs		80	
Seigle	90		7
Farine de Seigle		80	
Son de Seigle		15	
Avoine	80		8.3
Avoine Mondée		50	
Son d'Avoine		20	
Millet	40		7
Farine de Millet		90	
Son de Millet		6	
Sorgho	40		8.3
Farine de Sorgho		90	
Son de Sorgho		6	
Alpiste	30		3
Céréales Nda	100		5

RACINES ET TUBERCULES		
Pommes de Terre	1700	10
LÉGUMINEUSES SÈCHES		
Haricots Secs	50	5
Fèves Sèches	80	3
Pois Secs	40	5
Pois Chiches	70	5.3
Lentilles	50	5.4
Vescs	40	5
Lupins	50	5
Légumineuses Sèches Nda	30	5
Farine de Légumineuses	85	
Son de Légumineuses séch	15	
CULTURES SACCHARIFÈRES		
Sucre de Canne (Brut)	9.5	
Sucre Betterave (Brut)	13	
Sucre Raffiné	92	
Mélasses	5	
Pulpe Betteraves Sèche	6	
Bagasse	30	
FRUITS À COQUE		
Amandes décortiquées	50	
CULTURES OLÉIFÈRES		
Graines de Soja		3
Huile de Soja	18	
Tourteaux de Soja	80	
Arachides Non décortiq	120	3
Arachides décortiquées	70	
Huile d'Arachide	45	
Tourteaux d'Arachides	50	
Huile de Palmiste	45	
Tourteaux de Palmiste	50	
Olives		8.5
Huile d'Olive	14	
Conserves d'Olives	120	6
Graines de Ricin	14	
Huile de Ricin	45	
Graines de Tournesol	10	5
Huile de Tournesol	40	
Tourteaux de Tournesol	50	
Huile de Colza	40	
Tourteaux de Colza	55	
Résidus d'Olives	25	
Huile de Résidus d'Olive	6.3	
Huile de Carthame	30	
Tourteaux de Carthame	62	
Graines de Coton	120	8.4
Huile de Coton	18	
Tourteaux de Coton	50	
Graines de Lin		3
Huile de Lin	34	
Tourteaux de Lin	64	

LÉGUMES ET MELONS		
Artichauts		10
Asperges		10
Tomates	0.6	8
Jus de Tomate		80
Pâte de Tomate		30
Tomates Pelées		80
Courges et Autres Cucurb	2.8	10
Oignons+Echalotes Frais	2.5	10
Oignons Secs	2.5	5
Ail		10
Haricots Verts à Ecosser		10
Petits Pois		10
Fèves Vertes		10
Haricot Mange-Tout		10
Carottes	3	10
Champignons desséchés		20
Champignons Préparés		115
Légumes Frais Nda		10
Légumes déshydratés		25
Légumes Cons Au Vinaigre		120
Légumes Conserv Autres		70
Légumes Surgelés		90
Légumes En Cons Tempor		80
Pastèques	2.6	10
Cantaloups et Autr Melon	2.5	10
FRUITS ET BAIES		
Bananes	2000	5
Oranges		5
Jus d'Orange	42	
Jus d'Orange Concentré	9	
Tang.Mand.Clément.Satsma		5
Citrons et Limes		5
Jus de Citron Non Conc.	42	
Pamplemousses+Pomelos		5
Jus de Pamplemousse	42	
Jus de Pamplemousse Conc	9	
Agrumes Nda		5
Pommes		5
Jus de Pomme Non Concen.	50	
Poires		5
Abricots		10
Abricots secs	30	
Pêches et Nectarines		10
Prunes		10
Prunes Sèches	35	
Raisins		1
Raisins Secs	24	
Jus de Raisins	75	
Moût de Raisins	80	
Vin	74	2.5
Figues		10

Figues Sèches	40	3	
Dattes		5	
Fruits Frais Nda		10	
STIMULANTS ET BOISSONS			
Pâte de Cacao	80		
Coque+Décht Cacao	20		
Beurre Graisse de Cacao	47		
Poudre de Cacao	53		
AUTRES CULTURES			
Fibres de Coton	32		
Linters de Coton	4		
ANIMAUX D'ÉLEVAGE			
	Coefficient	Coefficient	
	de natalité	d'abattages	
	%	%	
Bovins		34	
Ovins	88	43	
Caprins	80	33	
Porcins		152	
Poules		223	
PRODUITS DE L'ÉLEVAGE			
VIANDE			
	Poids-vif	Poids moyen	Poids de carcasse
	moyen	de la carcasse	en % du poids-vif
	KG ou GR/AN	KG ou GR/AN	%
Bovins	300	160	53
Ovins	30	14	47
Caprins	32	10	31
Porcins	65	50	77
Poules	1800	1200	67
Chevaux	255	130	51
Chameaux	324	120	37
ABATS COMESTIBLES			
	Rendement	Contenu d'abats	
	par animal	dans le poids-vif	
	KG	%	
Abats Comestibles,Bovins	30	10	
Abats Comestibles Ovins	3.5	12	
Abats Comestib de Chèvre	3	9.4	
Abats Comestibl. de Porc	3.6	5.5	
Abats de Cheval	11	4.3	
Abats Comestibl Chameau	15	4.6	
GRAISSES D'ABATTAGE			
	Rendement	Contenu de graisses	
	par animal	dans le poids-vif	
	KG	%	

Graisse de Bovins	3.7	1.2
Graisse d'Ovins	0.4	1.3
Graisse de Caprins	0.2	0.6
Graisse de Porc	3	4.6
Graisse de Chameau	10	3.1

CUIRS ET PEAUX

	Poids moyen par unité fraîche KG ou GR	Contenu de peaux dans le poids-vif %
Peaux Fraîches de Bovins	25	8.3
Peaux Fraîches d'Ovins	2	6.7
Peaux Fraîches Caprins	2	6.3
Peaux Fraîches de Cheval	22	8.6
Peaux Fraîches Chameau	25	7.7

LAIT

	Rendement par femelle laitière KG	Coefficients d'extraction %	Déchets des disponibilités %
Lait de Vache, Ent, Frai	1245		5
Beurre de Lait de Vache		3.3	
Fromage (Lait Ent.Vache)		15	
Lait de Brebis	35		
Beurre et Ghee de Brebis		5	
Fromage de Brebis		25	
Lait de Chèvre	28		
Fromage de Chèvre		22	
Lait de Chameau	200		

OEUFS

	Rendement par pondeuse KG	Oeufs à couvrir % de la production %	Poids moyen d'un oeuf GR
Oeufs de Poule	10	8.5	55

LAINES

	Rendement par mouton tondu KG	Rendement en laine dessuintée %
Laine en Suint	2.7	47

MIEL

	Rendement en miel par ruche KG
Miel	5.1

MOZAMBIQUE**CROPS AND DERIVED PRODUCTS**

	Seeding rates	Extraction rates	Waste of supply
	KG/HA	%	%
CEREALS			
Wheat	60		2
Flour of Wheat		75	
Bran of Wheat		20	
Rice, Paddy	80		3
Rice, Husked		72	
Milled Paddy Rice		65	3.2
Bran of Rice		8	
Maize	20		5.1
Germ of Maize		4	
Flour of Maize		88	
Bran of Maize		5	
Oil of Maize		45	
Cake of Maize		54	
Millet	19		5
Flour of Millet		90	
Bran of Millet		5	
Sorghum	14		5
Flour of Sorghum		90	
Bran of Sorghum		5	
ROOTS AND TUBERS			
Potatoes	1000		5
Sweet Potatoes			10
Cassava			6.3
Cassava Dried		25	
Roots and Tubers Nes			5
PULSES			
Pulses Nes	40		5
SUGAR CROPS			
Sugar Cane			2
Cane Sugar		9.9	
Sugar Refined		92	
Molasses		3.5	
Bagasse		25	
NUTS			
Cashew Nuts			1.1
Cashew Nuts Shelled		25	
OIL-BEARING CROPS			
Groundnuts in Shell	79		3
Groundnuts Shelled		67	
Oil of Groundnuts		45	

Cake of Groundnuts		50	
Copra		17	
Oil of Coconuts		64	
Cake of Coconuts		35	
Castor Beans	10		
Oil of Castor Beans		45	
Sunflower Seed	12		
Oil of Sunflower Seed		35	
Cake of Sunflower Seed		55	
Sesame Seed	10		3
Oil of Sesame Seed		44	
Cake of Sesame Seed		50	
Cottonseed	20	66	
Oil of Cotton Seed		14	
Cake of Cotton Seed		48	
VEGETABLES AND MELONS			
Tomatoes			10
Pumpkins, Squash, Gourds			10
Onions, Dry			10
Vegetables Fresh Nes			10
FRUITS AND BERRIES			
Bananas			5
Oranges			10
Tang.Mand.Clement.Satsma			10
Lemons and Limes			10
Grapefruit and Pomelo			10
Apples			5
Mangoes			10
Pineapples			10
Papayas			10
Fruit Tropical Fresh Nes			10
Fruit Fresh Nes			10
OTHER CROPS			
Cotton Lint		32	
Cotton Waste		1	
Cotton Linter		5	
LIVESTOCK NUMBERS			
	Birth rate	Take-off rate	
	%	%	
Cattle		19	
Sheep		52	
Goats		40	
Pigs		120	
Chickens		133	
LIVESTOCK PRODUCTS			
MEAT			
	Average	Average	Carcass weight as

	live weight	carcass weight	% of live weight
	KG or GR/AN	KG or GR/AN	%
Cattle	290	150	51
Sheep	24	12	50
Goats	24	12	50
Pigs	80	60	75
Chickens	1200	900	75
Ducks		1200	
EDIBLE OFFALS			
	Yield per animal	Offals content of live weight	
	KG	%	
Offals of Cattle, Edible	24	8.3	
Offals of Sheep, Edible	2.4	10	
Offals of Goats, Edible	2.2	9.2	
Offals of Pigs, Edible	2.4	3	
SLAUGHTER FATS			
	Yield per animal	Fats content of live weight	
	KG	%	
Fat of Cattle	4.5	1.6	
Fat of Sheep	0.4	1.7	
Fat of Goats	0.3	1.3	
Fat of Pigs	3.6	4.5	
HIDES AND SKINS			
	Average fresh weight per piece	Hides content of live weight	
	KG or GR	%	
Cattle Hides, Fresh	20	6.9	
Sheepskins, Fresh	3	12	
Goatskins, Fresh	2.5	10	
MILK			
	Yield per milking animal	Extraction rates	Waste of supply
	KG	%	%
Cow Milk, Whole, Fresh	170		5
Goat Milk	45		
EGGS			
	Yield per layer	Hatching eggs as % of production	Average weight of an egg
	KG	%	GR
Hen Eggs	1.3	15	46
HONEY			
	Honey yield per beehive		

	<i>KG</i>
Honey	10

NAMIBIA**CROPS AND DERIVED PRODUCTS**

	Seeding rates	Extraction rates	Waste of supply
	KG/HA	%	%
CEREALS			
Wheat	70		5.8
Flour of Wheat		75	
Bran of Wheat		23	
Maize	30		8.8
Flour of Maize		85	
Bran of Maize		8	
Millet	20		5.4
Flour of Millet		90	
Bran of Millet		8	
Sorghum	20		5.5
Flour of Sorghum		90	
Bran of Sorghum		8	
ROOTS AND TUBERS			
Roots and Tubers Nes			20
PULSES			
Pulses Nes	90		5
OIL-BEARING CROPS			
Sunflower Seed	7		
Oil of Sunflower Seed		39	
Cake of Sunflower Seed		42	
VEGETABLES AND MELONS			
Vegetables Fresh Nes			10
FRUITS AND BERRIES			
Fruit Fresh Nes			10

LIVESTOCK NUMBERS

	Birth rate	Take-off rate
	%	%
Cattle		19
Sheep		62
Goats		21
Pigs		131
Chickens		150

LIVESTOCK PRODUCTS

MEAT			
	Average	Average	Carcass weight as

	live weight	carcass weight	% of live weight
	KG or GR/AN	KG or GR/AN	%
Cattle	400	224	56
Sheep	29	16	55
Goats	28	12	42
Pigs	75	54	72
Chickens	1100	800	72
EDIBLE OFFALS			
	Yield per	Offals content	
	animal	of live weight	
	KG	%	
Offals of Cattle, Edible	25	6.3	
Offals of Sheep, Edible	3	10	
Offals of Goats, Edible	2.4	8.6	
Offals of Pigs, Edible	4	5.3	
SLAUGHTER FATS			
	Yield per	Fats content	
	animal	of live weight	
	KG	%	
Fat of Cattle	6	1.5	
Fat of Sheep	0.4	1.4	
Fat of Goats	0.3	1.1	
Fat of Pigs	4	5.3	
HIDES AND SKINS			
	Average fresh	Hides content	
	weight per piece	of live weight	
	KG or GR	%	
Cattle Hides, Fresh	25	6.3	
Sheepskins, Fresh	2	6.9	
Goatskins, Fresh	2	7.1	
MILK			
	Yield per	Extraction rates	Waste of supply
	milking animal		
	KG	%	%
Cow Milk, Whole, Fresh	398		
Butter of Cow Milk		4.2	
Cheese (Whole Cow Milk)		8.8	
EGGS			
	Yield per	Hatching eggs as	Average weight
	layer	% of production	of an egg
	KG	%	GR
Hen Eggs	2.5	22	40
Eggs Excl Hen	0		1
WOOL			
	Yield per	Clean yield of	
	sheep shorn	greasy wool	

	<i>KG</i>	<i>%</i>
Wool, Greasy	0.6	59

NIGER**CULTURES ET PRODUITS DÉRIVÉS**

	Taux d'ensemencement KG/HA	Coefficients d'extraction %	Déchets des disponibilités %
CÉRÉALES			
Blé	50		5
Farine de Blé		75	1.2
Son de Blé		22	
Riz, Paddy	60		4
Riz usiné		64	2
Son de Riz		8	
Maïs	19		9.2
Farine de Maïs		90	
Son de Maïs		4	
Millet	14		15
Farine de Millet		70	
Son de Millet		14	
Sorgho	19		18
Farine de Sorgho		70	
Son de Sorgho		14	
Fonio	20		10
Farine de Fonio		70	
Son de Fonio		20	
RACINES ET TUBERCULES			
Pommes de Terre	1000		10
Patates Douces			10
Manioc			10
LÉGUMINEUSES SÈCHES			
Pois à Vache Secs	40		17
Légumineuses Sèches Nda	50		14
CULTURES SACCHARIFÈRES			
Sucre de Canne (Brut)		10	
Sucre Raffiné		92	
Mélasses		3	
CULTURES OLÉIFÈRES			
Arachides Non décortiq	59		3.1
Arachides décortiquées		72	
Huile d'Arachide		49	
Tourteaux d'Arachides		52	
Graines de Sésame	10		5
Graines de Coton	20	56	5
Huile de Coton		12	
Tourteaux de Coton		50	
LÉGUMES ET MELONS			
Tomates			10

Oignons+Echalotes Frais	5		
Oignons Secs	10		
Légumes Frais Nda	10		
Légumes déshydratés	25		
FRUITS ET BAIES			
Dattes	10		
Fruits Frais Nda	10		
AUTRES CULTURES			
Fibres de Coton	37		
ANIMAUX D'ÉLEVAGE			
	Coefficient	Coefficient	
	de natalité	d'abattages	
	%	%	
Bovins		17	
Ovins		24	
Caprins		33	
Porcins		80	
Poules		144	
PRODUITS DE L'ÉLEVAGE			
VIANDE			
	Poids-vif	Poids moyen	Poids de carcasse
	moyen	de la carcasse	en % du poids-vif
	KG ou GR/AN	KG ou GR/AN	%
Bovins	275	114	41
Ovins	29	16	55
Caprins	24	12	50
Porcins	60	45	75
Poules	1100	800	72
Chevaux	280	130	46
Chameaux	305	142	46
ABATS COMESTIBLES			
	Rendement	Contenu d'abats	
	par animal	dans le poids-vif	
	KG	%	
Abats Comestibles,Bovins	22	8	
Abats Comestibles Ovins	2.2	7.6	
Abats Comestib de Chèvre	2	8.3	
Abats Comestibl. de Porc	4.5	7.5	
Abats de Cheval	11	3.9	
Abats Comestibl Chameau	20	6.6	
GRAISSES D'ABATTAGE			
	Rendement	Contenu de graisses	
	par animal	dans le poids-vif	
	KG	%	
Graisse de Bovins	3.3	1.2	
Graisse d' Ovins	0.3	1	

Graisse de Caprins	0.3	1.3	
Graisse de Porc	4.5	7.5	
Graisse de Chameau	8	2.6	
CUIRS ET PEAUX			
	Poids moyen par	Contenu de peaux	
	unité fraîche	dans le poids-vif	
	KG ou GR	%	
Peaux Fraîches de Bovins	20	7.2	
Peaux Fraîches d'Ovins	2	6.9	
Peaux Fraîches Caprins	2	8.3	
Peaux Fraîches de Cheval	16	5.7	
Peaux Fraîches Chameau	25	8.2	
LAIT			
	Rendement par	Coefficients	Déchets des
	femelle laitière	d'extraction	disponibilités
	KG	%	%
Lait de Vache, Ent, Frai	400		5
Beurre de Lait de Vache		5	
Lait de Brebis	20		
Fromage de Brebis		25	
Lait de Chèvre	50		
Fromage de Chèvre		12	
Lait de Chameau	200		
OEUFS			
	Rendement par	Oeufs à couvrir %	Poids moyen
	pondeuse	de la production	d'un oeuf
	KG	%	GR
Oeufs de Poule	1.7	14	34

NIGERIA**CROPS AND DERIVED PRODUCTS**

	Seeding rates	Extraction rates	Waste of supply
	KG/HA	%	%
CEREALS			
Wheat	50		2
Flour of Wheat		72	2
Bran of Wheat		25	
Rice, Paddy	50		7.3
Rice, Husked		70	3
Milled Paddy Rice		66	2
Bran of Rice		10	
Maize	25		20
Flour of Maize		90	2
Bran of Maize		7	
Millet	16		20
Flour of Millet		85	2
Bran of Millet		12	
Sorghum	20		20
Flour of Sorghum		85	2
Bran of Sorghum		12	
Fonio	13		15
Flour of Fonio		95	2
Bran of Fonio		3	
Cereals Nes			10
ROOTS AND TUBERS			
Potatoes			14
Sweet Potatoes			30
Cassava			54
Flour of Cassava		20	5
Cassava Tapioca		20	3
Taro (Coco Yam)	2906		30
Yams			30
PULSES			
Cow Peas, Dry	35		20
Pulses Nes	65		25
SUGAR CROPS			
Sugar Cane			4
Cane Sugar		10	
Sugar (Noncentrifugal)		8	
Sugar Refined		92	
Molasses		5	
Bagasse		25	
OIL-BEARING CROPS			
Soybeans	27		19

Oil of Soya Beans		18	
Cake of Soya Beans		80	
Groundnuts in Shell	70		5
Groundnuts Shelled		70	2
Oil of Groundnuts		45	
Cake of Groundnuts		55	
Coconuts			7
Copra		20	
Oil of Coconuts		64	
Cake of Coconuts		35	
Palm Kernels		7	
Oil of Palm		11	3
Oil of Palm Kernels		46	
Cake of Palm Kernels		50	
Butter of Karité Nuts		35	
Sesame Seed	12		12
Oil of Sesame Seed		40	
Cake of Sesame Seed		60	
Cottonseed	60	65	5
Oil of Cotton Seed		18	
Cake of Cotton Seed		50	
VEGETABLES AND MELONS			
Tomatoes			14
Chillies+Peppers, Green			15
Onions+Shallots, Green			15
Green Corn (Maize)			5
Vegetables Fresh Nes			14
FRUITS AND BERRIES			
Citrus Fruit Nes			15
Ferm. Beverages Exc Wine			10
Mangoes			10
Pineapples			10
Papayas			10
Fruit Fresh Nes			15
STIMULANTS AND BEVERAGES			
Coffee Roasted		80	
Coffee Subst Cont Coffee		20	
Coffee Extracts		36	
Cocoa Paste		80	
Cocoa Husks+Shell		20	
Cocoa Butter		48	
Cocoa Powder and Cake		51	
OTHER CROPS			
Cotton Lint		32	
Cotton Linter		4	
LIVESTOCK NUMBERS			
	Birth rate	Take-off rate	
	%	%	
Cattle		7.6	

Sheep	31
Goats	41
Pigs	85
Chickens	135

LIVESTOCK PRODUCTS**MEAT**

	Average live weight KG or GR/AN	Average carcass weight KG or GR/AN	Carcass weight as % of live weight %
Cattle	337	167	49
Sheep	22	11	50
Goats	25	12	50
Pigs	55	45	81
Chickens	1250	1000	80

EDIBLE OFFALS

	Yield per animal KG	Offals content of live weight %
Offals of Cattle, Edible	25	7.4
Offals of Sheep, Edible	2	9.1
Offals of Goats, Edible	2	8
Offals of Pigs, Edible	2	3.6

SLAUGHTER FATS

	Yield per animal KG	Fats content of live weight %
Fat of Cattle	4.6	1.4
Fat of Sheep	0.3	1.4
Fat of Goats	0.3	1.2
Fat of Pigs	2.5	4.5

HIDES AND SKINS

	Average fresh weight per piece KG or GR	Hides content of live weight %
Cattle Hides, Fresh	20	5.9
Sheepskins, Fresh	2	9.1
Goatskins, Fresh	2	8

MILK

	Yield per milking animal KG	Extraction rates %	Waste of supply %
Cow Milk, Whole, Fresh	233		5
Butter of Cow Milk		5	

EGGS

	Yield per Hatching eggs as	Average weight
--	-------------------------------	----------------

Technical Conversion Factors

	layer	% of production	of an egg
	<i>KG</i>	<i>%</i>	<i>GR</i>
Hen Eggs	4.2	7	40

RÉUNION

CULTURES ET PRODUITS DÉRIVÉS

	Taux d'ensemencement KG/HA	Coefficients d'extraction %	Déchets des disponibilités %
CÉRÉALES			
Blé			2.3
Farine de Blé		80	4
Son de Blé		18	
Riz usiné			11
Maïs	39		4
Farine de Maïs		80	
Son de Maïs		13	
RACINES ET TUBERCULES			
Pommes de Terre	1200		10
Patates Douces			14
Manioc			14
Manioc sec			10
LÉGUMINEUSES SÈCHES			
Haricots Secs	100		10
Légumineuses Sèches Nda			10
CULTURES SACCHARIFÈRES			
Sucre de Canne (Brut)		11	
Sucre Raffiné		92	
Mélasses		3.5	
Bagasse		25	
CULTURES OLÉIFÈRES			
Arachides Non décortiq	60		5
Arachides décortiquées		70	
Huile d'Arachide		42	
Tourteaux d'Arachides		55	
Noix de Coco			10
LÉGUMES ET MELONS			
Choux			6
Tomates			10
Aubergines			5
Oignons+Echalotes Frais			10
Haricots Verts à Ecosser			10
Carottes			4
Légumes Frais Nda			10
FRUITS ET BAIES			
Bananes			10
Oranges			10
Citrons et Limes			10
Pamplemousses+Pomelos			10
Pommes			10

Pêches et Nectarines	10		
Fruits à Noyau Frais Nda	10		
Fraises	10		
Raisins	10		
Vin	59		
Mangues	8		
Avocats	10		
Ananas	10		
Papayes	5		
Fruits Tropic Frais Nda	5		
Fruits Frais Nda	10		
STIMULANTS ET BOISSONS			
Pâte de Cacao	80		
Coque+Décht Cacao	20		
Beurre Graisse de Cacao	47		
Poudre de Cacao	53		
ANIMAUX D'ÉLEVAGE			
	Coefficient	Coefficient	
	de natalité	d'abattages	
	%	%	
Bovins		19	
Ovins		42	
Caprins		21	
Porcins		104	
Poules		87	
Dindons		198	
Lapins		797	
PRODUITS DE L'ÉLEVAGE			
VIANDE			
	Poids-vif	Poids moyen	Poids de carcasse
	moyen	de la carcasse	en % du poids-vif
	KG ou GR/AN	KG ou GR/AN	%
Bovins	423	229	54
Ovins	24	12	50
Caprins	24	9.7	40
Porcins	147	112	76
Poules	1300	1000	76
Canards		1900	
Dindons	3500	3000	85
Chevaux	415	207	50
Lapins	1600	1200	75
ABATS COMESTIBLES			
	Rendement	Contenu d'abats	
	par animal	dans le poids-vif	
	KG	%	
Abats Comestibles,Bovins	22	5.2	
Abats Comestibles Ovins	2.4	10	

Abats Comestib de Chèvre	2.5	10	
Abats Comestibl. de Porc	3	2	
Abats de Cheval	9.3	2.2	
GRAISSES D'ABATTAGE			
	Rendement	Contenu de graisses	
	par animal	dans le poids-vif	
	KG	%	
Graisse de Bovins	4	0.9	
Graisse d'Ovins	0.5	2.1	
Graisse de Caprins	0.3	1.2	
Graisse de Porc	2.5	1.7	
CUIRS ET PEAUX			
	Poids moyen par	Contenu de peaux	
	unité fraîche	dans le poids-vif	
	KG ou GR	%	
Peaux Fraîches de Bovins	21	5	
Peaux Fraîches d'Ovins	2.5	10	
Peaux Fraîches Caprins	2	8.2	
Peaux Fraîches de Cheval	15	3.6	
Peaux de Lapin	400	25	
LAIT			
	Rendement par	Coefficients	Déchets des
	femelle laitière	d'extraction	disponibilités
	KG	%	%
Lait de Vache, Ent, Frai	792		5
Lait de Chèvre	30		
OEUFS			
	Rendement par	Oeufs à couver %	Poids moyen
	pondeuse	de la production	d'un oeuf
	KG	%	GR
Oeufs de Poule	11	14	53

RWANDA**CULTURES ET PRODUITS DÉRIVÉS**

	Taux d'ensemencement KG/HA	Coefficients d'extraction %	Déchets des disponibilités %
CÉRÉALES			
Blé	80		2
Farine de Blé		75	4
Son de Blé		20	
Riz, Paddy	65		7
Riz usiné		64	3.1
Son de Riz		8	
Malt d'Orge		80	
Maïs	30		10
Farine de Maïs		90	
Son de Maïs		5	
Millet	15		3
Farine de Millet		90	
Son de Millet		10	
Sorgho	20		3
Farine de Sorgho		95	
Son de Sorgho		5	
RACINES ET TUBERCULES			
Pommes de Terre	800		4
Patates Douces			6.1
Manioc			3
Farine de Manioc		30	
Taros (Colocases)			10
Ignames			10
LÉGUMINEUSES SÈCHES			
Haricots Secs	30		5.5
Pois Secs	24		5.7
CULTURES SACCHARIFÈRES			
Sucre de Canne (Brut)		9.9	
Sucre Raffiné		92	
Mélasses		3.5	
Bagasse		25	
CULTURES OLÉIFÈRES			
Graines de Soja	25		5
Arachides Non décortiq	80		5
Arachides décortiquées		70	
Huile d'Arachide		40	
Tourteaux d'Arachides		55	
LÉGUMES ET MELONS			
Courges et Autres Cucurb			10
Légumes Frais Nda			10

FRUITS ET BAIES

Plantains		9
Boissons Ferm. Exc Vin	35	10
Fruits Frais Nda		5

STIMULANTS ET BOISSONS

Café Torréfié	80	
---------------	----	--

ANIMAUX D'ÉLEVAGE

	Coefficient de natalité %	Coefficient d'abattages %
Bovins		22
Ovins		20
Caprins		30
Porcins		53
Poules		116
Lapins		319

PRODUITS DE L'ÉLEVAGE**VIANDE**

	Poids-vif moyen KG ou GR/AN	Poids moyen de la carcasse KG ou GR/AN	Poids de carcasse en % du poids-vif %
Bovins	230	104	45
Ovins	23	12	52
Caprins	22	11	50
Porcins	60	42	70
Poules	1100	900	81
Lapins	1800	1200	66

ABATS COMESTIBLES

	Rendement par animal KG	Contenu d'abats dans le poids-vif %
Abats Comestibles, Bovins	20	9
Abats Comestibles Ovins	2.4	10
Abats Comestib de Chèvre	2.2	10
Abats Comestibl. de Porc	1.7	2.8

GRAISSES D'ABATTAGE

	Rendement par animal KG	Contenu de graisses dans le poids-vif %
Graisse de Bovins	3.1	1.3
Graisse d'Ovins	0.4	1.7
Graisse de Caprins	0.3	1.4
Graisse de Porc	2.5	4.2

CUIRS ET PEAUX

	Poids moyen par	Contenu de peaux
--	-----------------	------------------

	unité fraîche	dans le poids-vif	
	KG ou GR	%	
Peaux Fraîches de Bovins	15	6.5	
Peaux Fraîches d'Ovins	2.8	12	
Peaux Fraîches Caprins	2.5	11	
LAIT			
	Rendement par	Coefficients	Déchets des
	femelle laitière	d'extraction	disponibilités
	KG	%	%
Lait de Vache, Ent, Frai	715		5
Beurre de Lait de Vache		4	
Lait de Brebis	20		
Lait de Chèvre	40		
OEUFS			
	Rendement par	Oeufs à couver %	Poids moyen
	pondeuse	de la production	d'un oeuf
	KG	%	GR
Oeufs de Poule	2.8	4	35
MIEL			
	Rendement en		
	miel par ruche		
	KG		
Miel	7.9		

SAO TOMÉ-ET-PRINCIPE

CULTURES ET PRODUITS DÉRIVÉS

	Taux d'ensemencement KG/HA	Coefficients d'extraction %	Déchets des disponibilités %
CÉRÉALES			
Farine de Blé			3.6
Riz usiné			3.2
Maïs	30		7
Farine de Maïs		95	
Son de Maïs		3	
RACINES ET TUBERCULES			
Pommes de Terre			5
Manioc			10
Taros (Colocases)	506		20
Ignames			10
Tubercules+Racines Nda			10
LÉGUMINEUSES SÈCHES			
Légumineuses Sèches Nda			6
CULTURES OLÉIFÈRES			
Noix de Coco			14
Coprah		19	
Huile de Coprah		64	
Tourteaux de Coprah		35	
Palmistes		10	
Huile de Palme		5	
Huile de Palmiste		48	
Tourteaux de Palmiste		50	
LÉGUMES ET MELONS			
Légumes Frais Nda			10
FRUITS ET BAIES			
Bananes			10
Fruits Frais Nda			10

ANIMAUX D'ÉLEVAGE

	Coefficient de natalité %	Coefficient d'abattages %
Bovins		15
Ovins		20
Caprins		35
Porcins		81
Poules		199
Dindons		100

PRODUITS DE L'ÉLEVAGE**VIANDE**

	Poids-vif moyen KG ou GR/AN	Poids moyen de la carcasse KG ou GR/AN	Poids de carcasse en % du poids-vif %
Bovins	280	176	63
Ovins	20	10	50
Caprins	22	11	50
Porcins	68	46	67
Poules	1000	800	80
Canards		1000	
Dindons	3600	3000	83

ABATS COMESTIBLES

	Rendement par animal KG	Contenu d'abats dans le poids-vif %
Abats Comestibles, Bovins	25	8.9
Abats Comestibles Ovins	2.4	12
Abats Comestib de Chèvre	2.2	10
Abats Comestibl. de Porc	2.4	3.5

GRAISSES D'ABATTAGE

	Rendement par animal KG	Contenu de graisses dans le poids-vif %
Graisse de Bovins	3.7	1.3
Graisse d'Ovins	0.4	2
Graisse de Caprins	0.3	1.4
Graisse de Porc	3.6	5.3

CUIRS ET PEAUX

	Poids moyen par unité fraîche KG ou GR	Contenu de peaux dans le poids-vif %
Peaux Fraîches de Bovins	30	10
Peaux Fraîches d'Ovins	3	15
Peaux Fraîches Caprins	2	9.1

LAIT

	Rendement par femelle laitière KG	Coefficients d'extraction %	Déchets des disponibilités %
Lait de Vache, Ent, Frai	170		

OEUFS

	Rendement par pondeuse KG	Oeufs à couvrir % de la production %	Poids moyen d'un oeuf GR
Oeufs de Poule	3.5	11	43

SÉNÉGAL

CULTURES ET PRODUITS DÉRIVÉS

	Taux d'ensemencement KG/HA	Coefficients d'extraction %	Déchets des disponibilités %
CÉRÉALES			
Blé			1
Farine de Blé		76	1
Son de Blé		20	
Riz, Paddy	110		15
Riz décortiqué			1.9
Riz usiné		70	2
Son de Riz		6	
Malt d'Orge		80	
Maïs	18		15
Farine de Maïs		85	1
Son de Maïs		8	
Millet	8		15
Farine de Millet		65	1
Son de Millet		30	
Sorgho	6		15
Farine de Sorgho		82	2
Son de Sorgho		10	
Céréales Nda	30		5
RACINES ET TUBERCULES			
Pommes de Terre	1000		10
Patates Douces			15
Manioc			15
Manioc sec		45	
LÉGUMINEUSES SÈCHES			
Pois à Vache Secs	30		
Légumineuses Sèches Nda	18		15
CULTURES SACCHARIFÈRES			
Sucre de Canne (Brut)		10	
Sucre Raffiné		92	
Mélasses		4	
Bagasse		25	
CULTURES OLÉIFÈRES			
Arachides Non décortiq	130		5
Arachides décortiquées		55	
Huile d'Arachide		44	
Tourteaux d'Arachides		55	
Palmistes		8.3	15
Huile de Palme		22	
Huile de Palmiste		45	
Tourteaux de Palmiste		52	

Huile de Tournesol	35		
Tourteaux de Tournesol	45		
Graines de Coton	35	61	
Huile de Coton		18	
Tourteaux de Coton		45	
LÉGUMES ET MELONS			
Tomates			10
Oignons Secs			8
Légumes Frais Nda			10
Légumes déshydratés		25	
Pastèques			10
FRUITS ET BAIES			
Bananes			10
Oranges			10
Tang.Mand.Clément.Satsma			5
Pommes			3
Poires			3
Fruits à Noyau Frais Nda			3.1
Raisins			3
Mangues			20
Fruits Tropic Frais Nda			10
Fruits Frais Nda			5
STIMULANTS ET BOISSONS			
Café Torréfié		80	
AUTRES CULTURES			
Fibres de Coton		47	
ANIMAUX D'ÉLEVAGE			
	Coefficient de natalité %	Coefficient d'abattages %	
Bovins		10	
Ovins		25	
Caprins		25	
Porcins		75	
Poules		100	
PRODUITS DE L'ÉLEVAGE			
VIANDE			
	Poids-vif moyen KG ou GR/AN	Poids moyen de la carcasse KG ou GR/AN	Poids de carcasse en % du poids-vif %
Bovins	250	125	50
Ovins	28	12	43
Caprins	20	10	50
Porcins	35	26	75
Poules	1300	1000	76
Chevaux	250	125	50
Chameaux	300	150	50

ABATS COMESTIBLES			
	Rendement	Contenu d'abats	
	par animal	dans le poids-vif	
	KG	%	
Abats Comestibles,Bovins	25	10	
Abats Comestibles Ovins	2.6	9.3	
Abats Comestib de Chèvre	2.6	13	
Abats Comestibl. de Porc	3	8.6	
Abats de Cheval	14	5.6	
GRAISSES D'ABATTAGE			
	Rendement	Contenu de graisses	
	par animal	dans le poids-vif	
	KG	%	
Graisse de Bovins	2.5	1	
Graisse d'Ovins	0.3	1.1	
Graisse de Caprins	0.3	1.5	
Graisse de Porc	2	5.7	
CUIRS ET PEAUX			
	Poids moyen par	Contenu de peaux	
	unité fraîche	dans le poids-vif	
	KG ou GR	%	
Peaux Fraîches de Bovins	25	10	
Peaux Fraîches d'Ovins	2.9	10	
Peaux Fraîches Caprins	2.5	12	
Peaux Fraîches de Cheval	20	8	
LAIT			
	Rendement par	Coefficients	Déchets des
	femelle laitière	d'extraction	disponibilités
	KG	%	%
Lait de Vache, Ent, Frai	360		5
Beurre de Lait de Vache		4.2	
Lait de Brebis	8		
Lait de Chèvre	20		
OEUFS			
	Rendement par	Oeufs à couver %	Poids moyen
	pondeuse	de la production	d'un oeuf
	KG	%	GR
Oeufs de Poule	2	11	50

SEYCHELLES**CROPS AND DERIVED PRODUCTS**

	Seeding rates	Extraction rates	Waste of supply
	KG/HA	%	%

CEREALS

Wheat			5
Flour of Wheat		75	
Bran of Wheat		22	
Milled Paddy Rice			3.5
Maize			5.2
Flour of Maize		90	
Bran of Maize		8	

ROOTS AND TUBERS

Potatoes			5
Cassava			3

PULSES

Lentils			5.7
Pulses Nes			5

SUGAR CROPS

Sugar Refined		92	
---------------	--	----	--

OIL-BEARING CROPS

Copra		17	
Oil of Coconuts		54	
Cake of Coconuts		35	

FRUITS AND BERRIES

Bananas			5
Oranges			5
Apples			5
Mangoes			3.1
Avocados			3
Pineapples			3
Fruit Tropical Fresh Nes			3
Fruit Fresh Nes			10

LIVESTOCK NUMBERS

	Birth rate	Take-off rate
	%	%

Cattle		12
Goats		34
Pigs		120
Chickens		165

LIVESTOCK PRODUCTS

MEAT			
	Average live weight KG or GR/AN	Average carcass weight KG or GR/AN	Carcass weight as % of live weight %
Cattle	360	217	60
Goats	22	11	50
Pigs	65	50	76
Chickens	1200	1000	83
Ducks		1300	
EDIBLE OFFALS			
	Yield per animal KG	Offals content of live weight %	
Offals of Cattle, Edible	25	6.9	
Offals of Goats, Edible	2	9.1	
Offals of Pigs, Edible	2	3.1	
SLAUGHTER FATS			
	Yield per animal KG	Fats content of live weight %	
Fat of Cattle	4	1.1	
Fat of Goats	0.2	0.9	
Fat of Pigs	2	3.1	
HIDES AND SKINS			
	Average fresh weight per piece KG or GR	Hides content of live weight %	
Cattle Hides, Fresh	25	6.9	
Goatskins, Fresh	2	9.1	
MILK			
	Yield per milking animal KG	Extraction rates %	Waste of supply %
Cow Milk, Whole, Fresh	535		5
EGGS			
	Yield per layer KG	Hatching eggs as % of production %	Average weight of an egg GR
Hen Eggs	7	2.7	47
Eggs Excl Hen	6		70

SIERRA LEONE**CROPS AND DERIVED PRODUCTS**

	Seeding rates	Extraction rates	Waste of supply
	KG/HA	%	%
CEREALS			
Wheat			2
Flour of Wheat		75	2
Bran of Wheat		22	
Rice, Paddy	100		10
Milled Paddy Rice		65	2
Bran of Rice		8	
Maize	19		5.2
Flour of Maize		90	2
Bran of Maize		7	
Millet	29		5.3
Flour of Millet		85	2
Bran of Millet		12	
Sorghum	30		5.2
Flour of Sorghum		85	2
Bran of Sorghum		12	
Cereals Nes	30		5
ROOTS AND TUBERS			
Sweet Potatoes			10
Cassava Tapioca		20	
Taro (Coco Yam)			10
PULSES			
Broad Beans, Dry	30		10
Peas, Dry	30		10
Pulses Nes	40		10
SUGAR CROPS			
Sugar Cane			10
Cane Sugar		9.4	
Sugar Refined		92	
Molasses		5	
OIL-BEARING CROPS			
Groundnuts in Shell	70		5
Groundnuts Shelled		70	
Coconuts			10
Palm Kernels		13	2.1
Oil of Palm		20	
Oil of Palm Kernels		45	
Cake of Palm Kernels		53	
Sesame Seed	10		3
VEGETABLES AND MELONS			
Tomatoes			10

Vegetables Fresh Nes	10		
FRUITS AND BERRIES			
Plantains	5		
Citrus Fruit Nes	10		
Mangoes	10		
Fruit Fresh Nes	10		
STIMULANTS AND BEVERAGES			
Cocoa Paste	80		
Cocoa Husks+Shell	20		
Cocoa Butter	47		
Cocoa Powder and Cake	53		
LIVESTOCK NUMBERS			
	Birth rate	Take-off rate	
	%	%	
Cattle	10		
Sheep	18		
Goats	22		
Pigs	76		
Chickens	157		
LIVESTOCK PRODUCTS			
MEAT			
	Average	Average	Carcass weight as
	live weight	carcass weight	% of live weight
	KG or GR/AN	KG or GR/AN	%
Cattle	180	90	50
Sheep	25	11	44
Goats	20	9	45
Pigs	70	58	82
Chickens	1200	900	75
Ducks		1200	
EDIBLE OFFALS			
	Yield per	Offals content	
	animal	of live weight	
	KG	%	
Offals of Cattle, Edible	27	15	
Offals of Sheep, Edible	2.2	8.8	
Offals of Goats, Edible	2	10	
Offals of Pigs, Edible	2.5	3.5	
SLAUGHTER FATS			
	Yield per	Fats content	
	animal	of live weight	
	KG	%	
Fat of Cattle	3.3	1.8	
Fat of Sheep	0.3	1.2	
Fat of Goats	0.2	1	

Fat of Pigs	3	4.3	
HIDES AND SKINS			
	Average fresh	Hides content	
	weight per piece	of live weight	
	KG or GR	%	
Cattle Hides, Fresh	21	11	
Sheepskins, Fresh	2	8	
Goatskins, Fresh	2.9	14	
MILK			
	Yield per	Extraction rates	Waste of supply
	milking animal		
	KG	%	%
Cow Milk, Whole, Fresh	250		5
EGGS			
	Yield per	Hatching eggs as	Average weight
	layer	% of production	of an egg
	KG	%	GR
Hen Eggs	2.3	10	47
Eggs Excl Hen	2		50

SOMALIA**CROPS AND DERIVED PRODUCTS**

	Seeding rates	Extraction rates	Waste of supply
	KG/HA	%	%
CEREALS			
Wheat	80		2.3
Flour of Wheat		80	2
Bran of Wheat		20	
Rice, Paddy	80		5
Milled Paddy Rice		67	
Bran of Rice		10	
Maize	30		5.5
Flour of Maize		95	2
Bran of Maize		4	
Sorghum	20		5.7
Flour of Sorghum		95	2
Bran of Sorghum		4	
ROOTS AND TUBERS			
Potatoes			10
Sweet Potatoes			20
Cassava			20
PULSES			
Beans, Dry	80		8
SUGAR CROPS			
Cane Sugar		9.5	
Sugar Refined		92	
Molasses		2.9	
Bagasse		25	
OIL-BEARING CROPS			
Groundnuts in Shell	60		5
Sesame Seed	10		5.9
Oil of Sesame Seed		45	
Cake of Sesame Seed		50	
Cottonseed	80	66	
Oil of Cotton Seed		17	
Cake of Cotton Seed		50	
VEGETABLES AND MELONS			
Vegetables Fresh Nes			10
Watermelons			5
FRUITS AND BERRIES			
Bananas			5
Oranges			2
Lemons and Limes			2
Grapefruit and Pomelo			2
Mangoes			5

Dates	2		
Fruit Fresh Nes	10		
OTHER CROPS			
Cotton Lint	33		
Cotton Linter	4		
LIVESTOCK NUMBERS			
Birth rate	Take-off rate		
%	%		
Cattle	8.9		
Sheep	25		
Goats	26		
Pigs	60		
Chickens	130		
LIVESTOCK PRODUCTS			
MEAT			
Average	Average	Carcass weight as	
live weight	carcass weight	% of live weight	
KG or GR/AN	KG or GR/AN	%	
Cattle	230	110	47
Sheep	26	13	50
Goats	26	13	50
Pigs	70	50	71
Chickens	1100	800	72
Camels	360	170	47
EDIBLE OFFALS			
Yield per	Offals content		
animal	of live weight		
KG	%		
Offals of Cattle, Edible	21	9.1	
Offals of Sheep, Edible	2.5	9.6	
Offals of Goats, Edible	1.5	5.8	
Offals of Pigs, Edible	5	7.1	
Offals of Camel, Edible	30	8.3	
SLAUGHTER FATS			
Yield per	Fats content		
animal	of live weight		
KG	%		
Fat of Cattle	4	1.7	
Fat of Sheep	0.4	1.5	
Fat of Goats	0.2	0.8	
Fat of Pigs	5	7.1	
Fat of Camels	9	2.5	
HIDES AND SKINS			
Average fresh	Hides content		

	weight per piece	of live weight	
	KG or GR	%	
Cattle Hides, Fresh	20	8.7	
Sheepskins, Fresh	2.5	9.6	
Goatskins, Fresh	2	7.7	
Camel Hides, Fresh	23	6.4	
MILK			
	Yield per	Extraction rates	Waste of supply
	milking animal		
	KG	%	%
Cow Milk, Whole, Fresh	410		10
Ghee (From Cow Milk)		5	
Sheep Milk	59		
Goat Milk	58		
Camel Milk	392		
EGGS			
	Yield per	Hatching eggs as	Average weight
	layer	% of production	of an egg
	KG	%	GR
Hen Eggs	1.9	12	40

SOUTH AFRICA

CROPS AND DERIVED PRODUCTS

	Seeding rates KG/HA	Extraction rates %	Waste of supply %
CEREALS			
Wheat	120		2.1
Flour of Wheat		80	
Bran of Wheat		18	
Germ of Wheat		2	
Rice, Paddy	70		2
Milled Paddy Rice		66	
Bran of Rice		20	
Rice Flour		80	
Barley	110		2.2
Malt of Barley		80	
Maize	14		7.7
Germ of Maize		7	
Flour of Maize		80	
Bran of Maize		11	
Oil of Maize		40	
Cake of Maize		59	
Maize Gluten		13	
Starch of Maize		80	
Rye	35		2.3
Flour of Rye		67	
Bran of Rye		28	
Oats	25		2.1
Oats, Rolled		60	
Bran of Oats		18	
Millet	6		
Flour of Millet		90	
Bran of Millet		8	
Sorghum	6		5.4
Flour of Sorghum		85	
Bran of Sorghum		15	
Buckwheat	65		2
Flour of Buckwheat		60	
Bran of Buckwheat		12	
ROOTS AND TUBERS			
Potatoes	1200		5
Flour of Potatoes		25	
Potatoes, frozen		90	
Potato Offals		10	
Potato Tapioca		11	
Sweet Potatoes			2

PULSES			
Beans, Dry	65		2.5
Peas, Dry	100		2
Cow Peas, Dry	20		2
Lupins	20		2
Flour of Pulses		80	
Bran of Pulses		20	
SUGAR CROPS			
Sugar Cane			5
Cane Sugar		11	
Sugar Refined		92	
Molasses		4.9	
Bagasse		25	
NUTS			
Preprd Nuts(Excl.Grnuts)		100	
OIL-BEARING CROPS			
Soybeans	75		3
Oil of Soya Beans		16	
Cake of Soya Beans		80	
Groundnuts in Shell	65		4.1
Groundnuts Shelled		70	
Oil of Groundnuts		45	
Cake of Groundnuts		54	
Oil of Coconuts		64	
Cake of Coconuts		35	
Castor Beans	15		5
Oil of Castor Beans		45	
Sunflower Seed	6		
Oil of Sunflower Seed		42	
Cake of Sunflower Seed		42	
Oil of Rapeseed		38	
Cake of Rapeseed		57	
Oil of Sesame Seed		44	
Cake of Sesame Seed		50	
Flour of Mustard		80	
Cottonseed	12	61	3
Oil of Cotton Seed		17	
Cake of Cotton Seed		47	
VEGETABLES AND MELONS			
Cabbages			10
Lettuce			10
Tomatoes			10
Tomatojuice Single-Stren		80	
Tomato Paste		30	
Peeled Tomatoes		80	
Cauliflower			10
Pumpkins, Squash, Gourds			10
Cucumbers and Gherkins			10
Onions, Dry			10
Beans, Green			10
Peas, Green			10
Carrots			10

Green Corn (Maize)		10
Sweet Corn Frozen	90	
Sweet Corn Prep. or Pres	80	
Dried Mushrooms	20	
Canned Mushrooms	80	
Vegetables Fresh Nes		10
Vegetables Dehydrated	20	
Vegetables Pr by Vinegar	100	
Vegetables Prepared Nes	75	
Vegetables Frozen	100	
Veg. in Temp Preservativ	100	
Watermelons		10
Cantaloupes+Oth Melons		10
FRUITS AND BERRIES		
Bananas		10
Oranges		5.1
Oranjucice Single-Strengt	50	
Oranjucice Concentrated	15	
Lemons and Limes		5.5
Grapefruit and Pomelo		5.6
Grapefruitjuice Sing-Str	50	
Apples		5
Ferm. Beverages Exc Wine	40	
Applejuice Single Streng	65	
Pears		5.2
Quinces		5
Apricots		5
Dry Apricots	30	
Peaches and Nectarines		5
Plums		5.2
Plums, Dried (Prunes)	40	
Strawberries		2
Berries Nes		2
Raisins	25	
Grape Juice	75	
Must of Grapes	90	
Wine	77	
Figs		10
Figs, Dried	24	
Mangoes		5
Avocados		5
Pineapples		5
Pineapples, Canned	34	
Pineapplejuice Sing-Stre	25	
Mango Juice	12	
Mango Pulp	70	
Papayas		10
Fruit Fresh Nes		10
STIMULANTS AND BEVERAGES		
Coffee Roasted	80	
Coffee Subst Cont Coffee	20	
Coffee Extracts	33	

Cocoa Paste	80
Cocoa Husks+Shell	20
Cocoa Butter	47
Cocoa Powder and Cake	53
Chocolate Products Nes	470
OTHER CROPS	
Cotton Lint	35
Cotton Waste	4
Cotton Linter	3

LIVESTOCK NUMBERS

	Birth rate	Take-off rate
	%	%
Cattle	98	18
Sheep	98	27
Goats	98	30
Pigs	97	138
Chickens		600
Turkeys		116

LIVESTOCK PRODUCTS

MEAT			
	Average live weight KG or GR/AN	Average carcass weight KG or GR/AN	Carcass weight as % of live weight %
Cattle	391	215	55
Sheep	35	17	49
Goats	31	17	55
Pigs	85	65	76
Chickens	1700	1262	74
Ducks		2500	
Geese		3500	
Turkeys	9000	8000	88
Horses	420	200	47

EDIBLE OFFALS

	Yield per animal KG	Offals content of live weight %
Offals of Cattle, Edible	64	16
Offals of Sheep, Edible	6	17
Offals of Goats, Edible	6	19
Offals of Pigs, Edible	4	4.6
Offals of Horse	18	4.3

SLAUGHTER FATS

	Yield per animal	Fats content of live weight
--	---------------------	--------------------------------

	KG	%	
Fat of Cattle	1	0.3	
Fat of Sheep	0.3	0.7	
Fat of Goats	0.3	0.8	
Fat of Pigs	0.2	0.2	
HIDES AND SKINS			
	Average fresh	Hides content	
	weight per piece	of live weight	
	KG or GR	%	
Cattle Hides, Fresh	27	6.9	
Sheepskins, Fresh	2.5	7.1	
Goatskins, Fresh	1.5	4.8	
Horse Hides, Fresh	20	4.8	
MILK			
	Yield per	Extraction rates	Waste of supply
	milking animal		
	KG	%	%
Cow Milk, Whole, Fresh	4038		
Cream, Fresh		9	
Butter of Cow Milk		4.5	
Ghee (From Cow Milk)		5	
Whole Milk,Condensed		25	
Whole Milk, Evaporated		37	
Dry Whole Cow Milk		10	
Cheese (Whole Cow Milk)		15	
EGGS			
	Yield per	Hatching eggs as	Average weight
	layer	% of production	of an egg
	KG	%	GR
Hen Eggs	12	10	53
WOOL			
	Yield per	Clean yield of	
	sheep shorn	greasy wool	
	KG	%	
Wool, Greasy	2.6	61	
HONEY			
	Honey yield		
	per beehive		
	KG		
Honey	17		

SUDAN			
CROPS AND DERIVED PRODUCTS			
	Seeding rates	Extraction rates	Waste of supply
	KG/HA	%	%
CEREALS			
Wheat	136		2.1
Flour of Wheat		87	0.4
Bran of Wheat		10	
Rice, Paddy	40		7
Milled Paddy Rice		67	0.5
Bran of Rice		8	
Maize	40		6.5
Flour of Maize		90	2
Bran of Maize		8	
Millet	19		5.2
Flour of Millet		90	1
Bran of Millet		8	
Sorghum	19		4.8
Flour of Sorghum		90	1
Bran of Sorghum		8	
ROOTS AND TUBERS			
Potatoes	1000		10
Sweet Potatoes			10
Cassava			10
Yams			10
PULSES			
Beans, Dry	40		10
Broad Beans, Dry	40		11
Chick-Peas	40		10
Pulses Nes	40		10
SUGAR CROPS			
Cane Sugar		10	
Sugar Refined		92	
Molasses		4.5	5.4
Bagasse		45	
OIL-BEARING CROPS			
Groundnuts in Shell	10		12
Groundnuts Shelled		70	
Oil of Groundnuts		45	
Cake of Groundnuts		54	
Castor Beans	40		5
Oil of Castor Beans		45	
Oil of Sunflower Seed		30	
Cake of Sunflower Seed		50	
Sesame Seed	5.8		4.9

Oil of Sesame Seed		43	
Cake of Sesame Seed		50	
Cottonseed	30	63	3.1
Oil of Cotton Seed		17	
Cake of Cotton Seed		55	
VEGETABLES AND MELONS			
Tomatoes			15
Pumpkins, Squash, Gourds			15
Eggplants			15
Chillies+Peppers, Green			15
Onions, Dry			14
Garlic			10
Vegetables Fresh Nes			15
Vegetables Dehydrated		20	
Watermelons			15
Cantaloupes+Oth Melons			10
FRUITS AND BERRIES			
Bananas			15
Oranges			15
Tang.Mand.Clement.Satsma			10
Lemons and Limes			15
Grapefruit and Pomelo			15
Mangoes			15
Pineapples			10
Dates			10
Fruit Fresh Nes			15
OTHER CROPS			
Cotton Lint		33	
Cotton Waste		0.9	
Cotton Linter		1.1	
LIVESTOCK NUMBERS			
	Birth rate	Take-off rate	
	%	%	
Cattle		7.2	
Sheep		22	
Goats		23	
Chickens		77	
LIVESTOCK PRODUCTS			
MEAT			
	Average	Average	Carcass weight as
	live weight	carcass weight	% of live weight
	KG or GR/AN	KG or GR/AN	%
Cattle	217	108	50
Sheep	32	16	50
Goats	26	13	50
Chickens	1200	1000	83
Camels	490	225	45

EDIBLE OFFALS

	Yield per animal	Offals content of live weight
	KG	%
Offals of Cattle, Edible	18	8.3
Offals of Sheep, Edible	3.8	11
Offals of Goats, Edible	2.8	10
Offals of Camel, Edible	25	5.1

SLAUGHTER FATS

	Yield per animal	Fats content of live weight
	KG	%
Fat of Cattle	2	0.9
Fat of Sheep	0.5	1.6
Fat of Goats	0.4	1.5
Fat of Camels	6	1.2

HIDES AND SKINS

	Average fresh weight per piece	Hides content of live weight
	KG or GR	%
Cattle Hides, Fresh	21	9.7
Sheepskins, Fresh	2.4	7.5
Goatskins, Fresh	2.5	9.6
Camel Hides, Fresh	35	7.1

MILK

	Yield per milking animal	Extraction rates	Waste of supply
	KG	%	%
Cow Milk, Whole, Fresh	480		
Butter of Cow Milk		4.5	
Cheese (Whole Cow Milk)		12	
Sheep Milk	19		
Cheese of Sheep Milk		25	
Goat Milk	63		
Cheese of Goat Milk		25	
Camel Milk	250		

EGGS

	Yield per layer	Hatching eggs as % of production	Average weight of an egg
	KG	%	GR
Hen Eggs	5.3	6	60

WOOL

	Yield per sheep shorn	Clean yield of greasy wool
	KG	%
Wool, Greasy	1	50

HONEY	
Honey yield	
per beehive	
KG	
Honey	9.9

SWAZILAND**CROPS AND DERIVED PRODUCTS**

	Seeding rates	Extraction rates	Waste of supply
	KG/HA	%	%
CEREALS			
Wheat	110		2
Flour of Wheat		80	
Bran of Wheat		18	
Rice, Paddy	119		3
Milled Paddy Rice		66	
Bran of Rice		8	
Maize	39		7.9
Flour of Maize		95	5
Bran of Maize		3	
Sorghum	19		5
Flour of Sorghum		90	
Bran of Sorghum		8	
ROOTS AND TUBERS			
Potatoes	600		5
Sweet Potatoes			10
PULSES			
Beans, Dry	24		10
Cow Peas, Dry	40		10
Pulses Nes	50		10
SUGAR CROPS			
Cane Sugar		12	
Sugar Refined		91	
Molasses		3.8	2
Bagasse		25	
OIL-BEARING CROPS			
Groundnuts in Shell	60		10
Oil of Coconuts		64	
Cake of Coconuts		24	
Cottonseed	20	65	2
Oil of Cotton Seed		17	
Cake of Cotton Seed		47	
VEGETABLES AND MELONS			
Tomatoes			10
Vegetables Fresh Nes			10
FRUITS AND BERRIES			
Bananas			5
Oranges			10
Grapefruit and Pomelo			10
Pineapples			5
Pineapples, Canned		40	

Pineapplejuice Sing-Stre	25		
Fruit Fresh Nes		10	
OTHER CROPS			
Cotton Lint	33		
Cotton Linter	4		
LIVESTOCK NUMBERS			
	Birth rate	Take-off rate	
	%	%	
Cattle	11		
Sheep	210		
Goats	37		
Pigs	65		
Chickens	127		
LIVESTOCK PRODUCTS			
MEAT			
	Average	Average	Carcass weight as
	live weight	carcass weight	% of live weight
	KG or GR/AN	KG or GR/AN	%
Cattle	432	214	49
Sheep	37	18	48
Goats	37	18	48
Pigs	68	50	73
Chickens	1500	1000	66
EDIBLE OFFALS			
	Yield per	Offals content	
	animal	of live weight	
	KG	%	
Offals of Cattle, Edible	25	5.8	
Offals of Sheep, Edible	3.5	9.5	
Offals of Goats, Edible	3	8.1	
Offals of Pigs, Edible	2.5	3.7	
SLAUGHTER FATS			
	Yield per	Fats content	
	animal	of live weight	
	KG	%	
Fat of Cattle	5	1.2	
Fat of Sheep	0.4	1.1	
Fat of Goats	0.3	0.8	
Fat of Pigs	2.5	3.7	
HIDES AND SKINS			
	Average fresh	Hides content	
	weight per piece	of live weight	
	KG or GR	%	
Cattle Hides, Fresh	25	5.8	

Sheepskins, Fresh	3	8.1	
Goatskins, Fresh	2	5.4	
MILK			
	Yield per	Extraction rates	Waste of supply
	milking animal		
	KG	%	%
Cow Milk, Whole, Fresh	300		5
Butter of Cow Milk		4	
EGGS			
	Yield per	Hatching eggs as	Average weight
	layer	% of production	of an egg
	KG	%	GR
Hen Eggs	2.5	30	50

TANZANIA**CROPS AND DERIVED PRODUCTS**

	Seeding rates	Extraction rates	Waste of supply
	KG/HA	%	%
CEREALS			
Wheat	100		2
Flour of Wheat		76	
Bran of Wheat		23	
Rice, Paddy	90		1
Milled Paddy Rice		65	5.1
Bran of Rice		8	
Barley	80		2
Malt of Barley		80	2.1
Maize	20		8.9
Germ of Maize		3	
Flour of Maize		93	1
Bran of Maize		3	
Oil of Maize		45	
Cake of Maize		55	
Millet	15		10
Flour of Millet		95	
Bran of Millet		5	
Sorghum	15		10
Flour of Sorghum		95	
Bran of Sorghum		5	
ROOTS AND TUBERS			
Potatoes	800		10
Sweet Potatoes			5
Cassava			2.1
Cassava Dried		25	
Yams			5
PULSES			
Beans, Dry	45		7.4
Peas, Dry	20		5
Chick-Peas	20		5
Cow Peas, Dry	20		5
Pigeon Peas	20		5
Pulses Nes	35		5
Flour of Pulses		70	
Bran of Pulses		30	
SUGAR CROPS			
Sugar Cane			0.9
Cane Sugar		8.9	
Sugar (Noncentrifugal)		8	
Sugar Refined		92	

Molasses		3.5	
Bagasse		25	
NUTS			
Cashew Nuts			2
OIL-BEARING CROPS			
Soybeans	44		5
Groundnuts in Shell	45		5
Groundnuts Shelled		66	
Oil of Groundnuts		36	
Cake of Groundnuts		63	
Coconuts			10
Copra		16	
Oil of Coconuts		60	
Cake of Coconuts		35	
Palm Kernels		12	
Oil of Palm		9.6	
Oil of Palm Kernels		50	
Cake of Palm Kernels		50	
Castor Beans	10		3
Oil of Castor Beans		40	
Sunflower Seed	10		3.2
Oil of Sunflower Seed		30	
Cake of Sunflower Seed		40	
Sesame Seed	5		5.2
Oil of Sesame Seed		55	
Cake of Sesame Seed		40	
Cottonseed	24	64	
Oil of Cotton Seed		14	
Cake of Cotton Seed		46	
VEGETABLES AND MELONS			
Tomatoes			10
Onions, Dry			15
Garlic			5
Green Corn (Maize)			5
Vegetables Fresh Nes			15
FRUITS AND BERRIES			
Bananas			20
Plantains			15
Citrus Fruit Nes			10
Ferm. Beverages Exc Wine		100	10
Grapes			3
Mangoes			10
Pineapples			10
Fruit Tropical Fresh Nes			10
Fruit Fresh Nes			10
STIMULANTS AND BEVERAGES			
Coffee Roasted		80	
Coffee Extracts		33	
Tea			2.1
OTHER CROPS			
Cotton Lint		33	
Cotton Waste		2.3	

Cotton Linter

2.5

LIVESTOCK NUMBERS

Birth rate

Take-off rate

%

%

Cattle

14

Sheep

23

Goats

20

Pigs

70

Chickens

126

LIVESTOCK PRODUCTS**MEAT**

Average

Average

Carcass weight as

live weight

carcass weight

% of live weight

KG or GR/AN

KG or GR/AN

%

Cattle

206

107

52

Sheep

24

12

50

Goats

24

12

50

Pigs

51

40

78

Chickens

1270

900

71

Ducks

1000

EDIBLE OFFALS

Yield per

Offals content

animal

of live weight

KG

%

Offals of Cattle, Edible

16

7.8

Offals of Sheep, Edible

3

13

Offals of Goats, Edible

3

13

Offals of Pigs, Edible

4

7.8

SLAUGHTER FATS

Yield per

Fats content

animal

of live weight

KG

%

Fat of Cattle

2.6

1.3

Fat of Sheep

0.7

2.9

Fat of Goats

0.4

1.7

Fat of Pigs

1

2

HIDES AND SKINS

Average fresh

Hides content

weight per piece

of live weight

KG or GR

%

Cattle Hides, Fresh

21

10

Sheepskins, Fresh

3

12

Goatskins, Fresh

2.5

10

MILK			
	Yield per	Extraction rates	Waste of supply
	milking animal		
	KG	%	%
Cow Milk, Whole, Fresh	174		2
Butter of Cow Milk		5	
Ghee (From Cow Milk)		3.5	
Cheese (Whole Cow Milk)		10	
Goat Milk	40		
EGGS			
	Yield per	Hatching eggs as	Average weight
	layer	% of production	of an egg
	KG	%	GR
Hen Eggs	2.6	5	45
Eggs Excl Hen	3.5		50
WOOL			
	Yield per	Clean yield of	
	sheep shorn	greasy wool	
	KG	%	
Wool, Greasy	1	50	
HONEY			
	Honey yield		
	per beehive		
	KG		
Honey	10		

TOGO

CULTURES ET PRODUITS DÉRIVÉS

	Taux d'ensemencement KG/HA	Coefficients d'extraction %	Déchets des disponibilités %
CÉRÉALES			
Farine de Blé		75	2
Son de Blé		20	
Riz, Paddy	80		10
Riz décortiqué		70	
Maïs	34		15
Farine de Maïs		85	2
Son de Maïs		10	
Millet	11		11
Farine de Millet		85	2
Son de Millet		12	
Sorgho	11		16
Farine de Sorgho		85	2
Son de Sorgho		12	
Céréales Nda	5		20
RACINES ET TUBERCULES			
Farine de Pommes de Terr		30	
Patates Douces			20
Farine de Manioc		22	
Tapioca de Manioc		20	
Amidon, Manioc		20	
Taros (Colocases)			15
Ignames	1000		15
LÉGUMINEUSES SÈCHES			
Haricots Secs	14		20
Légumineuses Sèches Nda	80		10
CULTURES OLÉIFÈRES			
Arachides Non décortiq	69		5
Arachides décortiquées		70	
Huile d'Arachide		45	
Tourteaux d'Arachides		50	
Noix de Coco			4
Coprah		20	
Huile de Coprah		64	
Tourteaux de Coprah		35	
Palmistes		12	
Huile de Palme		5.9	
Huile de Palmiste		45	
Tourteaux de Palmiste		50	
Graines de Sésame	30		5
Graines de Coton	23	56	

Huile de Coton	18		
Tourteaux de Coton	45		
LÉGUMES ET MELONS			
Tomates		10	
Légumes Frais Nda		10	
FRUITS ET BAIES			
Bananes		20	
Oranges		10	
Fruits Frais Nda		10	
STIMULANTS ET BOISSONS			
Café Torréfié	80		
Pâte de Cacao	80		
Coque+Décht Cacao	20		
Beurre Graisse de Cacao	47		
Poudre de Cacao	53		
AUTRES CULTURES			
Fibres de Coton	43		
ANIMAUX D'ÉLEVAGE			
	Coefficient	Coefficient	
	de natalité	d'abattages	
	%	%	
Bovins		18	
Ovins		23	
Caprins		28	
Porcins		50	
Poules		146	
PRODUITS DE L'ÉLEVAGE			
VIANDE			
	Poids-vif	Poids moyen	Poids de carcasse
	moyen	de la carcasse	en % du poids-vif
	KG ou GR/AN	KG ou GR/AN	%
Bovins	250	125	50
Ovins	22	11	50
Caprins	20	9	45
Porcins	40	28	70
Poules	1100	800	72
ABATS COMESTIBLES			
	Rendement	Contenu d'abats	
	par animal	dans le poids-vif	
	KG	%	
Abats Comestibles,Bovins	22	8.8	
Abats Comestibles Ovins	2.2	10	
Abats Comestib de Chèvre	1.8	9	
Abats Comestibl. de Porc	2	5	
GRAISSES D'ABATTAGE			

Rendement Contenu de graisses			
	par animal	dans le poids-vif	
	KG	%	
Graisse de Bovins	3	1.2	
Graisse d'Ovins	0.3	1.4	
Graisse de Caprins	0.3	1.5	
Graisse de Porc	2.5	6.3	
CUIRS ET PEAUX			
	Poids moyen par	Contenu de peaux	
	unité fraîche	dans le poids-vif	
	KG ou GR	%	
Peaux Fraîches de Bovins	18	7.2	
Peaux Fraîches d'Ovins	1.9	8.6	
Peaux Fraîches Caprins	1	5	
LAIT			
	Rendement par	Coefficients	Déchets des
	femelle laitière	d'extraction	disponibilités
	KG	%	%
Lait de Vache, Ent, Frai	225		5
OEUFS			
	Rendement par	Oeufs à couvrir %	Poids moyen
	pondeuse	de la production	d'un oeuf
	KG	%	GR
Oeufs de Poule	2.3	10	50

TUNISIE

CULTURES ET PRODUITS DÉRIVÉS

	Taux d'ensemencement KG/HA	Coefficients d'extraction %	Déchets des disponibilités %
CÉRÉALES			
Blé	74		7.5
Farine de Blé		80	1
Son de Blé		15	
Riz usiné			2.2
Orge	80		2
Gruau d'Orge		77	
Orge Perlé		55	
Son d'Orge		23	
Farine/Semoule d'Orge		45	
Malt d'Orge		77	
Gluten de Maïs		15	
Fécule de Maïs		70	
Avoine	60		9.4
Sorgho	20		7
Farine de Sorgho		80	2
Son de Sorgho		15	
Céréales Nda	20		3.2
RACINES ET TUBERCULES			
Pommes de Terre			10
Farine de Pommes de Terr		25	
Pommes Terre Congelées		90	
Déchets de Pomm.de Terre		10	
LÉGUMINEUSES SÈCHES			
Haricots Secs			5
Fèves Sèches	100		5
Pois Chiches	89		5.2
Lentilles	60		5.5
Légumineuses Sèches Nda	60		3
Farine de Légumineuses		20	
Son de Légumineuses séch		20	
CULTURES SACCHARIFÈRES			
Sucre Betterave (Brut)		9.1	
Sucre Raffiné		92	
Mélasses		5	
Pulpe Betteraves Sèche		5	
FRUITS À COQUE			
Amandes décortiquées		35	
CULTURES OLÉIFÈRES			
Huile d'Olive		20	
Conserves d'Olives		80	

Graines de Tournesol	10	5
Huile de Tournesol		35
Tourteaux de Tournesol		58
Résidus d'Olives		25
Huile de Résidus d'Olive		10
Graines de Sésame		3
Huile de Sésame		48
Tourteaux de Sésame		50
Graines de Coton	120	62
Huile de Lin		33
Tourteaux de Lin		64
LÉGUMES ET MELONS		
Choux		10
Artichauts		5
Epinards		5
Tomates		5
Pâte de Tomate	18	
Choux-Fleurs		5
Courges et Autres Cucurb		10
Concombres et Cornichons		10
Poivrons		5
Oignons+Echalotes Frais		19
Oignons Secs		10
Ail		10
Haricots Verts à Ecosser		10
Petits Pois		10
Fèves Vertes		10
Carottes		10
Légumes Frais Nda		8
Légumes déshydratés	20	
Légumes Cons Au Vinaigre	80	
Légumes Conserv Autres	80	
Légumes Surgelés	90	
Légumes En Cons Tempor	100	
Pastèques		10
Cantaloups et Autr Melon		10
FRUITS ET BAIES		
Bananes		7
Oranges		10
Jus d'Orange Concentré	20	
Tang.Mand.Clément.Satsma		10
Citrons et Limes		10
Jus de Citrons Concentré	15	
Pamplemousses+Pomelos		10
Agrumes Nda		7
Pommes		10
Poires		10
Coings		10
Abricots		10
Abricots secs	30	
Pêches et Nectarines		10
Prunes		10

Fruits à Noyau Frais Nda	10		
Raisins	1		
Raisins Secs	25		
Jus de Raisins	75		
Vin	70		
Figues	10		
Figues Sèches	45		
Dattes	5		
Fruits Tropic Frais Nda	10		
Fruits Frais Nda	10		
STIMULANTS ET BOISSONS			
Pâte de Cacao	80		
Coque+Décht Cacao	20		
Beurre Graisse de Cacao	47		
Poudre de Cacao	53		
AUTRES CULTURES			
Fibres de Coton	37		
Linters de Coton	4		
ANIMAUX D'ÉLEVAGE			
	Coefficient	Coefficient	
	de natalité	d'abattages	
	%	%	
Bovins		33	
Ovins		52	
Caprins		59	
Porcins		47	
Poules		135	
Dindons		113	
PRODUITS DE L'ÉLEVAGE			
VIANDE			
	Poids-vif	Poids moyen	Poids de carcasse
	moyen	de la carcasse	en % du poids-vif
	KG ou GR/AN	KG ou GR/AN	%
Bovins	350	182	52
Ovins	22	11	49
Caprins	16	8.2	49
Porcins	70	50	70
Poules	1584	1218	76
Dindons	6700	5000	74
Chevaux	115	52	45
Chameaux	216	80	37
ABATS COMESTIBLES			
	Rendement	Contenu d'abats	
	par animal	dans le poids-vif	
	KG	%	
Abats Comestibles,Bovins	27	7.8	
Abats Comestibles Ovins	1.6	7.4	

Abats Comestib de Chèvre	1.2	7
Abats Comestibl. de Porc	0.7	1
Abats de Cheval	8.1	7
Abats Comestibl Chameau	15	7.2

GRAISSES D'ABATTAGE

	Rendement par animal	Contenu de graisses dans le poids-vif
	KG	%
Graisse de Bovins	3	0.9
Graisse d'Ovins	1.2	5.4
Graisse de Caprins	0.3	1.8
Graisse de Porc	3	4.3
Graisse de Chameau	10	4.6

CUIRS ET PEAUX

	Poids moyen par unité fraîche	Contenu de peaux dans le poids-vif
	KG ou GR	%
Peaux Fraîches de Bovins	20	5.7
Peaux Fraîches d'Ovins	2	9
Peaux Fraîches Caprins	2	12
Peaux Fraîches de Cheval	15	12
Peaux Fraîches Chameau	25	11

LAIT

	Rendement par femelle laitière	Coefficients d'extraction	Déchets des disponibilités
	KG	%	%
Lait de Vache, Ent, Frai	1447		3
Beurre de Lait de Vache		4.5	
Fromage (Lait Ent.Vache)		15	
Lait de Brebis	68		3
Beurre et Ghee de Brebis		5	
Lait de Chèvre	26		
Fromage de Chèvre		20	
Lait de Chameau	337		

OEUFS

	Rendement par pondeuse	Oeufs à couvrir % de la production	Poids moyen d'un oeuf
	KG	%	GR
Oeufs de Poule	2.5	6.9	52

LAINE

	Rendement par mouton tondu	Rendement en laine dessuintée
	KG	%
Laine en Suint	1.5	62

MIEL

	Rendement en
--	--------------

miel par ruche	
	<i>KG</i>
Miel	12

UGANDA**CROPS AND DERIVED PRODUCTS**

	Seeding rates	Extraction rates	Waste of supply
	KG/HA	%	%
CEREALS			
Wheat	80		3
Flour of Wheat		75	
Bran of Wheat		25	
Rice, Paddy	100		5
Milled Paddy Rice		65	
Bran of Rice		8	
Maize	30		8.2
Flour of Maize		88	3
Bran of Maize		7	
Millet	25		10
Flour of Millet		80	
Bran of Millet		15	
Sorghum	30		15
Flour of Sorghum		92	
Bran of Sorghum		3	
ROOTS AND TUBERS			
Potatoes	800		20
Sweet Potatoes			15
Cassava			20
Cassava Dried		25	
PULSES			
Beans, Dry	50		10
Peas, Dry	40		10
Chick-Peas	40		10
Cow Peas, Dry	60		10
Pigeon Peas	40		10
SUGAR CROPS			
Sugar Cane			4.4
Cane Sugar		9.2	
Sugar (Noncentrifugal)		10	
Sugar Refined		92	
Molasses		2.6	
Bagasse		25	
OIL-BEARING CROPS			
Soybeans	55		10
Groundnuts in Shell	60		15
Groundnuts Shelled		66	
Oil of Groundnuts		36	
Cake of Groundnuts		58	
Castor Beans	10		

Oil of Castor Beans		45	
Sunflower Seed	10		
Sesame Seed	10		5
Cottonseed	20	67	
Oil of Cotton Seed		12	
Cake of Cotton Seed		48	
VEGETABLES AND MELONS			
Tomatoes			10
Onions, Dry			10
Vegetables Fresh Nes			10
FRUITS AND BERRIES			
Bananas			15
Plantains			11
Ferm. Beverages Exc Wine		100	14
Fruit Fresh Nes			10
OTHER CROPS			
Cotton Lint		30	
Cotton Waste		0.7	
Cotton Linter		4	
LIVESTOCK NUMBERS			
	Birth rate	Take-off rate	
	%	%	
Cattle		11	
Sheep		35	
Goats		35	
Pigs		91	
Chickens		122	
LIVESTOCK PRODUCTS			
MEAT			
	Average	Average	Carcass weight as
	live weight	carcass weight	% of live weight
	KG or GR/AN	KG or GR/AN	%
Cattle	310	150	48
Sheep	28	13	49
Goats	24	11	49
Pigs	75	60	80
Chickens	1600	1300	81
EDIBLE OFFALS			
	Yield per	Offals content	
	animal	of live weight	
	KG	%	
Offals of Cattle, Edible	25	8.1	
Offals of Sheep, Edible	3.3	11	
Offals of Goats, Edible	3.6	15	
Offals of Pigs, Edible	5	6.7	

SLAUGHTER FATS

	Yield per animal	Fats content of live weight
	KG	%
Fat of Cattle	3	1
Fat of Sheep	0.3	1.1
Fat of Goats	0.4	1.7
Fat of Pigs	5	6.7

HIDES AND SKINS

	Average fresh weight per piece	Hides content of live weight
	KG or GR	%
Cattle Hides, Fresh	21	6.8
Sheepskins, Fresh	2.4	8.6
Goatskins, Fresh	2.5	10

MILK

	Yield per milking animal	Extraction rates	Waste of supply
	KG	%	%
Cow Milk, Whole, Fresh	350		5

EGGS

	Yield per layer	Hatching eggs as % of production	Average weight of an egg
	KG	%	GR
Hen Eggs	2	10	43

HONEY

	Honey yield per beehive
	KG
Honey	4.1

CONGO, RÉP DÉM DU

CULTURES ET PRODUITS DÉRIVÉS

	Taux d'ensemencement KG/HA	Coefficients d'extraction %	Déchets des disponibilités %
CÉRÉALES			
Blé	83		3.3
Farine de Blé		75	2
Son de Blé		22	
Riz, Paddy	39		7
Riz usiné		66	
Son de Riz		7.8	
Orge	60		2
Malt d'Orge		75	
Maïs	40		7.3
Farine de Maïs		90	
Son de Maïs		5	
Millet	20		5
Farine de Millet		90	
Son de Millet		8	
Sorgho	25		5
Farine de Sorgho		90	
Son de Sorgho		8	
RACINES ET TUBERCULES			
Pommes de Terre	1000		10
Patates Douces			5
Manioc			14
Farine de Manioc		32	5.2
Taros (Colocases)			5
Ignames	693		5
Tubercules+Racines Nda			10
LÉGUMINEUSES SÈCHES			
Haricots Secs	40		5
Pois Secs	50		5
Légumineuses Sèches Nda	35		5
CULTURES SACCHARIFÈRES			
Canne à sucre			10
Sucre de Canne (Brut)		9	
Sucre Raffiné		92	
Mélasses		3.1	
Bagasse		25	
CULTURES OLÉIFÈRES			
Graines de Soja			3
Arachides Non décortiq	91		5
Arachides décortiquées		69	
Huile d'Arachide		48	

Tourteaux d'Arachides	52	
Palmistes	7	
Huile de Palme	17	
Huile de Palmiste	49	
Tourteaux de Palmiste	51	
Graines de Sésame	7.7	2
Graines de Coton	50	65
Huile de Coton		18
Tourteaux de Coton		39
LÉGUMES ET MELONS		
Choux		10
Laitue		10
Tomates		10
Courges et Autres Cucurb		10
Concombres et Cornichons		10
Poivrons		10
Oignons Secs		5
Carottes		10
Légumes Frais Nda		10
FRUITS ET BAIES		
Bananes		10
Plantains		10
Oranges		10
Citrons et Limes		10
Pamplemousses+Pomelos		10
Boissons Ferm. Exc Vin	35	
Mangues		10
Avocats		19
Ananas		10
Papayes		10
Fruits Frais Nda		15
STIMULANTS ET BOISSONS		
Café Vert		5.3
AUTRES CULTURES		
Fibres de Coton	33	
Déchets de Coton	1.3	
Linters de Coton	4	
Fibre Semblable au Jute		10
ANIMAUX D'ÉLEVAGE		
	Coefficient de natalité	Coefficient d'abattages
	%	%
Bovins		10
Ovins		30
Caprins		39
Porcins		73
Poules		111
PRODUITS DE L'ÉLEVAGE		

VIANDE			
	Poids-vif moyen KG ou GR/AN	Poids moyen de la carcasse KG ou GR/AN	Poids de carcasse en % du poids-vif %
Bovins	303	151	50
Ovins	22	9.9	45
Caprins	20	11	55
Porcins	71	50	70
Poules	1000	789	78
ABATS COMESTIBLES			
	Rendement par animal KG	Contenu d'abats dans le poids-vif %	
Abats Comestibles, Bovins	20	6.6	
Abats Comestibles Ovins	2	9.1	
Abats Comestib de Chèvre	2	9.8	
Abats Comestibl. de Porc	5	7	
GRAISSES D'ABATTAGE			
	Rendement par animal KG	Contenu de graisses dans le poids-vif %	
Graisse de Bovins	5	1.6	
Graisse d'Ovins	0.5	2.3	
Graisse de Caprins	0.4	2	
Graisse de Porc	5	7	
CUIRS ET PEAUX			
	Poids moyen par unité fraîche KG ou GR	Contenu de peaux dans le poids-vif %	
Peaux Fraîches de Bovins	25	8.2	
Peaux Fraîches d'Ovins	3	13	
Peaux Fraîches Caprins	2	9.8	
LAIT			
	Rendement par femelle laitière KG	Coefficients d'extraction %	Déchets des disponibilités %
Lait de Vache, Ent, Frai	845		4
OEUFS			
	Rendement par pondeuse KG	Oeufs à couvrir % de la production %	Poids moyen d'un oeuf GR
Oeufs de Poule	2.8	15	32

ZAMBIA**CROPS AND DERIVED PRODUCTS**

	Seeding rates KG/HA	Extraction rates %	Waste of supply %
CEREALS			
Wheat	79		2.2
Flour of Wheat		80	
Bran of Wheat		15	
Rice, Paddy	39		5
Milled Paddy Rice		65	
Bran of Rice		10	
Barley			2
Malt of Barley		80	
Maize	30		8.9
Flour of Maize		83	
Bran of Maize		15	
Maize Gluten		13	
Starch of Maize		80	
Millet	14		10
Flour of Millet		95	
Bran of Millet		3	
Sorghum	20		10
Flour of Sorghum		95	
Bran of Sorghum		3	
ROOTS AND TUBERS			
Potatoes	1000		5
Sweet Potatoes			10
Cassava			5
PULSES			
Pulses Nes			5
SUGAR CROPS			
Cane Sugar		11	
Sugar Refined		92	
Molasses		3.6	
Bagasse		25	
OIL-BEARING CROPS			
Soybeans	70		2.1
Oil of Soya Beans		18	
Cake of Soya Beans		78	
Groundnuts in Shell	87		10
Groundnuts Shelled		67	
Oil of Groundnuts		40	
Cake of Groundnuts		55	
Sunflower Seed	19		5.5
Oil of Sunflower Seed		25	

Cake of Sunflower Seed		70	
Cottonseed	29	63	
Oil of Cotton Seed		16	
Cake of Cotton Seed		45	
VEGETABLES AND MELONS			
Tomatoes			10
Onions, Dry			10
Vegetables Fresh Nes			10
Vegetables Dehydrated		20	
Vegetables Frozen		100	
Veg. in Temp Preservativ		100	
FRUITS AND BERRIES			
Bananas			10
Oranges			10
Apples			10
Grapes			10
Fruit Tropical Fresh Nes			10
Fruit Fresh Nes			10
OTHER CROPS			
Cotton Lint		35	
Cotton Waste		1	
Cotton Linter		4	
LIVESTOCK NUMBERS			
	Birth rate	Take-off rate	
	%	%	
Cattle		8.4	
Sheep		26	
Goats		30	
Pigs		74	
Chickens		118	
LIVESTOCK PRODUCTS			
MEAT			
	Average	Average	Carcass weight as
	live weight	carcass weight	% of live weight
	KG or GR/AN	KG or GR/AN	%
Cattle	309	154	50
Sheep	29	14	48
Goats	23	12	52
Pigs	60	44	73
Chickens	1200	1000	83
EDIBLE OFFALS			
	Yield per	Offals content	
	animal	of live weight	
	KG	%	
Offals of Cattle, Edible	25	8.1	
Offals of Sheep, Edible	2.8	9.7	

Offals of Goats, Edible	2.4	10	
Offals of Pigs, Edible	2.2	3.7	
SLAUGHTER FATS			
	Yield per animal	Fats content of live weight	
	KG	%	
Fat of Cattle	4.7	1.5	
Fat of Sheep	0.7	2.4	
Fat of Goats	0.4	1.7	
Fat of Pigs	3.3	5.5	
HIDES AND SKINS			
	Average fresh weight per piece	Hides content of live weight	
	KG or GR	%	
Cattle Hides, Fresh	21	6.8	
Sheepskins, Fresh	2.4	8.3	
Goatskins, Fresh	2.2	9.6	
MILK			
	Yield per milking animal	Extraction rates	Waste of supply
	KG	%	%
Cow Milk, Whole, Fresh	300		5
Butter of Cow Milk		4.2	
Cheese (Whole Cow Milk)		10	
EGGS			
	Yield per layer	Hatching eggs as % of production	Average weight of an egg
	KG	%	GR
Hen Eggs	4	6	52
HONEY			
	Honey yield per beehive		
	KG		
Honey	10		

ZIMBABWE**CROPS AND DERIVED PRODUCTS**

	Seeding rates	Extraction rates	Waste of supply
	KG/HA	%	%
CEREALS			
Wheat	100		3.7
Flour of Wheat		72	
Bran of Wheat		23	
Germ of Wheat		2	
Wheat Starch		85	
Wheat Gluten		10	
Rice, Paddy	90		3
Milled Paddy Rice		67	1
Rice Gluten		10	
Rice, Starch		90	
Bran of Rice		8	
Barley	100		5.8
Pot Barley		70	
Barley, Pearled		55	
Bran of Barley		23	
Barley Flour and Grits		43	
Malt of Barley		86	
Maize	25		5.4
Germ of Maize		5	
Flour of Maize		80	
Bran of Maize		10	
Oil of Maize		45	
Cake of Maize		50	
Maize Gluten		13	
Starch of Maize		80	
Millet	10		11
Flour of Millet		82	
Bran of Millet		15	
Sorghum	15		5.3
Flour of Sorghum		78	
Bran of Sorghum		15	
ROOTS AND TUBERS			
Potatoes	1000		5
Flour of Potatoes		25	
Potatoes, frozen		85	
Potato Starch		15	
Potato Offals		15	
Potato Tapioca		13	
Sweet Potatoes			10
Cassava			5

PULSES		
Beans, Dry	90	5
Pulses Nes	70	3
Flour of Pulses		80
Bran of Pulses		20
SUGAR CROPS		
Cane Sugar	9.5	
Sugar Refined		92
Molasses		3.3
Bagasse		25
NUTS		
Preprd Nuts(Excl.Grnuts)		100
OIL-BEARING CROPS		
Soybeans	90	2.2
Oil of Soya Beans	19	
Cake of Soya Beans		77
Groundnuts in Shell	40	5
Groundnuts Shelled		65
Oil of Groundnuts		42
Cake of Groundnuts		52
Sunflower Seed	6	3.1
Oil of Sunflower Seed	40	
Cake of Sunflower Seed		45
Cottonseed	25	63
Oil of Cotton Seed	20	
Cake of Cotton Seed		45
VEGETABLES AND MELONS		
Tomatoes	0.2	5
Tomatojuice Single-Stren		80
Tomato Paste		30
Peeled Tomatoes		80
Onions, Dry	3	10
Dried Mushrooms		20
Canned Mushrooms		80
Vegetables Fresh Nes		10
Vegetables Dehydrated		20
Vegetables Pr by Vinegar		100
Vegetables Prepared Nes		75
Vegetables Frozen		100
Veg. in Temp Preservativ		100
FRUITS AND BERRIES		
Bananas	1500	10
Oranges	225	10
Oranjucice Single-Strengt	50	
Tang.Mand.Clement.Satsma	225	10
Lemons and Limes	225	10
Citrus Fruit Nes	225	5
Apples	400	5
Ferm. Beverages Exc Wine		40
Pears	400	5
Apricots	256	5
Peaches and Nectarines	225	5

Plums	256	5	
Grapes	250	10	
Must of Grapes	90		
Wine	75		
Fruit Fresh Nes		10	
STIMULANTS AND BEVERAGES			
Coffee Extracts	33		
Cocoa Paste	80		
Cocoa Husks+Shell	20		
Cocoa Butter	47		
Cocoa Powder and Cake	53		
Chocolate Products Nes	470		
OTHER CROPS			
Cotton Lint	35		
Cotton Waste	0.9		
Cotton Linter	4		
LIVESTOCK NUMBERS			
	Birth rate	Take-off rate	
	%	%	
Cattle	8.4		
Sheep	7.5		
Goats	34		
Pigs	78		
Chickens	154		
Turkeys	100		
LIVESTOCK PRODUCTS			
MEAT			
	Average	Average	Carcass weight as
	live weight	carcass weight	% of live weight
	KG or GR/AN	KG or GR/AN	%
Cattle	359	179	49
Sheep	28	14	50
Goats	24	12	50
Pigs	74	55	74
Chickens	1500	1150	76
Ducks		2000	
Turkeys	4500	4000	88
EDIBLE OFFALS			
	Yield per	Offals content	
	animal	of live weight	
	KG	%	
Offals of Cattle, Edible	25	7	
Offals of Sheep, Edible	2.5	8.9	
Offals of Goats, Edible	2.4	10	
Offals of Pigs, Edible	3	4.1	

SLAUGHTER FATS

	Yield per animal	Fats content of live weight
	KG	%
Fat of Cattle	5	1.4
Fat of Sheep	0.4	1.4
Fat of Goats	0.3	1.3
Fat of Pigs	3	4.1

HIDES AND SKINS

	Average fresh weight per piece	Hides content of live weight
	KG or GR	%
Cattle Hides, Fresh	20	5.6
Sheepskins, Fresh	2	7.1
Goatskins, Fresh	2	8.3

MILK

	Yield per milking animal	Extraction rates	Waste of supply
	KG	%	%
Cow Milk, Whole, Fresh	430		5
Cream, Fresh		9	
Butter of Cow Milk		4.5	
Whole Milk, Condensed		25	
Whole Milk, Evaporated		33	
Dry Whole Cow Milk		10	
Cheese (Whole Cow Milk)		15	

EGGS

	Yield per layer	Hatching eggs as % of production	Average weight of an egg
	KG	%	GR
Hen Eggs	3	7	48

WOOL

	Yield per sheep shorn	Clean yield of greasy wool
	KG	%
Wool, Greasy	2	59

ANTIGUA AND BARBUDA**CROPS AND DERIVED PRODUCTS**

	Seeding rates KG/HA	Extraction rates %	Waste of supply %
CEREALS			
Milled Paddy Rice			2
Maize			2
ROOTS AND TUBERS			
Potatoes			1
Sweet Potatoes			5
Cassava			10
Taro (Coco Yam)			5.1
Yams			5
PULSES			
Pulses Nes			2
SUGAR CROPS			
Sugar Refined		92	
Bagasse		25	
OIL-BEARING CROPS			
Cottonseed	29	67	5
Oil of Cotton Seed		17	
Cake of Cotton Seed		45	
VEGETABLES AND MELONS			
Cabbages			5
Tomatoes			10
Pumpkins, Squash, Gourds			5
Cucumbers and Gherkins			5
Eggplants			5
Chillies+Peppers, Green			5
Onions, Dry			5
Beans, Green			5
Carrots			5
Vegetables Fresh Nes			5
Cantaloupes+Oth Melons			10
FRUITS AND BERRIES			
Bananas			10
Oranges			5
Lemons and Limes			10
Mangoes			10
Pineapples			10
Fruit Tropical Fresh Nes			5
OTHER CROPS			
Cotton Lint		31	
LIVESTOCK NUMBERS			

		Birth rate	Take-off rate
		%	%
Cattle			17
Sheep			22
Goats			31
Pigs			65
Chickens			154
LIVESTOCK PRODUCTS			
MEAT			
	Average	Average	Carcass weight as
	live weight	carcass weight	% of live weight
	KG or GR/AN	KG or GR/AN	%
Cattle	377	188	49
Sheep	26	12	46
Goats	22	10	45
Pigs	74	51	70
Chickens	1500	1200	80
EDIBLE OFFALS			
	Yield per	Offals content	
	animal	of live weight	
	KG	%	
Offals of Cattle, Edible	22	5.8	
Offals of Sheep, Edible	3.5	13	
Offals of Goats, Edible	3	13	
Offals of Pigs, Edible	2	2.7	
SLAUGHTER FATS			
	Yield per	Fats content	
	animal	of live weight	
	KG	%	
Fat of Cattle	4.5	1.2	
Fat of Sheep	0.5	1.9	
Fat of Goats	0.4	1.8	
Fat of Pigs	4	5.4	
HIDES AND SKINS			
	Average fresh	Hides content	
	weight per piece	of live weight	
	KG or GR	%	
Cattle Hides, Fresh	22	5.8	
Sheepskins, Fresh	3	11	
Goatskins, Fresh	2.5	11	
MILK			
	Yield per	Extraction rates	Waste of supply
	milking animal		
	KG	%	%

Cow Milk, Whole, Fresh	958	5	
EGGS			
	Yield per	Hatching eggs as	Average weight
	layer	% of production	of an egg
	KG	%	GR
Hen Eggs	4.7	6	50

BAHAMAS**CROPS AND DERIVED PRODUCTS**

Seeding rates	Extraction rates	Waste of supply
KG/HA	%	%

CEREALS

Maize	40	5.2
-------	----	-----

Flour of Maize	90
----------------	----

Bran of Maize	8
---------------	---

ROOTS AND TUBERS

Sweet Potatoes	5
----------------	---

Cassava	5
---------	---

PULSES

Pigeon Peas	20	5
-------------	----	---

SUGAR CROPS

Sugar Refined	92
---------------	----

VEGETABLES AND MELONS

Vegetables Fresh Nes	5
----------------------	---

FRUITS AND BERRIES

Oranges	5
---------	---

Tang.Mand.Clement.Satsma	3.1
--------------------------	-----

Lemons and Limes	3
------------------	---

Grapefruit and Pomelo	3
-----------------------	---

Apples	3
--------	---

Stone Fruit Nes, Fresh	5
------------------------	---

Grapes	5
--------	---

Pineapples	10
------------	----

Fruit Tropical Fresh Nes	5
--------------------------	---

LIVESTOCK NUMBERS

Birth rate	Take-off rate
%	%

Cattle	13
--------	----

Sheep	25
-------	----

Goats	35
-------	----

Pigs	62
------	----

Chickens	168
----------	-----

LIVESTOCK PRODUCTS**MEAT**

Average	Average	Carcass weight as
live weight	carcass weight	% of live weight
KG or GR/AN	KG or GR/AN	%

Cattle	350	170	48
Sheep	30	14	46
Goats	26	12	46
Pigs	75	50	66
Chickens	1600	1205	75
EDIBLE OFFALS			
	Yield per	Offals content	
	animal	of live weight	
	KG	%	
Offals of Cattle, Edible	32	9.1	
Offals of Sheep, Edible	3.5	11	
Offals of Goats, Edible	3	11	
Offals of Pigs, Edible	2.5	3.3	
SLAUGHTER FATS			
	Yield per	Fats content	
	animal	of live weight	
	KG	%	
Fat of Cattle	4	1.1	
Fat of Sheep	0.5	1.7	
Fat of Goats	0.4	1.5	
Fat of Pigs	4	5.3	
HIDES AND SKINS			
	Average fresh	Hides content	
	weight per piece	of live weight	
	KG or GR	%	
Cattle Hides, Fresh	21	6	
Sheepskins, Fresh	3	10	
Goatskins, Fresh	2.5	9.6	
MILK			
	Yield per	Extraction rates	Waste of supply
	milking animal		
	KG	%	%
Cow Milk, Whole, Fresh	1000		5
Goat Milk	150		
EGGS			
	Yield per	Hatching eggs as	Average weight
	layer	% of production	of an egg
	KG	%	GR
Hen Eggs	0.7	37	40

BARBADOS**CROPS AND DERIVED PRODUCTS**

	Seeding rates	Extraction rates	Waste of supply
	KG/HA	%	%
CEREALS			
Flour of Wheat		74	
Bran of Wheat		20	
Malt of Barley		80	
Maize	30		2
Flour of Maize		90	
Bran of Maize		8	
ROOTS AND TUBERS			
Potatoes			5
Sweet Potatoes			5
Cassava			5
Taro (Coco Yam)			5
Yams			5
PULSES			
Pulses Nes	30		2
SUGAR CROPS			
Cane Sugar		10	
Sugar Refined		92	3.6
Molasses		3.4	
Bagasse		25	
OIL-BEARING CROPS			
Oil of Soya Beans		17	
Cake of Soya Beans		80	
Coconuts			10
Oil of Coconuts		64	
Cake of Coconuts		35	
Oil of Linseed		33	
Cake of Linseed		65	
VEGETABLES AND MELONS			
Cabbages			5
Tomatoes			10
Cucumbers and Gherkins			5
Onions, Dry			5
String Beans			5
Carrots			5
Vegetables Fresh Nes			5
FRUITS AND BERRIES			
Bananas			5
Lemons and Limes			3
Grapefruit and Pomelo			3
Avocados			10

LIVESTOCK NUMBERS

Birth rate

Take-off rate

%

%

Cattle

16

Sheep

24

Goats

37

Pigs

136

Chickens

272

LIVESTOCK PRODUCTS**MEAT**

Average

Average

Carcass weight as

live weight

carcass weight

% of live weight

KG or GR/AN

KG or GR/AN

%

Cattle

389

194

50

Sheep

30

14

46

Goats

30

14

46

Pigs

136

95

69

Chickens

1500

1223

81

EDIBLE OFFALSYield per
animalOffals content
of live weight

KG

%

Offals of Cattle, Edible

23

6

Offals of Sheep, Edible

3.5

11

Offals of Goats, Edible

3

10

Offals of Pigs, Edible

3

2.2

SLAUGHTER FATSYield per
animalFats content
of live weight

KG

%

Fat of Cattle

5.2

1.3

Fat of Sheep

0.5

1.7

Fat of Goats

0.5

1.7

Fat of Pigs

6

4.4

HIDES AND SKINSAverage fresh
weight per pieceHides content
of live weight

KG or GR

%

Cattle Hides, Fresh

28

7.3

Sheepskins, Fresh

3.5

11

Goatskins, Fresh

2.5

8.3

MILK

Yield per

Extraction rates

Waste of supply

milking animal			
	KG	%	%
Cow Milk, Whole, Fresh	1680		
EGGS			
	Yield per layer	Hatching eggs as % of production	Average weight of an egg
	KG	%	GR
Hen Eggs		52	49

BELIZE**CROPS AND DERIVED PRODUCTS**

Seeding rates	Extraction rates	Waste of supply
KG/HA	%	%

CEREALS

Wheat		3
-------	--	---

Flour of Wheat	77	
----------------	----	--

Bran of Wheat	22	
---------------	----	--

Rice, Paddy	79	7
-------------	----	---

Milled Paddy Rice	65	1.1
-------------------	----	-----

Bran of Rice	8	
--------------	---	--

Maize	29	7
-------	----	---

Flour of Maize	90	
----------------	----	--

Bran of Maize	8	
---------------	---	--

ROOTS AND TUBERS

Potatoes		1
----------	--	---

Roots and Tubers Nes		20
----------------------	--	----

PULSES

Beans, Dry	40	3.2
------------	----	-----

SUGAR CROPS

Cane Sugar	9.2	
------------	-----	--

Sugar Refined	92	5
---------------	----	---

Molasses	4.5	
----------	-----	--

Bagasse	25	
---------	----	--

VEGETABLES AND MELONS

Vegetables Fresh Nes		10
----------------------	--	----

FRUITS AND BERRIES

Bananas		20
---------	--	----

Oranges		5
---------	--	---

Oranjuice Single-Strengt	45	
--------------------------	----	--

Oranjuice Concentrated	15	
------------------------	----	--

Grapefruitjuice Sing-Str	35	
--------------------------	----	--

Grapefruitjuice Concentr	26	
--------------------------	----	--

Mangoes		5
---------	--	---

Fruit Fresh Nes		5
-----------------	--	---

STIMULANTS AND BEVERAGES

Cocoa Paste	80	
-------------	----	--

Cocoa Husks+Shell	20	
-------------------	----	--

Cocoa Butter	47	
--------------	----	--

Cocoa Powder and Cake	53	
-----------------------	----	--

LIVESTOCK NUMBERS

Birth rate	Take-off rate
%	%

Cattle	14		
Sheep	21		
Goats	40		
Pigs	144		
Chickens	354		
Turkeys	86		
LIVESTOCK PRODUCTS			
MEAT			
	Average live weight KG or GR/AN	Average carcass weight KG or GR/AN	Carcass weight as % of live weight %
Cattle	339	169	49
Sheep	28	15	53
Goats	24	12	50
Pigs	54	35	64
Chickens	1798	1493	83
Ducks		1400	
Turkeys	2400	2000	83
EDIBLE OFFALS			
	Yield per animal KG	Offals content of live weight %	
Offals of Cattle, Edible	20	6	
Offals of Sheep, Edible	2	7.1	
Offals of Goats, Edible	2	8.3	
Offals of Pigs, Edible	2	3.7	
SLAUGHTER FATS			
	Yield per animal KG	Fats content of live weight %	
Fat of Cattle	3.9	1.1	
Fat of Sheep	0.5	1.8	
Fat of Goats	0.4	1.7	
Fat of Pigs	4	7.4	
HIDES AND SKINS			
	Average fresh weight per piece KG or GR	Hides content of live weight %	
Cattle Hides, Fresh	19	5.7	
Sheepskins, Fresh	3	10	
Goatskins, Fresh	2.5	10	
MILK			
	Yield per milking animal KG	Extraction rates %	Waste of supply %

Cow Milk, Whole, Fresh	1063	5
EGGS		
	Yield per layer	Hatching eggs as % of production
	KG	%
Hen Eggs		24
		50
HONEY		
	Honey yield per beehive	
	KG	
Honey	22	

BERMUDA

LIVESTOCK NUMBERS

	Birth rate	Take-off rate
	%	%
Cattle		26
Goats		43
Pigs		123
Chickens		167

LIVESTOCK PRODUCTS

MEAT

	Average live weight KG or GR/AN	Average carcass weight KG or GR/AN	Carcass weight as % of live weight %
Cattle	311	156	50
Goats	26	12	46
Pigs	97	68	70
Chickens	1500	1200	80

EDIBLE OFFALS

	Yield per animal KG	Offals content of live weight %
Offals of Cattle, Edible	34	10
Offals of Goats, Edible	3	11
Offals of Pigs, Edible	2	2.1

SLAUGHTER FATS

	Yield per animal KG	Fats content of live weight %
Fat of Cattle	4.5	1.4
Fat of Goats	0.4	1.5
Fat of Pigs	4	4.1

HIDES AND SKINS

	Average fresh weight per piece KG or GR	Hides content of live weight %
Cattle Hides, Fresh	22	7.1
Goatskins, Fresh	2.5	9.6

MILK

	Yield per	Extraction rates	Waste of supply
--	-----------	------------------	-----------------

milking animal			
	KG	%	%
Cow Milk, Whole, Fresh	2919		
EGGS			
	Yield per layer	Hatching eggs as % of production	Average weight of an egg
	KG	%	GR
Hen Eggs	12	2.1	50

BRITISH VIRGIN ISLAND**CROPS AND DERIVED PRODUCTS**

	Seeding rates	Extraction rates	Waste of supply
	KG/HA	%	%

CEREALS

Flour of Wheat			10
----------------	--	--	----

ROOTS AND TUBERS

Potatoes			5
----------	--	--	---

OIL-BEARING CROPS

Coconuts			1.2
----------	--	--	-----

FRUITS AND BERRIES

Bananas			10
---------	--	--	----

Fruit Fresh Nes			5
-----------------	--	--	---

LIVESTOCK NUMBERS

	Birth rate	Take-off rate
	%	%

Cattle		30
--------	--	----

Sheep		82
-------	--	----

Goats		29
-------	--	----

Pigs		26
------	--	----

LIVESTOCK PRODUCTS**MEAT**

	Average live weight KG or GR/AN	Average carcass weight KG or GR/AN	Carcass weight as % of live weight %
--	---------------------------------------	--	--

Cattle	360	180	50
--------	-----	-----	----

Sheep	30	14	46
-------	----	----	----

Goats	26	12	46
-------	----	----	----

Pigs	75	50	66
------	----	----	----

EDIBLE OFFALS

	Yield per animal KG	Offals content of live weight %
--	---------------------------	---------------------------------------

Offals of Cattle, Edible	34	9.4
--------------------------	----	-----

Offals of Sheep, Edible	3.5	11
-------------------------	-----	----

Offals of Goats, Edible	3	11
-------------------------	---	----

Offals of Pigs, Edible	2	2.7
------------------------	---	-----

SLAUGHTER FATS

	Yield per	Fats content
	animal	of live weight
	KG	%
Fat of Cattle	4.5	1.3
Fat of Sheep	0.5	1.7
Fat of Goats	0.4	1.5
Fat of Pigs	4	5.3
HIDES AND SKINS		
	Average fresh	Hides content
	weight per piece	of live weight
	KG or GR	%
Cattle Hides, Fresh	22	6.1
Sheepskins, Fresh	3	10
Goatskins, Fresh	2.5	9.6

CANADA**CROPS AND DERIVED PRODUCTS**

	Seeding rates	Extraction rates	Waste of supply
	KG/HA	%	%
CEREALS			
Wheat	95		
Flour of Wheat		72	
Bran of Wheat		22	
Germ of Wheat		1	
Wheat Starch		84	
Wheat Gluten		8	
Rice, Husked			3
Milled Paddy Rice		70	3
Rice Gluten		10	
Rice, Starch		90	
Bran of Rice		10	
Barley	86		0.1
Pot Barley		70	
Barley, Pearled		43	
Bran of Barley		23	
Barley Flour and Grits		40	
Malt of Barley		75	
Maize	23		3.1
Germ of Maize		8	
Flour of Maize		60	
Bran of Maize		20	
Oil of Maize		45	
Cake of Maize		51	
Maize Gluten		10	
Starch of Maize		85	
Rye	79		1.4
Flour of Rye		77	
Bran of Rye		20	
Oats	83		0.1
Oats, Rolled		67	
Bran of Oats		20	
Buckwheat	60		
Flour of Buckwheat		68	
Bran of Buckwheat		30	
Canary Seed			3.3
Mixed Grain	114		
ROOTS AND TUBERS			
Potatoes	2240		25
Flour of Potatoes		25	
Potatoes, frozen		60	

Potato Offals		35	
Sweet Potatoes			4
PULSES			
Beans, Dry	70		2
Broad Beans, Dry	100		2.6
Peas, Dry	124		2
Lentils	60		2
Flour of Pulses		70	
Bran of Pulses		30	
SUGAR CROPS			
Beet Sugar		14	
Sugar Refined		98	
Molasses		8.7	
Beet Pulp, Dry		5	
OIL-BEARING CROPS			
Soybeans	71		0.9
Oil of Soya Beans		17	
Cake of Soya Beans		76	
Peanut Butter		94	
Sunflower Seed	12		
Oil of Sunflower Seed		41	
Cake of Sunflower Seed		35	
Rapeseed	7		3.1
Oil of Rapeseed		41	
Cake of Rapeseed		61	
Mustard Seed	15		
Flour of Mustard		80	
Linseed	43		3.3
Oil of Linseed		34	
Cake of Linseed		63	
VEGETABLES AND MELONS			
Cabbages			6.1
Asparagus			5.2
Lettuce			7.4
Spinach			12
Tomatoes			5
Tomatojuice Single-Stren		90	
Tomato Paste		31	
Peeled Tomatoes		80	
Cauliflower			7.1
Pumpkins, Squash, Gourds			5
Cucumbers and Gherkins			5.9
Chillies+Peppers, Green			7.5
Onions, Dry			5.8
Beans, Green			2.8
Peas, Green			1.2
Carrots			2.1
Green Corn (Maize)			2.3
Sweet Corn Frozen		90	
Sweet Corn Prep. or Pres		80	
Vegetables Fresh Nes			8
Vegetables Dehydrated		15	

Vegetables Pr by Vinegar	90	
Vegetables Prepared Nes	80	
Vegetables Frozen	90	
Veg.Prep or Pres.Frozen	80	
Cantaloupes+Oth Melons		14
FRUITS AND BERRIES		
Bananas		2
Oranges		4
Lemons and Limes		3.3
Grapefruit and Pomelo		3
Apples		2
Ferm. Beverages Exc Wine	50	
Applejuice Single Streng	70	
Applejuice Concentrated	22	
Pears		2.8
Apricots		8.9
Sour Cherries		4
Peaches and Nectarines		3.7
Plums		5.5
Strawberries		7.4
Raspberries		0.5
Blueberries		0.9
Cranberries		3.6
Grapes		7.5
Raisins		2
Wine	70	0.2
Pineapples		5
Dates		2
STIMULANTS AND BEVERAGES		
Coffee Roasted	84	
Coffee Extracts	40	
Cocoa Paste	80	
Cocoa Husks+Shell	20	
Cocoa Butter	47	
Cocoa Powder and Cake	53	
Chocolate Products Nes	470	
LIVESTOCK NUMBERS		
	Birth rate	Take-off rate
	%	%
Cattle	36	
Sheep	86	
Pigs	161	
Chickens	346	
Turkeys	436	
LIVESTOCK PRODUCTS		
MEAT		
	Average	Average Carcass weight as

	live weight	carcass weight	% of live weight
	KG or GR/AN	KG or GR/AN	%
Cattle	592	296	50
Sheep	42	21	50
Pigs	96	79	82
Chickens	1820	1492	82
Ducks	2678	2012	75
Geese	6570	4937	75
Turkeys	7556	6193	82
Horses	500	204	40
EDIBLE OFFALS			
	Yield per animal	Offals content of live weight	
	KG	%	
Offals of Cattle, Edible	9.5	1.6	
Offals of Sheep, Edible	0.8	1.9	
Offals of Pigs, Edible	4.6	4.8	
Offals of Horse	20	4	
SLAUGHTER FATS			
	Yield per animal	Fats content of live weight	
	KG	%	
Fat of Cattle	12	2.1	
Fat of Sheep	0.7	1.7	
Fat of Pigs	6.3	6.6	
HIDES AND SKINS			
	Average fresh weight per piece	Hides content of live weight	
	KG or GR	%	
Cattle Hides, Fresh	25	4.2	
Sheepskins, Fresh	3	7.1	
Horse Hides, Fresh	30	6	
MILK			
	Yield per milking animal	Extraction rates	Waste of supply
	KG	%	%
Cow Milk, Whole, Fresh	8115		
Cream, Fresh		25	
Butter of Cow Milk		4.4	
Whole Milk, Condensed		25	
Whole Milk, Evaporated		44	
Dry Whole Cow Milk		13	
Cheese (Whole Cow Milk)		8.6	
EGGS			
	Yield per layer	Hatching eggs as % of production	Average weight of an egg
	KG	%	GR

Hen Eggs	14	10	56
WOOL			
	Yield per	Clean yield of	
	sheep shorn	greasy wool	
	KG	%	
Wool, Greasy	3	77	
HONEY			
	Honey yield		
	per beehive		
	KG		
Honey	60		

COSTA RICA**CULTIVOS Y PRODUCTOS DERIVADOS**

	Densidad de siembra KG/HA	Coeficientes de extracción %	Desperdicios del suministro %
CEREALES			
Trigo			3.5
Harina de Trigo		75	
Salvado de Trigo		24	
Arroz en Cáscara	138		3
Arroz Elaborado		65	
Salvado de Arroz		8	
Maíz	16		5.1
Harina de Maíz		95	
Sorgo			5.1
RAÍCES Y TUBÉRCULOS			
Patatas	2500		10
Yuca Seca		38	
LEGUMBRES SECAS			
Frijoles Secos	40		4.2
CULTIVOS AZUCAREROS			
Caña de azúcar			2
Azúcar Caña (En Bruto)		10	
Azúcar No Centrifugada		11	
Azúcar Refinada		92	
Melazas		4.1	
Bagazo		25	
CULTIVOS OLEÍFEROS			
Aceite de Soja		17	
Tortas de Soja		79	
Maní Sin Cáscara		70	
Cocos			15
Cocos Deshidratados		20	
Copra		16	
Aceite de Copra		64	
Tortas de Copra		35	
Almendras de Palma		4.7	
Aceite de Palma		24	
Aceite de Almendras Palm		45	
Tortas de Almendras Palm		53	
Aceite de Sésamo		47	
Tortas de Sésamo		50	
Semilla de Algodón	25	52	
Aceite de Algodón		16	
Tortas de Algodón		45	
Aceite de Linaza		30	

Tortas de Linaza	65		
HORTALIZAS Y MELONES			
Coles		8	
Tomates		15	
Cebollas Secas		10	
Hortalizas Frescas Nep		10	
Hortalizas Deshidratadas	33		
Hortalizas en Vinagre	80		
Hortalizas Conserv Otras	80		
FRUTAS Y BAYAS			
Bananos		3.1	
Plátanos		14	
Naranjas		15	
Jugo de naranjas Concent	10		
Aguacates		10	
Piñas		20	
Piñas en Lata	30		
Jugo de Piña	25		
Papayas		14	
Frutas Frescas Nep		5.2	
ESTIMULANTES Y BEBIDAS			
Café Verde		1	
Café Tostado	84		
Extractos de Café	33		
Pasta de Cacao	80		
Cásc+Resid Cacao	20		
Manteca de Cacao	47		
Cacao en Polvo	45		
Chocolate y Otr Prep	400		
OTROS CULTIVOS			
Fibra de Algodón	36		
Borra de Algodón	15		
GANADERÍA			
	Coeficiente de natalidad	Coeficiente de matanzas	
	%	%	
Ganado vacuno		21	
Ovinos		31	
Caprinos		40	
Cerdos		89	
Gallinas		233	
PRODUCTOS PECUARIOS			
CARNE			
	Peso medio en vivo	Peso medio de la canal	Peso de la canal % peso en vivo
	KG o GR/AN	KG o GR/AN	%
Ganado vacuno	417	204	49
Ovinos	33	15	45

Caprinos	26	12	46
Cerdos	96	74	76
Gallinas	1871	1571	83
DESPOJOS COMESTIBLES			
	Rendimiento	Contenido de	
	por animal	despojos en	
		el peso vivo	
	KG	%	
Despojos Comest Vacunos	20	4.8	
Despojos Comestib Ovinos	3	9.1	
Despojos Comestib Cabra	2.5	9.6	
Despojos Comestibl Cerdo	3.5	3.6	
GRASAS DE MATADERO			
	Rendimiento	Contenido de	
	por animal	grasas en	
		el peso vivo	
	KG	%	
Grasas de Vacunos	7.5	1.8	
Grasas de Ovinos	0.5	1.5	
Grasas de Cabra	0.3	1.2	
Grasas de Cerdo	3.5	3.6	
CUEROS Y PIELES			
	Peso medio por	Contenido de pieles	
	pieza fresca	en el peso vivo	
	KG o GR	%	
Cueros Frescos Vacunos	33	8.1	
Pieles Frescas de Oveja	3	9.1	
Pieles Frescas de Cabra	2.5	9.6	
LECHE			
	Rendimiento por	Coeficientes	Desperdicios
	hembra lechera	de extracción	del suministro
	KG	%	%
Leche de Vaca,Ent,Fresca	1325		5
Mantequilla, Leche Vaca		5	
Leche Vaca,Ent. Polvo		12	
Queso (Leche Ent. Vaca)		13	
HUEVOS			
	Rendimiento por	Huevos incubados	Peso medio
	ponedora	% de la producción	de un huevo
	KG	%	GR
Huevos de Gallina	12	14	60
MIEL			
	Rendimiento en		
	miel por colmena		
	KG		
Miel	32		

CUBA**CULTIVOS Y PRODUCTOS DERIVADOS**

	Densidad de siembra KG/HA	Coeficientes de extracción %	Desperdicios del suministro %
CEREALES			
Trigo			5.3
Harina de Trigo		72	3
Salvado de Trigo		25	
Arroz en Cáscara	69		5
Arroz Elaborado		65	3
Salvado de Arroz		8	
Cebada			3
Maíz	25		5
Sorgo	40		5
RAÍCES Y TUBÉRCULOS			
Patatas	1000		10
Batatas (Camotes)			10
Yuca (Mandioca)			7.1
Yautia Malanga			10
LEGUMBRES SECAS			
Frijoles Secos	50		3
Legumbres Secas Nep			2.1
CULTIVOS AZUCAREROS			
Azúcar Caña (En Bruto)		10	
Azúcar Refinada		92	
Melazas		3.1	
Bagazo		25	
CULTIVOS OLEÍFEROS			
Aceite de Soja		18	
Tortas de Soja		80	
Maní Con Cáscara	75		1
Maní Sin Cáscara		70	
Aceite de Maní		45	
Tortas de Maní		54	
Cocos			10
Aceite de Algodón		17	
Tortas de Algodón		48	
HORTALIZAS Y MELONES			
Coles			10
Tomates			10
Calabazas, Todas Clases			10
Pepinos y Pepinillos			10
Berenjenas			10
Pimientos Frescos			10
Cebollas Secas			10

Ajos			10
Hortalizas Frescas Nep			10
Cantalupos y Melones			5
FRUTAS Y BAYAS			
Bananos			15
Plátanos			15
Naranjas			5
Tang.Mand.Clement.Satsma			5
Limonos y Limas			5
Toronjas y Pomelos			5
Cítricos Nep			5
Manzanas			3
Mangos			10
Aguacates			5
Piñas			10
Papayas			10
Fruta Tropic Fresca Nep			8
ESTIMULANTES Y BEBIDAS			
Café Verde			3
Pasta de Cacao	80		
Cásc+Resid Cacao	20		
Manteca de Cacao	47		
Cacao en Polvo	53		
GANADERÍA			
	Coeficiente	Coeficiente	
	de natalidad	de matanzas	
	%	%	
Ganado vacuno		10	
Ovinos		29	
Caprinos		29	
Cerdos		65	
Gallinas		309	
PRODUCTOS PECUARIOS			
CARNE			
	Peso medio	Peso medio	Peso de la canal
	en vivo	de la canal	% peso en vivo
	KG o GR/AN	KG o GR/AN	%
Ganado vacuno	286	143	50
Ovinos	24	12	50
Caprinos	24	12	50
Cerdos	91	61	66
Gallinas	1540	1208	78
Caballos	270	120	44
DESPOJOS COMESTIBLES			
	Rendimiento	Contenido de	
	por animal	despojos en	
		el peso vivo	

	KG	%
Despojos Comest Vacunos	30	10
Despojos Comestib Ovinos	3	12
Despojos Comestib Cabra	1.6	6.7
Despojos Comestibl Cerdo	2	2.2
Despojos de Caballo	15	5.6

GRASAS DE MATADERO

	Rendimiento por animal	Contenido de grasas en el peso vivo
	KG	%
Grasas de Vacunos	4.7	1.7
Grasas de Ovinos	0.5	2.1
Grasas de Cabra	0.2	0.8
Grasas de Cerdo	4.5	4.9

CUEROS Y PIELES

	Peso medio por pieza fresca	Contenido de pieles en el peso vivo
	KG o GR	%
Cueros Frescos Vacunos	22	7.7
Pieles Frescas de Oveja	3.5	14
Pieles Frescas de Cabra	2	8.3
Cueros Frescos d Caballo	18	6.7

LECHE

	Rendimiento por hembra lechera	Coefficientes de extracción	Desperdicios del suministro
	KG	%	%
Leche de Vaca,Ent,Fresca	1209		
Mantequilla, Leche Vaca		4.5	
Leche Entera, Condensada		25	
Leche Entera,Evaporada		33	
Leche Vaca,Ent. Polvo		10	
Queso (Leche Ent. Vaca)		14	

HUEVOS

	Rendimiento por ponedora	Huevos incubados % de la producción	Peso medio de un huevo
	KG	%	GR
Huevos de Gallina	9.9	6.9	44

MIEL

	Rendimiento en miel por colmena
	KG
Miel	46

DOMINICA**CROPS AND DERIVED PRODUCTS**

	Seeding rates	Extraction rates	Waste of supply
	KG/HA	%	%
CEREALS			
Flour of Wheat			2
Milled Paddy Rice			2.2
Maize	20		5
Flour of Maize		92	
Bran of Maize		6	
ROOTS AND TUBERS			
Potatoes	1000		15
Sweet Potatoes	1000		14
Cassava	1000		15
Yautia (Cocoyam)			15
Taro (Coco Yam)	1300		15
Yams	799		14
PULSES			
Pulses Nes	80		5
SUGAR CROPS			
Sugar Refined		92	
OIL-BEARING CROPS			
Copra		17	
Oil of Coconuts		60	
Cake of Coconuts		34	
VEGETABLES AND MELONS			
Cabbages			15
Lettuce			15
Tomatoes			15
Pumpkins, Squash, Gourds			15
Cucumbers and Gherkins			15
Carrots			15
Vegetables Fresh Nes			14
FRUITS AND BERRIES			
Bananas			2.4
Plantains			7.4
Oranges			10
Lemons and Limes			10
Lemonjuice Single-Streng		30	
Grapefruit and Pomelo			15
Grapefruitjuice Concentr		12	
Mangoes			14
Avocados			5
STIMULANTS AND BEVERAGES			
Coffee, Green			20

Cocoa Beans

10

LIVESTOCK NUMBERS

Birth rate

Take-off rate

%

%

Cattle

20

Sheep

20

Goats

35

Pigs

140

Chickens

131

LIVESTOCK PRODUCTS**MEAT**

Average

Average

Carcass weight as

live weight

carcass weight

% of live weight

KG or GR/AN

KG or GR/AN

%

Cattle

360

180

50

Sheep

30

14

46

Goats

26

12

46

Pigs

90

60

66

Chickens

1586

1000

63

EDIBLE OFFALS

Yield per

Offals content

animal

of live weight

KG

%

Offals of Cattle, Edible

22

6.1

Offals of Sheep, Edible

3.5

11

Offals of Goats, Edible

3

11

Offals of Pigs, Edible

2.5

2.8

SLAUGHTER FATS

Yield per

Fats content

animal

of live weight

KG

%

Fat of Cattle

4.5

1.3

Fat of Sheep

0.8

2.7

Fat of Goats

0.5

1.9

Fat of Pigs

4

4.4

HIDES AND SKINS

Average fresh

Hides content

weight per piece

of live weight

KG or GR

%

Cattle Hides, Fresh

22

6.1

Sheepskins, Fresh

3

10

Goatskins, Fresh

2.5

9.6

MILK

	Yield per	Extraction rates	Waste of supply
	milking animal		
	KG	%	%
Cow Milk, Whole, Fresh	904		5
EGGS			
	Yield per	Hatching eggs as	Average weight
	layer	% of production	of an egg
	KG	%	GR
Hen Eggs	4.5	8.4	45

REPÚBLICA DOMINICANA

CULTIVOS Y PRODUCTOS DERIVADOS

	Densidad de siembra KG/HA	Coefficientes de extracción %	Desperdicios del suministro %
CEREALES			
Trigo			2
Harina de Trigo		72	
Salvado de Trigo		20	
Arroz en Cáscara	140		3
Arroz Elaborado		65	
Salvado de Arroz		8	
Maíz	20		3
Harina de Maíz		95	
Salvado de Maíz		3	
Avena Molida		55	
Salvado de Avena		20	
Sorgo	17		5
RAÍCES Y TUBÉRCULOS			
Patatas	1633		10
Batatas (Camotes)			10
Yuca (Mandioca)			10
Harina de Yuca+Mandioca		25	
Yuca Seca		40	
Yautia Malanga	1452		10
Ñame	1452		10
LEGUMBRES SECAS			
Frijoles Secos	65		3
Habas Secas			3
Guisantes Secos			3
Guandues	7.5		3
CULTIVOS AZUCAREROS			
Azúcar Caña (En Bruto)		10	
Azúcar Centrif en Bruto			4
Azúcar Refinada		92	
Melazas		4.2	
Bagazo		33	
CULTIVOS OLEÍFEROS			
Aceite de Soja		16	
Tortas de Soja		80	
Maní Con Cáscara	94		5
Maní Sin Cáscara		70	
Aceite de Maní		42	
Tortas de Maní		56	
Cocos Deshidratados		15	
Copra		33	

Aceite de Copra		59
Tortas de Copra		35
Almendras de Palma		3.8
Aceite de Palma		17
Aceite de Almendras Palm		50
Tortas de Almendras Palm		35
Aceite de Ricino		45
Semilla de Algodón	29	63
Aceite de Algodón		18
Tortas de Algodón		48
HORTALIZAS Y MELONES		
Coles	0.5	10
Lechugas	1.2	10
Tomates	0.5	10
Pasta de Tomates		30
Calabazas, Todas Clases	3.6	10
Pepinos y Pepinillos	1.2	10
Berenjenas	9.7	10
Pimientos Frescos	1	10
Cebollas Secas	3.6	10
Ajos	544	10
Zanahorias	2.4	10
Hortalizas Frescas Nep		10
Hortalizas Conserv Otras		80
Hortalizas Congeladas		85
Cantalupos y Melones	1.8	10
FRUTAS Y BAYAS		
Bananos	1232	10
Plátanos	1355	10
Naranjas	112	10
Limonos y Limas	100	10
Toronjas y Pomelos	112	10
Mangos	128	10
Aguacates	128	10
Piñas	35000	10
Papayas	2000	10
Frutas Frescas Nep		10
ESTIMULANTES Y BEBIDAS		
Café Tostado		75
Pasta de Cacao		80
Cásc+Resid Cacao		20
Manteca de Cacao		47
Cacao en Polvo		53
Chocolate y Otr Prep		470
OTROS CULTIVOS		
Fibra de Algodón		33
GANADERÍA		
	Coeficiente	Coeficiente
	de natalidad	de matanzas
	%	%

Ganado vacuno	13
Ovinos	26
Caprinos	32
Cerdos	97
Gallinas	334

PRODUCTOS PECUARIOS**CARNE**

	Peso medio en vivo	Peso medio de la canal	Peso de la canal % peso en vivo
	KG o GR/AN	KG o GR/AN	%
Ganado vacuno	518	253	48
Ovinos	20	12	60
Caprinos	24	12	50
Cerdos	100	65	64
Gallinas	1721	1205	70

DESPOJOS COMESTIBLES

	Rendimiento por animal	Contenido de despojos en el peso vivo
	KG	%
Despojos Comest Vacunos	36	6.9
Despojos Comestib Ovinos	3	15
Despojos Comestib Cabra	1.6	6.7
Despojos Comestibl Cerdo	3	3

GRASAS DE MATADERO

	Rendimiento por animal	Contenido de grasas en el peso vivo
	KG	%
Grasas de Vacunos	7	1.3
Grasas de Ovinos	0.5	2.5
Grasas de Cabra	0.2	0.8
Grasas de Cerdo	7	7

CUEROS Y PIELES

	Peso medio por pieza fresca	Contenido de pieles en el peso vivo
	KG o GR	%
Cueros Frescos Vacunos	23	4.5
Pieles Frescas de Oveja	3.5	17
Pieles Frescas de Cabra	2	8.3

LECHE

	Rendimiento por hembra lechera	Coefficientes de extracción	Desperdicios del suministro
	KG	%	%
Leche de Vaca,Ent,Fresca	1633		5
Mantequilla, Leche Vaca		4	

Queso (Leche Ent. Vaca)		14	
HUEVOS			
	Rendimiento por	Huevos incubados	Peso medio
	ponedora	% de la producción	de un huevo
	KG	%	GR
Huevos de Gallina	10	17	50
MIEL			
	Rendimiento en		
	miel por colmena		
	KG		
Miel	14		

EL SALVADOR

CULTIVOS Y PRODUCTOS DERIVADOS

	Densidad de siembra KG/HA	Coeficientes de extracción %	Desperdicios del suministro %
CEREALES			
Trigo			1
Harina de Trigo		80	
Salvado de Trigo		18	
Arroz en Cáscara	89		2
Arroz Elaborado		65	
Salvado de Arroz		8	
Maíz	16		5.1
Harina de Maíz		95	
Sorgo	8		5
Harina de Sorgo		95	
RAÍCES Y TUBÉRCULOS			
Patatas	2142		5
Batatas (Camotes)	1162		5
Yuca (Mandioca)			10
Yautia Malanga			10
LEGUMBRES SECAS			
Frijoles Secos	45		4.1
CULTIVOS AZUCAREROS			
Caña de azúcar			0.5
Azúcar Caña (En Bruto)		9.5	
Azúcar No Centrifugada		10	
Azúcar Refinada		92	
Melazas		4.6	
Bagazo		25	
NUECES			
Acaju			5
Acaju Sin Cáscara		23	
CULTIVOS OLEÍFEROS			
Soja	40		
Maní Con Cáscara	65		
Cocos			6.9
Cocos Deshidratados		15	
Copra		20	
Aceite de Copra		64	
Tortas de Copra		35	
Aceite de Oliva		15	
Aceite de Ricino		45	
Orujo de Aceitunas		25	
Aceite Orujo Aceitunas		6	
Semilla de Sésamo	5		7.3

Aceite de Sésamo		45
Tortas de Sésamo		20
Semilla de Algodón		50
Aceite de Algodón		16
Tortas de Algodón		45
HORTALIZAS Y MELONES		
Coles	0.2	8
Lechugas	0.2	5
Tomates	0.2	14
Coliflores	0.2	5
Pepinos y Pepinillos	1.9	5
Pimientos Frescos	0.3	5
Cebollas Secas	4.6	10
Ajos		5
Zanahorias	0.2	5
Hortalizas Frescas Nep		10
Hortalizas en Vinagre		80
Hortalizas Congeladas		90
Hortalizas Conserv Temp		90
Sandías		10
Cantalupos y Melones		10
FRUTAS Y BAYAS		
Bananos	816	14
Plátanos		15
Naranjas	156	15
Tang.Mand.Clement.Satsma	156	10
Limonos y Limas	156	10
Manzanas		5
Melocotones y Nectarinas		5
Uvas		5
Mangos	69	10
Aguacates	156	10
Piñas	50000	20
Papayas	1111	10
Frutas Frescas Nep		14
ESTIMULANTES Y BEBIDAS		
Café Verde		2.1
Extractos de Café		40
Pasta de Cacao		80
Cásc+Resid Cacao		20
Manteca de Cacao		47
Cacao en Polvo		53
Chocolate y Otr Prep		470
OTROS CULTIVOS		
Fibra de Algodón		40
Desperdicios de Algodón		5
Borra de Algodón		1
GANADERÍA		
	Coeficiente	Coeficiente
	de natalidad	de matanzas

	%	%
Ganado vacuno	34	12
Ovinos		40
Caprinos		39
Cerdos		67
Gallinas		519

PRODUCTOS PECUARIOS**CARNE**

	Peso medio en vivo KG o GR/AN	Peso medio de la canal KG o GR/AN	Peso de la canal % peso en vivo %
Ganado vacuno	318	165	52
Ovinos	30	15	50
Caprinos	30	15	50
Cerdos	90	49	54
Gallinas	1591	1352	85

DESPOJOS COMESTIBLES

	Rendimiento por animal KG	Contenido de despojos en el peso vivo %
Despojos Comest Vacunos	30	9.4
Despojos Comestib Ovinos	2.5	8.3
Despojos Comestib Cabra	2.5	8.3
Despojos Comestibl Cerdo	3.5	3.9

GRASAS DE MATADERO

	Rendimiento por animal KG	Contenido de grasas en el peso vivo %
Grasas de Vacunos	6.3	2
Grasas de Ovinos	0.5	1.7
Grasas de Cabra	0.5	1.7
Grasas de Cerdo	3.5	3.9

CUEROS Y PIELES

	Peso medio por pieza fresca KG o GR	Contenido de pieles en el peso vivo %
Cueros Frescos Vacunos	31	9.8
Pieles Frescas de Oveja	2.5	8.3
Pieles Frescas de Cabra	2.5	8.3

LECHE

	Rendimiento por hembra lechera KG	Coefficientes de extracción %	Desperdicios del suministro %
Leche de Vaca,Ent,Fresca	1095		2

Mantequilla, Leche Vaca	5		
Queso (Leche Ent. Vaca)	12		
HUEVOS			
	Rendimiento por	Huevos incubados	Peso medio
	ponedora	% de la producción	de un huevo
	KG	%	GR
Huevos de Gallina	16	5	50
MIEL			
	Rendimiento en		
	miel por colmena		
	KG		
Miel	19		

GREENLAND

LIVESTOCK NUMBERS

Birth rate

Take-off rate

%

%

Sheep

95

LIVESTOCK PRODUCTS

MEAT

Average

Average

Carcass weight as

live weight

carcass weight

% of live weight

KG or GR/AN

KG or GR/AN

%

Sheep

35

19

54

EDIBLE OFFALS

Yield per

Offals content

animal

of live weight

KG

%

Offals of Sheep, Edible

3

8.6

SLAUGHTER FATS

Yield per

Fats content

animal

of live weight

KG

%

Fat of Sheep

0.5

1.4

WOOL

Yield per

Clean yield of

sheep shorn

greasy wool

KG

%

Wool, Greasy

1

GRENADA**CROPS AND DERIVED PRODUCTS**

	Seeding rates	Extraction rates	Waste of supply
	KG/HA	%	%
CEREALS			
Wheat			2.1
Flour of Wheat		72	5
Bran of Wheat		23	
Milled Paddy Rice			5.2
Maize	20		2.3
Flour of Maize		90	
Bran of Maize		8	
ROOTS AND TUBERS			
Potatoes			5
Sweet Potatoes			10
Cassava			10
Yams			10
Roots and Tubers Nes			10
PULSES			
Beans, Dry	20		10
Pigeon Peas			5
Pulses Nes			2
SUGAR CROPS			
Sugar Cane			3
Cane Sugar		8.6	
Sugar Refined		92	
Molasses		3	
Bagasse		25	
OIL-BEARING CROPS			
Coconuts			20
Copra		17	
Oil of Coconuts		64	
Cake of Coconuts		35	
Cottonseed	17	60	
Oil of Cotton Seed		16	
Cake of Cotton Seed		45	
VEGETABLES AND MELONS			
Cabbages			10
Tomatoes			10
Pumpkins, Squash, Gourds			10
Onions, Dry			5
Garlic			5.1
Carrots			10
Vegetables Fresh Nes			10
FRUITS AND BERRIES			

Bananas	9.2		
Plantains	5		
Oranges	5		
Lemons and Limes	5		
Grapefruit and Pomelo	5		
Citrus Fruit Nes	5		
Apples	5		
Plums	5		
Grapes	5		
Mangoes	10		
Avocados	10		
Fruit Fresh Nes	19		
OTHER CROPS			
Cotton Lint	33		
LIVESTOCK NUMBERS			
	Birth rate	Take-off rate	
	%	%	
Cattle	19		
Sheep	28		
Goats	29		
Pigs	53		
Chickens	120		
LIVESTOCK PRODUCTS			
MEAT			
	Average	Average	Carcass weight as
	live weight	carcass weight	% of live weight
	KG or GR/AN	KG or GR/AN	%
Cattle	303	151	49
Sheep	33	16	50
Goats	22	11	51
Pigs	79	56	71
Chickens	1729	1000	57
EDIBLE OFFALS			
	Yield per	Offals content	
	animal	of live weight	
	KG	%	
Offals of Cattle, Edible	25	8.3	
Offals of Sheep, Edible	3	9	
Offals of Goats, Edible	2.2	10	
Offals of Pigs, Edible	3	3.8	
SLAUGHTER FATS			
	Yield per	Fats content	
	animal	of live weight	
	KG	%	
Fat of Cattle	4	1.3	

Fat of Sheep	0.5	1.5	
Fat of Goats	0.3	1.4	
Fat of Pigs	4.5	5.7	
HIDES AND SKINS			
	Average fresh	Hides content	
	weight per piece	of live weight	
	KG or GR	%	
Cattle Hides, Fresh	22	7.3	
Sheepskins, Fresh	2.5	7.5	
Goatskins, Fresh	2	9.1	
MILK			
	Yield per	Extraction rates	Waste of supply
	milking animal		
	KG	%	%
Cow Milk, Whole, Fresh	797		10
EGGS			
	Yield per	Hatching eggs as	Average weight
	layer	% of production	of an egg
	KG	%	GR
Hen Eggs	8.8	2.8	50

GUADELOUPE

CULTURES ET PRODUITS DÉRIVÉS

	Taux d'ensemencement KG/HA	Coefficients d'extraction %	Déchets des disponibilités %
CÉRÉALES			
Blé			8.3
Farine de Blé		72	5
Son de Blé		27	
Riz usiné			8
Farine de Riz		70	
Maïs			5
Farine de Maïs		85	
Son de Maïs		12	
RACINES ET TUBERCULES			
Pommes de Terre			8
Patates Douces			15
Manioc			14
Manioc sec		25	
Ignames			15
Tubercules+Racines Nda			10
LÉGUMINEUSES SÈCHES			
Légumineuses Sèches Nda			5
CULTURES SACCHARIFÈRES			
Sucre de Canne (Brut)		8.9	
Sucre Raffiné		92	
Mélasses		4	
Bagasse		25	
CULTURES OLÉIFÈRES			
Arachides Non décortiq			5
Noix de Coco			10
Huile de Coton		16	
Tourteaux de Coton		45	
LÉGUMES ET MELONS			
Choux			10
Laitue			10
Tomates			10
Courges et Autres Cucurb			19
Concombres et Cornichons			5
Aubergines			5
Oignons Secs			8
Haricots Verts à Ecosser			10
Carottes			5
Légumes Frais Nda			10
Pastèques			10
Cantaloups et Autr Melon			10

FRUITS ET BAIES

Bananes	11
Plantains	10
Oranges	10
Tang.Mand.Clément.Satsma	10
Citrons et Limes	10
Pamplemousses+Pomelos	10
Pommes	5
Jus de Pomme Concentré	20
Poires	5
Abricots	50
Raisins	5
Mangues	10
Avocats	10
Ananas	5
Papayes	50
Fruits Tropic Frais Nda	10
Fruits Frais Nda	5
STIMULANTS ET BOISSONS	
Café Vert	5
Café Torréfié	80
Fèves de Cacao	6.7

ANIMAUX D'ÉLEVAGE

	Coefficient de natalité %	Coefficient d'abattages %
Bovins		24
Ovins		19
Caprins		33
Porcins		117
Poules		206
Dindons		20
Lapins		293

PRODUITS DE L'ÉLEVAGE**VIANDE**

	Poids-vif moyen KG ou GR/AN	Poids moyen de la carcasse KG ou GR/AN	Poids de carcasse en % du poids-vif %
Bovins	418	209	50
Ovins	24	16	67
Caprins	26	13	49
Porcins	83	59	71
Poules	1500	1013	67
Canards		1400	
Dindons	5049	3091	61
Chevaux	250	125	50
Lapins	1800	1533	85

ABATS COMESTIBLES			
	Rendement	Contenu d'abats	
	par animal	dans le poids-vif	
	KG	%	
Abats Comestibles,Bovins	23	5.7	
Abats Comestibles Ovins	3.5	14	
Abats Comestib de Chèvre	1.8	6.8	
Abats Comestibl. de Porc	6.4	7.7	
GRAISSES D'ABATTAGE			
	Rendement	Contenu de graisses	
	par animal	dans le poids-vif	
	KG	%	
Graisse de Bovins	5.4	1.3	
Graisse d'Ovins	0.5	2.1	
Graisse de Caprins	0.2	0.7	
Graisse de Porc	4	4.8	
CUIRS ET PEAUX			
	Poids moyen par	Contenu de peaux	
	unité fraîche	dans le poids-vif	
	KG ou GR	%	
Peaux Fraîches de Bovins	37	8.9	
Peaux Fraîches d'Ovins	3.5	14	
Peaux Fraîches Caprins	1.2	4.5	
Peaux Fraîches de Cheval	25	10	
Peaux de Lapin	300	16	
LAIT			
	Rendement par	Coefficients	Déchets des
	femelle laitière	d'extraction	disponibilités
	KG	%	%
Lait de Vache, Ent, Frai	501		5
OEUFS			
	Rendement par	Oeufs à couver %	Poids moyen
	pondeuse	de la production	d'un oeuf
	KG	%	GR
Oeufs de Poule	11	2.3	50

GUATEMALA

CULTIVOS Y PRODUCTOS DERIVADOS

	Densidad de siembra KG/HA	Coeficientes de extracción %	Desperdicios del suministro %
CEREALES			
Trigo	148		0.3
Harina de Trigo		72	0.5
Salvado de Trigo		22	
Arroz en Cáscara	83		3.4
Arroz Elaborado		62	
Salvado de Arroz		8	
Cebada	50		
Maíz	30		3.8
Harina de Maíz		98	
Sorgo	12		3.6
Harina de Sorgo		95	
RAÍCES Y TUBÉRCULOS			
Patatas	831		7.5
Yuca (Mandioca)			10
Tapioca de Yuca		25	
Yuca Seca		40	
LEGUMBRES SECAS			
Frijoles Secos	46		5
Habas Secas	60		4
CULTIVOS AZUCAREROS			
Caña de azúcar			1
Azúcar Caña (En Bruto)		10	
Azúcar No Centrifugada		6.8	
Azúcar Refinada		92	
Melazas		3.9	
Bagazo		25	
CULTIVOS OLEÍFEROS			
Aceite de Soja		18	
Tortas de Soja		75	
Maní Con Cáscara	65		3
Cocos Deshidratados		25	
Almendras de Palma		10	
Aceite de Palma		14	
Aceite de Almendras Palm		45	
Tortas de Almendras Palm		55	
Semilla de Sésamo	6		
Semilla de Algodón	25	56	
Aceite de Algodón		16	
Tortas de Algodón		46	
HORTALIZAS Y MELONES			

Coles		8	
Lechugas		10	
Tomates		15	
Jugo de Tomate	65		
Pimientos Frescos		10	
Cebollas Secas		10	
Ajos		10	
Habas Verdes		10	
Ocro		3	
Hortalizas Frescas Nep		10	
Hortalizas Conserv Otras	80		
Sandías		8	
FRUTAS Y BAYAS			
Bananos		5.2	
Plátanos		9.1	
Cítricos Nep		15	
Manzanas		10	
Bebidas Ferm. Exc Vino	80		
Uvas		5	
Aguacates		20	
Piñas		20	
Frutas Frescas Nep		14	
ESTIMULANTES Y BEBIDAS			
Café Verde		0.8	
Café Tostado	80		
Extractos de Café	33		
Pasta de Cacao	80		
Cásc+Resid Cacao	20		
Manteca de Cacao	47		
Cacao en Polvo	53		
Chocolate y Otr Prep	470		
OTROS CULTIVOS			
Fibra de Algodón	35		
Desperdicios de Algodón	6.9		
GANADERÍA			
	Coeficiente	Coeficiente	
	de natalidad	de matanzas	
	%	%	
Ganado vacuno	89	12	
Ovinos		30	
Caprinos		28	
Cerdos		28	
Gallinas		291	
PRODUCTOS PECUARIOS			
CARNE			
	Peso medio	Peso medio	Peso de la canal
	en vivo	de la canal	% peso en vivo
	KG o GR/AN	KG o GR/AN	%

Ganado vacuno	362	181	50
Ovinos	30	15	50
Caprinos	30	15	50
Cerdos	81	74	91
Gallinas	2048	1649	80
Caballos	250	126	50

DESPOJOS COMESTIBLES

	Rendimiento por animal	Contenido de despojos en el peso vivo
	KG	%
Despojos Comest Vacunos	18	5
Despojos Comestib Ovinos	3	10
Despojos Comestib Cabra	3	10
Despojos Comestibl Cerdo	7.8	9.5
Despojos de Caballo	2.7	1.1

GRASAS DE MATADERO

	Rendimiento por animal	Contenido de grasas en el peso vivo
	KG	%
Grasas de Vacunos	6	1.7
Grasas de Ovinos	5	16
Grasas de Cabra	5	16
Grasas de Cerdo	4	4.9

CUEROS Y PIELES

	Peso medio por pieza fresca	Contenido de pieles en el peso vivo
	KG o GR	%
Cueros Frescos Vacunos	24	6.9
Pieles Frescas de Oveja	2.5	8.3
Pieles Frescas de Cabra	2.5	8.3
Cueros Frescos d Caballo	16	6.4

LECHE

	Rendimiento por hembra lechera	Coeficientes de extracción	Desperdicios del suministro
	KG	%	%
Leche de Vaca,Ent,Fresca	710		
Mantequilla, Leche Vaca		5.1	
Leche Vaca,Ent. Polvo		12	
Queso (Leche Ent. Vaca)		14	

HUEVOS

	Rendimiento por ponedora	Huevos incubados % de la producción	Peso medio de un huevo
	KG	%	GR
Huevos de Gallina	15	5	49

MIEL	
Rendimiento en	
miel por colmena	
KG	
Miel	15

HAÏTI

CULTURES ET PRODUITS DÉRIVÉS

	Taux d'ensemencement KG/HA	Coefficients d'extraction %	Déchets des disponibilités %
CÉRÉALES			
Farine de Blé		78	5.2
Son de Blé		20	
Riz, Paddy	90		5
Riz usiné		67	2.1
Son de Riz		8	
Maïs	30		5
Farine de Maïs		95	
Son de Maïs		3	
Sorgho	18		5
Farine de Sorgho		95	
Son de Sorgho		3	
RACINES ET TUBERCULES			
Pommes de Terre			10
Patates Douces			20
Manioc			20
Farine de Manioc		25	
Ignames			20
Tubercules+Racines Nda			20
LÉGUMINEUSES SÈCHES			
Haricots Secs	40		7
Pois à Vache Secs	30		7
Pois Cajans	20		7
CULTURES SACCHARIFÈRES			
Canne à sucre			10
Sucre de Canne (Brut)		9.1	
Sucre non Centrifugé		6	
Mélasses		7.3	
Bagasse		25	
CULTURES OLÉIFÈRES			
Arachides Non décortiq	40		5
Noix de Coco			3
Graines de Ricin			5
Huile de Ricin		40	
Graines de Sésame	3		3
Graines de Coton	40	60	
Huile de Coton		18	
Tourteaux de Coton		48	
LÉGUMES ET MELONS			
Choux			10
Laitue			10

Epinards	10		
Tomates	10		
Aubergines	10		
Oignons Secs	10		
Ail	10		
Légumes Frais Nda	10		
Cantaloups et Autr Melon	5		
FRUITS ET BAIES			
Bananes	25		
Plantains	15		
Oranges	5		
Tang.Mand.Clément.Satsma	5		
Citrons et Limes	5		
Pamplemousses+Pomelos	5		
Mangues	20		
Avocats	25		
Ananas	10		
Fruits Frais Nda	10		
STIMULANTS ET BOISSONS			
Café Vert	3		
Pâte de Cacao	80		
Coque+Décht Cacao	20		
Beurre Graisse de Cacao	47		
Poudre de Cacao	53		
AUTRES CULTURES			
Fibres de Coton	33		
Déchets de Coton	6		
Linters de Coton	3		
ANIMAUX D'ÉLEVAGE			
	Coefficient	Coefficient	
	de natalité	d'abattages	
	%	%	
Bovins	50	15	
Ovins		21	
Caprins		21	
Porcins		89	
Poules		148	
Dindons		88	
PRODUITS DE L'ÉLEVAGE			
VIANDE			
	Poids-vif	Poids moyen	Poids de carcasse
	moyen	de la carcasse	en % du poids-vif
	KG ou GR/AN	KG ou GR/AN	%
Bovins	280	140	50
Ovins	30	15	50
Caprins	30	15	50
Porcins	90	59	66
Poules	1200	900	75

Canards	1000		
Oies	1500		
Dindons	2000	1500	75
Chevaux	400	200	50
ABATS COMESTIBLES			
	Rendement	Contenu d'abats	
	par animal	dans le poids-vif	
	KG	%	
Abats Comestibles,Bovins	25	8.9	
Abats Comestibles Ovins	4	13	
Abats Comestib de Chèvre	1.6	5.3	
Abats Comestibl. de Porc	3	3.3	
Abats de Cheval	25	6.3	
GRAISSES D'ABATTAGE			
	Rendement	Contenu de graisses	
	par animal	dans le poids-vif	
	KG	%	
Graisse de Bovins	4.5	1.6	
Graisse d'Ovins	0.5	1.7	
Graisse de Caprins	0.2	0.7	
Graisse de Porc	6	6.7	
CUIRS ET PEAUX			
	Poids moyen par	Contenu de peaux	
	unité fraîche	dans le poids-vif	
	KG ou GR	%	
Peaux Fraîches de Bovins	22	7.9	
Peaux Fraîches d'Ovins	3.5	11	
Peaux Fraîches Caprins	1.8	6	
Peaux Fraîches de Cheval	20	5	
LAIT			
	Rendement par	Coefficients	Déchets des
	femelle laitière	d'extraction	disponibilités
	KG	%	%
Lait de Vache, Ent, Frai	249		5
Lait de Chèvre	40		
OEUFS			
	Rendement par	Oeufs à couver %	Poids moyen
	pondeuse	de la production	d'un oeuf
	KG	%	GR
Oeufs de Poule	2.5	13	45
Oeufs Exc Oeufs de Poule	5		50
MIEL			
	Rendement en		
	miel par ruche		
	KG		
Miel	22		

HONDURAS**CULTIVOS Y PRODUCTOS DERIVADOS**

	Densidad de siembra KG/HA	Coefficientes de extracción %	Desperdicios del suministro %
CEREALES			
Trigo	90		0.2
Harina de Trigo		74	
Salvado de Trigo		23	
Arroz en Cáscara	63		15
Arroz Elaborado		62	
Salvado de Arroz		8	
Maíz	19		12
Germen de Maíz		1	
Harina de Maíz		95	3
Salvado de Maíz		3	
Aceite de Maíz		35	
Tortas Oleag de Maíz		60	
Gluten de Maíz		15	
Fecula de Maíz		80	
Sorgo	19		12
Harina de Sorgo		95	
RAÍCES Y TUBÉRCULOS			
Patatas	1909		11
Batatas (Camotes)			20
Yuca (Mandioca)			20
Yuca Seca		40	
Tubérculos+Raíces Nep			15
LEGUMBRES SECAS			
Frijoles Secos	76		11
CULTIVOS AZUCAREROS			
Caña de azúcar			1
Azúcar Caña (En Bruto)		8.8	
Azúcar No Centrifugada		5.3	
Azúcar Refinada		92	
Melazas		3.8	
Bagazo		25	
NUECES			
Acaju Sin Cáscara		23	
CULTIVOS OLEÍFEROS			
Aceite de Soja		15	
Tortas de Soja		80	
Maní Con Cáscara	63		1
Maní Sin Cáscara		70	
Cocos Deshidratados		20	
Copra		20	

Aceite de Copra		64	
Tortas de Copra		35	
Almendras de Palma		4.4	
Aceite de Palma		18	
Aceite de Almendras Palm		43	
Tortas de Almendras Palm		50	
Semilla de Sésamo	8		
Aceite de Sésamo		47	
Tortas de Sésamo		50	
Semilla de Algodón	25	61	
Aceite de Algodón		14	
Tortas de Algodón		45	
HORTALIZAS Y MELONES			
Coles	3.2		20
Tomates	0.3		20
Jugo de Tomate		50	
Pasta de Tomates		80	
Cebollas Secas	2.5		20
Ajos	954		20
Hortalizas Frescas Nep			20
Jugo de Hortalizas		20	
Hortalizas en Vinagre		100	
Hortalizas Conserv Otras		80	
Hortalizas Congeladas		100	
Hortalizas Conserv Temp		100	
Leg.Conserv. Congeladas		100	
Sandías	1.3		12
Cantalupos y Melones	2.5		12
FRUTAS Y BAYAS			
Bananos			5
Plátanos			10
Naranjas	280		7
Jugo de naranjas Concent		6	
Toronjas y Pomelos	205		20
Jugo de Toronja		40	
Cítricos Nep			15
Mangos	284		20
Aguacates	328		10
Piñas	37180		15
Frutas Frescas Nep			20
ESTIMULANTES Y BEBIDAS			
Café Verde			2
Pasta de Cacao		80	
Cásc+Resid Cacao		20	
Manteca de Cacao		47	
Cacao en Polvo		53	
OTROS CULTIVOS			
Fibra de Algodón		33	
GANADERÍA			
Coeficiente		Coeficiente	

	de natalidad	de matanzas	
	%	%	
Ganado vacuno	70	10	
Ovinos		40	
Caprinos		40	
Cerdos		68	
Gallinas		335	
PRODUCTOS PECUARIOS			
CARNE			
	Peso medio en vivo KG o GR/AN	Peso medio de la canal KG o GR/AN	Peso de la canal % peso en vivo
Ganado vacuno	290	154	53
Ovinos	30	15	50
Caprinos	30	15	50
Cerdos	45	33	74
Gallinas	1300	999	76
Caballos	250	125	50
DESPOJOS COMESTIBLES			
	Rendimiento por animal KG	Contenido de despojos en el peso vivo %	
Despojos Comest Vacunos	18	6.2	
Despojos Comestib Ovinos	3	10	
Despojos Comestib Cabra	3	10	
Despojos Comestibl Cerdo	2	4.4	
Despojos de Caballo	30	12	
GRASAS DE MATADERO			
	Rendimiento por animal KG	Contenido de grasas en el peso vivo %	
Grasas de Vacunos	5.6	1.9	
Grasas de Ovinos	0.5	1.7	
Grasas de Cabra	0.5	1.7	
Grasas de Cerdo	2.5	5.6	
CUEROS Y PIELES			
	Peso medio por pieza fresca KG o GR	Contenido de pieles en el peso vivo %	
Cueros Frescos Vacunos	23	8.1	
Pieles Frescas de Oveja	2.5	8.3	
Pieles Frescas de Cabra	2.5	8.3	
LECHE			
	Rendimiento por	Coefficientes	Desperdicios

	hembra lechera	de extracción	del suministro
	KG	%	%
Leche de Vaca,Ent,Fresca	998		
Mantequilla, Leche Vaca		7	
Leche Vaca,Ent. Polvo		12	
Queso (Leche Ent. Vaca)		11	
HUEVOS			
	Rendimiento por	Huevos incubados	Peso medio
	ponedora	% de la producción	de un huevo
	KG	%	GR
Huevos de Gallina	9.8	8.8	40
MIEL			
	Rendimiento en		
	miel por colmena		
	KG		
Miel	18		

JAMAICA**CROPS AND DERIVED PRODUCTS**

	Seeding rates	Extraction rates	Waste of supply
	KG/HA	%	%
CEREALS			
Flour of Wheat		80	2.2
Bran of Wheat		18	
Rice, Paddy	111		
Milled Paddy Rice		64	2
Bran of Rice		8	
Maize	17		5
Flour of Maize		81	2
Bran of Maize		12	
Oats, Rolled		45	
Bran of Oats		20	
ROOTS AND TUBERS			
Potatoes	1400		15
Sweet Potatoes			14
Cassava Dried		40	
Yams			8
Roots and Tubers Nes			5
PULSES			
Beans, Dry	70		5
Broad Beans, Dry	70		5
Peas, Dry	81		5
Cow Peas, Dry	62		5
Pigeon Peas	59		5
SUGAR CROPS			
Cane Sugar		9.2	
Sugar Refined		92	
Molasses		3.9	
Bagasse		25	
NUTS			
Preprd Nuts(Excl.Grnuts)		100	
OIL-BEARING CROPS			
Oil of Soya Beans		16	
Cake of Soya Beans		80	
Groundnuts Shelled		70	
Copra		15	
Oil of Coconuts		64	
Cake of Coconuts		35	
Oil of Linseed		35	
Cake of Linseed		63	
VEGETABLES AND MELONS			
Cabbages			10

Lettuce	10
Spinach	10
Tomatoes	10
Cauliflower	10
Pumpkins, Squash, Gourds	10
Cucumbers and Gherkins	10
Eggplants	10
Chillies+Peppers, Green	10
Onions+Shallots, Green	5
Onions, Dry	5
Garlic	5
String Beans	5
Carrots	10
Green Corn (Maize)	1
Vegetables Fresh Nes	10
Juice of Vegetables Nes	60
Vegetables Pr by Vinegar	100
Vegetables Prepared Nes	80
Watermelons	10
FRUITS AND BERRIES	
Bananas	3.8
Plantains	9
Oranges	10
Oranjuice Single-Strengt	32
Oranjuice Concentrated	9.5
Tang.Mand.Clement.Satsma	10
Lemonjuice Single-Streng	56
Grapefruit and Pomelo	10
Grapefruitjuice Sing-Str	36
Grapefruitjuice Concentr	10
Mangoes	10
Avocados	10
Pineapples	5
Pineapples, Canned	60
Pineapplejuice Sing-Stre	25
Papayas	10
Fruit Tropical Fresh Nes	10
STIMULANTS AND BEVERAGES	
Coffee Roasted	84
Coffee Extracts	33
Cocoa Paste	80
Cocoa Husks+Shell	20
Cocoa Butter	47
Cocoa Powder and Cake	53
Chocolate Products Nes	470
LIVESTOCK NUMBERS	
Birth rate	Take-off rate
%	%
Cattle	16

Sheep	27		
Goats	32		
Pigs	55		
Chickens	433		
LIVESTOCK PRODUCTS			
MEAT			
	Average live weight KG or GR/AN	Average carcass weight KG or GR/AN	Carcass weight as % of live weight %
Cattle	436	218	50
Sheep	37	17	46
Goats	26	11	46
Pigs	97	64	66
Chickens	1830	1455	79
Horses	300	150	50
EDIBLE OFFALS			
	Yield per animal KG	Offals content of live weight %	
Offals of Cattle, Edible	37	8.5	
Offals of Sheep, Edible	3.6	9.7	
Offals of Goats, Edible	2.3	8.8	
Offals of Pigs, Edible	10	10	
SLAUGHTER FATS			
	Yield per animal KG	Fats content of live weight %	
Fat of Cattle	5.8	1.3	
Fat of Sheep	0.5	1.3	
Fat of Goats	0.4	1.5	
Fat of Pigs	7	7.2	
HIDES AND SKINS			
	Average fresh weight per piece KG or GR	Hides content of live weight %	
Cattle Hides, Fresh	22	5	
Sheepskins, Fresh	2.5	6.7	
Goatskins, Fresh	2	7.7	
MILK			
	Yield per milking animal KG	Extraction rates %	Waste of supply %
Cow Milk, Whole, Fresh	1000		5
Whole Milk, Condensed		25	
Whole Milk, Evaporated		43	

EGGS			
	Yield per	Hatching eggs as	Average weight
	layer	% of production	of an egg
	KG	%	GR
Hen Eggs	6.2	9.6	54
HONEY			
	Honey yield		
	per beehive		
	KG		
Honey	14		

MARTINIQUE**CULTURES ET PRODUITS DÉRIVÉS**

	Taux d'ensemencement KG/HA	Coefficients d'extraction %	Déchets des disponibilités %
CÉRÉALES			
Farine de Blé		72	5
Son de Blé		20	
Riz usiné			3
Farine de Maïs		85	1
Son de Maïs		12	
RACINES ET TUBERCULES			
Pommes de Terre			10
Patates Douces			15
Manioc			10
Ignames			15
Tubercules+Racines Nda			10
LÉGUMINEUSES SÈCHES			
Légumineuses Sèches Nda			5
CULTURES SACCHARIFÈRES			
Sucre de Canne (Brut)		6.6	
Sucre Raffiné		92	5
Mélasses		3.4	
Bagasse		25	
CULTURES OLÉIFÈRES			
Arachides Non décortiq			5
Noix de Coco			10
LÉGUMES ET MELONS			
Choux			5
Laitue			5
Tomates			5
Courges et Autres Cucurb			4.4
Concombres et Cornichons			2
Aubergines			2
Oignons Secs			3
Haricots Verts à Ecosser			5
Carottes			5
Légumes Frais Nda			5
FRUITS ET BAIES			
Bananes			20
Plantains			10
Oranges			10
Citrons et Limes			10
Pommes			1
Poires			5
Raisins			5

Mangues	10
Avocats	10
Ananas	1
Ananas en Boîte	38
Jus d'Ananas	15
Ananas Concentré	6.7
STIMULANTS ET BOISSONS	
Café Torréfié	80
Fèves de Cacao	4.9

ANIMAUX D'ÉLEVAGE

	Coefficient de natalité	Coefficient d'abattages
	%	%
Bovins		36
Ovins		35
Caprins		29
Porcins		89
Poules		205
Lapins		387

PRODUITS DE L'ÉLEVAGE**VIANDE**

	Poids-vif moyen KG ou GR/AN	Poids moyen de la carcasse KG ou GR/AN	Poids de carcasse en % du poids-vif %
Bovins	410	205	49
Ovins	34	19	57
Caprins	21	12	57
Porcins	81	54	66
Poules	1330	1081	81
Lapins	3000	1442	48

ABATS COMESTIBLES

	Rendement par animal KG	Contenu d'abats dans le poids-vif %
Abats Comestibles, Bovins	28	6.9
Abats Comestibles Ovins	3	8.8
Abats Comestib de Chèvre	2	9.5
Abats Comestibl. de Porc	2	2.5

GRAISSES D'ABATTAGE

	Rendement par animal KG	Contenu de graisses dans le poids-vif %
Graisse de Bovins	6.1	1.5
Graisse d'Ovins	0.5	1.5
Graisse de Caprins	0.3	1.4
Graisse de Porc	4	4.9

CUIRS ET PEAUX

	Poids moyen par unité fraîche	Contenu de peaux dans le poids-vif
	KG ou GR	%
Peaux Fraîches de Bovins	21	5.1
Peaux Fraîches d'Ovins	2.5	7.4
Peaux Fraîches Caprins	2	9.5
Peaux de Lapin	300	10

LAIT

	Rendement par femelle laitière	Coefficients d'extraction	Déchets des disponibilités
	KG	%	%
Lait de Vache, Ent, Frai	762		3

OEUFs

	Rendement par pondeuse	Oeufs à couvrir % de la production	Poids moyen d'un oeuf
	KG	%	GR
Oeufs de Poule	18	3.7	50

MÉXICO**CULTIVOS Y PRODUCTOS DERIVADOS**

	Densidad de siembra KG/HA	Coefficientes de extracción %	Desperdicios del suministro %
CEREALES			
Trigo	105		6.1
Harina de Trigo		69	
Salvado de Trigo		24	
Arroz en Cáscara	59		5
Arroz Elaborado		70	
Salvado de Arroz		9	
Cebada	49		3.1
Malta de Cebada		82	
Maíz	50		10
Germen de Maíz		2	
Harina de Maíz		86	
Salvado de Maíz		9	
Aceite de Maíz		40	
Tortas Oleag de Maíz		52	
Gluten de Maíz		15	
Fecula de Maíz		80	
Avena	50		1
Salvado de Avena		30	
Sorgo	15		2.1
Alpiste	44		2
RAÍCES Y TUBÉRCULOS			
Patatas	799		10
Batatas (Camotes)			7
Yuca (Mandioca)			10
Tubérculos+Raíces Nep			5
LEGUMBRES SECAS			
Frijoles Secos	30		5.6
Habas Secas	30		5
Guisantes Secos	40		5
Garbanzos	35		5.4
Lentejas	29		5
CULTIVOS AZUCAREROS			
Caña de azúcar			2
Azúcar Caña (En Bruto)		10	
Azúcar No Centrifugada		7.3	
Azúcar Refinada		92	
Melazas		3.9	
Bagazo		34	
NUECES			
Nueces Sin Cáscara		40	

CULTIVOS OLEÍFEROS		
Soja	39	3
Aceite de Soja		16
Tortas de Soja		79
Maní Con Cáscara	39	11
Maní Sin Cáscara		70
Aceite de Maní		42
Tortas de Maní		56
Cocos Deshidratados		25
Copra		19
Aceite de Copra		62
Tortas de Copra		35
Almendras de Palma		30
Aceite de Palma		24
Aceite de Almendras Palm		50
Tortas de Almendras Palm		34
Aceite de Oliva		20
Aceitunas en Conserva		100
Ricino		6.7
Aceite de Ricino		63
Aceite de Girasol		39
Tortas de Girasol		59
Semillas de Colza	10	5
Aceite de Colza		36
Tortas de Colza		59
Orujo de Aceitunas		25
Aceite Orujo Aceitunas		6
Semilla de Cártamo	40	
Aceite de Cártamo		34
Tortas de Cártamo		60
Semilla de Sésamo	10	
Aceite de Sésamo		49
Tortas de Sésamo		44
Semilla de Algodón	35	53
Aceite de Algodón		14
Tortas de Algodón		45
Linaza	50	
Aceite de Linaza		30
Tortas de Linaza		60
HORTALIZAS Y MELONES		
Coles		5
Espárragos		5
Lechugas		10
Tomates		4.2
Pasta de Tomates		25
Coliflores		5
Calabazas, Todas Clases		5
Pepinos y Pepinillos		5
Berenjenas		3
Pimientos Frescos		5
Cebollas+Chalotes Fresc		5
Ajos		5

Frijol Verde		10
Guisantes Verdes		10
Habas Verdes		5
Zanahorias		5
Hortalizas Frescas Nep		5
Hortalizas Deshidratadas	15	
Hortalizas en Vinagre	100	
Hortalizas Conserv Otras	80	
Hortalizas Congeladas	80	
Hortalizas Conserv Temp	100	
Sandías		10
Cantalupos y Melones		10
FRUTAS Y BAYAS		
Bananos		12
Naranjas		10
Jugo de Naranjas	50	
Tang.Mand.Clement.Satsma		10
Limonos y Limas		10
Jugo Limon Noconcentrado	50	
Toronjas y Pomelos		10
Jugo de Toronja	50	
Manzanas		10
Jugo Manzana No Concentr	70	
Peras		10
Membrillos		10
Albaricoques		10
Cerezas		10
Melocotones y Nectarinas		10
Ciruelas		10
Fresas		5
Pasas	25	
Vino	70	
Higos		10
Mangos		10
Aguacates		10
Piñas		10
Piñas en Lata	29	
Jugo de Piña	25	
Dátiles		10
Papayas		10
Fruta Tropic Fresca Nep		10
Frutas Frescas Nep		10
ESTIMULANTES Y BEBIDAS		
Café Verde		3
Café Tostado	84	
Sucedáneos del Café	75	
Extractos de Café	34	
Cacao en Grano		3.5
Pasta de Cacao	80	
Cásc+Resid Cacao	20	
Manteca de Cacao	47	
Cacao en Polvo	53	

Chocolate y Otr Prep	470
OTROS CULTIVOS	
Fibra de Algodón	35
Borra de Algodón	8

GANADERÍA

	Coeficiente de natalidad	Coeficiente de matanzas
	%	%
Ganado vacuno	60	24
Ovinos		22
Caprinos		24
Cerdos		84
Gallinas		225
Pavos		99
Conejos		319

PRODUCTOS PECUARIOS**CARNE**

	Peso medio en vivo	Peso medio de la canal	Peso de la canal % peso en vivo
	KG o GR/AN	KG o GR/AN	%
Ganado vacuno	384	209	54
Ovinos	32	14	45
Caprinos	25	15	60
Cerdos	82	63	77
Gallinas	1903	1585	83
Patos		2500	
Pavos	4000	3300	82
Caballos	250	125	50
Conejos	1700	1000	58

DESPOJOS COMESTIBLES

	Rendimiento por animal	Contenido de despojos en el peso vivo
	KG	%
Despojos Comest Vacunos	32	8.4
Despojos Comestib Ovinos	2.5	7.8
Despojos Comestib Cabra	2.5	10
Despojos Comestibl Cerdo	6	7.2
Despojos de Caballo	27	10

GRASAS DE MATADERO

	Rendimiento por animal	Contenido de grasas en el peso vivo
	KG	%
Grasas de Vacunos	8.2	2.1
Grasas de Ovinos	0.5	1.6

Grasas de Cabra	0.5	2	
Grasas de Cerdo	4.5	5.4	
CUEROS Y PIELES			
	Peso medio por	Contenido de pieles	
	pieza fresca	en el peso vivo	
	KG o GR	%	
Cueros Frescos Vacunos	25	6.7	
Pieles Frescas de Oveja	2.5	7.8	
Pieles Frescas de Cabra	3	12	
Cueros Frescos d Caballo	18	7.2	
Pieles de Conejo	300	17	
LECHE			
	Rendimiento por	Coeficientes	Desperdicios
	hembra lechera	de extracción	del suministro
	KG	%	%
Leche de Vaca,Ent,Fresca	1170		5
Mantequilla, Leche Vaca		4.7	
Leche Entera, Condensada		25	
Leche Entera,Evaporada		32	
Leche Vaca,Ent. Polvo		12	
Queso (Leche Ent. Vaca)		10	
Leche de Cabra	192		
Queso de Cabra		16	
HUEVOS			
	Rendimiento por	Huevos incubados	Peso medio
	ponedora	% de la producción	de un huevo
	KG	%	GR
Huevos de Gallina	9.5	4.7	53
LANA			
	Rendimiento por	Rendimiento en	
	oveja esquilada	lana limpia	
	KG	%	
Lana Grasienta	0.7	50	
MIEL			
	Rendimiento en		
	miel por colmena		
	KG		
Miel	26		

MONTERRAT**CROPS AND DERIVED PRODUCTS**

	Seeding rates	Extraction rates	Waste of supply
	KG/HA	%	%

CEREALS

Maize	18		3
-------	----	--	---

Flour of Maize		90	
----------------	--	----	--

ROOTS AND TUBERS

Potatoes			3
----------	--	--	---

Sweet Potatoes			3
----------------	--	--	---

OIL-BEARING CROPS

Cottonseed		72	
------------	--	----	--

Oil of Cotton Seed		16	
--------------------	--	----	--

Cake of Cotton Seed		45	
---------------------	--	----	--

VEGETABLES AND MELONS

Tomatoes			5
----------	--	--	---

Cucumbers and Gherkins			10
------------------------	--	--	----

Chillies+Peppers, Green			5.2
-------------------------	--	--	-----

Carrots			10
---------	--	--	----

Vegetables Fresh Nes			5
----------------------	--	--	---

FRUITS AND BERRIES

Bananas			1
---------	--	--	---

Oranges			5.1
---------	--	--	-----

Oranjice Single-Strengt		75	
-------------------------	--	----	--

Lemons and Limes			5
------------------	--	--	---

Mangoes			5
---------	--	--	---

Fruit Fresh Nes			5
-----------------	--	--	---

OTHER CROPS

Cotton Lint		27	
-------------	--	----	--

LIVESTOCK NUMBERS

	Birth rate	Take-off rate
	%	%

Cattle		40
--------	--	----

Sheep		33
-------	--	----

Goats		29
-------	--	----

Pigs		100
------	--	-----

Chickens		109
----------	--	-----

LIVESTOCK PRODUCTS**MEAT**

	Average	Average	Carcass weight as
--	---------	---------	-------------------

	live weight	carcass weight	% of live weight
	KG or GR/AN	KG or GR/AN	%
Cattle	360	180	50
Sheep	30	14	46
Goats	26	12	46
Pigs	75	50	66
Chickens	1500	1200	80
EDIBLE OFFALS			
	Yield per	Offals content	
	animal	of live weight	
	KG	%	
Offals of Cattle, Edible	34	9.4	
Offals of Sheep, Edible	3.5	11	
Offals of Goats, Edible	3	11	
Offals of Pigs, Edible	2	2.7	
SLAUGHTER FATS			
	Yield per	Fats content	
	animal	of live weight	
	KG	%	
Fat of Cattle	4.5	1.3	
Fat of Sheep	0.5	1.7	
Fat of Goats	0.4	1.5	
Fat of Pigs	4	5.3	
HIDES AND SKINS			
	Average fresh	Hides content	
	weight per piece	of live weight	
	KG or GR	%	
Cattle Hides, Fresh	22	6.1	
Sheepskins, Fresh	3	10	
Goatskins, Fresh	2.5	9.6	
MILK			
	Yield per	Extraction rates	Waste of supply
	milking animal		
	KG	%	%
Cow Milk, Whole, Fresh	750		
EGGS			
	Yield per	Hatching eggs as	Average weight
	layer	% of production	of an egg
	KG	%	GR
Hen Eggs	4.3	1.6	45

NETHERLANDS ANTILLE**CROPS AND DERIVED PRODUCTS**

Seeding rates	Extraction rates	Waste of supply
KG/HA	%	%

CEREALS

Wheat		4.1
Flour of Wheat	72	5
Bran of Wheat	25	
Milled Paddy Rice	65	0.1
Bran of Rice	8	
Maize		6.3
Flour of Maize	80	
Bran of Maize	15	

ROOTS AND TUBERS

Potatoes		10
Roots and Tubers Nes		5

PULSES

Pulses Nes		5
------------	--	---

SUGAR CROPS

Sugar Refined	92	
---------------	----	--

OIL-BEARING CROPS

Coconuts		3
----------	--	---

VEGETABLES AND MELONS

Tomatoes		10
Onions, Dry		10
Vegetables Fresh Nes		10

FRUITS AND BERRIES

Bananas		10
Plantains		10
Oranges		15
Lemons and Limes		10
Grapefruit and Pomelo		10
Apples		10
Pears		10
Stone Fruit Nes, Fresh		10
Grapes		10
Fruit Tropical Fresh Nes		10
Fruit Fresh Nes		10

LIVESTOCK NUMBERS

Birth rate	Take-off rate
%	%

Cattle	12
--------	----

Sheep	35
Goats	27
Pigs	123
Chickens	152

LIVESTOCK PRODUCTS**MEAT**

	Average live weight KG or GR/AN	Average carcass weight KG or GR/AN	Carcass weight as % of live weight %
Cattle	300	150	50
Sheep	20	10	50
Goats	18	9	50
Pigs	90	60	66
Chickens	1300	1000	76

EDIBLE OFFALS

	Yield per animal KG	Offals content of live weight %
Offals of Cattle, Edible	20	6.7
Offals of Sheep, Edible	2	10
Offals of Goats, Edible	1.6	8.9
Offals of Pigs, Edible	2.5	2.8

SLAUGHTER FATS

	Yield per animal KG	Fats content of live weight %
Fat of Cattle	4	1.3
Fat of Sheep	0.5	2.5
Fat of Goats	0.2	1.1
Fat of Pigs	4.5	5

HIDES AND SKINS

	Average fresh weight per piece KG or GR	Hides content of live weight %
Cattle Hides, Fresh	22	7.3
Sheepskins, Fresh	2	10
Goatskins, Fresh	2	11

MILK

	Yield per milking animal KG	Extraction rates %	Waste of supply %
Cow Milk, Whole, Fresh	1246		2

EGGS

	Yield per layer	Hatching eggs as % of production	Average weight of an egg
--	--------------------	-------------------------------------	-----------------------------

	KG	%	GR
Hen Eggs	7.3	4.3	50

NICARAGUA

CULTIVOS Y PRODUCTOS DERIVADOS

	Densidad de siembra KG/HA	Coeficientes de extracción %	Desperdicios del suministro %
CEREALES			
Trigo			2
Harina de Trigo		75	
Salvado de Trigo		23	
Arroz en Cáscara	90		8
Arroz Elaborado		62	
Salvado de Arroz		8	
Maíz	19		8.1
Harina de Maíz		95	
Sorgo	14		10
Harina de Sorgo		95	
RAÍCES Y TUBÉRCULOS			
Patatas	500		12
Yuca (Mandioca)			10
LEGUMBRES SECAS			
Frijoles Secos	35		4
CULTIVOS AZUCAREROS			
Azúcar Caña (En Bruto)		9.8	
Azúcar No Centrifugada		7	
Azúcar Refinada		92	
Melazas		3.7	
Bagazo		25	
CULTIVOS OLEÍFEROS			
Soja	39		
Aceite de Soja		18	
Tortas de Soja		80	
Maní Con Cáscara	64		3
Maní Sin Cáscara		70	
Aceite de Maní		46	
Tortas de Maní		52	
Copra		20	
Aceite de Copra		64	
Tortas de Copra		32	
Almendras de Palma		4.4	
Aceite de Palma		14	
Aceite de Almendras Palm		45	
Tortas de Almendras Palm		50	
Aceite de Ricino		40	
Semilla de Sésamo	8		
Semilla de Algodón	25	53	
Aceite de Algodón		16	

Tortas de Algodón	48		
HORTALIZAS Y MELONES			
Coles		8	
Tomates		15	
Cebollas Secas		10	
Hortalizas Frescas Nep		10	
Sandías		4.9	
Cantalupos y Melones		4.9	
FRUTAS Y BAYAS			
Bananos		8	
Plátanos		14	
Naranjas		15	
Manzanas		5	
Peras		4.9	
Piñas		20	
Frutas Frescas Nep		15	
ESTIMULANTES Y BEBIDAS			
Café Verde		1.1	
Extractos de Café	33		
Pasta de Cacao	80		
Cásc+Resid Cacao	20		
Manteca de Cacao	47		
Cacao en Polvo	53		
OTROS CULTIVOS			
Fibra de Algodón	37		
Desperdicios de Algodón	5		
Borra de Algodón	10		
GANADERÍA			
	Coeficiente	Coeficiente	
	de natalidad	de matanzas	
	%	%	
Ganado vacuno		21	
Ovinos		36	
Caprinos		27	
Cerdos		36	
Gallinas		198	
PRODUCTOS PECUARIOS			
CARNE			
	Peso medio	Peso medio	Peso de la canal
	en vivo	de la canal	% peso en vivo
	KG o GR/AN	KG o GR/AN	%
Ganado vacuno	291	145	49
Ovinos	26	12	46
Caprinos	30	16	53
Cerdos	66	44	66
Gallinas	2035	1590	78
Caballos	200	100	50

DESPOJOS COMESTIBLES

	Rendimiento por animal	Contenido de despojos en el peso vivo
	KG	%
Despojos Comest Vacunos	21	7.4
Despojos Comestib Ovinos	3	11
Despojos Comestib Cabra	4	13
Despojos Comestibl Cerdo	2	3
Despojos de Caballo	22	11

GRASAS DE MATADERO

	Rendimiento por animal	Contenido de grasas en el peso vivo
	KG	%
Grasas de Vacunos	5.1	1.7
Grasas de Ovinos	0.5	1.9
Grasas de Cabra	0.5	1.7
Grasas de Cerdo	3	4.5

CUEROS Y PIELES

	Peso medio por pieza fresca KG o GR	Contenido de pieles en el peso vivo %
Cueros Frescos Vacunos	22	7.7
Pieles Frescas de Oveja	3	11
Pieles Frescas de Cabra	3	10
Cueros Frescos d Caballo	15	7.5

LECHE

	Rendimiento por hembra lechera KG	Coeficientes de extracción %	Desperdicios del suministro %
Leche de Vaca,Ent,Fresca	808		5
Mantequilla, Leche Vaca		4.4	
Leche Entera,Evaporada		49	
Leche Vaca,Ent. Polvo		12	
Queso (Leche Ent. Vaca)		12	

HUEVOS

	Rendimiento por ponedora KG	Huevos incubados % de la producción %	Peso medio de un huevo GR
Huevos de Gallina	9	4.5	57

PANAMÁ**CULTIVOS Y PRODUCTOS DERIVADOS**

	Densidad de siembra KG/HA	Coeficientes de extracción %	Desperdicios del suministro %
CEREALES			
Trigo			0.8
Harina de Trigo		73	1.2
Salvado de Trigo		23	
Arroz en Cáscara	160		3.8
Arroz Elaborado		65	
Salvado de Arroz		11	
Maíz	16		1.5
Harina de Maíz		70	
Salvado de Maíz		28	
Sorgo	14		
RAÍCES Y TUBÉRCULOS			
Patatas	1588		9.7
Yuca (Mandioca)			5
Harina de Yuca+Mandioca		25	
Tapioca de Yuca		25	
Yuca Seca		35	
Yautia Malanga	542		5
Ñame	1292		5
LEGUMBRES SECAS			
Frijoles Secos	28		8.9
Guandues			10
Legumbres Secas Nep	30		
CULTIVOS AZUCAREROS			
Caña de azúcar			2.8
Azúcar Caña (En Bruto)		10	
Azúcar No Centrifugada		6	5.3
Azúcar Refinada		92	
Melazas		4.3	
Bagazo		25	
CULTIVOS OLEÍFEROS			
Copra		30	
Aceite de Copra		55	
Tortas de Copra		35	
Semilla de Sésamo	10		5
Aceite de Sésamo		40	
Tortas de Sésamo		50	
HORTALIZAS Y MELONES			
Coles			27
Lechugas			29
Tomates	0.2		1.5

Pasta de Tomates	30		
Pepinos y Pepinillos		5	
Pimientos Frescos		6.2	
Cebollas Secas	3.7	12	
Zanahorias		12	
Hortalizas Frescas Nep		0	
Sandías	0.7	0.1	
Cantalupos y Melones	1.2	0.1	
FRUTAS Y BAYAS			
Bananos		11	
Plátanos	1500	16	
Naranjas	278	34	
Vino	67		
Mangos		10	
Aguacates		10	
Piñas		15	
Frutas Frescas Nep		10	
ESTIMULANTES Y BEBIDAS			
Café Tostado	85		
Pasta de Cacao	80		
Cásc+Resid Cacao	20		
Manteca de Cacao	47		
Cacao en Polvo	53		
GANADERÍA			
	Coeficiente de natalidad	Coeficiente de matanzas	
	%	%	
Ganado vacuno		25	
Cerdos		93	
Gallinas		368	
PRODUCTOS PECUARIOS			
CARNE			
	Peso medio en vivo	Peso medio de la canal	Peso de la canal % peso en vivo
	KG o GR/AN	KG o GR/AN	%
Ganado vacuno	360	187	52
Cerdos	78	66	85
Gallinas	1625	1268	78
DESPOJOS COMESTIBLES			
	Rendimiento por animal	Contenido de despojos en el peso vivo	
	KG	%	
Despojos Comest Vacunos	26	7.2	
Despojos Comestibl Cerdo	3.5	4.4	
GRASAS DE MATADERO			

	Rendimiento por animal	Contenido de grasas en el peso vivo	
	KG	%	
Grasas de Vacunos	11	3.1	
Grasas de Cerdo	5	6.4	
CUEROS Y PIELES			
	Peso medio por pieza fresca	Contenido de pieles en el peso vivo	
	KG o GR	%	
Cueros Frescos Vacunos	24	6.7	
LECHE			
	Rendimiento por hembra lechera	Coeficientes de extracción	Desperdicios del suministro
	KG	%	%
Leche de Vaca,Ent,Fresca	1240		
Mantequilla, Leche Vaca		4.8	
Leche Entera, Condensada		43	
Leche Entera,Evaporada		47	
Leche Vaca,Ent. Polvo		13	
Queso (Leche Ent. Vaca)		38	
HUEVOS			
	Rendimiento por ponedora	Huevos incubados % de la producción	Peso medio de un huevo
	KG	%	GR
Huevos de Gallina	6.3	19	49

PUERTO RICO**CROPS AND DERIVED PRODUCTS**

Seeding rates

Extraction rates

Waste of supply

KG/HA

%

%

CEREALS

Rice, Husked

80

SUGAR CROPS

Cane Sugar

8

Sugar Refined

94

OIL-BEARING CROPS

Copra

20

Oil of Coconuts

64

VEGETABLES AND MELONS

Cabbages

10

Tomatoes

10

Pumpkins, Squash, Gourds

10

Chillies+Peppers, Green

10

FRUITS AND BERRIES

Bananas

10

Plantains

10

Oranges

5

Lemons and Limes

5

Grapefruit and Pomelo

5

Mangoes

5

Avocados

5

Pineapples

5

Fruit Fresh Nes

10

STIMULANTS AND BEVERAGES

Coffee Roasted

80

LIVESTOCK NUMBERS

Birth rate

Take-off rate

%

%

Cattle

19

Sheep

28

Goats

120

Pigs

173

Chickens

364

LIVESTOCK PRODUCTS**MEAT**

Average

Average

Carcass weight as

	live weight	carcass weight	% of live weight
	KG or GR/AN	KG or GR/AN	%
Cattle	439	220	50
Sheep	25	12	48
Goats	28	11	39
Pigs	87	47	54
Chickens	1600	1307	81
EDIBLE OFFALS			
	Yield per	Offals content	
	animal	of live weight	
	KG	%	
Offals of Cattle, Edible	32	7.3	
Offals of Sheep, Edible	3.5	14	
Offals of Goats, Edible	3	10	
Offals of Pigs, Edible	2	2.3	
SLAUGHTER FATS			
	Yield per	Fats content	
	animal	of live weight	
	KG	%	
Fat of Cattle	5.1	1.2	
Fat of Sheep	0.5	2	
Fat of Goats	0.4	1.4	
Fat of Pigs	4.5	5.2	
HIDES AND SKINS			
	Average fresh	Hides content	
	weight per piece	of live weight	
	KG or GR	%	
Cattle Hides, Fresh	22	5	
Sheepskins, Fresh	3.5	14	
Goatskins, Fresh	3.5	12	
MILK			
	Yield per	Extraction rates	Waste of supply
	milking animal		
	KG	%	%
Cow Milk, Whole, Fresh	4136		
EGGS			
	Yield per	Hatching eggs as	Average weight
	layer	% of production	of an egg
	KG	%	GR
Hen Eggs	11	0.8	58
HONEY			
	Honey yield		
	per beehive		
	KG		
Honey	11		

ST. KITTS AND NEVIS**CROPS AND DERIVED PRODUCTS**

	Seeding rates KG/HA	Extraction rates %	Waste of supply %
CEREALS			
Flour of Wheat			5.1
Milled Paddy Rice			5.2
Flour of Maize			5
ROOTS AND TUBERS			
Potatoes			5
Sweet Potatoes			10
Yams			10
Roots and Tubers Nes			10
PULSES			
Pulses Nes	40		3
SUGAR CROPS			
Cane Sugar		10	
Sugar Refined		92	
Molasses		3.5	
OIL-BEARING CROPS			
Groundnuts in Shell	40		
Groundnuts Shelled		70	
Oil of Groundnuts		45	
Cake of Groundnuts		55	
Copra		20	
Oil of Coconuts		63	
Cake of Coconuts		35	
Cottonseed		65	
Oil of Cotton Seed		16	
Cake of Cotton Seed		45	
VEGETABLES AND MELONS			
Vegetables Fresh Nes			10
FRUITS AND BERRIES			
Fruit Tropical Fresh Nes			10
OTHER CROPS			
Cotton Lint		34	
LIVESTOCK NUMBERS			
	Birth rate %	Take-off rate %	
Cattle		16	
Sheep		31	
Goats		32	

Pigs	108		
Chickens	176		
LIVESTOCK PRODUCTS			
MEAT			
	Average live weight	Average carcass weight	Carcass weight as % of live weight
	KG or GR/AN	KG or GR/AN	%
Cattle	360	181	50
Sheep	35	16	45
Goats	30	14	46
Pigs	90	60	66
Chickens	1500	1200	80
EDIBLE OFFALS			
	Yield per animal	Offals content of live weight	
	KG	%	
Offals of Cattle, Edible	34	9.4	
Offals of Sheep, Edible	3.5	10	
Offals of Goats, Edible	3	10	
Offals of Pigs, Edible	2.5	2.8	
SLAUGHTER FATS			
	Yield per animal	Fats content of live weight	
	KG	%	
Fat of Cattle	4.5	1.3	
Fat of Sheep	0.5	1.4	
Fat of Goats	0.4	1.3	
Fat of Pigs	4	4.4	
HIDES AND SKINS			
	Average fresh weight per piece	Hides content of live weight	
	KG or GR	%	
Cattle Hides, Fresh	22	6.1	
Sheepskins, Fresh	3	8.6	
Goatskins, Fresh	2.5	8.3	
EGGS			
	Yield per layer	Hatching eggs as % of production	Average weight of an egg
	KG	%	GR
Hen Eggs	6.9	2.5	45

SAINT LUCIA**CROPS AND DERIVED PRODUCTS**

	Seeding rates	Extraction rates	Waste of supply
	KG/HA	%	%
CEREALS			
Flour of Wheat			5.2
Milled Paddy Rice			5.7
Maize			5
Germ of Maize		10	
Flour of Maize		80	5
Bran of Maize		6	
Oil of Maize		46	
Cake of Maize		46	
ROOTS AND TUBERS			
Potatoes			5
Sweet Potatoes			10
Cassava			10
Yautia (Cocoyam)			10
Taro (Coco Yam)			10
Yams			5
Roots and Tubers Nes			10
PULSES			
Pulses Nes	60		5
SUGAR CROPS			
Sugar Refined		92	
OIL-BEARING CROPS			
Coconuts			6.9
Copra		17	
Oil of Coconuts		64	
Cake of Coconuts		27	
VEGETABLES AND MELONS			
Vegetables Fresh Nes			5
FRUITS AND BERRIES			
Bananas			7
Plantains			10
Oranges			5
Lemons and Limes			5
Grapefruit and Pomelo			5
Apples			2
Grapes			5
Mangoes			30
Avocados			10
Fruit Tropical Fresh Nes			19
Fruit Fresh Nes			5
STIMULANTS AND BEVERAGES			

Cocoa Beans

2.1

LIVESTOCK NUMBERS

Birth rate

Take-off rate

%

%

Cattle

24

Sheep

35

Goats

37

Pigs

84

Chickens

195

LIVESTOCK PRODUCTS**MEAT**

Average

Average

Carcass weight as

live weight

carcass weight

% of live weight

KG or GR/AN

KG or GR/AN

%

Cattle

365

182

49

Sheep

42

20

47

Goats

30

14

46

Pigs

85

57

67

Chickens

1500

1200

80

EDIBLE OFFALS

Yield per

Offals content

animal

of live weight

KG

%

Offals of Cattle, Edible

24

6.6

Offals of Sheep, Edible

4

9.5

Offals of Goats, Edible

3

10

Offals of Pigs, Edible

4

4.7

SLAUGHTER FATS

Yield per

Fats content

animal

of live weight

KG

%

Fat of Cattle

5

1.4

Fat of Sheep

0.5

1.2

Fat of Goats

0.3

1

Fat of Pigs

4

4.7

HIDES AND SKINS

Average fresh

Hides content

weight per piece

of live weight

KG or GR

%

Cattle Hides, Fresh

22

6

Sheepskins, Fresh

3.5

8.3

Goatskins, Fresh

2.5

8.3

MILK

	Yield per	Extraction rates	Waste of supply
	milking animal		
	KG	%	%
Cow Milk, Whole, Fresh	1470		2
EGGS			
	Yield per	Hatching eggs as	Average weight
	layer	% of production	of an egg
	KG	%	GR
Hen Eggs	6.7	8.1	49

SAINT VINCENT/GRENADINES**CROPS AND DERIVED PRODUCTS**

	Seeding rates	Extraction rates	Waste of supply
	KG/HA	%	%
CEREALS			
Wheat			3.1
Flour of Wheat		72	
Bran of Wheat		26	
Maize	20		10
Flour of Maize		92	
Bran of Maize		6	
ROOTS AND TUBERS			
Cassava			5
Flour of Cassava		25	
Cassava Tapioca		20	
Yams			10
Roots and Tubers Nes			5
PULSES			
Pulses Nes	80		3
SUGAR CROPS			
Cane Sugar		8.1	
Sugar Refined		92	
Molasses		5.6	
Bagasse		25	
OIL-BEARING CROPS			
Groundnuts in Shell	50		3
Groundnuts Shelled		70	
Oil of Groundnuts		45	
Cake of Groundnuts		53	
Copra		15	
Oil of Coconuts		63	
Cake of Coconuts		35	
Oil of Cotton Seed		16	
Cake of Cotton Seed		45	
VEGETABLES AND MELONS			
Pumpkins, Squash, Gourds			5
Chillies+Peppers, Green			10
Carrots			5
Vegetables Fresh Nes			10
FRUITS AND BERRIES			
Plantains			5
Oranjuice Single-Strengt		50	
Lemons and Limes			10
Lemonjuice Single-Streng		50	
Grapefruit and Pomelo			5

Pears	10		
Mangoes	10		
STIMULANTS AND BEVERAGES			
Coffee, Green	5		
OTHER CROPS			
Cotton Lint	33		
Cotton Waste	1.5		
Cotton Linter	8		
LIVESTOCK NUMBERS			
	Birth rate	Take-off rate	
	%	%	
Cattle	20		
Sheep	32		
Goats	32		
Pigs	101		
Chickens	139		
LIVESTOCK PRODUCTS			
MEAT			
	Average	Average	Carcass weight as
	live weight	carcass weight	% of live weight
	KG or GR/AN	KG or GR/AN	%
Cattle	365	181	49
Sheep	30	13	43
Goats	28	12	42
Pigs	95	60	63
Chickens	1696	1000	58
EDIBLE OFFALS			
	Yield per	Offals content	
	animal	of live weight	
	KG	%	
Offals of Cattle, Edible	22	6	
Offals of Sheep, Edible	3	10	
Offals of Goats, Edible	2.5	8.9	
Offals of Pigs, Edible	2	2.1	
SLAUGHTER FATS			
	Yield per	Fats content	
	animal	of live weight	
	KG	%	
Fat of Cattle	4.5	1.2	
Fat of Sheep	0.5	1.7	
Fat of Goats	0.4	1.4	
Fat of Pigs	4	4.2	
HIDES AND SKINS			
	Average fresh	Hides content	

	weight per piece	of live weight	
	KG or GR	%	
Cattle Hides, Fresh	21	5.8	
Sheepskins, Fresh	2.5	8.3	
Goatskins, Fresh	2	7.1	
MILK			
	Yield per	Extraction rates	Waste of supply
	milking animal		
	KG	%	%
Cow Milk, Whole, Fresh	1362		5
EGGS			
	Yield per	Hatching eggs as	Average weight
	layer	% of production	of an egg
	KG	%	GR
Hen Eggs	9.1	3.2	45

TRINIDAD AND TOBAGO**CROPS AND DERIVED PRODUCTS**

	Seeding rates	Extraction rates	Waste of supply
	KG/HA	%	%
CEREALS			
Wheat			3.1
Flour of Wheat		75	2
Bran of Wheat		25	
Rice, Paddy	80		2
Milled Paddy Rice		66	3.2
Bran of Rice		10	
Maize	30		5
Flour of Maize		90	
Bran of Maize		8	
ROOTS AND TUBERS			
Potatoes			10
Sweet Potatoes			10
Cassava			10
Yautia (Cocoyam)			10
Taro (Coco Yam)			10
Yams			10
Roots and Tubers Nes			10
PULSES			
Beans, Dry			2
Peas, Dry			2
Chick-Peas			2
Cow Peas, Dry	6		2
Pigeon Peas	30		2
Pulses Nes	40		5
SUGAR CROPS			
Cane Sugar		8.4	
Sugar Refined		92	
Molasses		4.5	
Bagasse		25	
NUTS			
Preprd Nuts(Excl.Grnuts)		100	
OIL-BEARING CROPS			
Soybeans			2
Oil of Soya Beans		18	
Cake of Soya Beans		70	
Groundnuts in Shell			1
Groundnuts Shelled			1
Oil of Groundnuts		40	
Cake of Groundnuts		55	
Prepared Groundnuts		100	

Peanut Butter	95	
Coconuts		0.5
Copra	12	
Oil of Coconuts	63	
Cake of Coconuts	32	
VEGETABLES AND MELONS		
Cabbages		10
Lettuce		10
Tomatoes		10
Tomatojuice Single-Stren	75	
Cauliflower		10
Pumpkins, Squash, Gourds		10
Cucumbers and Gherkins		10
Eggplants		10
Chillies+Peppers, Green		10
Carrots		10
Vegetables Fresh Nes		10
Vegetables Prepared Nes	80	
FRUITS AND BERRIES		
Bananas		10
Plantains		10
Oranges		3
Oranjuice Single-Strengt	38	
Lemons and Limes		3
Grapefruit and Pomelo		3
Grapefruitjuice Sing-Str	36	
Citrus Fruit Nes		3
Apples		5
Grapes		5
Mangoes		5
Avocados		5
Pineapples		5
Mango Juice	12	
Mango Pulp	70	
STIMULANTS AND BEVERAGES		
Coffee Roasted	80	
Coffee Extracts	33	
Cocoa Paste	80	
Cocoa Husks+Shell	20	
Cocoa Butter	47	
Cocoa Powder and Cake	53	
Chocolate Products Nes	470	
LIVESTOCK NUMBERS		
	Birth rate	Take-off rate
	%	%
Cattle	16	
Sheep	37	
Goats	42	
Pigs	88	

Chickens	167		
LIVESTOCK PRODUCTS			
MEAT			
	Average	Average	Carcass weight as
	live weight	carcass weight	% of live weight
	KG or GR/AN	KG or GR/AN	%
Cattle	344	172	50
Sheep	38	20	52
Goats	30	15	50
Pigs	76	53	69
Chickens	1965	1549	78
EDIBLE OFFALS			
	Yield per	Offals content	
	animal	of live weight	
	KG	%	
Offals of Cattle, Edible	28	8.2	
Offals of Sheep, Edible	4	10	
Offals of Goats, Edible	3	10	
Offals of Pigs, Edible	3	3.9	
SLAUGHTER FATS			
	Yield per	Fats content	
	animal	of live weight	
	KG	%	
Fat of Cattle	4.7	1.4	
Fat of Sheep	0.8	2.1	
Fat of Goats	0.4	1.3	
Fat of Pigs	7	9.2	
HIDES AND SKINS			
	Average fresh	Hides content	
	weight per piece	of live weight	
	KG or GR	%	
Cattle Hides, Fresh	25	7.3	
Sheepskins, Fresh	3	7.9	
Goatskins, Fresh	2.5	8.3	
MILK			
	Yield per	Extraction rates	Waste of supply
	milking animal		
	KG	%	%
Cow Milk, Whole, Fresh	1522		5
Whole Milk, Condensed		25	
EGGS			
	Yield per	Hatching eggs as	Average weight
	layer	% of production	of an egg
	KG	%	GR
Hen Eggs	3.7	16	55

HONEY	
Honey yield	
per beehive	
KG	
Honey	19

UNITED STATES OF AMERICA

CROPS AND DERIVED PRODUCTS

	Seeding rates	Extraction rates	Waste of supply
	KG/HA	%	%
CEREALS			
Wheat	92		
Flour of Wheat		74	
Bran of Wheat		24	
Bulgur, Wholemeal		95	
Rice, Paddy	138		9.3
Rice, Husked		80	
Milled Paddy Rice		72	
Bran of Rice		8.4	
Barley	88		
Pot Barley		70	
Barley, Pearled		62	
Bran of Barley		23	
Barley Flour and Grits		54	
Malt of Barley		70	
Maize	18		
Germ of Maize		7.5	
Flour of Maize		59	
Bran of Maize		10	
Oil of Maize		52	
Cake of Maize		48	
Maize Gluten		6	
Starch of Maize		62	
Rye	111		
Flour of Rye		74	
Bran of Rye		24	
Oats	93		
Oats, Rolled		58	
Bran of Oats		36	
Millet			5
Sorghum	8		
Buckwheat	75		
Flour of Buckwheat		60	
Bran of Buckwheat		20	
ROOTS AND TUBERS			
Potatoes	2375		3
Flour of Potatoes		15	
Potatoes, frozen		50	
Potato Offals		35	
Sweet Potatoes	1197		3
Taro (Coco Yam)			10

PULSES			
Beans, Dry	50		0
Peas, Dry	150		
SUGAR CROPS			
Sugar Cane			
Cane Sugar		11	
Beet Sugar		14	
Sugar Refined		93	0.5
Molasses		4.1	
Beet Pulp,Dry		7	
Bagasse		25	
NUTS			
Brazil Nuts			52
Chestnuts			20
Almonds			3
Walnuts			0.5
Pistachios			0.5
Almonds Shelled		60	
Walnuts Shelled		40	
Hazelnuts Shelled		40	
Preprd Nuts(Excl.Grnuts)		100	
OIL-BEARING CROPS			
Soybeans	77		5
Oil of Soya Beans		19	
Cake of Soya Beans		80	
Groundnuts in Shell	216		
Groundnuts Shelled		75	
Oil of Groundnuts		43	
Cake of Groundnuts		57	
Prepared Groundnuts		100	
Peanut Butter		95	
Coconuts			5
Coconuts, Dessicated			3
Cake of Coconuts		34	
Olives			10
Oil of Olive		15	
Sunflower Seed	9		
Oil of Sunflower Seed		41	
Cake of Sunflower Seed		50	
Rapeseed	7		1.4
Oil of Rapeseed		38	
Cake of Rapeseed		60	
Olive Residues		25	
Oil of Olive Residues		25	
Safflower Seed	56		
Oil of Safflower		38	
Cake of Safflower		60	
Sesame Seed			5
Mustard Seed	9		5
Cottonseed	28	62	3
Oil of Cotton Seed		16	
Cake of Cotton Seed		44	

Linseed	50	
Oil of Linseed		36
Cake of Linseed		64
VEGETABLES AND MELONS		
Cabbages		8
Artichokes		5
Asparagus		5
Lettuce		7
Spinach		5
Tomatoes		10
Tomatojuice Single-Stren	65	
Tomato Paste	18	
Cauliflower		5
Pumpkins, Squash, Gourds		5
Cucumbers and Gherkins		5
Eggplants		5
Chillies+Peppers, Green		8
Onions, Dry		5
Garlic		5
Beans, Green		5
Peas, Green		5
String Beans		5
Carrots		3
Green Corn (Maize)		5
Sweet Corn Frozen	27	
Sweet Corn Prep. or Pres	40	
Mushrooms		5
Vegetables Fresh Nes		5
Juice of Vegetables Nes	60	
Vegetables Dehydrated	15	
Vegetables Pr by Vinegar	80	
Vegetables Prepared Nes	80	
Vegetables Frozen	80	
Veg.Prep or Pres.Frozen	90	
Watermelons		10
Cantaloupes+Oth Melons		5
FRUITS AND BERRIES		
Bananas		5
Oranges		2
Oranjuice Single-Strengt	54	
Oranjuice Concentrated	21	
Tang.Mand.Clement.Satsma		5
Tangerine Juice	13	
Lemons and Limes		5
Lemonjuice Single-Streng	33	
Grapefruit and Pomelo		5
Grapefruitjuice Sing-Str	48	
Grapefruitjuice Concentr	12	
Apples		5
Ferm. Beverages Exc Wine	50	
Applejuice Single Streng	72	
Applejuice Concentrated	22	

Pears		5
Apricots		5
Dry Apricots	15	
Sour Cherries		5
Cherries		5
Peaches and Nectarines		5
Plums		5
Plums, Dried (Prunes)	32	5
Strawberries		5
Raspberries		5
Currants		5
Blueberries		5
Cranberries		5
Berries Nes		5
Grapes		3
Raisins	23	5
Grape Juice	75	
Must of Grapes	90	
Wine	66	0.4
Figs		2
Figs, Dried	33	
Mangoes		5
Avocados		5
Pineapples		5
Pineapples, Canned	50	
Dates		5
Pineapplejuice Concentr.	15	
Papayas		5
Fruit Fresh Nes		5
STIMULANTS AND BEVERAGES		
Coffee Roasted	80	
Coffee Extracts	40	
Cocoa Paste	80	
Cocoa Husks+Shell	20	
Cocoa Butter	47	
Cocoa Powder and Cake	53	
OTHER CROPS		
Cotton Lint	38	
Cotton Linter	6.8	
LIVESTOCK NUMBERS		
	Birth rate	Take-off rate
	%	%
Cattle	90	83
Sheep	105	56
Pigs	1352	159
Chickens		466
Turkeys		315
LIVESTOCK PRODUCTS		

MEAT			
	Average live weight KG or GR/AN	Average carcass weight KG or GR/AN	Carcass weight as % of live weight %
Cattle	539	308	57
Sheep	59	28	47
Pigs	117	83	71
Chickens	2072	1516	73
Ducks		2162	
Turkeys	10296	8027	77
Horses	500	250	50
EDIBLE OFFALS			
	Yield per animal KG	Offals content of live weight %	
Offals of Cattle, Edible	21	4	
Offals of Sheep, Edible	1.5	2.5	
Offals of Pigs, Edible	5.5	4.7	
Offals of Horse	27	5.4	
SLAUGHTER FATS			
	Yield per animal KG	Fats content of live weight %	
Fat of Cattle	18	3.4	
Fat of Sheep	0.7	1.2	
Fat of Pigs	22	19	
HIDES AND SKINS			
	Average fresh weight per piece KG or GR	Hides content of live weight %	
Cattle Hides, Fresh	27	5.2	
Sheepskins, Fresh	3	5	
Horse Hides, Fresh	30	6	
MILK			
	Yield per milking animal KG	Extraction rates %	Waste of supply %
Cow Milk, Whole, Fresh	7284		1.3
Cream, Fresh		9	
Butter of Cow Milk		5.1	
Ghee (From Cow Milk)		5	
Whole Milk, Condensed		25	
Whole Milk, Evaporated		44	
Dry Whole Cow Milk		13	
Cheese (Whole Cow Milk)		13	

EGGS			
	Yield per	Hatching eggs as	Average weight
	layer	% of production	of an egg
	KG	%	GR
Hen Eggs	15	13	59
WOOL			
	Yield per	Clean yield of	
	sheep shorn	greasy wool	
	KG	%	
Wool, Greasy	3.2	51	
HONEY			
	Honey yield		
	per beehive		
	KG		
Honey	35		

US VIRGIN ISLANDS

LIVESTOCK NUMBERS

	Birth rate	Take-off rate
	%	%
Cattle		29
Sheep		29
Goats		45
Pigs		57
Chickens		157

LIVESTOCK PRODUCTS

MEAT

	Average live weight KG or GR/AN	Average carcass weight KG or GR/AN	Carcass weight as % of live weight %
Cattle	410	213	52
Sheep	30	14	46
Goats	23	11	47
Pigs	90	70	77
Chickens	1700	1300	76

EDIBLE OFFALS

	Yield per animal KG	Offals content of live weight %
Offals of Cattle, Edible	34	8.3
Offals of Sheep, Edible	3.5	11
Offals of Goats, Edible	3	13
Offals of Pigs, Edible	2.5	2.8

SLAUGHTER FATS

	Yield per animal KG	Fats content of live weight %
Fat of Cattle	5	1.2
Fat of Sheep	0.5	1.7
Fat of Goats	0.3	1.3
Fat of Pigs	4	4.4

HIDES AND SKINS

	Average fresh weight per piece KG or GR	Hides content of live weight %
Cattle Hides, Fresh	22	5.4

Sheepskins, Fresh	3	10	
Goatskins, Fresh	2.5	10	
MILK			
	Yield per	Extraction rates	Waste of supply
	milking animal		
	KG	%	%
Cow Milk, Whole, Fresh	2712		
EGGS			
	Yield per	Hatching eggs as	Average weight
	layer	% of production	of an egg
	KG	%	GR
Hen Eggs			53

ARGENTINA**CULTIVOS Y PRODUCTOS DERIVADOS**

	Densidad de siembra KG/HA	Coeficientes de extracción %	Desperdicios del suministro %
CEREALES			
Trigo	120		1.6
Harina de Trigo		71	5
Salvado de Trigo		24	
Fecula de Trigo		85	
Gluten de Trigo		10	
Arroz en Cáscara	199		2.1
Arroz Descascarado		85	
Arroz Elaborado		65	5
Salvado de Arroz		8.4	
Cebada	100		2.3
Malta de Cebada		75	
Maíz	23		2
Germen de Maíz		5	
Harina de Maíz		85	5
Salvado de Maíz		8	
Aceite de Maíz		46	
Tortas Oleag de Maíz		50	
Gluten de Maíz		12	
Fecula de Maíz		85	
Centeno	70		2.1
Harina de Centeno		63	2
Salvado de Centeno		35	
Avena	71		4
Avena Molida		55	
Salvado de Avena		20	
Mijo	15		4.7
Sorgo	15		2
Harina de Sorgo		85	
Salvado de Sorgo		10	
Alpiste	30		2.8
Cereales Nep	11		2
RAÍCES Y TUBÉRCULOS			
Patatas	899		10
Batatas (Camotes)			8
Yuca (Mandioca)			6.5
Harina de Yuca+Mandioca		25	
LEGUMBRES SECAS			
Frijoles Secos	89		1.6
Habas Secas	140		1.5
Guisantes Secos	90		1.5

Garbanzos	50	1.5
Lentejas	60	1.5
Altramuces		1.5
CULTIVOS AZUCAREROS		
Caña de azúcar		0.5
Azúcar Caña (En Bruto)	10	
Azúcar Refinada	92	
Melazas	4.5	
Bagazo	35	
NUECES		
Almendras		1.5
Nueces		1.5
CULTIVOS OLEÍFEROS		
Soja	54	1
Aceite de Soja	17	
Tortas de Soja	80	
Maní Con Cáscara	80	2.4
Maní Sin Cáscara	70	
Aceite de Maní	38	
Tortas de Maní	55	
Aceite de Oliva	24	
Aceitunas en Conserva	100	
Ricino		8
Aceite de Ricino	45	
Semilla de Girasol	7	0
Aceite de Girasol	40	
Tortas de Girasol	42	
Semillas de Colza	5	
Aceite de Colza	23	
Tortas de Colza	48	
Orujo de Aceitunas	25	
Aceite Orujo Aceitunas	6	
Aceite de Tung	16	
Semilla de Cártamo	45	2
Aceite de Cártamo	34	
Tortas de Cártamo	62	
Semilla de Algodón	55	55
Aceite de Algodón	16	
Tortas de Algodón	45	
Linaza	60	8.8
Aceite de Linaza	31	
Tortas de Linaza	66	
HORTALIZAS Y MELONES		
Alcachofas		10
Espárragos		10
Tomates		10
Pasta de Tomates	30	
Tomates Pelados	80	
Calabazas, Todas Clases		10
Pimientos Frescos		10
Cebollas Secas		3
Ajos		5

Frijol Verde		10
Guisantes Verdes		10
Frijol Verde S Desgranar		10
Zanahorias		10
Hortalizas Frescas Nep		20
Hortalizas Deshidratadas	15	
Hortalizas en Vinagre	100	
Hortalizas Conserv Otras	80	
Hortalizas Congeladas	80	
Hortalizas Conserv Temp	100	
Sandías		7
Cantalupos y Melones		7
FRUTAS Y BAYAS		
Bananos		7
Naranjas		7
Jugo de Naranjas	50	
Jugo de Naranjas Concent	8	
Tang.Mand.Clement.Satsma		7
Jugo de Tangerinas	8	
Limonos y Limas		7
Jugo de Limones Concentr	8	
Toronjas y Pomelos		7
Jugo de Toronja Concentr	8	
Manzanas		7
Bebidas Ferm. Exc Vino	40	
Jugo Manzana No Concentr	70	
Jugo de Manzanas Concent	22	
Peras		7
Membrillos		7
Albaricoques		7
Albaricoques Secos	30	
Cerezas		7
Melocotones y Nectarinas		7
Ciruelas		7
Ciruelas Secas	33	
Fresas		7
Pasas	27	
Jugo de Uvas	75	
Mosto de Uvas	90	
Vino	78	4
Higos		10
Higos Secos	35	
Mangos		7
Aguacates		7
Piñas		7
Piñas en Lata	60	
Jugo de Piña	25	
Papayas		10
ESTIMULANTES Y BEBIDAS		
Pasta de Cacao	80	
Cásc+Resid Cacao	20	
Manteca de Cacao	47	

Cacao en Polvo	53
Chocolate y Otr Prep	470
OTROS CULTIVOS	
Fibra de Algodón	34
Desperdicios de Algodón	4
Borra de Algodón	4

GANADERÍA

	Coeficiente de natalidad %	Coeficiente de matanzas %
Ganado vacuno		24
Ovinos		18
Caprinos		30
Cerdos		63
Gallinas		511
Pavos		228
Conejos		602

PRODUCTOS PECUARIOS**CARNE**

	Peso medio en vivo KG o GR/AN	Peso medio de la canal KG o GR/AN	Peso de la canal % peso en vivo %
Ganado vacuno	393	187	47
Ovinos	34	17	49
Caprinos	13	6.6	50
Cerdos	112	90	79
Gallinas	2472	1944	78
Patos		2600	
Gansos		3000	
Pavos	6000	5100	85
Caballos	434	217	49
Conejos	1800	1100	61

DESPOJOS COMESTIBLES

	Rendimiento por animal KG	Contenido de despojos en el peso vivo %
Despojos Comest Vacunos	31	8
Despojos Comestib Ovinos	2.3	6.7
Despojos Comestib Cabra	0.9	6.9
Despojos Comestibl Cerdo	8	7.1
Despojos de Caballo	27	6.2

GRASAS DE MATADERO

	Rendimiento por animal	Contenido de grasas en el peso vivo
--	---------------------------	---

	KG	%	
Grasas de Vacunos	14	3.7	
Grasas de Ovinos	1.1	3.2	
Grasas de Cabra	0.5	3.8	
Grasas de Cerdo	16	14	
CUEROS Y PIELES			
	Peso medio por pieza fresca KG o GR	Contenido de pieles en el peso vivo %	
Cueros Frescos Vacunos	30	7.6	
Pieles Frescas de Oveja	5.2	15	
Pieles Frescas de Cabra	2.5	19	
Cueros Frescos d Caballo	30	6.9	
Pieles de Conejo	300	16	
LECHE			
	Rendimiento por hembra lechera KG	Coeficientes de extracción %	Desperdicios del suministro %
Leche de Vaca,Ent,Fresca	3541		
Mantequilla, Leche Vaca		6.1	
Leche Entera, Condensada		25	
Leche Entera,Evaporada		38	
Leche Vaca,Ent. Polvo		11	
Queso (Leche Ent. Vaca)		10	
HUEVOS			
	Rendimiento por ponedora KG	Huevos incubados % de la producción %	Peso medio de un huevo GR
Huevos de Gallina	12	7.4	55
LANA			
	Rendimiento por oveja esquilada KG	Rendimiento en lana limpia %	
Lana Grasienda	4	55	
MIEL			
	Rendimiento en miel por colmena KG		
Miel	37		

BOLIVIA**CULTIVOS Y PRODUCTOS DERIVADOS**

	Densidad de siembra KG/HA	Coeficientes de extracción %	Desperdicios del suministro %
CEREALES			
Trigo	90		2
Harina de Trigo		71	2
Salvado de Trigo		28	
Arroz en Cáscara	45		5
Arroz Elaborado		71	2
Salvado de Arroz		8.1	
Cebada	90		3
Malta de Cebada		79	
Maíz	30		2
Harina de Maíz		95	2
Salvado de Maíz		5	
Centeno	90		2
Harina de Centeno		79	
Salvado de Centeno		18	
Avena	79		2
Avena Molida		79	
Salvado de Avena		18	
Sorgo	12		5
Quinoa	10		9
RAÍCES Y TUBÉRCULOS			
Patatas	1380		8
Harina de Patatas		25	2
Batatas (Camotes)	300		8
Yuca (Mandioca)			25
Tubérculos+Raíces Nep			10
LEGUMBRES SECAS			
Frijoles Secos	50		15
Habas Secas	180		11
Guisantes Secos	80		12
Garbanzos	80		10
CULTIVOS AZUCAREROS			
Azúcar Caña (En Bruto)		9.3	
Azúcar Refinada		92	2
Melazas		1.8	1
Bagazo		36	
CULTIVOS OLEÍFEROS			
Soja	80		4
Aceite de Soja		20	
Tortas de Soja		78	
Maní Con Cáscara	89		5

Maní Sin Cáscara		65	
Aceite de Maní		52	
Tortas de Maní		45	
Aceite de Girasol		34	4
Tortas de Girasol		45	
Semilla de Algodón	10	62	
Aceite de Algodón		17	
Tortas de Algodón		42	
HORTALIZAS Y MELONES			
Coles	0.2		20
Lechugas	0.2		20
Tomates	0.8		38
Coliflores	0.8		20
Calabazas, Todas Clases	5		20
Pepinos y Pepinillos	2		20
Pimientos Frescos	0.8		20
Cebollas Secas	1.5		14
Ajos	900		11
Guisantes Verdes			12
Habas Verdes			11
Zanahorias			15
Maíz Verde			2
Hortalizas Frescas Nep			10
Sandías	1		5
FRUTAS Y BAYAS			
Bananos	600		30
Plátanos	600		30
Naranjas	250		20
Tang.Mand.Clement.Satsma	250		20
Limonos y Limas	250		15
Toronjas y Pomelos	250		20
Manzanas	400		8
Peras	204		20
Membrillos	500		20
Cerezas	400		15
Melocotones y Nectarinas	400		15
Ciruelas	400		20
Fresas	60000		15
Uvas	3200		8
Vino		50	
Higos	178		20
Mangos	156		25
Aguacates	160		15
Piñas	10000		20
Papayas	1333		25
Frutas Frescas Nep			14
ESTIMULANTES Y BEBIDAS			
Café Verde			1
Café Tostado		80	
Pasta de Cacao		80	
Cásc+Resid Cacao		20	
Manteca de Cacao		47	

Cacao en Polvo	86		
OTROS CULTIVOS			
Fibra de Algodón	32		
Desperdicios de Algodón	1		
Borra de Algodón	1		
GANADERÍA			
	Coeficiente de natalidad	Coeficiente de matanzas	
	%	%	
Ganado vacuno	50	14	
Ovinos	57	21	
Caprinos	50	8	
Cerdos	130	55	
Gallinas		140	
Pavos		129	
Conejos		333	
PRODUCTOS PECUARIOS			
CARNE			
	Peso medio en vivo	Peso medio de la canal	Peso de la canal % peso en vivo
	KG o GR/AN	KG o GR/AN	%
Ganado vacuno	342	171	50
Ovinos	22	10	45
Caprinos	22	10	47
Cerdos	88	60	68
Gallinas	2000	1750	88
Patos		1000	
Pavos	2900	2500	86
Conejos	1500	900	60
DESPOJOS COMESTIBLES			
	Rendimiento por animal	Contenido de despojos en el peso vivo	
	KG	%	
Despojos Comest Vacunos	26	7.6	
Despojos Comestib Ovinos	3	14	
Despojos Comestib Cabra	2.8	13	
Despojos Comestibl Cerdo	2	2.3	
GRASAS DE MATADERO			
	Rendimiento por animal	Contenido de grasas en el peso vivo	
	KG	%	
Grasas de Vacunos	8.5	2.5	
Grasas de Ovinos	0.6	2.7	
Grasas de Cabra	0.6	2.7	

Grasas de Cerdo	3	3.4	
CUEROS Y PIELES			
	Peso medio por pieza fresca KG o GR	Contenido de pieles en el peso vivo %	
Cueros Frescos Vacunos	25	7.3	
Pieles Frescas de Oveja	3	14	
Pieles Frescas de Cabra	3	14	
Pieles de Conejo	300	20	
LECHE			
	Rendimiento por hembra lechera KG	Coeficientes de extracción %	Desperdicios del suministro %
Leche de Vaca,Ent,Fresca	2050		5
Mantequilla, Leche Vaca		3.5	
Leche Vaca,Ent. Polvo		13	
Leche de Oveja	65		
Queso de Oveja		5.2	
Leche de Cabra	185		
Queso de Cabra		8.5	
HUEVOS			
	Rendimiento por ponedora KG	Huevos incubados % de la producción %	Peso medio de un huevo GR
Huevos de Gallina	15	8.4	50
LANA			
	Rendimiento por oveja esquilada KG	Rendimiento en lana limpia %	
Lana Grasienda	1	85	

BRAZIL**CROPS AND DERIVED PRODUCTS**

	Seeding rates	Extraction rates	Waste of supply
	KG/HA	%	%
CEREALS			
Wheat	85		3.1
Flour of Wheat		72	2
Bran of Wheat		25	
Rice, Paddy	76		10
Rice, Husked		80	
Milled/Husked Rice		85	
Milled Paddy Rice		68	2
Bran of Rice		8	
Oil of Rice Bran		15	
Cake of Rice Bran		80	
Barley	100		3
Malt of Barley		80	
Maize	24		10
Germ of Maize		5	
Flour of Maize		85	
Bran of Maize		9	
Oil of Maize		35	
Cake of Maize		52	
Maize Gluten		15	
Starch of Maize		85	
Rye	100		5
Flour of Rye		90	
Bran of Rye		8	
Oats	100		3
Oats, Rolled		46	
Bran of Oats		25	
Millet			2
Sorghum	14		2
Buckwheat	60		3
ROOTS AND TUBERS			
Potatoes	1800		8
Potato Tapioca		14	
Sweet Potatoes			10
Cassava			10
Flour of Cassava		25	
Cassava Tapioca		28	
Cassava Dried		40	
Cassava Starch		25	
Yams			11
PULSES			

Beans, Dry	40	3.1
Broad Beans, Dry	84	3
SUGAR CROPS		
Sugar Cane		5.2
Cane Sugar	9.4	
Sugar (Noncentrifugal)	7	
Sugar Refined	92	
Molasses	5.1	
Bagasse	25	
NUTS		
Brazilnuts Shelled	55	
Cashew Nuts Shelled	28	
Preprd Nuts(Excl.Grnuts)	100	
OIL-BEARING CROPS		
Soybeans	40	
Oil of Soya Beans	18	
Cake of Soya Beans	77	
Groundnuts in Shell	39	2.1
Groundnuts Shelled	70	
Oil of Groundnuts	42	
Cake of Groundnuts	56	
Prepared Groundnuts	100	
Coconuts		10
Coconuts, Dessicated	15	
Copra	15	
Oil of Coconuts	56	
Cake of Coconuts	35	
Palm Kernels		3
Oil of Palm	22	
Oil of Palm Kernels	62	
Cake of Palm Kernels	36	
Castor Beans	15	3.4
Oil of Castor Beans	43	
Sunflower Seed	12	
Oil of Sunflower Seed	39	
Cake of Sunflower Seed	57	
Rapeseed	5	
Oil of Rapeseed	35	
Cake of Rapeseed	63	
Oil of Tung	15	
Sesame Seed	10	2
Flour of Mustard	80	
Cottonseed	49	62
Oil of Cotton Seed	15	
Cake of Cotton Seed	57	
Oil of Linseed	34	
Cake of Linseed	61	
VEGETABLES AND MELONS		
Tomatoes		10
Tomatojuice Single-Stren	90	
Tomato Paste	25	
Peeled Tomatoes	80	

Onions, Dry		10
Garlic		5
Vegetables Fresh Nes		10
Juice of Vegetables Nes	60	
Vegetables Pr by Vinegar	80	
Vegetables Prepared Nes	80	
Vegetables Frozen	88	
Veg. in Temp Preservativ	88	
Watermelons		19
Cantaloupes+Oth Melons		1
FRUITS AND BERRIES		
Bananas		14
Oranges		10
Oranjucice Single-Strengt	55	
Oranjucice Concentrated	8	
Tang.Mand.Clement.Satsma		15
Tangerine Juice	8	
Lemons and Limes		15
Lemonjuice Concentrated	8	
Grapefruit and Pomelo		15
Grapefruitjuice Concentr	8	
Apples		10
Applejuice Single Streng	72	
Pears		10
Quinces		10
Cherries		5
Peaches and Nectarines		10
Plums		5
Plums, Dried (Prunes)		5
Strawberries		14
Grapes		10
Raisins		5
Grape Juice	74	
Wine	69	2
Figs		14
Mangoes		20
Avocados		20
Pineapples		20
Pineapples, Canned	55	
Pineapplejuice Sing-Stre	25	
Mango Juice	12	
Mango Pulp	70	
Persimmons		20
Cashewapple		30
Papayas		19
Fruit Tropical Fresh Nes		20
STIMULANTS AND BEVERAGES		
Coffee Roasted	80	
Coffee Extracts	33	
Cocoa Beans		9.2
Cocoa Paste	80	
Cocoa Husks+Shell	20	

Cocoa Butter	47		
Cocoa Powder and Cake	53		
Chocolate Products Nes	470		
Tea		5.3	
OTHER CROPS			
Cotton Lint	35		
Cotton Waste	1		
Cotton Linter	14		
Sisal		8	
LIVESTOCK NUMBERS			
	Birth rate	Take-off rate	
	%	%	
Cattle	41		
Sheep	27		
Goats	29		
Pigs	45		
Chickens	363		
Turkeys	209		
Rabbits	397		
LIVESTOCK PRODUCTS			
MEAT			
	Average	Average	Carcass weight as
	live weight	carcass weight	% of live weight
	KG or GR/AN	KG or GR/AN	%
Cattle	382	188	49
Sheep	30	16	53
Goats	22	11	51
Pigs	120	84	70
Chickens	1750	1348	77
Ducks		1300	
Turkeys	6980	6612	94
Horses	180	129	71
Rabbits	2200	1500	68
EDIBLE OFFALS			
	Yield per	Offals content	
	animal	of live weight	
	KG	%	
Offals of Cattle, Edible	24	6.3	
Offals of Sheep, Edible	3.2	10	
Offals of Goats, Edible	2.5	11	
Offals of Pigs, Edible	5.5	4.6	
Offals of Horse	27	15	
SLAUGHTER FATS			
	Yield per	Fats content	

	animal	of live weight	
	KG	%	
Fat of Cattle	6	1.6	
Fat of Sheep	0.5	1.7	
Fat of Goats	0.4	1.8	
Fat of Pigs	10	8.3	
HIDES AND SKINS			
	Average fresh	Hides content	
	weight per piece	of live weight	
	KG or GR	%	
Cattle Hides, Fresh	18	4.9	
Sheepskins, Fresh	2.8	9.4	
Goatskins, Fresh	2	9.1	
Pigskins, Fresh	0.9	0.7	
Horse Hides, Fresh	30	16	
Rabbit Skins	300	13	
MILK			
	Yield per	Extraction rates	Waste of supply
	milking animal		
	KG	%	%
Cow Milk, Whole, Fresh	806		5
Butter of Cow Milk		4.2	
Whole Milk,Condensed		25	
Dry Whole Cow Milk		10	
Cheese (Whole Cow Milk)		10	
Goat Milk	30		
EGGS			
	Yield per	Hatching eggs as	Average weight
	layer	% of production	of an egg
	KG	%	GR
Hen Eggs	4.5	12	49
Eggs Excl Hen	4.1		55
WOOL			
	Yield per	Clean yield of	
	sheep shorn	greasy wool	
	KG	%	
Wool, Greasy	1.4	62	
HONEY			
	Honey yield		
	per beehive		
	KG		
Honey	22		

CHILE**CULTIVOS Y PRODUCTOS DERIVADOS**

	Densidad de siembra KG/HA	Coeficientes de extracción %	Desperdicios del suministro %
CEREALES			
Trigo	160		2
Harina de Trigo		76	1
Salvado de Trigo		22	
Arroz en Cáscara	160		1
Arroz Elaborado		65	1.1
Salvado de Arroz		8	
Cebada	150		3.2
Malta de Cebada		80	
Maíz	20		1
Harina de Maíz		95	
Gluten de Maíz		15	
Fecula de Maíz		80	
Centeno	159		3
Harina de Centeno		75	
Salvado de Centeno		22	
Avena	149		3
Avena Molida		55	
Salvado de Avena		20	
RAÍCES Y TUBÉRCULOS			
Patatas	1499		5.1
Harina de Patatas		25	
Batatas (Camotes)			5
LEGUMBRES SECAS			
Frijoles Secos	120		2.1
Guisantes Secos	129		2
Garbanzos	69		2.1
Lentejas	80		2
Altramuces	119		
CULTIVOS AZUCAREROS			
Azúcar Remolacha (Bruto)		13	
Azúcar Refinada		92	
Melazas		3.1	
Pulpa de Remolacha Seca		7	
NUECES			
Almendras Sin Cáscara		35	
Nueces Sin Cáscara		50	
CULTIVOS OLEÍFEROS			
Aceite de Soja		18	
Tortas de Soja		80	
Aceite de Oliva		15	

Aceitunas en Conserva		100	
Aceite de Ricino		45	
Semilla de Girasol	10		2.2
Aceite de Girasol		39	
Tortas de Girasol		53	
Semillas de Colza	7		3.1
Aceite de Colza		42	
Tortas de Colza		54	
Orujo de Aceitunas		25	
Aceite Orujo Aceitunas		6	
Linaza	60		3
Aceite de Linaza		34	
Tortas de Linaza		63	
HORTALIZAS Y MELONES			
Coles			20
Alcachofas			10
Lechugas			25
Tomates			25
Jugo de Tomate		90	
Pasta de Tomates		20	
Tomates Pelados		80	
Coliflores			20
Calabazas, Todas Clases			10
Pepinos y Pepinillos			12
Pimientos Frescos			20
Cebollas Secas			10
Ajos			10
Frijol Verde			15
Guisantes Verdes			15
Habas Verdes			18
Zanahorias			11
Maíz Verde			19
Hortalizas Frescas Nep			10
Hortalizas Deshidratadas		15	
Hortalizas en Vinagre		100	
Hortalizas Conserv OTRAS		100	
Hortalizas Congeladas		80	
Hortalizas Conserv Temp		100	
Sandías			10
Cantalupos y Melones			10
FRUTAS Y BAYAS			
Bananos			6
Naranjas			10
Limonos y Limas			10
Manzanas			9.8
Jugo de Manzanas Concent		22	
Peras			20
Albaricoques			10
Albaricoques Secos		40	
Cerezas			20
Melocotones y Nectarinas			10
Ciruelas			5

Ciruelas Secas	40	
Uvas		15
Pasas	24	
Jugo de Uvas	74	
Vino	69	
Aguacates		12
Piñas		4
Papayas		10
Frutas Frescas Nep		10

ESTIMULANTES Y BEBIDAS

Café Tostado	75	
Extractos de Café	40	
Chocolate y Otr Prep	470	

GANADERÍA

	Coeficiente de natalidad	Coeficiente de matanzas
	%	%
Ganado vacuno		26
Ovinos		16
Caprinos		40
Cerdos		146
Gallinas		405

PRODUCTOS PECUARIOS**CARNE**

	Peso medio en vivo	Peso medio de la canal	Peso de la canal % peso en vivo
	KG o GR/AN	KG o GR/AN	%
Ganado vacuno	495	247	49
Ovinos	28	15	55
Caprinos	36	18	50
Cerdos	95	79	83
Gallinas	1400	1126	80
Caballos	431	215	49

DESPOJOS COMESTIBLES

	Rendimiento por animal	Contenido de despojos en el peso vivo
	KG	%
Despojos Comest Vacunos	30	6.1
Despojos Comestib Ovinos	3.5	12
Despojos Comestib Cabra	3	8.3
Despojos Comestibl Cerdo	6	6.3

GRASAS DE MATADERO

	Rendimiento por animal	Contenido de grasas en el peso vivo
--	---------------------------	---

	KG	%
Grasas de Vacunos	8	1.6
Grasas de Ovinos	1.5	5.3
Grasas de Cabra	1.4	3.9
Grasas de Cerdo	3.5	3.7
CUEROS Y PIELES		
	Peso medio por pieza fresca KG o GR	Contenido de pieles en el peso vivo %
Cueros Frescos Vacunos	36	7.3
Pieles Frescas de Oveja	4	14
Pieles Frescas de Cabra	2.5	6.9
Cueros Frescos d Caballo	25	5.8
LECHE		
	Rendimiento por hembra lechera KG	Coeficientes de extracción % Desperdicios del suministro %
Leche de Vaca,Ent,Fresca	1438	1.9
Crema/Nata Fresca		9
Mantequilla, Leche Vaca		3.5
Leche Entera, Condensada		24
Leche Entera,Evaporada		32
Leche Vaca,Ent. Polvo		13
Queso (Leche Ent. Vaca)		10
Leche de Cabra	30	
Queso de Cabra		20
HUEVOS		
	Rendimiento por ponedora KG	Huevos incubados % de la producción % Peso medio de un huevo GR
Huevos de Gallina	11	17 51
LANA		
	Rendimiento por oveja esquilada KG	Rendimiento en lana limpia %
Lana Grasienta	4	50
MIEL		
	Rendimiento en miel por colmena KG	
Miel	10	

COLOMBIA**CULTIVOS Y PRODUCTOS DERIVADOS**

	Densidad de siembra KG/HA	Coeficientes de extracción %	Desperdicios del suministro %
CEREALES			
Trigo	99		1.5
Harina de Trigo		75	
Salvado de Trigo		23	
Arroz en Cáscara	149		1
Arroz Elaborado		68	
Salvado de Arroz		8	
Cebada	90		1.5
Cebada Mondada		70	
Cebada Perlada		55	
Salvado de Cebada		23	
Harina/Semola de Cebada		45	
Malta de Cebada		80	
Maíz	30		1.5
Germen de Maíz		5	
Harina de Maíz		85	
Salvado de Maíz		8	
Aceite de Maíz		37	
Tortas Oleag de Maíz		53	
Avena			3
Avena Molida		60	
Salvado de Avena		15	
Sorgo	15		3
RAÍCES Y TUBÉRCULOS			
Patatas	999		12
Yuca (Mandioca)			3
Tapioca de Yuca		20	
Ñame			10
LEGUMBRES SECAS			
Frijoles Secos	64		1.5
Guisantes Secos			1.5
Garbanzos			1.5
Lentejas	50		1.6
CULTIVOS AZUCAREROS			
Azúcar Caña (En Bruto)		12	
Azúcar No Centrifugada		9	2
Azúcar Refinada		92	
Melazas		2.7	
Bagazo		25	
CULTIVOS OLEÍFEROS			
Soja	87		1

Aceite de Soja		18	
Tortas de Soja		70	
Maní Con Cáscara	112		1.5
Aceite de Copra		64	
Tortas de Copra		30	
Almendras de Palma		3.3	
Aceite de Palma		18	
Aceite de Almendras Palm		45	
Tortas de Almendras Palm		55	
Aceite de Ricino		46	
Aceite de Girasol		40	
Tortas de Girasol		45	
Aceite de Colza		38	
Tortas de Colza		60	
Semilla de Sésamo	8		1
Aceite de Sésamo		48	
Tortas de Sésamo		48	
Semilla de Algodón	30	58	1
Aceite de Algodón		16	
Tortas de Algodón		45	
HORTALIZAS Y MELONES			
Coles			7
Lechugas			7
Espinacas			7
Tomates			4
Coliflores			7
Calabazas, Todas Clases			10
Pepinos y Pepinillos			10
Berenjenas			10
Pimientos Frescos			7
Cebollas Secas			18
Zanahorias			9.2
Hortalizas Frescas Nep			7
Hortalizas Deshidratadas		15	
Hortalizas en Vinagre		100	
Hortalizas Conserv Otras		100	
Hortalizas Congeladas		80	
Hortalizas Conserv Temp		100	
Sandías			10
Cantalupos y Melones			10
FRUTAS Y BAYAS			
Bananos			15
Plátanos			4.2
Naranjas			13
Uvas			15
Mangos			10
Aguacates			14
Piñas			25
Piñas en Lata		60	
Jugo de Piña		25	
Jugo de Mango		12	
Pulpa de Mango		70	

Papayas		4	
Frutas Frescas Nep		8	
ESTIMULANTES Y BEBIDAS			
Café Verde		0.6	
Café Tostado	80		
Extractos de Café	33		
Cacao en Grano		5	
Pasta de Cacao	80		
Cásc+Resid Cacao	20		
Manteca de Cacao	47		
Cacao en Polvo	53		
Chocolate y Otr Prep	470		
OTROS CULTIVOS			
Fibra de Algodón	38		
Desperdicios de Algodón	1		
Borra de Algodón	3		
GANADERÍA			
	Coeficiente	Coeficiente	
	de natalidad	de matanzas	
	%	%	
Ganado vacuno		13	
Ovinos	112	27	
Caprinos		25	
Cerdos	390	76	
Gallinas		348	
Conejos		452	
PRODUCTOS PECUARIOS			
CARNE			
	Peso medio	Peso medio	Peso de la canal
	en vivo	de la canal	% peso en vivo
	KG o GR/AN	KG o GR/AN	%
Ganado vacuno	389	194	49
Ovinos	27	14	51
Caprinos	31	15	50
Cerdos	91	68	74
Gallinas	1926	1528	79
Caballos	360	125	34
Conejos	1800	1312	72
DESPOJOS COMESTIBLES			
	Rendimiento	Contenido de	
	por animal	despojos en	
		el peso vivo	
	KG	%	
Despojos Comest Vacunos	32	8.4	
Despojos Comestib Ovinos	2.6	9.3	
Despojos Comestib Cabra	2.4	7.7	
Despojos Comestibl Cerdo	2.5	2.8	

GRASAS DE MATADERO

	Rendimiento por animal	Contenido de grasas en el peso vivo
	KG	%
Grasas de Vacunos	5.6	1.4
Grasas de Ovinos	0.4	1.4
Grasas de Cabra	0.4	1.3
Grasas de Cerdo	4.1	4.5

CUEROS Y PIELES

	Peso medio por pieza fresca	Contenido de pieles en el peso vivo
	KG o GR	%
Cueros Frescos Vacunos	22	5.9
Pieles Frescas de Oveja	2.5	9
Pieles Frescas de Cabra	2.5	8
Pieles de Conejo	300	16

LECHE

	Rendimiento por hembra lechera	Coeficientes de extracción	Desperdicios del suministro
	KG	%	%
Leche de Vaca,Ent,Fresca	1006		7
Mantequilla, Leche Vaca		4	
Leche Entera, Condensada		25	
Leche Entera,Evaporada		32	
Leche Vaca,Ent. Polvo		10	
Queso (Leche Ent. Vaca)		15	

HUEVOS

	Rendimiento por ponedora	Huevos incubados % de la producción	Peso medio de un huevo
	KG	%	GR
Huevos de Gallina	14	7	50

LANA

	Rendimiento por oveja esquilada	Rendimiento en lana limpia
	KG	%
Lana Grasienta	0.6	60

MIEL

	Rendimiento en miel por colmena
	KG
Miel	25

ECUADOR

CULTIVOS Y PRODUCTOS DERIVADOS

	Densidad de siembra KG/HA	Coeficientes de extracción %	Desperdicios del suministro %
CEREALES			
Trigo	131		0.2
Harina de Trigo		76	
Salvado de Trigo		20	
Arroz en Cáscara	98		5
Arroz Elaborado		63	
Salvado de Arroz		12	
Cebada	98		5
Cebada Mondada		60	
Salvado de Cebada		20	
Malta de Cebada		77	
Maíz	17		4.9
Harina de Maíz		80	
Salvado de Maíz		19	
Centeno	99		0
Harina de Centeno		85	
Salvado de Centeno		12	
Avena	62		0.2
Avena Molida		59	
Salvado de Avena		31	
Sorgo	14		2
Quinoa	30		10
RAÍCES Y TUBÉRCULOS			
Patatas	1404		0.2
Batatas (Camotes)			5
Yuca (Mandioca)			5
Yuca Seca		40	
Tubérculos+Raíces Nep	732		8.8
LEGUMBRES SECAS			
Frijoles Secos	29		20
Habas Secas	74		20
Guisantes Secos	40		13
Lentejas	49		1.9
Altramuces	32		21
CULTIVOS AZUCAREROS			
Caña de azúcar			5
Azúcar Caña (En Bruto)		9.6	
Azúcar Refinada		92	
Melazas		2.9	
Bagazo		25	
CULTIVOS OLEÍFEROS			

Soja	57	1.9
Aceite de Soja	18	
Tortas de Soja	71	
Maní Con Cáscara	75	5
Maní Sin Cáscara	70	
Cocos		1
Copra	20	
Aceite de Copra	64	
Tortas de Copra	30	
Almendras de Palma	3	
Aceite de Palma	17	
Aceite de Almendras Palm	45	
Tortas de Almendras Palm	50	
Ricino	16	
Aceite de Ricino	45	
Semilla de Sésamo	20	0
Semilla de Algodón	50	54 3.7
Aceite de Algodón	16	
Tortas de Algodón	37	
HORTALIZAS Y MELONES		
Coles		10
Lechugas		8
Tomates		10
Coliflores		10
Calabazas, Todas Clases		2
Pepinos y Pepinillos		5
Pimientos Frescos		3
Cebollas+Chalotes Fresc		1
Ajos		3
Frijol Verde		15
Guisantes Verdes		15
Habas Verdes		2
Zanahorias		10
Hortalizas Frescas Nep		15
Hortalizas Conserv Otras	80	
Sandías		10
Cantalupos y Melones		7
FRUTAS Y BAYAS		
Bananos		10
Plátanos		8.2
Naranjas		10
Tang.Mand.Clement.Satsma		10
Limonos y Limas		1.8
Toronjas y Pomelos		5
Cítricos Nep		5
Manzanas		1
Jugo Manzana No Concentr	70	
Peras		1.9
Albaricoques		10
Melocotones y Nectarinas		2
Ciruelas		3
Fresas		5

Bayas Nep		18	
Uvas		0.2	
Higos		10	
Mangos		15	
Aguacates		6	
Piñas		8	
Piñas en Lata	55		
Jugo de Piña	25		
Papayas		20	
Fruta Tropic Fresca Nep		11	
Frutas Frescas Nep		5	
ESTIMULANTES Y BEBIDAS			
Café Verde		5.9	
Café Tostado	80		
Extractos de Café	33		
Cacao en Grano		1	
Pasta de Cacao	80		
Cásc+Resid Cacao	20		
Manteca de Cacao	47		
Cacao en Polvo	53		
Chocolate y Otr Prep	470		
Té		5.3	
OTROS CULTIVOS			
Fibra de Algodón	33		
GANADERÍA			
	Coeficiente	Coeficiente	
	de natalidad	de matanzas	
	%	%	
Ganado vacuno	57	16	
Ovinos		20	
Caprinos		32	
Cerdos		76	
Gallinas		140	
Pavos		81	
Conejos		199	
PRODUCTOS PECUARIOS			
CARNE			
	Peso medio	Peso medio	Peso de la canal
	en vivo	de la canal	% peso en vivo
	KG o GR/AN	KG o GR/AN	%
Ganado vacuno	460	230	50
Ovinos	50	30	60
Caprinos	40	24	60
Cerdos	90	68	75
Gallinas	2000	1500	75
Patos		1300	
Gansos		1400	
Pavos	10000	7500	75

Conejos	2000	800	40
DESPOJOS COMESTIBLES			
	Rendimiento por animal	Contenido de despojos en el peso vivo	
	KG	%	
Despojos Comest Vacunos	46	10	
Despojos Comestib Ovinos	4	8	
Despojos Comestib Cabra	2.4	6	
Despojos Comestibl Cerdo	7.2	8	
GRASAS DE MATADERO			
	Rendimiento por animal	Contenido de grasas en el peso vivo	
	KG	%	
Grasas de Vacunos	14	3	
Grasas de Ovinos	0.9	1.8	
Grasas de Cabra	0.7	1.7	
Grasas de Cerdo	8.1	9	
CUEROS Y PIELES			
	Peso medio por pieza fresca	Contenido de pieles en el peso vivo	
	KG o GR	%	
Cueros Frescos Vacunos	40	8.7	
Pieles Frescas de Oveja	3	6	
Pieles Frescas de Cabra	2	5	
Pieles de Conejo	300	15	
LECHE			
	Rendimiento por hembra lechera	Coefficientes de extracción	Desperdicios del suministro
	KG	%	%
Leche de Vaca,Ent,Fresca	1442		2
Mantequilla, Leche Vaca		3.5	
Leche Vaca,Ent. Polvo		10	
Queso (Leche Ent. Vaca)		13	
Leche de Oveja	30		
Queso de Oveja		15	
Leche de Cabra	180		
HUEVOS			
	Rendimiento por ponedora	Huevos incubados % de la producción	Peso medio de un huevo
	KG	%	GR
Huevos de Gallina	15	13	60
LANA			
	Rendimiento por oveja esquilada	Rendimiento en lana limpia	

	KG	%
Lana Grasienda	1	49
MIEL		
Rendimiento en		
miel por colmena		
	KG	
Miel	19	

FALKLAND IS. (MALVINAS)**LIVESTOCK NUMBERS**

	Birth rate	Take-off rate
	%	%
Cattle		11
Sheep	61	7.7
Chickens		174

LIVESTOCK PRODUCTS**MEAT**

	Average live weight KG or GR/AN	Average carcass weight KG or GR/AN	Carcass weight as % of live weight %
Cattle	520	261	50
Sheep	40	18	45
Chickens	1700	1300	76

EDIBLE OFFALS

	Yield per animal KG	Offals content of live weight %
Offals of Cattle, Edible	50	9.6
Offals of Sheep, Edible	3.5	8.8

SLAUGHTER FATS

	Yield per animal KG	Fats content of live weight %
Fat of Cattle	9	1.7
Fat of Sheep	0.5	1.3

HIDES AND SKINS

	Average fresh weight per piece KG or GR	Hides content of live weight %
Cattle Hides, Fresh	45	8.7
Sheepskins, Fresh	3	7.5

MILK

	Yield per milking animal KG	Extraction rates %	Waste of supply %
Cow Milk, Whole, Fresh	1016		

WOOL		
	Yield per	Clean yield of
	sheep shorn	greasy wool
	KG	%
Wool, Greasy	3.5	64

GUYANE FRANÇAISE**CULTURES ET PRODUITS DÉRIVÉS**

	Taux d'ensemencement KG/HA	Coefficients d'extraction %	Déchets des disponibilités %
CÉRÉALES			
Farine de Blé			5
Riz, Paddy	65		5
Riz décortiqué		80	
Riz usiné		65	
Son de Riz		10	
Maïs			5
Farine de Maïs		85	
Son de Maïs		12	
RACINES ET TUBERCULES			
Pommes de Terre			10
Manioc			15
Farine de Manioc		27	10
Taros (Colocases)			10
LÉGUMINEUSES SÈCHES			
Légumineuses Sèches Nda			3
CULTURES SACCHARIFÈRES			
Canne à sucre			5
Sucre Raffiné		92	
LÉGUMES ET MELONS			
Tomates			10
Oignons+Echalotes Frais			10
Légumes Frais Nda			10
FRUITS ET BAIES			
Bananes			15
Plantains			15
Oranges			5
Citrons et Limes			5
Pommes			5
Poires			5
Mangues			10
Avocats			10
Ananas			10
Fruits Frais Nda			5

ANIMAUX D'ÉLEVAGE

	Coefficient de natalité %	Coefficient d'abattages %
Bovins		21

Ovins	48
Caprins	53
Porcins	114
Poules	160

PRODUITS DE L'ÉLEVAGE**VIANDE**

	Poids-vif moyen KG ou GR/AN	Poids moyen de la carcasse KG ou GR/AN	Poids de carcasse en % du poids-vif %
Bovins	378	177	46
Ovins	26	12	46
Caprins	22	10	45
Porcins	98	91	93
Poules	1381	1108	80
Canards		1400	

ABATS COMESTIBLES

	Rendement par animal KG	Contenu d'abats dans le poids-vif %
Abats Comestibles, Bovins	25	6.6
Abats Comestibles Ovins	3.5	13
Abats Comestib de Chèvre	3	13
Abats Comestibl. de Porc	2.5	2.5

GRAISSES D'ABATTAGE

	Rendement par animal KG	Contenu de graisses dans le poids-vif %
Graisse de Bovins	4	1.1
Graisse d'Ovins	0.5	1.9
Graisse de Caprins	0.4	1.8
Graisse de Porc	4	4.1

CUIRS ET PEAUX

	Poids moyen par unité fraîche KG ou GR	Contenu de peaux dans le poids-vif %
Peaux Fraîches de Bovins	20	5.3
Peaux Fraîches d'Ovins	3	11
Peaux Fraîches Caprins	2.5	11

LAIT

	Rendement par femelle laitière KG	Coefficients d'extraction %	Déchets des disponibilités %
Lait de Vache, Ent, Frai	869		

OEUFs

	Rendement par	Oeufs à couvrir %	Poids moyen
--	---------------	-------------------	-------------

Technical Conversion Factors

	pondeuse	de la production	d'un oeuf
	<i>KG</i>	<i>%</i>	<i>GR</i>
Oeufs de Poule	8	3.7	50

GUYANA**CROPS AND DERIVED PRODUCTS**

	Seeding rates	Extraction rates	Waste of supply
	KG/HA	%	%
CEREALS			
Wheat			1
Flour of Wheat		75	3
Bran of Wheat		24	
Rice, Paddy	89		
Milled Paddy Rice		61	
Bran of Rice		33	
Maize	20		3
Flour of Maize		85	
Bran of Maize		12	
ROOTS AND TUBERS			
Potatoes			7
Cassava			20
Roots and Tubers Nes			21
PULSES			
Peas, Dry	25		5
SUGAR CROPS			
Sugar Cane			5
Cane Sugar		9.6	
Sugar Refined		92	
Molasses		4	
Bagasse		25	
OIL-BEARING CROPS			
Groundnuts in Shell	40		2
Coconuts			9.3
Copra		16	
Oil of Coconuts		60	
Cake of Coconuts		31	
VEGETABLES AND MELONS			
Cabbages			10
Tomatoes			10
Vegetables Fresh Nes			10
FRUITS AND BERRIES			
Bananas			15
Oranges			10
Mangoes			5
Avocados			10
Pineapples			7
Fruit Tropical Fresh Nes			5
STIMULANTS AND BEVERAGES			
Coffee Roasted		84	

Cocoa Paste	80
Cocoa Husks+Shell	20
Cocoa Butter	47
Cocoa Powder and Cake	53

LIVESTOCK NUMBERS

	Birth rate	Take-off rate
	%	%
Cattle		10
Sheep		40
Goats		32
Pigs		46
Chickens		88

LIVESTOCK PRODUCTS**MEAT**

	Average live weight KG or GR/AN	Average carcass weight KG or GR/AN	Carcass weight as % of live weight %
Cattle	318	159	50
Sheep	20	10	50
Goats	21	10	47
Pigs	78	50	65
Chickens	1400	1099	78

EDIBLE OFFALS

	Yield per animal KG	Offals content of live weight %
Offals of Cattle, Edible	25	7.8
Offals of Sheep, Edible	2.5	12
Offals of Goats, Edible	2.5	11
Offals of Pigs, Edible	1.8	2.3

SLAUGHTER FATS

	Yield per animal KG	Fats content of live weight %
Fat of Cattle	4	1.3
Fat of Sheep	0.5	2.5
Fat of Goats	0.4	1.9
Fat of Pigs	3.5	4.5

HIDES AND SKINS

	Average fresh weight per piece KG or GR	Hides content of live weight %
Cattle Hides, Fresh	25	7.8
Sheepskins, Fresh	2.5	12

Goatskins, Fresh	2	9.5	
MILK			
	Yield per milking animal	Extraction rates	Waste of supply
	KG	%	%
Cow Milk, Whole, Fresh	831		
EGGS			
	Yield per layer	Hatching eggs as % of production	Average weight of an egg
	KG	%	GR
Hen Eggs	5.4	9.7	50
HONEY			
	Honey yield per beehive		
	KG		
Honey	18		

PARAGUAY

CULTIVOS Y PRODUCTOS DERIVADOS

	Densidad de siembra KG/HA	Coeficientes de extracción %	Desperdicios del suministro %
CEREALES			
Trigo	123		7.4
Harina de Trigo		71	2
Salvado de Trigo		22	
Arroz en Cáscara	55		5
Arroz Elaborado		67	
Salvado de Arroz		10	
Maíz	19		7.3
Harina de Maíz		94	
Salvado de Maíz		6	
Sorgo	10		5
RAÍCES Y TUBÉRCULOS			
Patatas	800		10
Batatas (Camotes)			10
Yuca (Mandioca)			10
Harina de Yuca+Mandioca		25	
Tapioca de Yuca		20	
LEGUMBRES SECAS			
Frijoles Secos	59		4.2
Habas Secas	59		3
Guisantes Secos	39		3
CULTIVOS AZUCAREROS			
Caña de azúcar			5
Azúcar Caña (En Bruto)		9.5	
Azúcar Refinada		92	
Melazas		3	
Bagazo		25	
CULTIVOS OLEÍFEROS			
Soja	44		3.9
Aceite de Soja		19	
Tortas de Soja		79	
Maní Con Cáscara	99		4
Maní Sin Cáscara		70	
Aceite de Maní		40	
Tortas de Maní		50	
Almendras de Palma		10	
Aceite de Palma		2.2	
Aceite de Almendras Palm		44	
Tortas de Almendras Palm		50	
Ricino	20		
Aceite de Ricino		44	

Semilla de Girasol	7	
Aceite de Girasol		39
Tortas de Girasol		58
Aceite de Tung		15
Semilla de Algodón	30	57
Aceite de Algodón		16
Tortas de Algodón		46
HORTALIZAS Y MELONES		
Tomates		10
Calabazas, Todas Clases		10
Pimientos Frescos		10
Cebollas Secas		10
Ajos		5
Zanahorias		10
Hortalizas Frescas Nep		10
Hortalizas Conserv Temp		100
Sandías		15
Cantalupos y Melones		15
FRUTAS Y BAYAS		
Bananos		25
Naranjas		10
Jugo de Naranjas		40
Tang.Mand.Clement.Satsma		10
Limonos y Limas		10
Jugo Limon Noconcentrado		55
Toronjas y Pomelos		10
Jugo de Toronja		45
Jugo de Toronja Concentr		8
Manzanas		5
Peras		10
Melocotones y Nectarinas		10
Ciruelas		5
Fresas		10
Uvas		4
Vino		69
Mangos		10
Aguacates		10
Piñas		10
Piñas en Lata		50
Jugo de Piña		25
Papayas		10
Fruta Tropic Fresca Nep		10
Frutas Frescas Nep		10
ESTIMULANTES Y BEBIDAS		
Café Verde		5
Café Tostado		66
Extractos de Café		34
OTROS CULTIVOS		
Fibra de Algodón		34
Desperdicios de Algodón		2
Borra de Algodón		2

GANADERÍA

	Coeficiente de natalidad	Coeficiente de matanzas
	%	%
Ganado vacuno		13
Ovinos		45
Caprinos		45
Cerdos		85
Gallinas		181
Pavos		144

PRODUCTOS PECUARIOS**CARNE**

	Peso medio en vivo	Peso medio de la canal	Peso de la canal % peso en vivo
	KG o GR/AN	KG o GR/AN	%
Ganado vacuno	345	179	52
Ovinos	31	15	48
Caprinos	22	10	45
Cerdos	90	60	66
Gallinas	1300	1000	76
Patos		1300	
Gansos		2000	
Pavos	3500	3000	85
Caballos	360	180	50

DESPOJOS COMESTIBLES

	Rendimiento por animal	Contenido de despojos en el peso vivo
	KG	%
Despojos Comest Vacunos	25	7.2
Despojos Comestib Ovinos	2.5	8.1
Despojos Comestib Cabra	2.5	11
Despojos Comestibl Cerdo	3	3.3
Despojos de Caballo	35	9.7

GRASAS DE MATADERO

	Rendimiento por animal	Contenido de grasas en el peso vivo
	KG	%
Grasas de Vacunos	5.1	1.5
Grasas de Ovinos	0.6	1.9
Grasas de Cabra	0.6	2.7
Grasas de Cerdo	4	4.4

CUEROS Y PIELES

	Peso medio por pieza fresca	Contenido de pieles en el peso vivo
--	--------------------------------	--

	KG o GR	%
Cueros Frescos Vacunos	28	8.1
Pieles Frescas de Oveja	2.5	8.1
Pieles Frescas de Cabra	2	9.1
Cueros Frescos d Caballo	28	7.8
LECHE		
	Rendimiento por	Coeficientes
	hembra lechera	de extracción
	KG	%
Leche de Vaca,Ent,Fresca	2002	5
HUEVOS		
	Rendimiento por	Huevos incubados
	ponedora	% de la producción
	KG	%
Huevos de Gallina	7.1	4.6
Huevos Exc Huev Gallina	4.1	59
LANA		
	Rendimiento por	Rendimiento en
	oveja esquilada	lana limpia
	KG	%
Lana Grasienta	2.2	
MIEL		
	Rendimiento en	
	miel por colmena	
	KG	
Miel	23	

PERÚ

CULTIVOS Y PRODUCTOS DERIVADOS

	Densidad de siembra KG/HA	Coefficientes de extracción %	Desperdicios del suministro %
CEREALES			
Trigo	104		2.2
Harina de Trigo		74	
Salvado de Trigo		10	
Arroz en Cáscara	75		
Arroz Elaborado		70	1.8
Salvado de Arroz		8	
Cebada	111		2.2
Cebada Mondada		70	
Salvado de Cebada		20	
Malta de Cebada		78	
Maíz	80		2
Harina de Maíz		94	
Salvado de Maíz		5	
Centeno	35		2
Harina de Centeno		78	
Salvado de Centeno		20	
Avena	36		2
Sorgo	20		2
Quinoa	10		2
RAÍCES Y TUBÉRCULOS			
Patatas	1600		8
Batatas (Camotes)			7.7
Yuca (Mandioca)			10
Yautia Malanga	660		10
Tubérculos+Raíces Nep	700		7.4
LEGUMBRES SECAS			
Frijoles Secos	90		2
Habas Secas	80		2
Guisantes Secos	70		2
Garbanzos	50		2
Lentejas	44		2
Altramuces	93		2
Legumbres Secas Nep	30		5
CULTIVOS AZUCAREROS			
Azúcar Caña (En Bruto)		8.7	
Azúcar Centrif en Bruto			0.7
Azúcar No Centrifugada		6.2	
Azúcar Refinada		92	0.6
Melazas		4.2	
Bagazo		25	

NUECES		
Nueces del Brasil		5
Castañas		4.9
Nueces		4.5
CULTIVOS OLEÍFEROS		
Soja	60	2
Aceite de Soja	18	
Tortas de Soja	80	
Maní Con Cáscara	50	5
Cocos		5
Almendras de Palma	2.9	
Aceite de Palma	23	
Aceite de Almendras Palm	48	
Tortas de Almendras Palm	50	
Aceitunas		10
Aceitunas en Conserva	100	
Aceite de Ricino	45	
Semilla de Sésamo		5
Semilla de Algodón	50	60
Aceite de Algodón		14
Tortas de Algodón		41
HORTALIZAS Y MELONES		
Coles		10
Alcachofas		15
Espárragos		4.6
Lechugas		10
Espinacas		10
Tomates		10
Coliflores		10
Calabazas, Todas Clases		10
Pepinos y Pepinillos		12
Pimientos Frescos		10
Cebollas Secas		10
Ajos		10
Otras Legumbres Aliaceas		10
Frijol Verde		10
Guisantes Verdes		10
Habas Verdes		10
Frijol Verde S Desgranar		10
Zanahorias		10
Maíz Verde		10
Hortalizas Frescas Nep		10
Hortalizas Conserv Otras	89	
Hortalizas Congeladas	80	
Sandías		10
Cantalupos y Melones		15
FRUTAS Y BAYAS		
Plátanos		15
Naranjas		15
Tang.Mand.Clement.Satsma		15
Limonas y Limas		15
Jugo de Limones Concentr	33	

Toronjas y Pomelos			15
Cítricos Nep			10
Manzanas			10
Peras			15
Membrillos			15
Albaricoques			15
Cerezas			10
Melocotones y Nectarinas			15
Ciruelas			10
Fresas			14
Uvas			14
Pasas			2
Vino	66		
Higos			15
Mangos			15
Aguacates			15
Piñas			10
Piñas en Lata	60		
Jugo de Piña	25		
Dátiles			20
Papayas			15
Fruta Tropic Fresca Nep			15
Frutas Frescas Nep			10
ESTIMULANTES Y BEBIDAS			
Café Verde			0.5
Café Tostado	80		
Pasta de Cacao	80		
Cásc+Resid Cacao	20		
Manteca de Cacao	47		
Cacao en Polvo	53		
OTROS CULTIVOS			
Fibra de Algodón	33		
Desperdicios de Algodón	1		
Borra de Algodón	1		
GANADERÍA			
	Coeficiente	Coeficiente	
	de natalidad	de matanzas	
	%	%	
Ganado vacuno		18	
Ovinos		12	
Caprinos		16	
Cerdos		60	
Gallinas		250	
Conejos		250	
PRODUCTOS PECUARIOS			
CARNE			
	Peso medio	Peso medio	Peso de la canal
	en vivo	de la canal	% peso en vivo

	KG o GR/AN	KG o GR/AN	%
Ganado vacuno	280	140	50
Ovinos	22	10	45
Caprinos	21	10	48
Cerdos	74	52	69
Gallinas	1800	1386	77
Conejos	1500	1200	80

DESPOJOS COMESTIBLES

	Rendimiento por animal	Contenido de despojos en el peso vivo
	KG	%
Despojos Comest Vacunos	41	15
Despojos Comestib Ovinos	4.1	19
Despojos Comestib Cabra	5.1	24
Despojos Comestibl Cerdo	5.2	7

GRASAS DE MATADERO

	Rendimiento por animal	Contenido de grasas en el peso vivo
	KG	%
Grasas de Vacunos	7.2	2.6
Grasas de Ovinos	0.3	1.4
Grasas de Cabra	0.3	1.4
Grasas de Cerdo	4	5.4

CUEROS Y PIELES

	Peso medio por pieza fresca	Contenido de pieles en el peso vivo
	KG o GR	%
Cueros Frescos Vacunos	20	7.1
Pieles Frescas de Oveja	3.5	16
Pieles Frescas de Cabra	2.5	11
Pieles de Conejo	300	20

LECHE

	Rendimiento por hembra lechera	Coeficientes de extracción	Desperdicios del suministro
	KG	%	%
Leche de Vaca,Ent,Fresca	1495		2
Mantequilla, Leche Vaca		4.6	
Leche Entera, Condensada		39	
Leche Entera,Evaporada		44	
Queso (Leche Ent. Vaca)		10	
Leche de Cabra	79		
Queso de Cabra		11	

HUEVOS

	Rendimiento por ponedora	Huevos incubados % de la producción	Peso medio de un huevo
--	-----------------------------	--	---------------------------

	KG	%	GR
Huevos de Gallina	8.9	10	50
LANA			
	Rendimiento por	Rendimiento en	
	oveja esquilada	lana limpia	
	KG	%	
Lana Grasienta	0.8	49	

SURINAME**CROPS AND DERIVED PRODUCTS**

	Seeding rates	Extraction rates	Waste of supply
	KG/HA	%	%
CEREALS			
Wheat			3
Flour of Wheat		74	5
Bran of Wheat		20	
Rice, Paddy	138		10
Rice, Husked		85	
Milled Paddy Rice		62	5.6
Bran of Rice		10	
Maize	20		2
ROOTS AND TUBERS			
Potatoes			5
Sweet Potatoes			5
Cassava			5
Roots and Tubers Nes			5
PULSES			
Peas, Dry			5
Pulses Nes			3
SUGAR CROPS			
Sugar Cane			2
Cane Sugar		10	
Sugar Refined		92	
Molasses		5	
Bagasse		25	
OIL-BEARING CROPS			
Soybeans	50		5
Groundnuts in Shell	90		5
Coconuts			1
Copra		20	
Oil of Coconuts		64	
Cake of Coconuts		35	
Palm Kernels		3.7	3
Oil of Palm		19	
Oil of Palm Kernels		47	
Cake of Palm Kernels		51	
VEGETABLES AND MELONS			
Cabbages			5
Tomatoes			15
Cucumbers and Gherkins			5
Onions, Dry			10
Beans, Green			5
Vegetables Fresh Nes			10

Watermelons	14		
FRUITS AND BERRIES			
Bananas	2		
Plantains	10		
Oranges	10		
Grapefruit and Pomelo	14		
Citrus Fruit Nes	10		
Pineapples	5		
Fruit Fresh Nes	14		
STIMULANTS AND BEVERAGES			
Coffee, Green	3		
Cocoa Paste	80		
Cocoa Husks+Shell	20		
Cocoa Butter	47		
Cocoa Powder and Cake	53		
LIVESTOCK NUMBERS			
	Birth rate	Take-off rate	
	%	%	
Cattle		14	
Sheep		33	
Goats		39	
Pigs		66	
Chickens		82	
LIVESTOCK PRODUCTS			
MEAT			
	Average	Average	Carcass weight as
	live weight	carcass weight	% of live weight
	KG or GR/AN	KG or GR/AN	%
Cattle	274	144	52
Sheep	25	12	48
Goats	22	10	45
Pigs	90	60	66
Chickens	1722	1686	97
Ducks		1400	
EDIBLE OFFALS			
	Yield per	Offals content	
	animal	of live weight	
	KG	%	
Offals of Cattle, Edible	21	7.6	
Offals of Sheep, Edible	3.5	14	
Offals of Goats, Edible	2.5	11	
Offals of Pigs, Edible	4	4.4	
SLAUGHTER FATS			
	Yield per	Fats content	
	animal	of live weight	

	KG	%	
Fat of Cattle	5	1.8	
Fat of Sheep	0.5	2	
Fat of Goats	0.4	1.8	
Fat of Pigs	8	8.9	
HIDES AND SKINS			
	Average fresh	Hides content	
	weight per piece	of live weight	
	KG or GR	%	
Cattle Hides, Fresh	21	7.6	
Sheepskins, Fresh	3	12	
Goatskins, Fresh	2.5	11	
MILK			
	Yield per	Extraction rates	Waste of supply
	milking animal		
	KG	%	%
Cow Milk, Whole, Fresh	1669		5
Butter of Cow Milk		4	
EGGS			
	Yield per	Hatching eggs as	Average weight
	layer	% of production	of an egg
	KG	%	GR
Hen Eggs	3.7	8.4	50
HONEY			
	Honey yield		
	per beehive		
	KG		
Honey	20		

URUGUAY

CULTIVOS Y PRODUCTOS DERIVADOS

	Densidad de siembra KG/HA	Coeficientes de extracción %	Desperdicios del suministro %
CEREALES			
Trigo	109		5.3
Harina de Trigo		72	
Salvado de Trigo		25	
Fecula de Trigo		85	
Gluten de Trigo		10	
Arroz en Cáscara	140		2
Arroz Descascarado		80	
Arroz Elaborado		67	
Salvado de Arroz		10	
Cebada	109		1.6
Malta de Cebada		70	
Maíz	35		5
Harina de Maíz		63	
Salvado de Maíz		30	
Avena	104		5
Avena Molida		45	
Salvado de Avena		30	
Sorgo	34		5.5
Alpiste	40		10
RAÍCES Y TUBÉRCULOS			
Patatas	1050		10
Batatas (Camotes)	269		10
LEGUMBRES SECAS			
Frijoles Secos	65		10
Habas Secas	120		10
Guisantes Secos	80		10
Garbanzos			5
Lentejas			5
CULTIVOS AZUCAREROS			
Azúcar Caña (En Bruto)		10	
Azúcar Remolacha (Bruto)		13	
Azúcar Refinada		92	
Melazas		3.7	
Pulpa de Remolacha Seca		6	
Bagazo		25	
CULTIVOS OLEÍFEROS			
Soja	90		5
Aceite de Soja		17	
Tortas de Soja		75	
Maní Con Cáscara	90		5

Maní Sin Cáscara	70	
Aceite de Maní	41	
Tortas de Maní	57	
Aceitunas		10
Semilla de Girasol	10	5
Aceite de Girasol	39	
Tortas de Girasol	58	
Semilla de Algodón	62	
Aceite de Algodón	18	
Tortas de Algodón	45	
Linaza	55	4
Aceite de Linaza	34	
Tortas de Linaza	65	
HORTALIZAS Y MELONES		
Coles		15
Tomates		15
Calabazas, Todas Clases		15
Pimientos Frescos		14
Cebollas Secas		15
Ajos		14
Frijol Verde		15
Zanahorias		15
Maíz Verde		15
Hortalizas Frescas Nep		15
Hortalizas Congeladas	90	
Sandías		10
Cantalupos y Melones		10
FRUTAS Y BAYAS		
Bananos		15
Naranjas		10
Jugo de Naranjas	40	
Jugo de naranjas Concent	6.6	
Tang.Mand.Clement.Satsma		10
Jugo de Tangerinas	40	
Limonos y Limas		10
Jugo de Limones Concentr	13	
Toronjas y Pomelos		10
Jugo de Toronja Concentr	13	
Manzanas		10
Peras		10
Membrillos		10
Melocotones y Nectarinas		10
Ciruelas		10
Uvas		0.5
Vino	77	
Frutas Frescas Nep		10
ESTIMULANTES Y BEBIDAS		
Extractos de Café	33	
Pasta de Cacao	80	
Cásc+Resid Cacao	20	
Manteca de Cacao	47	
Cacao en Polvo	53	

Chocolate y Otr Prep	470
OTROS CULTIVOS	
Fibra de Algodón	32
Borra de Algodón	5

GANADERÍA

	Coeficiente de natalidad	Coeficiente de matanzas
	%	%
Ganado vacuno	68	15
Ovinos	57	18
Cerdos		107
Gallinas		369
Pavos		101
Conejos		524

PRODUCTOS PECUARIOS**CARNE**

	Peso medio en vivo	Peso medio de la canal	Peso de la canal % peso en vivo
	KG o GR/AN	KG o GR/AN	%
Ganado vacuno	441	233	52
Ovinos	33	15	48
Cerdos	108	77	71
Gallinas	1300	1000	76
Patos		1200	
Gansos		2500	
Pavos	3500	3000	85
Caballos	420	201	47
Conejos	1900	1500	78

DESPOJOS COMESTIBLES

	Rendimiento por animal	Contenido de despojos en el peso vivo
	KG	%
Despojos Comest Vacunos	33	7.6
Despojos Comestib Ovinos	3.7	11
Despojos Comestibl Cerdo	6.6	6.1
Despojos de Caballo	25	6

GRASAS DE MATADERO

	Rendimiento por animal	Contenido de grasas en el peso vivo
	KG	%
Grasas de Vacunos	13	3
Grasas de Ovinos	1.1	3.3
Grasas de Cerdo	7	6.5

CUEROS Y PIELES

	Peso medio por pieza fresca KG o GR	Contenido de pieles en el peso vivo %
Cueros Frescos Vacunos	31	7
Pieles Frescas de Oveja	3.5	10
Cueros Frescos d Caballo	30	7.1
Pieles de Conejo	400	21

LECHE

	Rendimiento por hembra lechera KG	Coeficientes de extracción %	Desperdicios del suministro %
Leche de Vaca,Ent,Fresca	1780		5
Crema/Nata Fresca		9	
Mantequilla, Leche Vaca		4	
Leche Entera,Evaporada		33	
Leche Vaca,Ent. Polvo		12	
Queso (Leche Ent. Vaca)		12	

HUEVOS

	Rendimiento por ponedora KG	Huevos incubados % de la producción %	Peso medio de un huevo GR
Huevos de Gallina	7.4	10	54

LANA

	Rendimiento por oveja esquilada KG	Rendimiento en lana limpia %
Lana Grasienta	3.8	56

MIEL

	Rendimiento en miel por colmena KG
Miel	21

VENEZUELA

CULTIVOS Y PRODUCTOS DERIVADOS

	Densidad de siembra KG/HA	Coeficientes de extracción %	Desperdicios del suministro %
CEREALES			
Trigo	70		2
Harina de Trigo		74	1
Salvado de Trigo		20	1
Germen Trigo		3	1
Arroz en Cáscara	109		13
Arroz Descascarado		85	
Arroz Elaborado		64	0.9
Salvado de Arroz		12	1
Malta de Cebada			1.1
Maíz	3.5		9.8
Germen de Maíz		15	
Harina de Maíz		65	1
Salvado de Maíz		15	1.8
Aceite de Maíz		19	
Tortas Oleag de Maíz		80	
Harina de Centeno		82	
Salvado de Centeno		15	
Avena			2
Avena Molida		45	
Salvado de Avena		15	
Sorgo	25		16
RAÍCES Y TUBÉRCULOS			
Patatas	1350		5
Batatas (Camotes)			10
Yuca (Mandioca)			26
Yuca Seca		33	
Yautia Malanga			14
Ñame	500		
Tubérculos+Raíces Nep			9.5
LEGUMBRES SECAS			
Frijoles Secos	28		1.9
Guisantes Secos	21		2.5
Garbanzos			2
Guandues	32		2
Lentejas			2
CULTIVOS AZUCAREROS			
Azúcar Caña (En Bruto)		8.1	
Azúcar No Centrifugada		10	
Azúcar Refinada		94	0.1
Melazas		4.8	

Bagazo		25	
CULTIVOS OLEÍFEROS			
Soja	54		1.1
Aceite de Soja		16	
Tortas de Soja		77	
Maní Con Cáscara			5.2
Maní Sin Cáscara		67	
Aceite de Maní		45	
Tortas de Maní		50	
Cocos			23
Copra		14	1
Aceite de Copra		60	
Tortas de Copra		35	
Palma Aceitera			1.1
Almendras de Palma		4	
Aceite de Palma		20	
Aceite de Almendras Palm		45	
Tortas de Almendras Palm		50	
Semilla de Girasol			1
Aceite de Girasol		44	
Tortas de Girasol		50	
Semilla de Sésamo			0.6
Aceite de Sésamo		48	
Tortas de Sésamo		50	
Semilla de Algodón	24	59	
Aceite de Algodón		15	
Tortas de Algodón		45	
Aceite de Linaza		36	
Tortas de Linaza		64	
HORTALIZAS Y MELONES			
Coles			9
Lechugas			30
Tomates			19
Pasta de Tomates		17	
Tomates Pelados		38	
Coliflores			10
Pepinos y Pepinillos			10
Berenjenas			10
Pimientos Frescos			19
Cebollas Secas			11
Ajos			12
Frijol Verde S Desgranar			15
Zanahorias			15
Hortalizas Frescas Nep			24
Jugo de Hortalizas		60	
Sandías			19
FRUTAS Y BAYAS			
Bananos			14
Plátanos			10
Naranjas			11
Jugo de Naranjas		38	
Tang.Mand.Clement.Satsma			11

Limones y Limas		11	
Toronjas y Pomelos		11	
Jugo de Toronja	45		
Manzanas		10	
Jugo Manzana No Concentr	70		
Peras		10	
Cerezas		10	
Melocotones y Nectarinas		11	
Fresas		10	
Uvas		14	
Mangos		14	
Aguacates		14	
Piñas		14	
Piñas en Lata	60		
Jugo de Piña	25		
Papayas		13	
Fruta Tropic Fresca Nep		15	
Frutas Frescas Nep		14	
ESTIMULANTES Y BEBIDAS			
Café Verde		0.9	
Café Tostado	80		
Cacao en Grano		0.3	
Pasta de Cacao	77		
Cásc+Resid Cacao	20		
Manteca de Cacao	47		
Cacao en Polvo	51		
OTROS CULTIVOS			
Fibra de Algodón	35		
Desperdicios de Algodón	2		
Borra de Algodón	8		
GANADERÍA			
	Coeficiente	Coeficiente	
	de natalidad	de matanzas	
	%	%	
Ganado vacuno		12	
Ovinos		18	
Caprinos		25	
Cerdos		53	
Gallinas		310	
PRODUCTOS PECUARIOS			
CARNE			
	Peso medio	Peso medio	Peso de la canal
	en vivo	de la canal	% peso en vivo
	KG o GR/AN	KG o GR/AN	%
Ganado vacuno	416	208	49
Ovinos	30	13	45
Caprinos	20	9.3	46
Cerdos	75	60	80

Gallinas	2066	1656	80
DESPOJOS COMESTIBLES			
	Rendimiento por animal	Contenido de despojos en el peso vivo	
	KG	%	
Despojos Comest Vacunos	30	7.2	
Despojos Comestib Ovinos	2.3	7.5	
Despojos Comestib Cabra	1.3	6.3	
Despojos Comestibl Cerdo	5	6.6	
GRASAS DE MATADERO			
	Rendimiento por animal	Contenido de grasas en el peso vivo	
	KG	%	
Grasas de Vacunos	7	1.7	
Grasas de Ovinos	0.4	1.3	
Grasas de Cabra	0.2	1	
Grasas de Cerdo	3.3	4.3	
CUEROS Y PIELES			
	Peso medio por pieza fresca	Contenido de pieles en el peso vivo	
	KG o GR	%	
Cueros Frescos Vacunos	25	6	
Pieles Frescas de Oveja	2.2	7.1	
Pieles Frescas de Cabra	0.8	3.9	
LECHE			
	Rendimiento por hembra lechera	Coeficientes de extracción	Desperdicios del suministro
	KG	%	%
Leche de Vaca,Ent,Fresca	1185		1.6
Crema/Nata Fresca		32	
Mantequilla, Leche Vaca		4.5	
Leche Entera, Condensada		38	
Leche Vaca,Ent. Polvo		11	
Queso (Leche Ent. Vaca)		12	
HUEVOS			
	Rendimiento por ponedora	Huevos incubados % de la producción	Peso medio de un huevo
	KG	%	GR
Huevos de Gallina	12	15	55
MIEL			
	Rendimiento en miel por colmena		
	KG		
Miel	30		

ARMENIA**CROPS AND DERIVED PRODUCTS**

	Seeding rates KG/HA	Extraction rates %	Waste of supply %
CEREALS			
Wheat	288		9
Flour of Wheat		78	1
Bran of Wheat		17	
Germ of Wheat		3	
Rice, Paddy			9
Rice, Husked		80	
Barley	230		9
Maize	50		9
Oats	200		9
Cereals Nes	261		9
ROOTS AND TUBERS			
Potatoes	4000		6
PULSES			
Beans, Dry	120		7.5
Pulses Nes	120		7.5
SUGAR CROPS			
Sugar Refined		92	
NUTS			
Almonds			5
VEGETABLES AND MELONS			
Cabbages	0.5		10
Tomatoes	1		2.6
Peeled Tomatoes		80	
Cauliflower	0.5		19
Cucumbers and Gherkins	3		6.3
Onions, Dry			4
Garlic	900		6.6
Peas, Green			11
Carrots	7		6.9
Vegetables Fresh Nes			4.2
Watermelons	4		3
FRUITS AND BERRIES			
Apples			5.5
Applejuice Concentrated		62	
Pears			18
Apricots			5.5
Peaches and Nectarines			5.5
Plums			7.4
Stone Fruit Nes, Fresh			5

Grapes			4.5
Wine	72		
LIVESTOCK NUMBERS			
	Birth rate	Take-off rate	
	%	%	
Cattle	73	32	
Sheep	82	31	
Goats	80	30	
Pigs	1200	66	
Chickens		159	
Rabbits		51	
LIVESTOCK PRODUCTS			
MEAT			
	Average	Average	Carcass weight as
	live weight	carcass weight	% of live weight
	KG or GR/AN	KG or GR/AN	%
Cattle	265	140	53
Sheep	33	15	45
Goats	30	13	43
Pigs	91	70	76
Chickens	1631	1255	76
Rabbits	2149	1653	76
EDIBLE OFFALS			
	Yield per	Offals content	
	animal	of live weight	
	KG	%	
Offals of Cattle, Edible	26	10	
Offals of Sheep, Edible	3.3	10	
Offals of Goats, Edible	2.1	6.8	
Offals of Pigs, Edible	11	12	
SLAUGHTER FATS			
	Yield per	Fats content	
	animal	of live weight	
	KG	%	
Fat of Cattle	4.5	1.7	
Fat of Sheep	0.5	1.6	
Fat of Goats	0.6	2	
Fat of Pigs	5.5	6	
HIDES AND SKINS			
	Average fresh	Hides content	
	weight per piece	of live weight	
	KG or GR	%	
Cattle Hides, Fresh	19	7.2	
Sheepskins, Fresh	2	6.1	

Goatskins, Fresh	2.3	7.7	
Rabbit Skins	400	18	
MILK			
	Yield per	Extraction rates	Waste of supply
	milking animal		
	KG	%	%
Cow Milk, Whole, Fresh	1670		
Butter of Cow Milk		4.3	
Cheese (Whole Cow Milk)		12	
Cheese of Sheep Milk		17	
EGGS			
	Yield per	Hatching eggs as	Average weight
	layer	% of production	of an egg
	KG	%	GR
Hen Eggs		3.4	50
Eggs Excl Hen			64
WOOL			
	Yield per	Clean yield of	
	sheep shorn	greasy wool	
	KG	%	
Wool, Greasy	2.4	56	
HONEY			
	Honey yield		
	per beehive		
	KG		
Honey	25		

AFGHANISTAN**CROPS AND DERIVED PRODUCTS**

	Seeding rates	Extraction rates	Waste of supply
	KG/HA	%	%
CEREALS			
Wheat	85		1.9
Flour of Wheat		85	
Bran of Wheat		12	
Rice, Paddy	65		5
Milled Paddy Rice		72	
Bran of Rice		8	
Barley	120		5
Maize	45		3
Flour of Maize		85	
Bran of Maize		13	
Millet	30		5
Flour of Millet		80	
Bran of Millet		18	
ROOTS AND TUBERS			
Potatoes	1000		2.9
PULSES			
Pulses Nes	60		3
SUGAR CROPS			
Cane Sugar		10	
Beet Sugar		10	
Sugar Refined		92	
Molasses		5	
Beet Pulp,Dry		7	
Bagasse		25	
NUTS			
Almonds Shelled		50	
Walnuts Shelled		50	
OIL-BEARING CROPS			
Olives			2
Oil of Olive		12	
Sunflower Seed	30		
Oil of Sunflower Seed		25	
Cake of Sunflower Seed		70	
Olive Residues		85	
Sesame Seed	15		3
Oil of Sesame Seed		40	
Cake of Sesame Seed		53	
Cottonseed	35	66	
Oil of Cotton Seed		18	
Cake of Cotton Seed		45	

Linseed	30		3
Oil of Linseed		34	
Cake of Linseed		64	
VEGETABLES AND MELONS			
Vegetables Fresh Nes			10
Vegetables Dehydrated		20	
Watermelons			15
Cantaloupes+Oth Melons			15
FRUITS AND BERRIES			
Oranges			5
Citrus Fruit Nes			5
Apples			5
Pears			5
Apricots			3
Dry Apricots		30	
Peaches and Nectarines			5
Plums			5
Plums, Dried (Prunes)		25	
Stone Fruit Nes, Fresh			5
Berries Nes			10
Grapes			5
Raisins		25	
Figs			10
Figs, Dried		25	
Fruit Fresh Nes			8
OTHER CROPS			
Cotton Lint		33	
LIVESTOCK NUMBERS			
	Birth rate	Take-off rate	
	%	%	
Cattle		35	
Sheep		50	
Goats		63	
Chickens		236	
LIVESTOCK PRODUCTS			
MEAT			
	Average	Average	Carcass weight as
	live weight	carcass weight	% of live weight
	KG or GR/AN	KG or GR/AN	%
Cattle	230	122	53
Sheep	32	15	48
Goats	33	16	49
Chickens	1080	800	74
Camels	360	180	50
EDIBLE OFFALS			
	Yield per	Offals content	

	animal	of live weight	
	KG	%	
Offals of Cattle, Edible	21	9.3	
Offals of Sheep, Edible	3.2	9.8	
Offals of Goats, Edible	3.2	9.5	
Offals of Camel, Edible	27	7.5	
SLAUGHTER FATS			
	Yield per animal	Fats content of live weight	
	KG	%	
Fat of Cattle	3.1	1.3	
Fat of Sheep	0.9	2.7	
Fat of Goats	0.6	1.8	
Fat of Camels	12	3.5	
HIDES AND SKINS			
	Average fresh weight per piece	Hides content of live weight	
	KG or GR	%	
Cattle Hides, Fresh	20	8.7	
Sheepskins, Fresh	2.5	7.6	
Goatskins, Fresh	2.5	7.4	
Camel Hides, Fresh	30	8.3	
MILK			
	Yield per milking animal	Extraction rates	Waste of supply
	KG	%	%
Cow Milk, Whole, Fresh	394		
Butter of Cow Milk		5	
Sheep Milk	30		
Butter+Ghee (Sheep Milk)		5	
Cheese of Sheep Milk		20	
Goat Milk	46		
Cheese of Goat Milk		15	
Camel Milk	300		
EGGS			
	Yield per layer	Hatching eggs as % of production	Average weight of an egg
	KG	%	GR
Hen Eggs	2.6	8.5	50
WOOL			
	Yield per sheep shorn	Clean yield of greasy wool	
	KG	%	
Wool, Greasy	1.1	55	

AZERBAIJAN**CROPS AND DERIVED PRODUCTS**

	Seeding rates	Extraction rates	Waste of supply
	KG/HA	%	%
CEREALS			
Wheat	220		2.2
Flour of Wheat		75	0.8
Bran of Wheat		23	
Germ of Wheat		2	5
Rice, Paddy	118		3
Milled Paddy Rice		67	2
Bran of Rice		8	
Barley	180		4.1
Pot Barley		65	2
Bran of Barley		26	
Malt of Barley		77	
Maize	30		3
Rye	177		3
Oats	214		3
ROOTS AND TUBERS			
Potatoes	741		1.7
NUTS			
Almonds			5
Almonds Shelled		50	
Hazelnuts Shelled		50	
OIL-BEARING CROPS			
Soybeans			5
Cottonseed	50	62	
Oil of Cotton Seed		18	
Cake of Cotton Seed		43	
VEGETABLES AND MELONS			
Cabbages			6.2
Tomatoes			7.9
Tomatojuice Concentrated		60	
Tomato Paste		40	
Peeled Tomatoes		80	
Cucumbers and Gherkins			8.1
Eggplants			7.8
Chillies+Peppers, Green			5
Onions, Dry			5.5
Garlic			5
Carrots			17
Vegetables Fresh Nes			10
Vegetables Prepared Nes		65	
Vegetables Frozen		100	

Watermelons	5		
FRUITS AND BERRIES			
Oranges	8.2		
Apples	9		
Applejuice Single Streng	70		
Pears	13		
Apricots	9.5		
Peaches and Nectarines	9.2		
Plums	10		
Grapes	10		
Grape Juice	75		
Must of Grapes	75		
Wine	51		
Fruit Fresh Nes	8		
OTHER CROPS			
Cotton Lint	31		
Cotton Waste	4		
Cotton Linter	6		
LIVESTOCK NUMBERS			
	Birth rate	Take-off rate	
	%	%	
Cattle	16		
Sheep	38		
Pigs	69		
Chickens	91		
LIVESTOCK PRODUCTS			
MEAT			
	Average	Average	Carcass weight as
	live weight	carcass weight	% of live weight
	KG or GR/AN	KG or GR/AN	%
Cattle	192	112	58
Sheep	38	18	47
Pigs	97	71	73
Chickens	1896	1365	72
EDIBLE OFFALS			
	Yield per	Offals content	
	animal	of live weight	
	KG	%	
Offals of Cattle, Edible	32	17	
Offals of Sheep, Edible	2	5.3	
Offals of Pigs, Edible	5	5.2	
SLAUGHTER FATS			
	Yield per	Fats content	
	animal	of live weight	
	KG	%	

Fat of Cattle	5.1	2.7	
Fat of Sheep	0.7	1.8	
Fat of Pigs	5	5.2	
HIDES AND SKINS			
	Average fresh	Hides content	
	weight per piece	of live weight	
	KG or GR	%	
Cattle Hides, Fresh	19	9.9	
Sheepskins, Fresh	2	5.3	
MILK			
	Yield per	Extraction rates	Waste of supply
	milking animal		
	KG	%	%
Cow Milk, Whole, Fresh	1062		
Butter of Cow Milk		3.6	
Cheese (Whole Cow Milk)		12	
EGGS			
	Yield per	Hatching eggs as	Average weight
	layer	% of production	of an egg
	KG	%	GR
Hen Eggs	7.3	3.9	60
Eggs Excl Hen			65
WOOL			
	Yield per	Clean yield of	
	sheep shorn	greasy wool	
	KG	%	
Wool, Greasy	2	59	

BAHRAIN**CROPS AND DERIVED PRODUCTS**

Seeding rates	Extraction rates	Waste of supply
KG/HA	%	%

CEREALS

Wheat		0.2
-------	--	-----

Flour of Wheat	75	0.2
----------------	----	-----

Bran of Wheat	20	
---------------	----	--

Milled Paddy Rice		0.2
-------------------	--	-----

ROOTS AND TUBERS

Potatoes		0.5
----------	--	-----

Sweet Potatoes		0.9
----------------	--	-----

VEGETABLES AND MELONS

Cabbages		3
----------	--	---

Lettuce		5
---------	--	---

Tomatoes		1
----------	--	---

Cauliflower		3
-------------	--	---

Pumpkins, Squash, Gourds		3
--------------------------	--	---

Cucumbers and Gherkins		3
------------------------	--	---

Eggplants		5
-----------	--	---

Chillies+Peppers, Green		5
-------------------------	--	---

Onions, Dry		0.5
-------------	--	-----

Carrots		5
---------	--	---

Vegetables Fresh Nes		1
----------------------	--	---

Watermelons		2
-------------	--	---

Cantaloupes+Oth Melons		2
------------------------	--	---

FRUITS AND BERRIES

Bananas		1
---------	--	---

Oranges		1
---------	--	---

Lemons and Limes		1
------------------	--	---

Apples		1
--------	--	---

Pears		1
-------	--	---

Stone Fruit Nes, Fresh		1
------------------------	--	---

Berries Nes		1
-------------	--	---

Grapes		1
--------	--	---

Dates		1
-------	--	---

Fruit Fresh Nes		1
-----------------	--	---

STIMULANTS AND BEVERAGES

Tea		0.5
-----	--	-----

LIVESTOCK NUMBERS

Birth rate	Take-off rate
%	%

Cattle	53
Sheep	24
Goats	393
Chickens	80

LIVESTOCK PRODUCTS**MEAT**

	Average live weight KG or GR/AN	Average carcass weight KG or GR/AN	Carcass weight as % of live weight %
Cattle	240	100	41
Sheep	36	18	50
Goats	30	18	62
Chickens	1500	1094	72
Camels	320	212	66

EDIBLE OFFALS

	Yield per animal KG	Offals content of live weight %
Offals of Cattle, Edible	24	10
Offals of Sheep, Edible	3	8.3
Offals of Goats, Edible	2.5	8.3

SLAUGHTER FATS

	Yield per animal KG	Fats content of live weight %
Fat of Cattle	3.6	1.5
Fat of Sheep	1	2.8
Fat of Goats	0.7	2.3

HIDES AND SKINS

	Average fresh weight per piece KG or GR	Hides content of live weight %
Cattle Hides, Fresh	20	8.3
Sheepskins, Fresh	2.8	7.8
Goatskins, Fresh	2.5	8.3

MILK

	Yield per milking animal KG	Extraction rates %	Waste of supply %
Cow Milk, Whole, Fresh	2550		1
Sheep Milk	112		
Goat Milk	118		

EGGS

	Yield per layer	Hatching eggs as % of production	Average weight of an egg
--	--------------------	-------------------------------------	-----------------------------

	KG	%	GR
Hen Eggs	10	6.9	49

BANGLADESH**CROPS AND DERIVED PRODUCTS**

	Seeding rates	Extraction rates	Waste of supply
	KG/HA	%	%
CEREALS			
Wheat	100		2
Flour of Wheat		90	2
Bran of Wheat		8	
Rice, Paddy	80		5
Milled Paddy Rice		67	
Bran of Rice		8	
Oil of Rice Bran		14	
Cake of Rice Bran		80	
Barley	69		10
Maize	60		5
Millet	19		
Sorghum	29		5
ROOTS AND TUBERS			
Potatoes	1000		10
Sweet Potatoes			10
PULSES			
Beans, Dry	40		5
Chick-Peas	50		5
Pigeon Peas	29		5
Lentils	29		5
Pulses Nes			5
Flour of Pulses		70	
Bran of Pulses		25	
SUGAR CROPS			
Sugar Cane			0.8
Cane Sugar		9.1	
Sugar (Noncentrifugal)		10	
Sugar Refined		92	
Molasses		3.6	
Bagasse		32	
OIL-BEARING CROPS			
Groundnuts in Shell	129		2
Groundnuts Shelled		70	
Oil of Groundnuts		46	
Cake of Groundnuts		54	
Coconuts			2
Copra		18	
Oil of Coconuts		62	
Cake of Coconuts		35	
Castor Beans	14		3

Oil of Castor Beans		40	
Rapeseed	14		3
Oil of Rapeseed		30	
Cake of Rapeseed		62	
Sesame Seed	15		2
Oil of Sesame Seed		40	
Cake of Sesame Seed		54	
Cottonseed	34	66	2
Oil of Cotton Seed		15	
Cake of Cotton Seed		50	
Linseed	25		2
Oil of Linseed		35	
Cake of Linseed		63	
VEGETABLES AND MELONS			
Cabbages			10
Lettuce			10
Spinach			10
Tomatoes			10
Cauliflower			10
Pumpkins, Squash, Gourds			10
Cucumbers and Gherkins			10
Onions, Dry			5
Garlic			5
Beans, Green			10
Vegetables Fresh Nes			10
Vegetables Prepared Nes		80	
Cantaloupes+Oth Melons			10
FRUITS AND BERRIES			
Bananas			10
Oranges			5
Oranjuice Single-Strengt		65	
Tang.Mand.Clement.Satsma			5
Lemons and Limes			5
Grapefruit and Pomelo			5
Berries Nes			5
Mangoes			10
Pineapples			10
Pineapples, Canned		50	
Pineapplejuice Sing-Stre		20	
Papayas			10
Fruit Tropical Fresh Nes			10
Fruit Fresh Nes			10
STIMULANTS AND BEVERAGES			
Tea			2
OTHER CROPS			
Cotton Lint		33	
Cotton Linter		10	
LIVESTOCK NUMBERS			
Birth rate		Take-off rate	
%		%	

Cattle	10		
Buffaloes	5.1		
Sheep	27		
Goats	49		
Chickens	98		
LIVESTOCK PRODUCTS			
MEAT			
	Average	Average	Carcass weight as
	live weight	carcass weight	% of live weight
	KG or GR/AN	KG or GR/AN	%
Cattle	130	60	46
Buffaloes	155	74	48
Sheep	15	7.1	47
Goats	14	7	49
Chickens	1000	726	72
Ducks		1000	
EDIBLE OFFALS			
	Yield per	Offals content	
	animal	of live weight	
	KG	%	
Offals of Cattle, Edible	12	9.2	
Offals of Buffalo,Edible	16	10	
Offals of Sheep, Edible	1.2	7.8	
Offals of Goats, Edible	2	14	
SLAUGHTER FATS			
	Yield per	Fats content	
	animal	of live weight	
	KG	%	
Fat of Cattle	2	1.5	
Fat of Buffalo	3.5	2.3	
Fat of Sheep	0.5	3.2	
Fat of Goats	0.5	3.6	
HIDES AND SKINS			
	Average fresh	Hides content	
	weight per piece	of live weight	
	KG or GR	%	
Cattle Hides, Fresh	10	7.7	
Buffalo Hides, Fresh	30	19	
Sheepskins, Fresh	1.4	9.1	
Goatskins, Fresh	2	14	
MILK			
	Yield per	Extraction rates	Waste of supply
	milking animal		
	KG	%	%
Cow Milk, Whole, Fresh	205		5

Butter of Cow Milk	7.3		
Ghee (From Cow Milk)	5		
Cheese (Whole Cow Milk)	12		
Buffalo Milk	406		
Ghee (From Buffalo Milk)	5		
Sheep Milk	70		
Goat Milk	80		
EGGS			
	Yield per	Hatching eggs as	Average weight
	layer	% of production	of an egg
	KG	%	GR
Hen Eggs	1.7	10	46
Eggs Excl Hen	3.5		46
WOOL			
	Yield per	Clean yield of	
	sheep shorn	greasy wool	
	KG	%	
Wool, Greasy	1.2	60	

BHUTAN**CROPS AND DERIVED PRODUCTS**

	Seeding rates KG/HA	Extraction rates %	Waste of supply %
CEREALS			
Wheat	80		10
Flour of Wheat		90	
Bran of Wheat		8	
Rice, Paddy	80		10
Milled Paddy Rice		72	
Bran of Rice		8	
Barley	95		10
Malt of Barley		80	
Maize	22		10
Flour of Maize		90	
Bran of Maize		8	
Millet	12		10
Flour of Millet		95	
Bran of Millet		3	
Buckwheat	80		10
Flour of Buckwheat		60	
Bran of Buckwheat		35	
ROOTS AND TUBERS			
Potatoes	1000		10
Roots and Tubers Nes			15
PULSES			
Pulses Nes	30		5
SUGAR CROPS			
Sugar Cane			5
OIL-BEARING CROPS			
Soybeans			5
Mustard Seed	6		5
Oil of Mustard Seed		33	
VEGETABLES AND MELONS			
Chillies+Peppers, Green			10
Vegetables Fresh Nes			10
FRUITS AND BERRIES			
Apples			10
Fruit Fresh Nes			10

LIVESTOCK NUMBERS

	Birth rate %	Take-off rate %
--	-----------------	--------------------

Cattle	11
Buffaloes	20
Sheep	38
Goats	41
Pigs	43
Chickens	78

LIVESTOCK PRODUCTS**MEAT**

	Average live weight KG or GR/AN	Average carcass weight KG or GR/AN	Carcass weight as % of live weight %
Cattle	170	85	50
Buffaloes	170	85	50
Sheep	22	10	45
Goats	20	9	45
Pigs	59	36	62
Chickens	1000	700	70

EDIBLE OFFALS

	Yield per animal KG	Offals content of live weight %
Offals of Cattle, Edible	17	10
Offals of Buffalo, Edible	17	10
Offals of Sheep, Edible	2	9.1
Offals of Goats, Edible	2	10
Offals of Pigs, Edible	4	6.8

SLAUGHTER FATS

	Yield per animal KG	Fats content of live weight %
Fat of Cattle	2.5	1.5
Fat of Buffalo	2.5	1.5
Fat of Sheep	0.4	1.8
Fat of Goats	0.4	2
Fat of Pigs	2.8	4.7

HIDES AND SKINS

	Average fresh weight per piece KG or GR	Hides content of live weight %
Cattle Hides, Fresh	18	10
Buffalo Hides, Fresh	18	10
Sheepskins, Fresh	3.5	15
Goatskins, Fresh	2.5	12

MILK

	Yield per milking animal	Extraction rates	Waste of supply
--	-----------------------------	------------------	-----------------

	KG	%	%
Cow Milk, Whole, Fresh	257		5
Cheese (Whole Cow Milk)		15	
Buffalo Milk	400		
Goat Milk	25		
EGGS			
	Yield per	Hatching eggs as	Average weight
	layer	% of production	of an egg
	KG	%	GR
Hen Eggs	2	26	41
WOOL			
	Yield per	Clean yield of	
	sheep shorn	greasy wool	
	KG	%	
Wool, Greasy	0.9	50	

BRUNEI DARUSSALAM**CROPS AND DERIVED PRODUCTS**

	Seeding rates	Extraction rates	Waste of supply
	KG/HA	%	%

CEREALS

Rice, Paddy	40		5
-------------	----	--	---

Milled Paddy Rice		68	
-------------------	--	----	--

Bran of Rice		8	
--------------	--	---	--

Flour of Maize		80	
----------------	--	----	--

Bran of Maize		15	
---------------	--	----	--

ROOTS AND TUBERS

Potatoes			10
----------	--	--	----

Sweet Potatoes			10
----------------	--	--	----

Cassava			2
---------	--	--	---

Roots and Tubers Nes			5
----------------------	--	--	---

OIL-BEARING CROPS

Coconuts			10
----------	--	--	----

VEGETABLES AND MELONS

Vegetables Fresh Nes			10
----------------------	--	--	----

FRUITS AND BERRIES

Bananas			15
---------	--	--	----

Oranges			10
---------	--	--	----

Lemons and Limes			10
------------------	--	--	----

Pineapples			10
------------	--	--	----

Fruit Fresh Nes			10
-----------------	--	--	----

LIVESTOCK NUMBERS

	Birth rate	Take-off rate
	%	%

Cattle		12
--------	--	----

Buffaloes		10
-----------	--	----

Goats		10
-------	--	----

Pigs		84
------	--	----

Chickens		396
----------	--	-----

LIVESTOCK PRODUCTS**MEAT**

	Average	Average	Carcass weight as
	live weight	carcass weight	% of live weight
	KG or GR/AN	KG or GR/AN	%

Cattle	250	125	50
--------	-----	-----	----

Buffaloes	350	210	60
-----------	-----	-----	----

Goats	25	11	45
Pigs	56	35	62
Chickens	1900	1450	76
Ducks	2300	1610	70
EDIBLE OFFALS			
	Yield per	Offals content	
	animal	of live weight	
	KG	%	
Offals of Cattle, Edible	13	5.2	
Offals of Buffalo,Edible	16	4.6	
Offals of Goats, Edible	3.6	14	
Offals of Pigs, Edible	4	7.1	
SLAUGHTER FATS			
	Yield per	Fats content	
	animal	of live weight	
	KG	%	
Fat of Cattle	5	2	
Fat of Buffalo	5	1.4	
Fat of Goats	0.5	2	
Fat of Pigs	3	5.4	
HIDES AND SKINS			
	Average fresh	Hides content	
	weight per piece	of live weight	
	KG or GR	%	
Cattle Hides, Fresh	23	9.2	
Buffalo Hides, Fresh	28	8	
Goatskins, Fresh	6.8	27	
MILK			
	Yield per	Extraction rates	Waste of supply
	milking animal		
	KG	%	%
Buffalo Milk	200		
EGGS			
	Yield per	Hatching eggs as	Average weight
	layer	% of production	of an egg
	KG	%	GR
Hen Eggs	15	8.6	57

MYANMAR**CROPS AND DERIVED PRODUCTS**

	Seeding rates	Extraction rates	Waste of supply
	KG/HA	%	%
CEREALS			
Wheat	121		2
Flour of Wheat		70	
Bran of Wheat		22	5
Rice, Paddy	103		3
Milled Paddy Rice		63	
Bran of Rice		6	
Oil of Rice Bran		14	
Cake of Rice Bran		85	
Barley	35		
Malt of Barley		77	
Maize	15		2
Flour of Maize		85	
Bran of Maize		10	
Millet	17		2
Flour of Millet		85	
Bran of Millet		10	
Cereals Nes	19		5
ROOTS AND TUBERS			
Potatoes	1614		5
Sweet Potatoes			10
Cassava			10
PULSES			
Beans, Dry	39		2
Peas, Dry	39		2
Chick-Peas	39		2
Cow Peas, Dry	39		2
Pigeon Peas	39		
Lentils	39		3
Flour of Pulses		70	
Bran of Pulses		25	
SUGAR CROPS			
Sugar Cane			12
Cane Sugar		10	
Sugar (Noncentrifugal)		10	
Sugar Refined		90	
Molasses		1	
Bagasse		8	20
OIL-BEARING CROPS			
Soybeans	39		2
Groundnuts in Shell	168		5

Groundnuts Shelled	73		
Oil of Groundnuts	40		
Cake of Groundnuts	56		
Coconuts			3
Copra	16		
Oil of Coconuts	40		
Cake of Coconuts	50		
Sunflower Seed	9		
Oil of Sunflower Seed	30		
Cake of Sunflower Seed	67		
Sesame Seed	8		
Oil of Sesame Seed	45		
Cake of Sesame Seed	50		
Mustard Seed	16		2
Oil of Mustard Seed	31		
Cake of Mustard	64		
Cottonseed	60	40	8
Oil of Cotton Seed	17		
Cake of Cotton Seed	75		
VEGETABLES AND MELONS			
Onions, Dry			10
Garlic			2
Vegetables Fresh Nes			10
Vegetables Dehydrated	20		
Vegetables Pr by Vinegar	70		
Vegetables Prepared Nes	70		
FRUITS AND BERRIES			
Plantains			15
Fruit Fresh Nes			5
OTHER CROPS			
Cotton Lint	36		5
LIVESTOCK NUMBERS			
	Birth rate	Take-off rate	
	%	%	
Cattle	42	3	
Buffaloes	42	3	
Sheep	35	52	
Goats	35	52	
Pigs	82	48	
Chickens		356	
Turkeys		105	
LIVESTOCK PRODUCTS			
MEAT			
	Average	Average	Carcass weight as
	live weight	carcass weight	% of live weight
	KG or GR/AN	KG or GR/AN	%
Cattle	230	130	56

Buffaloes	300	147	49
Sheep	20	13	65
Goats	20	13	65
Pigs	90	68	75
Chickens	1420	1080	76
Ducks	1700	1270	75
Geese	3270	2450	75
Turkeys	3270	2450	75

EDIBLE OFFALS

	Yield per animal	Offals content of live weight
	KG	%
Offals of Cattle, Edible	24	10
Offals of Buffalo, Edible	34	11
Offals of Sheep, Edible	3	15
Offals of Goats, Edible	3	15
Offals of Pigs, Edible	3	3.3

SLAUGHTER FATS

	Yield per animal	Fats content of live weight
	KG	%
Fat of Cattle	3.6	1.6
Fat of Buffalo	5	1.7
Fat of Sheep	0.5	2.5
Fat of Goats	0.4	2
Fat of Pigs	4.5	5

HIDES AND SKINS

	Average fresh weight per piece	Hides content of live weight
	KG or GR	%
Cattle Hides, Fresh	19	8.3
Buffalo Hides, Fresh	20	6.7
Sheepskins, Fresh	2.5	13
Goatskins, Fresh	2.5	13

MILK

	Yield per milking animal	Extraction rates	Waste of supply
	KG	%	%
Cow Milk, Whole, Fresh	474		5
Butter of Cow Milk		4	
Buffalo Milk	392		
Sheep Milk	20		
Goat Milk	20		

EGGS

	Yield per layer	Hatching eggs as % of production	Average weight of an egg
	KG	%	GR

Hen Eggs	5.8	13	48
Eggs Excl Hen	5.2		52
WOOL			
	Yield per	Clean yield of	
	sheep shorn	greasy wool	
	KG	%	
Wool, Greasy	1	54	
HONEY			
	Honey yield		
	per beehive		
	KG		
Honey	22		

CHINA (MAINLAND)**CROPS AND DERIVED PRODUCTS**

	Seeding rates	Extraction rates	Waste of supply
	KG/HA	%	%
CEREALS			
Wheat	160		11
Flour of Wheat		75	1
Bran of Wheat		20	
Wheat Starch		75	
Wheat Gluten		8	
Rice, Paddy	140		8.8
Rice, Husked		79	
Milled Paddy Rice		67	8.5
Bran of Rice		8	
Oil of Rice Bran		15	
Cake of Rice Bran		80	
Rice Flour		80	
Barley	105		4
Pot Barley		60	1
Barley, Pearled		55	
Bran of Barley		20	
Barley Flour and Grits		43	
Malt of Barley		70	1
Maize	50		15
Germ of Maize		6	
Flour of Maize		80	2
Bran of Maize		9	
Oil of Maize		45	
Cake of Maize		50	
Maize Gluten		10	
Starch of Maize		70	
Rye	105		4.2
Flour of Rye		75	1
Bran of Rye		22	
Oats	85		4
Oats, Rolled		60	1
Bran of Oats		10	
Millet	35		4.1
Flour of Millet		80	1
Bran of Millet		15	
Sorghum	35		4.2
Flour of Sorghum		80	1
Bran of Sorghum		15	
Buckwheat	105		4.1
Flour of Buckwheat		75	1
Bran of Buckwheat		20	

Triticale	99	4.1
Flour of Triticale	75	1
Bran of Triticale	23	
ROOTS AND TUBERS		
Potatoes	820	5
Flour of Potatoes	20	
Potatoes, frozen	58	
Potato Offals	35	
Sweet Potatoes		42
Cassava		3
Cassava Tapioca	22	
Cassava Dried	35	
Cassava Starch	18	
Taro (Coco Yam)		5
PULSES		
Beans, Dry	80	3.1
Broad Beans, Dry	105	3
Peas, Dry	90	3.2
Lentils	147	3
Flour of Pulses	70	
Bran of Pulses	20	
SUGAR CROPS		
Cane Sugar	12	
Beet Sugar	11	
Sugar (Noncentrifugal)	8	
Sugar Refined	92	
Molasses	3.9	
Beet Pulp, Dry	5	
Bagasse	25	
NUTS		
Chestnuts		3
Pistachios		3
Cashew Nuts Shelled	25	
Almonds Shelled	30	
Walnuts Shelled	50	
Hazelnuts Shelled	50	
Preprd Nuts(Excl.Grnuts)	100	
OIL-BEARING CROPS		
Soybeans	105	3.1
Oil of Soya Beans	15	
Cake of Soya Beans	82	
Soya Sauce	350	
Groundnuts in Shell	89	4
Groundnuts Shelled	70	
Oil of Groundnuts	42	
Cake of Groundnuts	55	
Prepared Groundnuts	100	
Peanut Butter	95	
Coconuts		5
Coconuts, Dessicated	20	
Palm Kernels	7	
Oil of Palm	30	

Oil of Palm Kernels		48	
Cake of Palm Kernels		50	
Castor Beans	10		5
Oil of Castor Beans		45	
Sunflower Seed	12		3
Oil of Sunflower Seed		35	
Cake of Sunflower Seed		50	
Rapeseed	10		4.2
Oil of Rapeseed		35	
Cake of Rapeseed		63	
Oil of Tung		15	
Safflower Seed	26		9
Sesame Seed	8		3
Oil of Sesame Seed		45	
Cake of Sesame Seed		51	
Mustard Seed	12		5
Cottonseed	60	66	3.1
Oil of Cotton Seed		14	
Cake of Cotton Seed		55	
Linseed			3
Oil of Linseed		35	
Cake of Linseed		61	
VEGETABLES AND MELONS			
Cabbages			5
Artichokes			5
Asparagus			5
Lettuce			5
Spinach			5
Tomatoes			7
Tomatojuice Single-Stren		78	
Tomato Paste		26	
Peeled Tomatoes		90	
Cauliflower			5
Pumpkins, Squash, Gourds			5
Cucumbers and Gherkins			5
Eggplants			5
Chillies+Peppers, Green			5
Onions+Shallots, Green			5
Onions, Dry			10
Garlic			5
Leeks and Oth.Alliac.Veg			5
Beans, Green			3
Peas, Green			3
Carrots			5
Mushrooms			10
Dried Mushrooms		25	
Canned Mushrooms		115	
Vegetables Fresh Nes			10
Vegetables Dried Nes		20	
Vegetables Canned Nes		90	
Juice of Vegetables Nes		50	
Vegetables Dehydrated		25	

Vegetables Pr by Vinegar	120	
Vegetables Prepared Nes	85	
Vegetables Frozen	90	
Veg. in Temp Preservativ	88	
Veg.Prepared or Pres.Frozen	90	
Watermelons		10
Cantaloupes+Oth Melons		10
FRUITS AND BERRIES		
Bananas		10
Oranges		10
Lemons and Limes		10
Grapefruit and Pomelo		10
Apples		10
Ferm. Beverages Exc Wine	65	2
Applejuice Single Streng	70	
Pears		10
Quinces		5
Dry Apricots	18	
Peaches and Nectarines		5
Plums		5
Plums, Dried (Prunes)	30	
Stone Fruit Nes, Fresh		5
Berries Nes		5
Grapes		3
Raisins	25	
Grape Juice	75	
Must of Grapes	75	
Wine	74	
Figs		5
Mangoes		5
Pineapples		5
Pineapples, Canned	50	
Pineapplejuice Sing-Stre	20	
Dates		5
Persimmons		5
Fruit Tropical Fresh Nes		5
Fruit Fresh Nes		5
STIMULANTS AND BEVERAGES		
Coffee Roasted	85	
Coffee Extracts	50	
Cocoa Paste	80	
Cocoa Husks+Shell	20	
Cocoa Butter	47	
Cocoa Powder and Cake	53	
Chocolate Products Nes	470	
Tea		3
OTHER CROPS		
Cotton Lint	33	
Cotton Waste	4	
Cotton Linter	2	
LIVESTOCK NUMBERS		

		Birth rate	Take-off rate
		%	%
Cattle			24
Buffaloes			10
Sheep			65
Goats			45
Pigs			95
Chickens			121
Rabbits			101
LIVESTOCK PRODUCTS			
MEAT			
	Average	Average	Carcass weight as
	live weight	carcass weight	% of live weight
	KG or GR/AN	KG or GR/AN	%
Cattle	322	146	45
Buffaloes	221	100	45
Sheep	23	11	49
Goats	25	12	50
Pigs	99	75	75
Chickens	1759	1328	75
Ducks		1296	
Geese		4001	
Horses	250	120	48
Camels	450	220	48
Rabbits	1836	1412	76
EDIBLE OFFALS			
	Yield per	Offals content	
	animal	of live weight	
	KG	%	
Offals of Cattle, Edible	31	9.8	
Offals of Buffalo, Edible	32	14	
Offals of Sheep, Edible	2	8.4	
Offals of Goats, Edible	2.2	8.8	
Offals of Pigs, Edible	3.3	3.3	
Offals of Horse	15	6	
Offals of Camel, Edible	30	6.7	
SLAUGHTER FATS			
	Yield per	Fats content	
	animal	of live weight	
	KG	%	
Fat of Cattle	7	2.2	
Fat of Buffalo	7	3.2	
Fat of Sheep	0.5	2.1	
Fat of Goats	0.5	2	

Fat of Pigs	4.4	4.4	
Fat of Camels	10	2.2	
HIDES AND SKINS			
	Average fresh	Hides content	
	weight per piece	of live weight	
	KG or GR	%	
Cattle Hides, Fresh	33	10	
Buffalo Hides, Fresh	30	13	
Sheepskins, Fresh	2.8	11	
Goatskins, Fresh	2.7	10	
Horse Hides, Fresh	21	8.4	
Camel Hides, Fresh	30	6.7	
Rabbit Skins	400	21	
MILK			
	Yield per	Extraction rates	Waste of supply
	milking animal		
	KG	%	%
Cow Milk, Whole, Fresh	1519		3
Butter of Cow Milk		4	
Whole Milk, Condensed		38	
Whole Milk, Evaporated		33	
Cheese (Whole Cow Milk)		15	
Buffalo Milk	458		
Butter of Buffalo Milk		5	
Cheese of Buffalo Milk		20	
Sheep Milk	33		
Cheese of Sheep Milk		20	
Goat Milk	170		
Cheese of Goat Milk		20	
Camel Milk	200		
EGGS			
	Yield per	Hatching eggs as	Average weight
	layer	% of production	of an egg
	KG	%	GR
Hen Eggs	10	2.1	50
Eggs Excl Hen			65
WOOL			
	Yield per	Clean yield of	
	sheep shorn	greasy wool	
	KG	%	
Wool, Greasy	2.5	50	
HONEY			
	Honey yield		
	per beehive		
	KG		
Honey	26		

CYPRUS**CROPS AND DERIVED PRODUCTS**

	Seeding rates	Extraction rates	Waste of supply
	KG/HA	%	%
CEREALS			
Wheat	180		0.2
Flour of Wheat		77	
Bran of Wheat		22	5
Barley	203		0.1
Malt of Barley		80	
Maize			0.2
Oats	130		
ROOTS AND TUBERS			
Potatoes			3
Potatoes, frozen		70	
Taro (Coco Yam)	2521		5
PULSES			
Beans, Dry	64		3
Broad Beans, Dry	215		3
Chick-Peas	114		3
Cow Peas, Dry	35		3
Lentils			3
Vetches	54		
Pulses Nes	35		3
NUTS			
Almonds Shelled		65	
Preprd Nuts(Excl.Grnuts)		100	
OIL-BEARING CROPS			
Groundnuts in Shell	242		
Groundnuts Shelled		70	
Prepared Groundnuts		100	
Olives			5
Oil of Olive		22	
Olive Residues		60	
Sesame Seed			5
VEGETABLES AND MELONS			
Cabbages			10
Artichokes			10
Lettuce			10
Spinach			5
Tomatoes			10
Tomatojuice Single-Stren		70	
Tomato Paste		35	
Peeled Tomatoes		85	
Cauliflower			10

Pumpkins, Squash, Gourds		10
Cucumbers and Gherkins		10
Eggplants		10
Chillies+Peppers, Green		10
Onions+Shallots, Green		10
Onions, Dry		5
Garlic		3
Beans, Green		10
Peas, Green		5
Broad Beans, Green		10
Carrots		5
Okra		10
Canned Mushrooms	70	
Vegetables Fresh Nes		10
Vegetables Dehydrated	25	
Vegetables Prepared Nes	70	
Vegetables Frozen	80	
Veg. in Temp Preservativ	100	
Veg.Prep or Pres.Frozen	80	
Watermelons		14
Cantaloupes+Oth Melons		14
FRUITS AND BERRIES		
Bananas		10
Oranges		5
Oranjucice Single-Strengt	50	
Oranjucice Concentrated	25	
Tang.Mand.Clement.Satsma		5
Lemons and Limes		10
Lemonjuice Single-Streng	50	
Grapefruit and Pomelo		5
Grapefruitjuice Sing-Str	50	
Grapefruitjuice Concentr	25	
Citrus Fruit Nes		10
Apples		3
Applejuice Single Streng	65	
Applejuice Concentrated	20	
Pears		10
Quinces		2
Apricots		5
Dry Apricots	30	
Cherries		10
Peaches and Nectarines		10
Plums		10
Strawberries		2
Raisins	33	
Grape Juice	85	
Wine	64	
Figs		10
Figs, Dried	25	
Avocados		10
Fruit Fresh Nes		10
STIMULANTS AND BEVERAGES		

Coffee Roasted	75		
Coffee Subst Cont Coffee	100		
LIVESTOCK NUMBERS			
	Birth rate	Take-off rate	
	%	%	
Cattle	25		
Sheep	61		
Goats	81		
Pigs	152		
Chickens	442		
Turkeys	154		
Rabbits	437		
LIVESTOCK PRODUCTS			
MEAT			
	Average	Average	Carcass weight as
	live weight	carcass weight	% of live weight
	KG or GR/AN	KG or GR/AN	%
Cattle	584	310	53
Sheep	43	21	49
Goats	42	22	53
Pigs	103	76	74
Chickens	2307	1775	76
Ducks		2000	
Turkeys	6900	5500	79
Rabbits	1734	1284	74
EDIBLE OFFALS			
	Yield per	Offals content	
	animal	of live weight	
	KG	%	
Offals of Cattle, Edible	51	8.9	
Offals of Sheep, Edible	3.4	7.8	
Offals of Goats, Edible	3.4	7.9	
Offals of Pigs, Edible	3.8	3.7	
SLAUGHTER FATS			
	Yield per	Fats content	
	animal	of live weight	
	KG	%	
Fat of Cattle	24	4.2	
Fat of Sheep	0.9	2	
Fat of Goats	1.3	3	
Fat of Pigs	2.5	2.4	
HIDES AND SKINS			
	Average fresh	Hides content	
	weight per piece	of live weight	

	KG or GR	%	
Cattle Hides, Fresh	40	6.9	
Sheepskins, Fresh	5.1	11	
Goatskins, Fresh	5.8	13	
Rabbit Skins	300	17	
MILK			
	Yield per milking animal	Extraction rates	Waste of supply
	KG	%	%
Cow Milk, Whole, Fresh	4843		5
Cheese (Whole Cow Milk)		14	
Sheep Milk	126		
Cheese of Sheep Milk		25	
Goat Milk	167		
Cheese of Goat Milk		13	
EGGS			
	Yield per layer	Hatching eggs as % of production	Average weight of an egg
	KG	%	GR
Hen Eggs	9	12	54
WOOL			
	Yield per sheep shorn	Clean yield of greasy wool	
	KG	%	
Wool, Greasy	1.5	55	
HONEY			
	Honey yield per beehive		
	KG		
Honey	18		

GEORGIA**CROPS AND DERIVED PRODUCTS**

	Seeding rates	Extraction rates	Waste of supply
	KG/HA	%	%
CEREALS			
Wheat	290		2
Flour of Wheat		75	2
Bran of Wheat		20	
Germ of Wheat		3	
Barley	240		3
Maize	40		2
Flour of Maize		80	
Bran of Maize		18	
Rye	270		3
Oats	180		2
ROOTS AND TUBERS			
Potatoes	2500		3
SUGAR CROPS			
Beet Sugar		14	
Sugar Refined		92	
Molasses		4.5	
Beet Pulp, Dry		5.5	
OIL-BEARING CROPS			
Sunflower Seed	8		5.2
VEGETABLES AND MELONS			
Tomatoes			12
Peeled Tomatoes		80	
Cucumbers and Gherkins			3
Onions, Dry			3
Carrots			3
Vegetables Fresh Nes			5
Watermelons			5
FRUITS AND BERRIES			
Oranges			2
Oranjuice Concentrated		48	
Apples			6
Pears			6
Apricots			6
Dry Apricots		40	
Sour Cherries			7
Cherries			7
Peaches and Nectarines			5
Plums			4
Strawberries			7
Grapes			5

Wine		65	
LIVESTOCK NUMBERS			
Birth rate		Take-off rate	
%		%	
Cattle		30	
Sheep		60	
Pigs		70	
Chickens		80	
Rabbits		100	
LIVESTOCK PRODUCTS			
MEAT			
Average		Average	Carcass weight as
live weight		carcass weight	% of live weight
KG or GR/AN		KG or GR/AN	%
Cattle	280	117	42
Sheep	30	12	36
Pigs	100	70	70
Chickens	900	650	72
Rabbits	2166	1666	77
EDIBLE OFFALS			
Yield per		Offals content	
animal		of live weight	
KG		%	
Offals of Cattle, Edible	29	11	
Offals of Sheep, Edible	1.8	6	
Offals of Pigs, Edible	12	12	
SLAUGHTER FATS			
Yield per		Fats content	
animal		of live weight	
KG		%	
Fat of Cattle	3	1.1	
Fat of Sheep	0.5	1.8	
Fat of Pigs	4	4	
HIDES AND SKINS			
Average fresh		Hides content	
weight per piece		of live weight	
KG or GR		%	
Cattle Hides, Fresh	18	6.3	
Sheepskins, Fresh	2.3	7.7	
Rabbit Skins	400	18	
MILK			
Yield per		Extraction rates	Waste of supply
milking animal			

	KG	%	%
Cow Milk, Whole, Fresh	2400		
Butter of Cow Milk		5	
Cheese (Whole Cow Milk)		13	
EGGS			
	Yield per layer	Hatching eggs as % of production	Average weight of an egg
	KG	%	GR
Hen Eggs		7	60
Eggs Excl Hen			67
WOOL			
	Yield per sheep shorn	Clean yield of greasy wool	
	KG	%	
Wool, Greasy	3	50	

HONG KONG**CROPS AND DERIVED PRODUCTS**

	Seeding rates	Extraction rates	Waste of supply
	KG/HA	%	%
CEREALS			
Wheat			2.4
Flour of Wheat		72	
Bran of Wheat		24	
Wheat Starch		80	
Wheat Gluten		10	
Rice, Husked			2
Milled Paddy Rice		65	
Bran of Rice		8	
Rice Flour			2
Malt of Barley			1
Maize			10
Germ of Maize		8	
Flour of Maize		72	
Bran of Maize		12	
Oil of Maize		45	
Cake of Maize		54	
Oats, Rolled			2
ROOTS AND TUBERS			
Potatoes			5
Flour of Potatoes			5
Sweet Potatoes			5
Cassava Tapioca			5.1
Roots and Tubers Nes			5
PULSES			
Flour of Pulses		60	
Bran of Pulses		20	
SUGAR CROPS			
Sugar (Centrifugal, Raw)			1.1
Sugar Refined		92	
NUTS			
Cashew Nuts			1
Chestnuts			5
Hazelnuts Shelled		50	
Preprd Nuts(Excl.Grnuts)		60	
OIL-BEARING CROPS			
Soybeans			5
Soya Sauce		300	
Groundnuts in Shell			2.1
Groundnuts Shelled			5
Coconuts, Dessicated			5

Copra	20	
Oil of Coconuts	60	
Cake of Coconuts	35	
Sesame Seed		1
VEGETABLES AND MELONS		
Cabbages		10
Lettuce		10
Spinach		10
Tomatoes		10
Pumpkins, Squash, Gourds		10
Cucumbers and Gherkins		10
Eggplants		10
Onions+Shallots, Green		10
Onions, Dry		10
Beans, Green		10
Vegetables Fresh Nes		15
Vegetables Dehydrated	50	
Vegetables Pr by Vinegar		1
Vegetables Frozen		5
Veg. in Temp Preservativ		5
Watermelons		5
Cantaloupes+Oth Melons		5
FRUITS AND BERRIES		
Bananas		10
Oranges		10
Tang.Mand.Clement.Satsma		10
Citrus Fruit Nes		5
Apples		10
Ferm. Beverages Exc Wine		1
Pears		10
Plums		10
Berries Nes		5
Grapes		10
Raisins		5
Figs, Dried		2
Mangoes		5
Pineapples		10
Dates		10
Papayas		10
Fruit Tropical Fresh Nes		10
Fruit Fresh Nes		10
STIMULANTS AND BEVERAGES		
Tea		2
LIVESTOCK NUMBERS		
	Birth rate	Take-off rate
	%	%
Cattle		32
Sheep		70
Goats		122

Pigs	185		
Chickens	92		
LIVESTOCK PRODUCTS			
MEAT			
	Average live weight	Average carcass weight	Carcass weight as % of live weight
	KG or GR/AN	KG or GR/AN	%
Cattle	468	234	50
Sheep	38	19	50
Goats	24	12	49
Pigs	84	57	68
Chickens	1788	1431	80
Ducks		1628	
EDIBLE OFFALS			
	Yield per animal	Offals content of live weight	
	KG	%	
Offals of Cattle, Edible	45	9.8	
Offals of Sheep, Edible	3.8	10	
Offals of Goats, Edible	2.5	10	
Offals of Pigs, Edible	4.5	5.4	
SLAUGHTER FATS			
	Yield per animal	Fats content of live weight	
	KG	%	
Fat of Cattle	10	2.3	
Fat of Sheep	0.5	1.3	
Fat of Goats	0.4	1.6	
Fat of Pigs	2.2	2.6	
HIDES AND SKINS			
	Average fresh weight per piece	Hides content of live weight	
	KG or GR	%	
Cattle Hides, Fresh	35	7.6	
Sheepskins, Fresh	2.5	6.6	
Goatskins, Fresh	2.5	10	
MILK			
	Yield per milking animal	Extraction rates	Waste of supply
	KG	%	%
Cow Milk, Whole, Fresh	2610		5
Cream, Fresh		10	
EGGS			
	Yield per layer	Hatching eggs as % of production	Average weight of an egg

Technical Conversion Factors

	KG	%	GR
Hen Eggs	4		42
Eggs Excl Hen			13

INDIA**CROPS AND DERIVED PRODUCTS**

	Seeding rates	Extraction rates	Waste of supply
	KG/HA	%	%
CEREALS			
Wheat	185		3
Flour of Wheat		90	1.5
Bran of Wheat		9	
Rice, Paddy	163		7.2
Milled Paddy Rice		66	
Rice Gluten		10	
Rice, Starch		80	
Bran of Rice		8	
Oil of Rice Bran		14	
Cake of Rice Bran		80	
Rice Flour		70	
Barley	118		2.2
Pot Barley		70	
Barley, Pearled		55	
Bran of Barley		23	
Barley Flour and Grits		43	
Malt of Barley		80	
Maize	109		10
Germ of Maize		5	
Flour of Maize		80	2.3
Bran of Maize		9	
Oil of Maize		45	
Cake of Maize		38	
Maize Gluten		10	
Starch of Maize		80	
Millet	26		4.1
Flour of Millet		93	1
Bran of Millet		6	
Sorghum	31		5.8
Flour of Sorghum		95	1
Bran of Sorghum		3	
ROOTS AND TUBERS			
Potatoes	1513		16
Flour of Potatoes		25	
Potatoes, frozen		60	
Potato Offals		40	
Sweet Potatoes			5
Cassava			5
Flour of Cassava		25	
Cassava Tapioca		20	

Cassava Dried	35	
PULSES		
Beans, Dry	30	4
Peas, Dry	50	4
Chick-Peas	42	2
Pigeon Peas	20	4
Lentils	30	4
Pulses Nes	40	4
Flour of Pulses	80	
SUGAR CROPS		
Sugar Cane		
Cane Sugar	11	
Sugar (Noncentrifugal)	9.2	
Sugar Refined	92	
Molasses	4.4	
Bagasse	20	
NUTS		
Almonds		2
Walnuts		2
Cashew Nuts Shelled	30	
Almonds Shelled	35	
Walnuts Shelled	40	
Preprd Nuts(Excl.Grnuts)	100	
OIL-BEARING CROPS		
Soybeans	60	4.5
Oil of Soya Beans	18	
Cake of Soya Beans	80	
Groundnuts in Shell	70	3
Groundnuts Shelled	70	
Oil of Groundnuts	43	
Cake of Groundnuts	53	
Prepared Groundnuts	100	
Coconuts		3
Coconuts, Dessicated	25	
Copra	21	
Oil of Coconuts	62	
Cake of Coconuts	36	
Oil of Palm Kernels	45	
Cake of Palm Kernels	35	
Castor Beans	11	4
Oil of Castor Beans	36	
Sunflower Seed	12	
Oil of Sunflower Seed	36	
Cake of Sunflower Seed	45	
Rapeseed	6.8	3
Oil of Rapeseed	36	
Cake of Rapeseed	60	
Safflower Seed	35	2
Oil of Safflower	24	
Cake of Safflower	65	
Sesame Seed	4	2.2
Oil of Sesame Seed	39	

Cake of Sesame Seed		52	
Cottonseed	20	66	5
Oil of Cotton Seed		14	
Cake of Cotton Seed		50	
Linseed	50		2.1
Oil of Linseed		32	
Cake of Linseed		65	
VEGETABLES AND MELONS			
Cabbages			5
Tomatoes			10
Tomatojuice Single-Stren		60	
Tomato Paste		30	
Peeled Tomatoes		80	
Cauliflower			5
Onions, Dry			5
Garlic			5
Beans, Green			10
Peas, Green			10
Dried Mushrooms		30	
Canned Mushrooms		60	
Vegetables Fresh Nes			10
Vegetables Dehydrated		20	
Vegetables Pr by Vinegar		100	
Vegetables Prepared Nes		88	
Vegetables Frozen		100	
Veg. in Temp Preservativ		100	
FRUITS AND BERRIES			
Bananas			20
Oranges			10
Oranjuice Single-Strengt		55	
Lemons and Limes			10
Grapefruit and Pomelo			10
Grapefruitjuice Concentr		25	
Citrus Fruit Nes			10
Apples			10
Ferm. Beverages Exc Wine		60	
Applejuice Single Streng		60	
Pears			10
Apricots			10
Cherries			10
Peaches and Nectarines			10
Plums			10
Plums, Dried (Prunes)		30	
Grapes			10
Figs			15
Mangoes			10
Pineapples, Canned		55	
Pineapplejuice Sing-Stre		20	
Mango Juice		10	
Mango Pulp		60	
Papayas			15
Fruit Tropical Fresh Nes			15

Fruit Fresh Nes	10		
STIMULANTS AND BEVERAGES			
Coffee, Green	1.5		
Coffee Roasted	80		
Coffee Subst Cont Coffee	100		
Coffee Extracts	33		
Cocoa Paste	80		
Cocoa Husks+Shell	20		
Cocoa Butter	47		
Cocoa Powder and Cake	53		
Tea	1		
OTHER CROPS			
Cotton Lint	33		
Cotton Linter	2		
LIVESTOCK NUMBERS			
	Birth rate	Take-off rate	
	%	%	
Cattle		6.3	
Buffaloes		11	
Sheep		32	
Goats		38	
Pigs		99	
Chickens		158	
LIVESTOCK PRODUCTS			
MEAT			
	Average	Average	Carcass weight as
	live weight	carcass weight	% of live weight
	KG or GR/AN	KG or GR/AN	%
Cattle	205	102	50
Buffaloes	310	138	44
Sheep	22	12	54
Goats	18	10	55
Pigs	50	35	70
Chickens	1200	900	75
EDIBLE OFFALS			
	Yield per	Offals content	
	animal	of live weight	
	KG	%	
Offals of Cattle, Edible	13	6.3	
Offals of Buffalo,Edible	23	7.4	
Offals of Sheep, Edible	1.5	6.8	
Offals of Goats, Edible	1.5	8.3	
Offals of Pigs, Edible	3.5	7	
SLAUGHTER FATS			
	Yield per	Fats content	

	animal	of live weight	
	KG	%	
Fat of Cattle	5	2.4	
Fat of Buffalo	8.5	2.7	
Fat of Sheep	0.5	2.3	
Fat of Goats	0.4	2.2	
Fat of Pigs	2.5	5	
HIDES AND SKINS			
	Average fresh	Hides content	
	weight per piece	of live weight	
	KG or GR	%	
Cattle Hides, Fresh	20	9.7	
Buffalo Hides, Fresh	30	9.7	
Sheepskins, Fresh	1.8	8.2	
Goatskins, Fresh	1.8	10	
MILK			
	Yield per	Extraction rates	Waste of supply
	milking animal		
	KG	%	%
Cow Milk, Whole, Fresh	825		1.2
Buffalo Milk	1266		
Butter of Buffalo Milk		6.6	
Ghee (From Buffalo Milk)		5.4	
Goat Milk	113		
EGGS			
	Yield per	Hatching eggs as	Average weight
	layer	% of production	of an egg
	KG	%	GR
Hen Eggs	11	3	55
WOOL			
	Yield per	Clean yield of	
	sheep shorn	greasy wool	
	KG	%	
Wool, Greasy	0.8	66	

INDONESIA**CROPS AND DERIVED PRODUCTS**

	Seeding rates	Extraction rates	Waste of supply
	KG/HA	%	%
CEREALS			
Flour of Wheat		72	
Bran of Wheat		27	
Rice, Paddy	36		5.4
Milled Paddy Rice		65	2.4
Bran of Rice		10	
Oil of Rice Bran		15	
Cake of Rice Bran		77	
Rice Flour		70	
Maize	25		4.7
Germ of Maize		8	
Flour of Maize		68	2
Bran of Maize		20	
Oil of Maize		45	
Cake of Maize		50	
ROOTS AND TUBERS			
Potatoes	707		4.1
Sweet Potatoes			10
Cassava			13
Flour of Cassava		25	
Cassava Tapioca		20	
Cassava Dried		25	
Cassava Starch		20	
Roots and Tubers Nes			2
PULSES			
Beans, Dry	50		10
Pulses Nes			10
Flour of Pulses		70	
Bran of Pulses		30	
SUGAR CROPS			
Cane Sugar		7.6	
Sugar (Noncentrifugal)		5.5	
Sugar Refined		92	
Molasses		3.5	
Bagasse		25	
OIL-BEARING CROPS			
Soybeans	45		4.9
Oil of Soya Beans		18	
Cake of Soya Beans		80	
Soya Sauce		350	
Groundnuts in Shell	49		5

Groundnuts Shelled	68	5
Oil of Groundnuts	52	
Cake of Groundnuts	46	
Prepared Groundnuts	100	
Coconuts		10
Coconuts, Dessicated	20	
Copra	20	
Oil of Coconuts	54	
Cake of Coconuts	40	
Palm Kernels	4.6	0.1
Oil of Palm	20	
Oil of Palm Kernels	45	
Cake of Palm Kernels	53	
Oil of Castor Beans	45	
Oil of Sunflower Seed	45	
Cake of Sunflower Seed	30	
Cottonseed	66	
Oil of Cotton Seed	18	
Cake of Cotton Seed	60	
VEGETABLES AND MELONS		
Cabbages		10
Spinach		2
Tomatoes		10
Tomatojuice Concentrated	20	
Peeled Tomatoes	90	
Pumpkins, Squash, Gourds		2
Cucumbers and Gherkins		10
Eggplants		10
Chillies+Peppers, Green		10
Onions, Dry		10
Garlic		5
Leeks and Oth.Alliac.Veg		2
Beans, Green		5
Carrots		5
Canned Mushrooms	110	
Vegetables Fresh Nes		10
Vegetables Pr by Vinegar	80	
Vegetables Prepared Nes	80	
Vegetables Frozen	80	
Veg. in Temp Preservativ	80	
FRUITS AND BERRIES		
Bananas		10
Oranges		10
Oranjuice Single-Strengt	70	
Apples		2
Ferm. Beverages Exc Wine	50	
Applejuice Single Streng	70	
Mangoes		10
Avocados		10
Pineapples		10
Pineapples, Canned	55	
Pineapplejuice Sing-Stre	20	

Pineapplejuice Concentr.	10		
Papayas		10	
Fruit Tropical Fresh Nes		10	
Fruit Fresh Nes		10	
STIMULANTS AND BEVERAGES			
Coffee, Green		4	
Coffee Roasted	70		
Coffee Subst Cont Coffee	120		
Coffee Extracts	30		
Cocoa Paste	80		
Cocoa Husks+Shell	20		
Cocoa Butter	47		
Cocoa Powder and Cake	53		
Chocolate Products Nes	470		
Tea		2	
OTHER CROPS			
Cotton Lint	33		
Cotton Linter	2		
LIVESTOCK NUMBERS			
	Birth rate	Take-off rate	
	%	%	
Cattle	12		
Buffaloes	9.5		
Sheep	58		
Goats	45		
Pigs	137		
Chickens	110		
LIVESTOCK PRODUCTS			
MEAT			
	Average	Average	Carcass weight as
	live weight	carcass weight	% of live weight
	KG or GR/AN	KG or GR/AN	%
Cattle	400	200	50
Buffaloes	356	165	46
Sheep	21	10	47
Goats	21	10	47
Pigs	68	55	80
Chickens	1100	800	72
Ducks		900	
Horses	250	125	50
EDIBLE OFFALS			
	Yield per	Offals content	
	animal	of live weight	
	KG	%	
Offals of Cattle, Edible	30	7.7	
Offals of Buffalo,Edible	35	9.8	

Offals of Sheep, Edible	1.5	7.1	
Offals of Goats, Edible	1.7	8.1	
Offals of Pigs, Edible	5.5	8.1	
Offals of Horse	12	5	
SLAUGHTER FATS			
	Yield per	Fats content	
	animal	of live weight	
	KG	%	
Fat of Cattle	7	1.7	
Fat of Buffalo	7.5	2.1	
Fat of Sheep	0.6	2.9	
Fat of Goats	0.5	2.4	
Fat of Pigs	6	8.8	
HIDES AND SKINS			
	Average fresh	Hides content	
	weight per piece	of live weight	
	KG or GR	%	
Cattle Hides, Fresh	20	5	
Buffalo Hides, Fresh	27	7.6	
Sheepskins, Fresh	2.3	10	
Goatskins, Fresh	2.3	10	
Horse Hides, Fresh	25	10	
MILK			
	Yield per	Extraction rates	Waste of supply
	milking animal		
	KG	%	%
Cow Milk, Whole, Fresh	1233		3.1
Cream, Fresh		10	
Sheep Milk	30		
Goat Milk	40		
EGGS			
	Yield per	Hatching eggs as	Average weight
	layer	% of production	of an egg
	KG	%	GR
Hen Eggs	4.2	13	45
Eggs Excl Hen	6.6		59
WOOL			
	Yield per	Clean yield of	
	sheep shorn	greasy wool	
	KG	%	
Wool, Greasy	3	55	

IRAN, ISLAMIC REP. OF

CROPS AND DERIVED PRODUCTS

	Seeding rates	Extraction rates	Waste of supply
	KG/HA	%	%
CEREALS			
Wheat	124		5
Flour of Wheat		88	
Bran of Wheat		10	
Rice, Paddy	91		2
Milled Paddy Rice		63	
Bran of Rice		8	
Barley	119		5
Maize	31		5
Flour of Maize		90	
Bran of Maize		8	
Millet	51		5.5
ROOTS AND TUBERS			
Potatoes	2290		10
PULSES			
Beans, Dry	106		3
Peas, Dry	42		3
Chick-Peas	72		3
Lentils	60		3
Pulses Nes	44		3
SUGAR CROPS			
Cane Sugar		10	
Beet Sugar		13	
Sugar Refined		92	
Molasses		5	
Beet Pulp,Dry		6	
Bagasse		6	
OIL-BEARING CROPS			
Soybeans	70		
Oil of Soya Beans		16	
Cake of Soya Beans		79	
Groundnuts in Shell	75		3
Oil of Olive		16	
Oil of Castor Beans		45	
Sunflower Seed	13		3
Oil of Sunflower Seed		40	
Cake of Sunflower Seed		58	
Olive Residues		63	
Oil of Olive Residues		8	
Sesame Seed	12		3
Oil of Sesame Seed		45	

Cake of Sesame Seed		45	
Cottonseed	53	60	3
Oil of Cotton Seed		18	
Cake of Cotton Seed		45	
Linseed	33		
Oil of Linseed		34	
Cake of Linseed		63	
VEGETABLES AND MELONS			
Tomatoes	2		10
Tomatojuice Single-Stren		60	
Peeled Tomatoes		85	
Pumpkins, Squash, Gourds			15
Cucumbers and Gherkins			10
Onions, Dry			10
Vegetables Fresh Nes			10
Vegetables Dehydrated		20	
Vegetables Pr by Vinegar		100	
Vegetables Prepared Nes		90	
Vegetables Frozen		70	
Veg. in Temp Preservativ		100	
Watermelons	5.7		15
Cantaloupes+Oth Melons	3.7		14
FRUITS AND BERRIES			
Bananas			3
Oranges			10
Tang.Mand.Clement.Satsma			10
Lemons and Limes			10
Grapefruit and Pomelo			10
Citrus Fruit Nes			10
Apples			10
Pears			10
Quinces			5
Apricots			10
Sour Cherries			10
Cherries			10
Peaches and Nectarines			10
Plums			10
Stone Fruit Nes, Fresh			10
Strawberries			5
Berries Nes			10
Grapes			10
Raisins		25	
Figs			10
Figs, Dried		25	
Mangoes			5
Dates			10
Persimmons			5
Kiwi Fruit			
Papayas			5
Fruit Fresh Nes			10
STIMULANTS AND BEVERAGES			
Coffee Subst Cont Coffee		200	

Cocoa Paste	80
Cocoa Husks+Shell	20
Cocoa Butter	47
Cocoa Powder and Cake	53
Chocolate Products Nes	470
OTHER CROPS	
Cotton Lint	31
Cotton Waste	8.4
Cotton Linter	5

LIVESTOCK NUMBERS

	Birth rate	Take-off rate
	%	%
Cattle	85	20
Buffaloes	80	15
Sheep	75	25
Goats	85	25
Chickens		225
Turkeys		250

LIVESTOCK PRODUCTS

MEAT			
	Average live weight KG or GR/AN	Average carcass weight KG or GR/AN	Carcass weight as % of live weight %
Cattle	280	140	50
Buffaloes	350	160	46
Sheep	36	18	50
Goats	27	14	52
Chickens	1800	1400	78
Ducks	2500	2000	80
Geese	3200	2500	78
Turkeys	4000	3000	75
Camels	400	200	50

EDIBLE OFFALS

	Yield per animal KG	Offals content of live weight %
Offals of Cattle, Edible	30	11
Offals of Buffalo, Edible	35	10
Offals of Sheep, Edible	3.5	9.7
Offals of Goats, Edible	2.5	9.3
Offals of Camel, Edible	40	10

SLAUGHTER FATS

	Yield per animal	Fats content of live weight
--	---------------------	--------------------------------

	KG	%	
Fat of Cattle	4.7	1.7	
Fat of Buffalo	5.1	1.5	
Fat of Sheep	2.5	6.9	
Fat of Goats	0.5	1.9	
Fat of Camels	20	5	
HIDES AND SKINS			
	Average fresh	Hides content	
	weight per piece	of live weight	
	KG or GR	%	
Cattle Hides, Fresh	18	6.4	
Buffalo Hides, Fresh	22	6.3	
Sheepskins, Fresh	3	8.3	
Goatskins, Fresh	2.5	9.3	
Camel Hides, Fresh	25	6.3	
MILK			
	Yield per	Extraction rates	Waste of supply
	milking animal		
	KG	%	%
Cow Milk, Whole, Fresh	1230		5
Butter of Cow Milk		4.2	
Buffalo Milk	1300		
Sheep Milk	30		
Butter+Ghee (Sheep Milk)		5	
Cheese of Sheep Milk		20	
Goat Milk	56		
Cheese of Goat Milk		17	
EGGS			
	Yield per	Hatching eggs as	Average weight
	layer	% of production	of an egg
	KG	%	GR
Hen Eggs	11	7.4	60
WOOL			
	Yield per	Clean yield of	
	sheep shorn	greasy wool	
	KG	%	
Wool, Greasy	1	70	
HONEY			
	Honey yield		
	per beehive		
	KG		
Honey	12		

IRAQ**CROPS AND DERIVED PRODUCTS**

	Seeding rates	Extraction rates	Waste of supply
	KG/HA	%	%
CEREALS			
Wheat	104		6.3
Flour of Wheat		85	
Bran of Wheat		10	
Rice, Paddy	103		3
Milled Paddy Rice		66	1.1
Bran of Rice		10	
Barley	100		5.4
Malt of Barley		77	
Maize	40		3.6
Flour of Maize		90	
Bran of Maize		8	
Millet	23		5
Sorghum	36		5
ROOTS AND TUBERS			
Potatoes	1880		10
PULSES			
Beans, Dry	30		3
Broad Beans, Dry	50		3
Chick-Peas	50		3.2
Cow Peas, Dry	29		3
Lentils	70		3
Vetches	60		3
SUGAR CROPS			
Cane Sugar		9.8	
Beet Sugar		13	
Sugar Refined		92	
Molasses		4	
Beet Pulp, Dry		5	
NUTS			
Almonds			5
Walnuts			5
OIL-BEARING CROPS			
Soybeans	120		
Oil of Soya Beans		18	
Cake of Soya Beans		80	
Groundnuts in Shell	80		
Groundnuts Shelled		70	
Oil of Groundnuts		45	
Cake of Groundnuts		54	
Oil of Coconuts		64	

Cake of Coconuts	35	
Olives		10
Sunflower Seed	10	3
Oil of Sunflower Seed	35	
Cake of Sunflower Seed	45	
Sesame Seed	8	
Oil of Sesame Seed	48	
Cake of Sesame Seed	51	
Cottonseed	31	65
Oil of Cotton Seed	18	
Cake of Cotton Seed	45	
Linseed	40	
Oil of Linseed	34	
Cake of Linseed	63	
VEGETABLES AND MELONS		
Cabbages		10
Lettuce		10
Spinach		10
Tomatoes		10
Cauliflower		10
Pumpkins, Squash, Gourds		10
Cucumbers and Gherkins		10
Eggplants		10
Chillies+Peppers, Green		10
Onions+Shallots, Green		10
Onions, Dry		10
Garlic		10
Beans, Green		10
Broad Beans, Green		10
String Beans		10
Carrots		10
Okra		10
Vegetables Fresh Nes		10
Watermelons		10
Cantaloupes+Oth Melons		10
FRUITS AND BERRIES		
Bananas		10
Oranges		10
Tang.Mand.Clement.Satsma		10
Lemons and Limes		10
Grapefruit and Pomelo		10
Apples		10
Pears		10
Quinces		10
Apricots		10
Peaches and Nectarines		10
Plums		10
Grapes		10
Figs		10
Dates		2.8
Fruit Fresh Nes		10
OTHER CROPS		

Cotton Lint	32		
Cotton Linter	2		
LIVESTOCK NUMBERS			
	Birth rate	Take-off rate	
	%	%	
Cattle		25	
Buffaloes		17	
Sheep		21	
Goats		44	
Chickens		214	
LIVESTOCK PRODUCTS			
MEAT			
	Average	Average	Carcass weight as
	live weight	carcass weight	% of live weight
	KG or GR/AN	KG or GR/AN	%
Cattle	244	135	55
Buffaloes	330	150	45
Sheep	34	16	47
Goats	25	12	48
Chickens	1300	1000	76
Camels	500	175	35
EDIBLE OFFALS			
	Yield per	Offals content	
	animal	of live weight	
	KG	%	
Offals of Cattle, Edible	24	10	
Offals of Buffalo,Edible	24	7.3	
Offals of Sheep, Edible	2.7	7.9	
Offals of Goats, Edible	2.5	10	
Offals of Camel, Edible	37	7.5	
SLAUGHTER FATS			
	Yield per	Fats content	
	animal	of live weight	
	KG	%	
Fat of Cattle	3.7	1.5	
Fat of Buffalo	4.5	1.4	
Fat of Sheep	1.8	5.3	
Fat of Goats	0.5	2	
Fat of Camels	10	2.2	
HIDES AND SKINS			
	Average fresh	Hides content	
	weight per piece	of live weight	
	KG or GR	%	
Cattle Hides, Fresh	15	6.1	

Buffalo Hides, Fresh	17	5.2	
Sheepskins, Fresh	3	8.8	
Goatskins, Fresh	2.5	10	
Camel Hides, Fresh	25	5	
MILK			
	Yield per	Extraction rates	Waste of supply
	milking animal		
	KG	%	%
Cow Milk, Whole, Fresh	710		
Butter of Cow Milk		4	
Cheese (Whole Cow Milk)		12	
Buffalo Milk	972		
Butter of Buffalo Milk		5.5	
Sheep Milk	50		
Butter+Ghee (Sheep Milk)		5	
Cheese of Sheep Milk		33	
Goat Milk	70		
Cheese of Goat Milk		25	
Camel Milk	150		
EGGS			
	Yield per	Hatching eggs as	Average weight
	layer	% of production	of an egg
	KG	%	GR
Hen Eggs	7.9	10	50
WOOL			
	Yield per	Clean yield of	
	sheep shorn	greasy wool	
	KG	%	
Wool, Greasy	2.7	50	

ISRAEL**CROPS AND DERIVED PRODUCTS**

	Seeding rates	Extraction rates	Waste of supply
	KG/HA	%	%
CEREALS			
Wheat	289		1.1
Flour of Wheat		77	
Bran of Wheat		20	
Wheat Starch		80	
Wheat Gluten		15	
Rice, Husked		75	
Milled/Husked Rice		85	
Bran of Rice		8	
Rice Flour		78	
Barley	131		0.2
Bran of Barley		23	
Malt of Barley		76	
Maize	15		0.2
Germ of Maize		6	
Flour of Maize		77	
Bran of Maize		15	
Oil of Maize		47	
Cake of Maize		48	
Maize Gluten		15	
Starch of Maize		35	
Flour of Rye		61	
Bran of Rye		30	
Sorghum	15		0.5
ROOTS AND TUBERS			
Potatoes	556		
Potatoes, frozen		70	
Potato Offals		30	
PULSES			
Broad Beans, Dry			3
Peas, Dry	179		3
Chick-Peas	164		3
Lentils	120		3
Vetches	90		
Pulses Nes			3
Flour of Pulses		75	
Bran of Pulses		15	
SUGAR CROPS			
Sugar Refined		91	9.9
NUTS			
Chestnuts			3

Almonds		3
Walnuts		3
OIL-BEARING CROPS		
Soybeans		3
Oil of Soya Beans	17	
Cake of Soya Beans	80	
Groundnuts in Shell	130	3
Groundnuts Shelled	70	
Cake of Groundnuts	52	
Cake of Coconuts	35	
Oil of Olive	25	
Olives, Preserved	100	
Sunflower Seed	5.2	1.1
Oil of Sunflower Seed	31	
Cake of Sunflower Seed	40	
Oil of Rapeseed	38	
Cake of Rapeseed	61	
Olive Residues	25	
Oil of Safflower	33	
Cake of Safflower	64	
Sesame Seed	10	
Flour of Mustard	85	
Cottonseed	88	
Oil of Cotton Seed	15	
Cake of Cotton Seed	45	
Linseed		3
Oil of Linseed	34	
Cake of Linseed	63	
VEGETABLES AND MELONS		
Cabbages		5
Artichokes		5
Lettuce		5
Spinach		5
Tomatoes		2
Tomatojuice Concentrated	20	
Tomatojuice Single-Stren	59	
Tomato Paste	16	
Peeled Tomatoes	65	
Cauliflower		5
Pumpkins, Squash, Gourds		5
Cucumbers and Gherkins		5
Chillies+Peppers, Green		5
Onions+Shallots, Green		10
Onions, Dry		5
Garlic		5
Beans, Green		5
Peas, Green		5
Broad Beans, Green		5
Carrots		5
Sweet Corn Frozen	80	
Sweet Corn Prep. or Pres	70	
Vegetables Fresh Nes		5

Juice of Vegetables Nes	75	
Vegetables Dehydrated	25	
Vegetables Pr by Vinegar	110	
Vegetables Prepared Nes	65	
Vegetables Frozen	80	
Veg. in Temp Preservativ	90	
Veg.Prep or Pres.Frozen	70	
Watermelons		3
Cantaloupes+Oth Melons		3
FRUITS AND BERRIES		
Bananas		5
Oranges		0.3
Oranjucice Single-Strengt	50	
Oranjucice Concentrated	25	
Lemons and Limes		1
Lemonjuice Single-Streng	50	
Lemonjuice Concentrated	25	
Grapefruit and Pomelo		0.2
Grapefruitjuice Sing-Str	50	
Grapefruitjuice Concentr	25	
Apples		2.7
Ferm. Beverages Exc Wine	50	
Applejuice Single Streng	50	
Pears		3
Quinces		3
Apricots		3
Dry Apricots	15	
Cherries		10
Peaches and Nectarines		2.1
Strawberries		3
Grapes		3
Raisins	18	
Grape Juice	50	
Must of Grapes	80	
Wine	95	
Figs, Dried	25	
Mangoes		3
Avocados		3
Dates		2
Persimmons		3
Kiwi Fruit		5
Fruit Fresh Nes		3
STIMULANTS AND BEVERAGES		
Coffee Roasted	80	
Coffee Extracts	31	
Cocoa Paste	80	
Cocoa Husks+Shell	20	
Cocoa Butter	47	
Cocoa Powder and Cake	53	
Chocolate Products Nes	470	
OTHER CROPS		
Cotton Lint	36	

Cotton Linter

8

LIVESTOCK NUMBERS

Birth rate

Take-off rate

%

%

Cattle

28

Sheep

75

Goats

68

Pigs

97

Chickens

621

Turkeys

353

LIVESTOCK PRODUCTS**MEAT**

Average

Average

Carcass weight as

live weight

carcass weight

% of live weight

KG or GR/AN

KG or GR/AN

%

Cattle

661

352

53

Sheep

38

19

50

Goats

33

15

48

Pigs

100

76

76

Chickens

1364

1051

77

Ducks

1300

Geese

2894

Turkeys

8016

6341

79

Camels

320

159

49

EDIBLE OFFALS

Yield per

Offals content

animal

of live weight

KG

%

Offals of Cattle, Edible

57

8.6

Offals of Sheep, Edible

3.1

8.1

Offals of Goats, Edible

2.6

7.8

Offals of Pigs, Edible

7

7

Offals of Camel, Edible

27

8.4

SLAUGHTER FATS

Yield per

Fats content

animal

of live weight

KG

%

Fat of Cattle

10

1.6

Fat of Sheep

1

2.6

Fat of Goats

0.6

1.9

Fat of Pigs

5

5

Fat of Camels

17

5.5

HIDES AND SKINS

	Average fresh weight per piece KG or GR	Hides content of live weight %
Cattle Hides, Fresh	35	5.4
Sheepskins, Fresh	3	7.8
Goatskins, Fresh	3	9
Camel Hides, Fresh	35	10

MILK

	Yield per milking animal KG	Extraction rates %	Waste of supply %
Cow Milk, Whole, Fresh	8826		1.2
Cream, Fresh		40	
Butter of Cow Milk		3.8	
Cheese (Whole Cow Milk)		13	
Sheep Milk	105		
Cheese of Sheep Milk		12	
Goat Milk	209		

EGGS

	Yield per layer KG	Hatching eggs as % of production %	Average weight of an egg GR
Hen Eggs	14	11	56

WOOL

	Yield per sheep shorn KG	Clean yield of greasy wool %
Wool, Greasy	2.1	60

HONEY

	Honey yield per beehive KG
Honey	29

JAPAN**CROPS AND DERIVED PRODUCTS**

	Seeding rates	Extraction rates	Waste of supply
	KG/HA	%	%
CEREALS			
Wheat	112		2.5
Flour of Wheat		77	
Bran of Wheat		18	
Wheat Starch		64	
Wheat Gluten		10	
Rice, Paddy	42		
Rice, Husked		80	1.8
Milled/Husked Rice		90	
Bran of Rice		8	
Oil of Rice Bran		18	
Cake of Rice Bran		73	
Rice Fermented Beverages		175	
Barley	92		0.1
Pot Barley		70	
Barley, Pearled		53	
Bran of Barley		20	
Barley Flour and Grits		44	
Malt of Barley		80	
Maize	40		0
Germ of Maize		6	
Flour of Maize		66	
Bran of Maize		11	
Oil of Maize		47	0.6
Cake of Maize		45	
Maize Gluten		8	
Starch of Maize		90	
Flour of Rye		64	
Bran of Rye		25	
Oats	40		
Millet	9.5		
Flour of Millet		64	
Bran of Millet		22	
Flour of Sorghum		76	
Bran of Sorghum		22	
Buckwheat	170		
Flour of Buckwheat		64	
Bran of Buckwheat		27	
ROOTS AND TUBERS			
Potatoes	2036		6.1
Potato Starch		20	

Sweet Potatoes	908	4.4
Taro (Coco Yam)	1293	5
Yams	1000	5
Roots and Tubers Nes		5
PULSES		
Beans, Dry	54	4.3
Broad Beans, Dry	88	3
Peas, Dry	67	3
Cow Peas, Dry		3
Pulses Nes		3
Flour of Pulses	75	
Bran of Pulses	15	
SUGAR CROPS		
Cane Sugar	12	
Beet Sugar	17	
Sugar (Noncentrifugal)	10	0.5
Sugar Refined	96	0.8
Molasses	2.2	1
Beet Pulp,Dry	5.2	
Bagasse	26	
NUTS		
Chestnuts		10
OIL-BEARING CROPS		
Soybeans	48	2.4
Oil of Soya Beans	18	0.6
Cake of Soya Beans	77	
Soya Sauce	1882	0.3
Soya Paste	449	0.3
Groundnuts in Shell	57	0.6
Groundnuts Shelled	70	
Oil of Groundnuts	35	0.6
Cake of Groundnuts	63	
Oil of Coconuts	61	
Cake of Coconuts	33	
Oil of Palm		0.6
Oil of Palm Kernels	40	
Cake of Palm Kernels	53	
Oil of Castor Beans	47	0.6
Sunflower Seed	5	0.6
Oil of Sunflower Seed	45	0.6
Cake of Sunflower Seed	43	
Rapeseed	4.5	0.6
Oil of Rapeseed	41	
Cake of Rapeseed	57	
Oil of Safflower	37	0.6
Cake of Safflower	61	
Sesame Seed	3	0.6
Oil of Sesame Seed	47	0.6
Cake of Sesame Seed	43	
Mustard Seed		0.6
Oil of Cotton Seed	19	0.6
Cake of Cotton Seed	51	

Oil of Linseed	38	0.6
Cake of Linseed	59	
VEGETABLES AND MELONS		
Cabbages		10
Asparagus		10
Lettuce		10
Spinach		10
Tomatoes		13
Tomatojuice Single-Stren	90	
Cauliflower		10
Pumpkins, Squash, Gourds		10
Cucumbers and Gherkins		10
Eggplants		10
Chillies+Peppers, Green		10
Onions+Shallots, Green		10
Onions, Dry		5
Garlic		5
Beans, Green		10
Peas, Green		10
Broad Beans, Green		10
Carrots		10
Green Corn (Maize)		10
Mushrooms		10
Dried Mushrooms	25	
Vegetables Fresh Nes		10
Juice of Vegetables Nes	85	
Vegetables Dehydrated	10	
Vegetables Pr by Vinegar	88	
Vegetables Prepared Nes	88	
Vegetables Frozen	100	
Watermelons		16
Cantaloupes+Oth Melons		16
FRUITS AND BERRIES		
Bananas		16
Oranges		14
Tang.Mand.Clement.Satsma		14
Lemons and Limes		15
Grapefruit and Pomelo		15
Citrus Fruit Nes		14
Apples		10
Pears		17
Cherries		17
Peaches and Nectarines		17
Plums		16
Strawberries		17
Grapes		17
Grape Juice	75	
Wine	70	
Mangoes		10
Avocados		10
Pineapples		10
Dates		10

Persimmons	17		
Papayas	10		
STIMULANTS AND BEVERAGES			
Coffee Roasted	80		
Coffee Subst Cont Coffee	100		
Cocoa Paste	80		
Cocoa Husks+Shell	20		
Cocoa Butter	47		
Cocoa Powder and Cake	53		
OTHER CROPS			
Cotton Linter	2		
LIVESTOCK NUMBERS			
	Birth rate	Take-off rate	
	%	%	
Cattle	90	29	
Sheep		35	
Goats		23	
Pigs	2433	170	
Chickens		223	
Turkeys		125	
LIVESTOCK PRODUCTS			
MEAT			
	Average	Average	Carcass weight as
	live weight	carcass weight	% of live weight
	KG or GR/AN	KG or GR/AN	%
Cattle	717	394	55
Sheep	52	26	50
Goats	62	27	44
Pigs	108	75	69
Chickens	2591	1819	70
Turkeys	4000	3000	75
Horses	780	373	48
EDIBLE OFFALS			
	Yield per	Offals content	
	animal	of live weight	
	KG	%	
Offals of Cattle, Edible	40	5.6	
Offals of Sheep, Edible	4.2	8.1	
Offals of Goats, Edible	5.7	9	
Offals of Pigs, Edible	8	7.4	
Offals of Horse	34	4.5	
SLAUGHTER FATS			
	Yield per	Fats content	
	animal	of live weight	

	KG	%	
Fat of Cattle	60	8.4	
Fat of Sheep	3	5.7	
Fat of Goats	1.8	2.9	
Fat of Pigs	9	8.3	
HIDES AND SKINS			
	Average fresh	Hides content	
	weight per piece	of live weight	
	KG or GR	%	
Cattle Hides, Fresh	21	2.9	
Sheepskins, Fresh	4.6	8.7	
Goatskins, Fresh	7	11	
Pigskins, Fresh	5.6	5.2	
Horse Hides, Fresh	13	1.7	
MILK			
	Yield per	Extraction rates	Waste of supply
	milking animal		
	KG	%	%
Cow Milk, Whole, Fresh	6187		3.4
Butter of Cow Milk		4	
Whole Milk, Evaporated		37	
Dry Whole Cow Milk		17	
EGGS			
	Yield per	Hatching eggs as	Average weight
	layer	% of production	of an egg
	KG	%	GR
Hen Eggs	17	2.9	60
HONEY			
	Honey yield		
	per beehive		
	KG		
Honey	17		

JORDAN**CROPS AND DERIVED PRODUCTS**

	Seeding rates KG/HA	Extraction rates %	Waste of supply %
CEREALS			
Wheat	115		5.5
Flour of Wheat		85	
Bran of Wheat		10	
Milled Paddy Rice			3.3
Barley	90		5.2
Malt of Barley		80	
Maize	40		4
Sorghum			3
ROOTS AND TUBERS			
Potatoes	2500		10
Potato Tapioca		13	
PULSES			
Broad Beans, Dry	120		5
Chick-Peas	90		5
Lentils	85		5
Vetches	100		5
OIL-BEARING CROPS			
Groundnuts Shelled		70	
Oil of Olive		22	
Olives, Preserved		100	
Olive Residues		29	
Oil of Olive Residues		5	
Sesame Seed	12		3
Oil of Sesame Seed		34	
Cake of Sesame Seed		66	
VEGETABLES AND MELONS			
Cabbages	0.2		10
Lettuce	0.3		8
Tomatoes	0.1		14
Tomato Paste		14	
Cauliflower	0.2		10
Pumpkins, Squash, Gourds	2.5		10
Eggplants	0.1		10
Chillies+Peppers, Green	0.1		10
Onions+Shallots, Green	4.3		10
Onions, Dry			10
Garlic	655		10
Beans, Green			10
Peas, Green			10
Broad Beans, Green			10

Carrots			10
Okra			5
Watermelons			10
Cantaloupes+Oth Melons			10
FRUITS AND BERRIES			
Bananas	1050		10
Oranges	400		10
Oranjuice Single-Strengt		50	
Tang.Mand.Clement.Satsma	600		10
Lemons and Limes	400		10
Apples	475		10
Pears	275		5
Quinces	250		10
Apricots	175		10
Peaches and Nectarines	275		10
Plums	275		10
Grapes	1000		10
Raisins		20	
Figs	125		10
Figs, Dried		25	
Dates	100		5
Fruit Fresh Nes			10
LIVESTOCK NUMBERS			
	Birth rate	Take-off rate	
	%	%	
Cattle	80	15	
Sheep	90	26	
Goats	90	9	
Chickens		372	
Turkeys		200	
Rabbits		228	
LIVESTOCK PRODUCTS			
MEAT			
	Average	Average	Carcass weight as
	live weight	carcass weight	% of live weight
	KG or GR/AN	KG or GR/AN	%
Cattle	310	165	53
Sheep	29	14	48
Goats	24	11	46
Chickens	1500	1100	73
Ducks		2800	
Geese		2800	
Turkeys	5000	4000	80
Camels	175	120	69
Rabbits	2000	1200	60
EDIBLE OFFALS			

	Yield per animal	Offals content of live weight	
	KG	%	
Offals of Cattle, Edible	33	11	
Offals of Sheep, Edible	4	14	
Offals of Goats, Edible	3.5	15	
Offals of Camel, Edible	18	10	
SLAUGHTER FATS			
	Yield per animal	Fats content of live weight	
	KG	%	
Fat of Cattle	5	1.6	
Fat of Sheep	2.5	8.6	
Fat of Goats	0.5	2.1	
Fat of Camels	11	6.3	
HIDES AND SKINS			
	Average fresh weight per piece	Hides content of live weight	
	KG or GR	%	
Cattle Hides, Fresh	20	6.5	
Sheepskins, Fresh	2	6.9	
Goatskins, Fresh	2	8.3	
Camel Hides, Fresh	25	14	
Rabbit Skins	400	20	
MILK			
	Yield per milking animal	Extraction rates	Waste of supply
	KG	%	%
Cow Milk, Whole, Fresh	2570		5
Sheep Milk	45		
Cheese of Sheep Milk		25	
Goat Milk	65		
EGGS			
	Yield per layer	Hatching eggs as % of production	Average weight of an egg
	KG	%	GR
Hen Eggs	17	13	60
WOOL			
	Yield per sheep shorn	Clean yield of greasy wool	
	KG	%	
Wool, Greasy	1.8	30	
HONEY			
	Honey yield per beehive		
	KG		

Honey

5

KAZAKHSTAN**CROPS AND DERIVED PRODUCTS**

	Seeding rates KG/HA	Extraction rates %	Waste of supply %
CEREALS			
Wheat	150		3.3
Flour of Wheat		78	0.7
Bran of Wheat		17	
Germ of Wheat		3	5
Rice, Paddy	219		3.6
Rice, Husked		80	
Milled Paddy Rice		65	0.4
Rice Gluten		8	
Rice, Starch		66	
Bran of Rice		8	
Rice Flour		80	
Barley	168		3.4
Pot Barley		65	
Barley, Pearled		50	
Bran of Barley		26	
Barley Flour and Grits		43	
Malt of Barley		77	
Maize	40		3.5
Germ of Maize		6	
Flour of Maize		75	
Bran of Maize		18	
Rye	119		4.8
Flour of Rye		78	0.9
Bran of Rye		20	
Oats	183		3.2
Oats, Rolled		55	
Bran of Oats		15	
Millet	21		6.3
Flour of Millet		85	1
Bran of Millet		15	
Sorghum	44		
Buckwheat	60		2.1
Flour of Buckwheat		80	1
Bran of Buckwheat		19	
Cereals Nes			5
ROOTS AND TUBERS			
Potatoes	2053		5.1
Flour of Potatoes		11	
Potatoes, frozen		77	
Potato Offals		15	

PULSES		
Beans, Dry	139	3
Peas, Dry	137	3.7
Chick-Peas	183	3.5
SUGAR CROPS		
Beet Sugar		15
Sugar Refined		92
Molasses		4.6
Beet Pulp, Dry		5.5
OIL-BEARING CROPS		
Soybeans	117	1
Oil of Soya Beans		17
Cake of Soya Beans		76
Groundnuts in Shell		
Groundnuts Shelled		70
Sunflower Seed	21	2.1
Oil of Sunflower Seed		35
Cake of Sunflower Seed		45
Rapeseed	18	1.3
Oil of Rapeseed		38
Cake of Rapeseed		60
Safflower Seed	58	2.1
Oil of Safflower		34
Cake of Safflower		65
Mustard Seed	14	2.7
Oil of Mustard Seed		36
Cake of Mustard		53
Flour of Mustard		80
Cottonseed	46	56
Oil of Cotton Seed		19
Cake of Cotton Seed		55
Linseed	55	3
Oil of Linseed		35
Cake of Linseed		60
VEGETABLES AND MELONS		
Cabbages		2.8
Tomatoes		2.1
Tomato Paste		31
Peeled Tomatoes		80
Cucumbers and Gherkins		1.8
Eggplants		5
Chillies+Peppers, Green		5
Onions, Dry		1.5
Leeks and Oth.Alliac.Veg		5
Beans, Green		5
Peas, Green		5
Broad Beans, Green		5
Carrots		2.2
Vegetables Fresh Nes		1.7
Vegetables Dehydrated		13
Vegetables Frozen		71
Veg. in Temp Preservativ		100

Watermelons			6
FRUITS AND BERRIES			
Apples			0.5
Ferm. Beverages Exc Wine		65	
Applejuice Single Streng		57	
Pears			2.2
Apricots			1.8
Dry Apricots		18	
Cherries			2.1
Peaches and Nectarines			1.5
Plums			1.3
Strawberries			1
Grapes			1.2
Must of Grapes		75	
Wine		84	
OTHER CROPS			
Cotton Lint		34	
Cotton Waste		3	
Cotton Linter		6	
LIVESTOCK NUMBERS			
	Birth rate	Take-off rate	
	%	%	
Cattle	70	44	
Sheep	85	57	
Goats		52	
Pigs	880	131	
Chickens		260	
LIVESTOCK PRODUCTS			
MEAT			
	Average	Average	Carcass weight as
	live weight	carcass weight	% of live weight
	KG or GR/AN	KG or GR/AN	%
Cattle	296	157	53
Sheep	35	16	46
Goats	36	16	46
Pigs	80	51	64
Chickens	1481	1075	73
Horses	315	172	54
Rabbits	2113	1056	50
EDIBLE OFFALS			
	Yield per	Offals content	
	animal	of live weight	
	KG	%	
Offals of Cattle, Edible	24	8.2	
Offals of Sheep, Edible	2	5.7	

Offals of Goats, Edible	2.2	6.1	
Offals of Pigs, Edible	5	6.2	
SLAUGHTER FATS			
	Yield per animal	Fats content of live weight	
	KG	%	
Fat of Cattle	5.4	1.8	
Fat of Sheep	0.7	2	
Fat of Goats	0.4	1.1	
Fat of Pigs	5	6.2	
HIDES AND SKINS			
	Average fresh weight per piece	Hides content of live weight	
	KG or GR	%	
Cattle Hides, Fresh	20	6.8	
Sheepskins, Fresh	2.1	6	
Goatskins, Fresh	2.2	6.1	
Horse Hides, Fresh	23	7.3	
Rabbit Skins	300	14	
MILK			
	Yield per milking animal	Extraction rates	Waste of supply
	KG	%	%
Cow Milk, Whole, Fresh	1700		0.1
Cream, Fresh		15	
Butter of Cow Milk		4.9	
Whole Milk, Evaporated		35	
Dry Whole Cow Milk		14	
Cheese (Whole Cow Milk)		11	
Sheep Milk	63		
Goat Milk	50		
Cheese of Goat Milk		25	
EGGS			
	Yield per layer	Hatching eggs as % of production	Average weight of an egg
	KG	%	GR
Hen Eggs	8.7	9.5	50
Eggs Excl Hen			64
WOOL			
	Yield per sheep shorn	Clean yield of greasy wool	
	KG	%	
Wool, Greasy	2.5	59	

KYRGYZSTAN**CROPS AND DERIVED PRODUCTS**

	Seeding rates	Extraction rates	Waste of supply
	KG/HA	%	%
CEREALS			
Wheat	250		4.5
Flour of Wheat		78	1.9
Bran of Wheat		17	
Germ of Wheat		3	
Rice, Paddy	53		4
Milled Paddy Rice		65	1
Bran of Rice		8	
Barley	218		2
Malt of Barley		77	
Maize	31		3
Rye	224		8.9
Flour of Rye		78	
Bran of Rye		20	
Oats	248		6.1
Sorghum	33		2
ROOTS AND TUBERS			
Potatoes	1259		5
SUGAR CROPS			
Beet Sugar		11	
Sugar Refined		92	1.3
Molasses		4.5	
Beet Pulp, Dry		5.5	
OIL-BEARING CROPS			
Cottonseed	52	61	2
Oil of Cotton Seed		18	
Cake of Cotton Seed		43	
VEGETABLES AND MELONS			
Cabbages			5.8
Tomatoes			6.3
Cucumbers and Gherkins			7.5
Onions, Dry			3.5
Carrots			10
Vegetables Prepared Nes		65	
Watermelons			5
FRUITS AND BERRIES			
Apples			2.2
Ferm. Beverages Exc Wine		60	
Apricots			6.5
Peaches and Nectarines			5.8
Plums			4.4

Grapes			4.7
Raisins	21		
Wine	67		
Fruit Fresh Nes			11
OTHER CROPS			
Cotton Lint	29		
Cotton Waste	4		
Cotton Linter	6		
LIVESTOCK NUMBERS			
	Birth rate	Take-off rate	
	%	%	
Cattle	39		
Sheep	58		
Goats	40		
Pigs	148		
Chickens	126		
Rabbits	376		
LIVESTOCK PRODUCTS			
MEAT			
	Average	Average	Carcass weight as
	live weight	carcass weight	% of live weight
	KG or GR/AN	KG or GR/AN	%
Cattle	374	214	57
Sheep	37	16	44
Goats	35	15	44
Pigs	117	90	76
Chickens	1261	970	76
Horses	371	180	48
Rabbits	1877	1501	79
EDIBLE OFFALS			
	Yield per	Offals content	
	animal	of live weight	
	KG	%	
Offals of Cattle, Edible	32	8.6	
Offals of Sheep, Edible	3.5	9.4	
Offals of Goats, Edible	2	5.6	
Offals of Pigs, Edible	5	4.2	
SLAUGHTER FATS			
	Yield per	Fats content	
	animal	of live weight	
	KG	%	
Fat of Cattle	6.5	1.7	
Fat of Sheep	0.7	1.9	
Fat of Goats	0.4	1.1	
Fat of Pigs	5	4.2	

HIDES AND SKINS

	Average fresh weight per piece KG or GR	Hides content of live weight %
Cattle Hides, Fresh	19	5.1
Sheepskins, Fresh	3	8.1
Goatskins, Fresh	2.3	6.4
Rabbit Skins	300	15

MILK

	Yield per milking animal KG	Extraction rates %	Waste of supply %
Cow Milk, Whole, Fresh	1868		1
Butter of Cow Milk		4.3	
Cheese (Whole Cow Milk)		12	

EGGS

	Yield per layer KG	Hatching eggs as % of production %	Average weight of an egg GR
Hen Eggs		4	55
Eggs Excl Hen			65

WOOL

	Yield per sheep shorn KG	Clean yield of greasy wool %
Wool, Greasy	3.3	60

CAMBODGE**CULTURES ET PRODUITS DÉRIVÉS**

	Taux d'ensemencement KG/HA	Coefficients d'extraction %	Déchets des disponibilités %
CÉRÉALES			
Farine de Blé		80	1
Son de Blé		18	
Riz, Paddy	107		5
Riz usiné		62	
Son de Riz		9.6	
Huile de Son de Riz		16	
Tourteaux de Son de Riz		80	
Maïs	30		
Farine de Maïs		90	
Son de Maïs		8	
RACINES ET TUBERCULES			
Patates Douces			5
Manioc			5
Tubercules+Racines Nda			5
LÉGUMINEUSES SÈCHES			
Haricots Secs	39		2
CULTURES SACCHARIFÈRES			
Canne à sucre			
Sucre de Canne (Brut)		10	
Sucre Raffiné		92	
Mélasses		5.5	
Bagasse		20	
CULTURES OLÉIFÈRES			
Graines de Soja	40		2
Huile de Soja		18	
Tourteaux de Soja		81	
Arachides Non décortiq	100		2
Arachides décortiquées		70	
Huile d'Arachide		41	
Tourteaux d'Arachides		53	
Coprah		20	
Huile de Coprah		63	
Tourteaux de Coprah		35	
Graines de Ricin	12		
Graines de Sésame	8		2
Graines de Coton	30	66	
LÉGUMES ET MELONS			
Légumes Frais Nda			10
FRUITS ET BAIES			
Bananes			5

Oranges	10		
Citrons et Limes	10		
Pamplemousses+Pomelos	10		
Mangues	10		
Ananas	10		
Fruits Frais Nda	10		
AUTRES CULTURES			
Fibres de Coton	33		
ANIMAUX D'ÉLEVAGE			
	Coefficient	Coefficient	
	de natalité	d'abattages	
	%	%	
Bovins		11	
Buffles		9.6	
Porcins		79	
Poules		149	
PRODUITS DE L'ÉLEVAGE			
VIANDE			
	Poids-vif	Poids moyen	Poids de carcasse
	moyen	de la carcasse	en % du poids-vif
	KG ou GR/AN	KG ou GR/AN	%
Bovins	218	120	55
Buffles	320	160	50
Porcins	72	50	69
Poules	1300	1000	76
Canards		1500	
ABATS COMESTIBLES			
	Rendement	Contenu d'abats	
	par animal	dans le poids-vif	
	KG	%	
Abats Comestibles,Bovins	24	11	
Abats Comestibles,Buffle	33	10	
Abats Comestibl. de Porc	3	4.2	
GRAISSES D'ABATTAGE			
	Rendement	Contenu de graisses	
	par animal	dans le poids-vif	
	KG	%	
Graisse de Bovins	4	1.8	
Graisse de Buffle	5	1.6	
Graisse de Porc	4	5.6	
CUIRS ET PEAUX			
	Poids moyen par	Contenu de peaux	
	unité fraîche	dans le poids-vif	
	KG ou GR	%	
Peaux Fraîches de Bovins	30	13	

Peaux Fraîches de Buffle	33	10	
LAIT			
	Rendement par	Coefficients	Déchets des
	femelle laitière	d'extraction	disponibilités
	KG	%	%
Lait de Vache, Ent, Frai	170		5
OEUFs			
	Rendement par	Oeufs à couvrir %	Poids moyen
	pondeuse	de la production	d'un oeuf
	KG	%	GR
Oeufs de Poule	4.1	10	39
Oeufs Exc Oeufs de Poule	5		51

KOREA, DEM. PEOP. REP. OF**CROPS AND DERIVED PRODUCTS**

	Seeding rates	Extraction rates	Waste of supply
	KG/HA	%	%
CEREALS			
Wheat	86		7.5
Flour of Wheat		76	1
Bran of Wheat		18	
Rice, Paddy	70		5
Milled Paddy Rice		68	1.7
Bran of Rice		8	
Oil of Rice Bran		18	
Cake of Rice Bran		80	
Barley	74		5
Pot Barley		68	
Bran of Barley		23	
Malt of Barley		80	
Maize	40		7.7
Germ of Maize		5	
Flour of Maize		80	1
Bran of Maize		8	
Oil of Maize		45	
Cake of Maize		52	
Maize Gluten		12	
Starch of Maize		85	
Rye	70		3
Oats	75		5
Oats, Rolled		50	0.5
Bran of Oats		15	
Millet			5
Flour of Millet		70	
Bran of Millet		20	
Sorghum	30		5
Flour of Sorghum		75	
Bran of Sorghum		20	
ROOTS AND TUBERS			
Potatoes			10
Sweet Potatoes	303		10
PULSES			
Beans, Dry	80		3
NUTS			
Chestnuts			10
OIL-BEARING CROPS			
Soybeans	80		4
Oil of Soya Beans		18	

Cake of Soya Beans		78	
Cottonseed	40	66	
Oil of Cotton Seed		17	
Cake of Cotton Seed		45	
VEGETABLES AND MELONS			
Cabbages		12	
Tomatoes		12	
Pumpkins, Squash, Gourds		12	
Cucumbers and Gherkins		12	
Eggplants		12	
Chillies+Peppers, Green		10	
Onions+Shallots, Green		8	
Onions, Dry		5	
Garlic		5	
Vegetables Fresh Nes		10	
Watermelons		10	
Cantaloupes+Oth Melons		10	
FRUITS AND BERRIES			
Apples		10	
Pears		10	
Peaches and Nectarines		10	
Fruit Fresh Nes		10	
OTHER CROPS			
Cotton Lint		33	
LIVESTOCK NUMBERS			
	Birth rate	Take-off rate	
	%	%	
Cattle		22	
Sheep		33	
Goats		30	
Pigs		74	
Chickens		201	
LIVESTOCK PRODUCTS			
MEAT			
	Average	Average	Carcass weight as
	live weight	carcass weight	% of live weight
	KG or GR/AN	KG or GR/AN	%
Cattle	290	150	51
Sheep	33	15	45
Goats	33	15	45
Pigs	66	50	75
Chickens	1300	1100	84
EDIBLE OFFALS			
	Yield per	Offals content	
	animal	of live weight	
	KG	%	

Offals of Cattle, Edible	26	9	
Offals of Sheep, Edible	2.5	7.6	
Offals of Goats, Edible	3	9.1	
Offals of Pigs, Edible	4	6.1	
SLAUGHTER FATS			
	Yield per	Fats content	
	animal	of live weight	
	KG	%	
Fat of Cattle	4	1.4	
Fat of Sheep	0.5	1.5	
Fat of Goats	0.5	1.5	
Fat of Pigs	3.5	5.3	
HIDES AND SKINS			
	Average fresh	Hides content	
	weight per piece	of live weight	
	KG or GR	%	
Cattle Hides, Fresh	21	7.2	
Sheepskins, Fresh	3	9.1	
Goatskins, Fresh	2	6.1	
MILK			
	Yield per	Extraction rates	Waste of supply
	milking animal		
	KG	%	%
Cow Milk, Whole, Fresh	2326		
EGGS			
	Yield per	Hatching eggs as	Average weight
	layer	% of production	of an egg
	KG	%	GR
Hen Eggs	7.6	1.9	50

KOREA, REPUBLIC OF

CROPS AND DERIVED PRODUCTS

	Seeding rates	Extraction rates	Waste of supply
	KG/HA	%	%
CEREALS			
Wheat	119		0.4
Flour of Wheat		75	
Bran of Wheat		10	
Wheat Starch		69	
Wheat Gluten		20	
Wheat Fermented Beverage		120	
Rice, Paddy	45		8.3
Milled Paddy Rice		73	
Bran of Rice		7	
Oil of Rice Bran		8	
Cake of Rice Bran		77	
Rice Fermented Beverages		566	
Barley	120		2.1
Pot Barley		70	
Barley, Pearled		66	
Bran of Barley		32	
Barley Flour and Grits		42	
Malt of Barley		76	
Maize	25		0.6
Germ of Maize		7	
Flour of Maize		60	
Bran of Maize		10	
Oil of Maize		45	
Cake of Maize		50	
Maize Gluten		8	
Starch of Maize		68	
Rye	69		3
Millet	16		5
Flour of Millet		70	
Bran of Millet		20	
Sorghum	5		2
Buckwheat	60		3
Cereals Nes	20		
ROOTS AND TUBERS			
Potatoes	1500		11
Potato Starch		16	
Sweet Potatoes	750		10
PULSES			
Beans, Dry	60		4.9
Peas, Dry			3

Pulses Nes	50	3
Flour of Pulses		80
Bran of Pulses		15
SUGAR CROPS		
Sugar Refined		92
NUTS		
Chestnuts		5
Preprd Nuts(Excl.Grnuts)		100
OIL-BEARING CROPS		
Soybeans	60	0.7
Oil of Soya Beans		18
Cake of Soya Beans		76
Soya Sauce		500
Soya Paste		360
Soya Curd		200
Groundnuts in Shell	70	2
Groundnuts Shelled		50
Oil of Groundnuts		52
Cake of Groundnuts		35
Prepared Groundnuts		100
Oil of Coconuts		64
Cake of Coconuts		33
Castor Beans		3
Oil of Castor Beans		45
Rapeseed	10	3
Oil of Rapeseed		35
Cake of Rapeseed		61
Sesame Seed	5	0.9
Oil of Sesame Seed		45
Cake of Sesame Seed		45
Oil of Mustard Seed		30
Cake of Mustard		45
Cottonseed		66
Oil of Cotton Seed		18
Cake of Cotton Seed		55
Oil of Linseed		34
Cake of Linseed		60
VEGETABLES AND MELONS		
Cabbages		18
Lettuce		20
Spinach		20
Tomatoes		20
Pumpkins, Squash, Gourds		12
Cucumbers and Gherkins		12
Eggplants		8
Chillies+Peppers, Green		10
Onions+Shallots, Green		15
Onions, Dry		17
Garlic		5
Carrots		20
Mushrooms		10
Dried Mushrooms		30

Canned Mushrooms	115	
Vegetables Fresh Nes		15
Vegetables Prepared Nes	88	
Watermelons		15
Cantaloupes+Oth Melons		15
FRUITS AND BERRIES		
Bananas		5
Oranges		10
Tang.Mand.Clement.Satsma		5
Lemons and Limes		5
Apples		10
Ferm. Beverages Exc Wine	80	
Pears		10
Peaches and Nectarines		10
Plums		10
Plums, Dried (Prunes)	25	
Strawberries		10
Grapes		10
Grape Juice	65	
Pineapples		5
Persimmons		10
Fruit Fresh Nes		10
STIMULANTS AND BEVERAGES		
Coffee Roasted	70	
Coffee Subst Cont Coffee	100	
Coffee Extracts	33	
Cocoa Paste	80	
Cocoa Husks+Shell	20	
Cocoa Butter	47	
Cocoa Powder and Cake	53	
Chocolate Products Nes	470	
OTHER CROPS		
Cotton Lint	33	
Cotton Linter	2	
LIVESTOCK NUMBERS		
	Birth rate	Take-off rate
	%	%
Cattle	31	
Sheep	29	
Goats	57	
Pigs	160	
Chickens	400	
Rabbits	349	
LIVESTOCK PRODUCTS		
MEAT		
	Average	Average
	live weight	carcass weight
		Carcass weight as % of live weight

	KG or GR/AN	KG or GR/AN	%
Cattle	500	305	61
Sheep	30	14	46
Goats	30	15	50
Pigs	90	67	74
Chickens	1800	1190	66
Ducks		1300	
Geese		2000	
Rabbits	2800	2000	71
EDIBLE OFFALS			
	Yield per animal	Offals content of live weight	
	KG	%	
Offals of Cattle, Edible	35	7	
Offals of Sheep, Edible	4	13	
Offals of Goats, Edible	3	10	
Offals of Pigs, Edible	8.9	9.9	
SLAUGHTER FATS			
	Yield per animal	Fats content of live weight	
	KG	%	
Fat of Cattle	14	2.8	
Fat of Sheep	0.6	2	
Fat of Goats	0.5	1.7	
Fat of Pigs	4.5	5	
HIDES AND SKINS			
	Average fresh weight per piece	Hides content of live weight	
	KG or GR	%	
Cattle Hides, Fresh	36	7.2	
Sheepskins, Fresh	3	10	
Goatskins, Fresh	2.5	8.3	
Rabbit Skins	400	14	
MILK			
	Yield per milking animal	Extraction rates	Waste of supply
	KG	%	%
Cow Milk, Whole, Fresh	6032		0.1
Butter of Cow Milk		5	
Whole Milk, Evaporated		38	
Dry Whole Cow Milk		12	
Goat Milk	55		
EGGS			
	Yield per layer	Hatching eggs as % of production	Average weight of an egg
	KG	%	GR
Hen Eggs	9.9	6	55

Eggs Excl Hen	9.6	80
HONEY		
Honey yield		
per beehive		
KG		
Honey	8.8	

KUWAIT**CROPS AND DERIVED PRODUCTS**

	Seeding rates	Extraction rates	Waste of supply
	KG/HA	%	%
CEREALS			
Flour of Wheat		81	10
Bran of Wheat		15	
Barley	9		5.2
Maize	37		4.3
ROOTS AND TUBERS			
Potatoes	180		
NUTS			
Chestnuts			10
OIL-BEARING CROPS			
Oil of Soya Beans		18	
Cake of Soya Beans		80	
Oil of Groundnuts		44	
Cake of Groundnuts		55	
VEGETABLES AND MELONS			
Tomatoes			10
Onions, Dry	6		10
Vegetables Fresh Nes	4.5		10
Cantaloupes+Oth Melons	2.5		10
FRUITS AND BERRIES			
Oranges			10
Lemons and Limes			10
Grapes			10
Dates			10
Fruit Fresh Nes			10

LIVESTOCK NUMBERS

	Birth rate	Take-off rate
	%	%
Cattle	85	16
Sheep	85	70
Goats	85	30
Chickens		68

LIVESTOCK PRODUCTS

MEAT			
	Average	Average	Carcass weight as
	live weight	carcass weight	% of live weight

	KG or GR/AN	KG or GR/AN	%
Cattle	357	195	55
Sheep	49	26	53
Goats	40	21	53
Chickens	1500	1050	70
Camels	700	350	50
EDIBLE OFFALS			
	Yield per animal	Offals content of live weight	
	KG	%	
Offals of Cattle, Edible	34	9.5	
Offals of Sheep, Edible	5	10	
Offals of Goats, Edible	2.5	6.3	
Offals of Camel, Edible	25	3.6	
SLAUGHTER FATS			
	Yield per animal	Fats content of live weight	
	KG	%	
Fat of Cattle	5	1.4	
Fat of Sheep	1.5	3.1	
Fat of Goats	0.7	1.8	
Fat of Camels	10	1.5	
HIDES AND SKINS			
	Average fresh weight per piece	Hides content of live weight	
	KG or GR	%	
Cattle Hides, Fresh	25	7	
Sheepskins, Fresh	6	12	
Goatskins, Fresh	2.5	6.3	
Camel Hides, Fresh	20	2.9	
MILK			
	Yield per milking animal	Extraction rates	Waste of supply
	KG	%	%
Cow Milk, Whole, Fresh	4600		
Sheep Milk	80		
Goat Milk	146		
EGGS			
	Yield per layer	Hatching eggs as % of production	Average weight of an egg
	KG	%	GR
Hen Eggs	19	18	62
WOOL			
	Yield per sheep shorn	Clean yield of greasy wool	
	KG	%	

Wool, Greasy

1.2

51

LAOS

CULTURES ET PRODUITS DÉRIVÉS

	Taux d'ensemencement KG/HA	Coefficients d'extraction %	Déchets des disponibilités %
CÉRÉALES			
Farine de Blé		72	
Son de Blé		26	
Riz, Paddy	60		3
Riz usiné		60	
Son de Riz		10	
Huile de Son de Riz		18	
Tourteaux de Son de Riz		80	
Maïs	19		2
Farine de Maïs		90	
Son de Maïs		8	
RACINES ET TUBERCULES			
Pommes de Terre	800		10
Patates Douces			10
Manioc			10
LÉGUMINEUSES SÈCHES			
Légumineuses Sèches Nda	40		2
CULTURES SACCHARIFÈRES			
Canne à sucre			5
CULTURES OLÉIFÈRES			
Graines de Soja	25		
Huile de Soja		18	
Tourteaux de Soja		80	
Arachides Non décortiq	50		
Arachides décortiquées		70	
Huile d'Arachide		46	
Tourteaux d'Arachides		54	
Graines de Coton	19	66	1
Huile de Coton		17	
Tourteaux de Coton		50	
LÉGUMES ET MELONS			
Légumes Frais Nda			5
Cantaloups et Autr Melon			5
FRUITS ET BAIES			
Bananes	500		5
Oranges	300		5
Tang.Mand.Clément.Satsma			5
Citrons et Limes	300		5
Pamplemousses+Pomelos			5
Fruits à Noyau Frais Nda			5
Mangues	150		5

Ananas	60000	5	
Fruits Frais Nda		5	
AUTRES CULTURES			
Fibres de Coton	33		
ANIMAUX D'ÉLEVAGE			
	Coefficient de natalité	Coefficient d'abattages	
	%	%	
Bovins	57	19	
Buffles	45	14	
Caprins	120	25	
Porcins		82	
Poules		88	
PRODUITS DE L'ÉLEVAGE			
VIANDE			
	Poids-vif moyen	Poids moyen de la carcasse	Poids de carcasse en % du poids-vif
	KG ou GR/AN	KG ou GR/AN	%
Bovins	130	78	60
Buffles	200	110	55
Caprins	20	11	55
Porcins	30	21	70
Poules	1200	850	70
Canards	2000	1500	75
Oies		2500	
ABATS COMESTIBLES			
	Rendement par animal	Contenu d'abats dans le poids-vif	
	KG	%	
Abats Comestibles,Bovins	14	11	
Abats Comestibles,Buffle	20	10	
Abats Comestib de Chèvre	2.2	11	
Abats Comestibl. de Porc	3	10	
GRAISSES D'ABATTAGE			
	Rendement par animal	Contenu de graisses dans le poids-vif	
	KG	%	
Graisse de Bovins	2.8	2.2	
Graisse de Buffle	4	2	
Graisse de Caprins	0.5	2.5	
Graisse de Porc	2	6.7	
CUIRS ET PEAUX			
	Poids moyen par unité fraîche	Contenu de peaux dans le poids-vif	
	KG ou GR	%	

Peaux Fraîches de Bovins	12	9.2	
Peaux Fraîches de Buffle	16	8	
Peaux Fraîches Caprins	2.5	12	
LAIT			
	Rendement par	Coefficients	Déchets des
	femelle laitière	d'extraction	disponibilités
	KG	%	%
Lait de Vache, Ent, Frai	200		5
OEUFs			
	Rendement par	Oeufs à couvrir %	Poids moyen
	pondeuse	de la production	d'un oeuf
	KG	%	GR
Oeufs de Poule	4	8	50
Oeufs Exc Oeufs de Poule	4		40

LIBAN

CULTURES ET PRODUITS DÉRIVÉS

	Taux d'ensemencement KG/HA	Coefficients d'extraction %	Déchets des disponibilités %
CÉRÉALES			
Blé	140		3.3
Farine de Blé		78	
Son de Blé		20	
Riz usiné			1.1
Orge	75		4
Malt d'Orge		75	
Maïs	29		5
Farine de Maïs		85	
Son de Maïs		8	
Avoine	99		
Avoine Mondée		60	
Son d'Avoine		15	
Sorgho	19		
RACINES ET TUBERCULES			
Pommes de Terre	1900		10
Farine de Pommes de Terr		25	
Taros (Colocases)	1000		10
LÉGUMINEUSES SÈCHES			
Haricots Secs	80		3.4
Fèves Sèches	80		4
Pois Secs	130		7
Pois Chiches	130		2
Lentilles	160		2
Vesces	150		
Légumineuses Sèches Nda			3.3
CULTURES SACCHARIFÈRES			
Sucre Betterave (Brut)		14	
Sucre Raffiné		92	
Mélasses		4.5	
Pulpe Betteraves Sèche		5	
CULTURES OLÉIFÈRES			
Graines de Soja			3
Huile de Soja		20	
Tourteaux de Soja		75	
Arachides Non décortiq	50		5
Arachides décortiquées		65	
Huile d'Arachide		40	
Tourteaux d'Arachides		50	
Huile d'Olive		20	
Graines de Tournesol	50		1

Huile de Tournesol	35	
Tourteaux de Tournesol	38	
Résidus d'Olives	20	
Huile de Résidus d'Olive	6.5	
Graines de Sésame	15	5.2
Huile de Sésame	45	
Tourteaux de Sésame	50	
Huile de Coton	18	
Tourteaux de Coton	45	
LÉGUMES ET MELONS		
Choux		10
Artichauts		7
Laitue		10
Epinards		8
Tomates		10
Choux-Fleurs		7
Courges et Autres Cucurb		5
Concombres et Cornichons		5
Aubergines		5
Oignons Secs		7
Ail		7
Haricots Verts à Ecosser		15
Petits Pois		15
Fèves Vertes		15
Carottes		10
Légumes Frais Nda		10
Légumes déshydratés	15	
Légumes Cons Au Vinaigre	80	
Légumes Surgelés	90	
Légumes En Cons Tempor	80	
Pastèques		5
Cantaloups et Autr Melon		5
FRUITS ET BAIES		
Bananes	2000	2
Oranges	400	7
Tang.Mand.Clément.Satsma	400	5
Citrons et Limes	500	7
Pamplemousses+Pomelos	350	10
Pommes	350	10
Poires	400	15
Coings	400	5
Abricots	400	15
Cerises	350	15
Pêches et Nectarines	400	10
Prunes	400	15
Fraises	8000	10
Raisins	900	10
Raisins Secs	20	
Moût de Raisins	65	
Vin	70	
Figues	500	10
Figues Sèches	20	

Fruits Frais Nda	10		
STIMULANTS ET BOISSONS			
Café Torréfié	80		
Pâte de Cacao	80		
Coque+Décht Cacao	20		
Beurre Graisse de Cacao	47		
Poudre de Cacao	53		
Chocolat et Aut Prep	250		
AUTRES CULTURES			
Linters de Coton	10		
ANIMAUX D'ÉLEVAGE			
	Coefficient	Coefficient	
	de natalité	d'abattages	
	%	%	
Bovins	75	40	
Ovins	75	40	
Caprins	65	25	
Porcins	2000	200	
Poules		75	
PRODUITS DE L'ÉLEVAGE			
VIANDE			
	Poids-vif	Poids moyen	Poids de carcasse
	moyen	de la carcasse	en % du poids-vif
	KG ou GR/AN	KG ou GR/AN	%
Bovins	383	192	50
Ovins	50	25	50
Caprins	46	22	48
Porcins	100	75	75
Poules	1380	1060	77
ABATS COMESTIBLES			
	Rendement	Contenu d'abats	
	par animal	dans le poids-vif	
	KG	%	
Abats Comestibles,Bovins	20	5.2	
Abats Comestibles Ovins	3.5	7	
Abats Comestib de Chèvre	3	6.5	
Abats Comestibl. de Porc	5.5	5.5	
GRAISSES D'ABATTAGE			
	Rendement	Contenu de graisses	
	par animal	dans le poids-vif	
	KG	%	
Graisse de Bovins	4.5	1.2	
Graisse d' Ovins	6.5	12	
Graisse de Caprins	0.7	1.5	
Graisse de Porc	7	7	

CUIRS ET PEAUX

	Poids moyen par unité fraîche KG ou GR	Contenu de peaux dans le poids-vif %
Peaux Fraîches de Bovins	20	5.2
Peaux Fraîches d'Ovins	4.5	8.8
Peaux Fraîches Caprins	3.5	7.6

LAIT

	Rendement par femelle laitière KG	Coefficients d'extraction %	Déchets des disponibilités %
Lait de Vache, Ent, Frai	4093		5
Lait Entier, Evaporé		40	
Fromage (Lait Ent. Vache)		14	
Lait de Brebis	138		
Fromage de Brebis		18	
Lait de Chèvre	134		
Fromage de Chèvre		14	

OEUFS

	Rendement par pondeuse KG	Oeufs à couvrir % de la production %	Poids moyen d'un oeuf GR
Oeufs de Poule	8	12	50

LAINES

	Rendement par mouton tondu KG	Rendement en laine dessuintée %
Laine en Suint	3.6	50

MIEL

	Rendement en miel par ruche KG
Miel	11

MALAYSIA**CROPS AND DERIVED PRODUCTS**

	Seeding rates	Extraction rates	Waste of supply
	KG/HA	%	%
CEREALS			
Flour of Wheat		70	
Bran of Wheat		26	
Germ of Wheat		2	
Wheat Starch		80	
Wheat Gluten		10	
Rice, Paddy	29		3
Rice, Husked		90	
Milled Paddy Rice		65	
Bran of Rice		8	
Maize	23		5
Germ of Maize		7	
Flour of Maize		70	
Bran of Maize		18	
Oats, Rolled		50	
Bran of Oats		15	
ROOTS AND TUBERS			
Flour of Potatoes		20	
Sweet Potatoes	899		10
Cassava			5
Flour of Cassava		23	
Cassava Tapioca		30	
Cassava Dried		38	
Cassava Starch		20	
Roots and Tubers Nes			2
SUGAR CROPS			
Cane Sugar		9.2	
Sugar Refined		96	
Molasses		4.8	
Bagasse		31	
NUTS			
Cashew Nuts			2
Hazelnuts Shelled		50	
Preprd Nuts(Excl.Grnuts)		100	
OIL-BEARING CROPS			
Soybeans	66		
Oil of Soya Beans		18	
Cake of Soya Beans		79	
Groundnuts in Shell	80		2
Groundnuts Shelled		65	
Prepared Groundnuts		100	

Coconuts		2
Coconuts, Dessicated	20	
Copra	18	
Oil of Coconuts	60	
Cake of Coconuts	35	
Palm Kernels	5.7	
Oil of Palm	19	2
Oil of Palm Kernels	44	1
Cake of Palm Kernels	54	
Oil of Sunflower Seed	45	
Cake of Sunflower Seed	50	
Oil of Rapeseed	40	
Cake of Rapeseed	37	
Oil of Sesame Seed	44	
Cake of Sesame Seed	50	
Flour of Mustard	70	
VEGETABLES AND MELONS		
Cabbages		2
Tomatoes		5
Pumpkins, Squash, Gourds		5
Cucumbers and Gherkins		5
Vegetables Fresh Nes		10
Vegetables Prepared Nes	80	
Watermelons		10
FRUITS AND BERRIES		
Bananas		20
Oranges		3
Oranjuice Concentrated	15	
Lemons and Limes		3
Grapefruit and Pomelo		5
Grapefruitjuice Sing-Str	40	
Grapefruitjuice Concentr	15	
Citrus Fruit Nes		5
Applejuice Concentrated	15	
Plums, Dried (Prunes)	40	
Must of Grapes	50	
Mangoes		5
Pineapples, Canned	35	
Pineapplejuice Sing-Stre	20	
Papayas		3
Fruit Tropical Fresh Nes		10
Fruit Fresh Nes		10
STIMULANTS AND BEVERAGES		
Coffee, Green		1
Coffee Roasted	80	
Coffee Subst Cont Coffee	30	
Coffee Extracts	7	
Cocoa Paste	80	
Cocoa Husks+Shell	15	
Cocoa Butter	48	
Cocoa Powder and Cake	42	
Chocolate Products Nes	470	

Tea	1		
LIVESTOCK NUMBERS			
	Birth rate	Take-off rate	
	%	%	
Cattle	40	17	
Buffaloes	38	11	
Sheep	89	13	
Goats	107	10	
Pigs	75	165	
Chickens		500	
LIVESTOCK PRODUCTS			
MEAT			
	Average	Average	Carcass weight as
	live weight	carcass weight	% of live weight
	KG or GR/AN	KG or GR/AN	%
Cattle	300	113	38
Buffaloes	350	181	52
Sheep	25	16	64
Goats	20	9.1	46
Pigs	90	60	67
Chickens	2000	1600	80
Ducks	3100	2500	84
Horses	250	120	48
EDIBLE OFFALS			
	Yield per	Offals content	
	animal	of live weight	
	KG	%	
Offals of Cattle, Edible	10	3.4	
Offals of Buffalo,Edible	12	3.4	
Offals of Sheep, Edible	0.9	3.6	
Offals of Goats, Edible	0.7	3.5	
Offals of Pigs, Edible	1.7	1.9	
Offals of Horse	15	6	
SLAUGHTER FATS			
	Yield per	Fats content	
	animal	of live weight	
	KG	%	
Fat of Cattle	2.5	0.8	
Fat of Buffalo	3	0.9	
Fat of Sheep	0.2	0.8	
Fat of Goats	0.2	1	
Fat of Pigs	6.5	7.2	

HIDES AND SKINS

	Average fresh	Hides content
	weight per piece	of live weight
	KG or GR	%
Cattle Hides, Fresh	18	6
Buffalo Hides, Fresh	25	7.1
Sheepskins, Fresh	4	16
Goatskins, Fresh	3	15
Horse Hides, Fresh	20	8

MILK

	Yield per	Extraction rates	Waste of supply
	milking animal		
	KG	%	%
Cow Milk, Whole, Fresh	1982		2.5
Cream, Fresh		12	
Whole Milk, Condensed		275	
Whole Milk, Evaporated		550	
Buffalo Milk	1150		

EGGS

	Yield per	Hatching eggs as	Average weight
	layer	% of production	of an egg
	KG	%	GR
Hen Eggs	14	12	60
Eggs Excl Hen	17		70

WOOL

	Yield per	Clean yield of
	sheep shorn	greasy wool
	KG	%
Wool, Greasy	1	60

MALDIVES**CROPS AND DERIVED PRODUCTS**

	Seeding rates	Extraction rates	Waste of supply
	KG/HA	%	%
CEREALS			
Wheat			8
Flour of Wheat		72	
Bran of Wheat		26	
Milled Paddy Rice			1.1
Maize			3
Germ of Maize		5	
Flour of Maize		80	
Bran of Maize		8	
Millet	22		2.9
Flour of Millet		90	
Bran of Millet		8	
ROOTS AND TUBERS			
Sweet Potatoes			3
Taro (Coco Yam)			3
Roots and Tubers Nes			3
PULSES			
Pulses Nes	40		3.9
OIL-BEARING CROPS			
Copra		20	
Oil of Coconuts		60	
Cake of Coconuts		38	
VEGETABLES AND MELONS			
Vegetables Fresh Nes			2
FRUITS AND BERRIES			
Bananas			2
Fruit Fresh Nes			2

MONGOLIA**CROPS AND DERIVED PRODUCTS**

	Seeding rates	Extraction rates	Waste of supply
	KG/HA	%	%
CEREALS			
Wheat	176		4.6
Flour of Wheat		73	5.1
Bran of Wheat		24	
Milled Paddy Rice			2.4
Barley	192		8.9
Malt of Barley		80	
Oats			61
Flour of Millet			2
Cereals Nes	1100		
ROOTS AND TUBERS			
Potatoes	2364		10
PULSES			
Pulses Nes	50		5
VEGETABLES AND MELONS			
Vegetables Fresh Nes			10
FRUITS AND BERRIES			
Fruit Fresh Nes			10

LIVESTOCK NUMBERS

	Birth rate	Take-off rate
	%	%
Cattle	101	18
Sheep	97	34
Goats	92	20
Pigs		49
Chickens		33

LIVESTOCK PRODUCTS

MEAT			
	Average live weight	Average carcass weight	Carcass weight as % of live weight
	KG or GR/AN	KG or GR/AN	%
Cattle	266	133	50
Sheep	46	19	42
Goats	32	14	44
Pigs	77	47	61
Chickens	1493	1148	76

Horses	278	139	50
Camels	586	234	39
EDIBLE OFFALS			
	Yield per	Offals content	
	animal	of live weight	
	KG	%	
Offals of Cattle, Edible	30	11	
Offals of Sheep, Edible	4.8	10	
Offals of Goats, Edible	4.8	14	
Offals of Pigs, Edible	10	13	
Offals of Camel, Edible	19	3.2	
SLAUGHTER FATS			
	Yield per	Fats content	
	animal	of live weight	
	KG	%	
Fat of Cattle	4	1.5	
Fat of Sheep	0.9	1.9	
Fat of Goats	0.4	1.2	
Fat of Pigs	4.5	5.8	
Fat of Camels	16	2.8	
HIDES AND SKINS			
	Average fresh	Hides content	
	weight per piece	of live weight	
	KG or GR	%	
Cattle Hides, Fresh	28	10	
Sheepskins, Fresh	6	12	
Goatskins, Fresh	4	12	
Horse Hides, Fresh	30	10	
Camel Hides, Fresh	40	6.8	
MILK			
	Yield per	Extraction rates	Waste of supply
	milking animal		
	KG	%	%
Cow Milk, Whole, Fresh	323		2
Butter of Cow Milk		5.3	
Cheese of Sheep Milk		12	
Camel Milk	117		
EGGS			
	Yield per	Hatching eggs as	Average weight
	layer	% of production	of an egg
	KG	%	GR
Hen Eggs		0.8	50
WOOL			
	Yield per	Clean yield of	
	sheep shorn	greasy wool	
	KG	%	

Wool, Greasy	1.5	59
HONEY		
Honey yield		
per beehive		
KG		
Honey	3.3	

NEPAL**CROPS AND DERIVED PRODUCTS**

	Seeding rates KG/HA	Extraction rates %	Waste of supply %
CEREALS			
Wheat	100		10
Flour of Wheat		96	1
Bran of Wheat		3.9	
Rice, Paddy	55		9.6
Milled Paddy Rice		65	1.7
Bran of Rice		8	
Oil of Rice Bran		21	
Cake of Rice Bran		70	
Barley	40		10
Malt of Barley		80	
Maize	20		10
Flour of Maize		97	1
Bran of Maize		2	
Millet	20		9.8
Flour of Millet		93	1
Bran of Millet		2.5	
ROOTS AND TUBERS			
Potatoes	1000		15
Roots and Tubers Nes			15
PULSES			
Beans, Dry			5
Chick-Peas	60		5
Pigeon Peas	40		5
Lentils	40		5
Pulses Nes	45		5
Flour of Pulses		70	
Bran of Pulses		27	
SUGAR CROPS			
Sugar Cane			10
Cane Sugar		10	
Sugar Refined		92	
Molasses		3.4	
OIL-BEARING CROPS			
Soybeans	60		5
Oil of Soya Beans		16	
Cake of Soya Beans		78	
Groundnuts Shelled		75	
Oil of Groundnuts		45	
Cake of Groundnuts		50	
Mustard Seed	10		5

Oil of Mustard Seed	38		
Cake of Mustard	62		
Linseed	30		5
Oil of Linseed	33		
Cake of Linseed	60		
VEGETABLES AND MELONS			
Vegetables Fresh Nes			10
FRUITS AND BERRIES			
Fruit Fresh Nes			15
LIVESTOCK NUMBERS			
	Birth rate	Take-off rate	
	%	%	
Cattle	60	8.2	
Buffaloes	55	11	
Sheep	95	42	
Goats	132	75	
Pigs	150	95	
Chickens		98	
LIVESTOCK PRODUCTS			
MEAT			
	Average	Average	Carcass weight as
	live weight	carcass weight	% of live weight
	KG or GR/AN	KG or GR/AN	%
Cattle	170	85	50
Buffaloes	368	184	50
Sheep	28	14	50
Goats	24	12	50
Pigs	27	14	50
Chickens	1300	975	75
Ducks		703	
EDIBLE OFFALS			
	Yield per	Offals content	
	animal	of live weight	
	KG	%	
Offals of Cattle, Edible	17	10	
Offals of Buffalo, Edible	37	10	
Offals of Sheep, Edible	5	18	
Offals of Goats, Edible	4.3	18	
Offals of Pigs, Edible	4	15	
SLAUGHTER FATS			
	Yield per	Fats content	
	animal	of live weight	
	KG	%	
Fat of Cattle	2.5	1.5	
Fat of Buffalo	3.7	1	

Fat of Sheep	0.4	1.5	
Fat of Goats	0.5	2	
Fat of Pigs	0.3	1	
HIDES AND SKINS			
	Average fresh	Hides content	
	weight per piece	of live weight	
	KG or GR	%	
Cattle Hides, Fresh	2	1.2	
Buffalo Hides, Fresh	31	8.4	
Sheepskins, Fresh	2	7.1	
Goatskins, Fresh	2	8.3	
MILK			
	Yield per	Extraction rates	Waste of supply
	milking animal		
	KG	%	%
Cow Milk, Whole, Fresh	380		
Ghee (From Cow Milk)		4.5	
Buffalo Milk	832		
Ghee (From Buffalo Milk)		7	
Sheep Milk	40		
Goat Milk	50		
EGGS			
	Yield per	Hatching eggs as	Average weight
	layer	% of production	of an egg
	KG	%	GR
Hen Eggs	4.9	5	50
Eggs Excl Hen	5.2		69
WOOL			
	Yield per	Clean yield of	
	sheep shorn	greasy wool	
	KG	%	
Wool, Greasy	0.7	55	

OMAN**CROPS AND DERIVED PRODUCTS**

	Seeding rates	Extraction rates	Waste of supply
	KG/HA	%	%

CEREALS

Wheat	100		3
Flour of Wheat		75	
Bran of Wheat		20	
Cereals Nes	80		5

VEGETABLES AND MELONS

Onions, Dry			10
Vegetables Fresh Nes			10
Vegetables Pr by Vinegar		100	

FRUITS AND BERRIES

Bananas			20
Lemons and Limes			10
Grapes			10
Mangoes			10
Dates			10
Fruit Fresh Nes			10

LIVESTOCK NUMBERS

	Birth rate	Take-off rate
	%	%

Cattle		14
Sheep		15
Goats		21
Chickens		155

LIVESTOCK PRODUCTS**MEAT**

	Average live weight KG or GR/AN	Average carcass weight KG or GR/AN	Carcass weight as % of live weight %
Cattle	260	130	50
Sheep	50	30	60
Goats	40	25	62
Chickens	1200	800	66
Camels	430	210	48

EDIBLE OFFALS

	Yield per	Offals content
--	-----------	----------------

	animal	of live weight	
	KG	%	
Offals of Cattle, Edible	28	10	
Offals of Sheep, Edible	5	10	
Offals of Goats, Edible	4.5	11	
Offals of Camel, Edible	25	5.8	
SLAUGHTER FATS			
	Yield per animal	Fats content of live weight	
	KG	%	
Fat of Cattle	5.5	2.1	
Fat of Sheep	1.5	3	
Fat of Goats	1	2.5	
Fat of Camels	15	3.5	
HIDES AND SKINS			
	Average fresh weight per piece	Hides content of live weight	
	KG or GR	%	
Cattle Hides, Fresh	15	5.8	
Sheepskins, Fresh	2	4	
Goatskins, Fresh	2.5	6.3	
Camel Hides, Fresh	15	3.5	
MILK			
	Yield per milking animal	Extraction rates	Waste of supply
	KG	%	%
Cow Milk, Whole, Fresh	420		
Ghee (From Cow Milk)		5	
Cheese (Whole Cow Milk)		15	
Sheep Milk	12		
Butter+Ghee (Sheep Milk)		5	
Cheese of Sheep Milk		20	
Goat Milk	110		
EGGS			
	Yield per layer	Hatching eggs as % of production	Average weight of an egg
	KG	%	GR
Hen Eggs		15	54

PAKISTAN**CROPS AND DERIVED PRODUCTS**

	Seeding rates	Extraction rates	Waste of supply
	KG/HA	%	%
CEREALS			
Wheat	107		2.3
Flour of Wheat		97	
Bran of Wheat		3	
Wheat Starch		85	
Wheat Gluten		10	
Rice, Paddy	95		3
Milled Paddy Rice		67	
Bran of Rice		8	
Oil of Rice Bran		14	
Cake of Rice Bran		80	
Barley	70		3
Pot Barley		70	
Barley, Pearled		50	
Bran of Barley		23	
Barley Flour and Grits		50	
Malt of Barley		70	
Maize	34		5
Flour of Maize		89	
Bran of Maize		9	
Maize Gluten		13	
Starch of Maize		85	
Millet	12		5
Flour of Millet		95	
Bran of Millet		3	
Sorghum	20		5
Flour of Sorghum		95	
Bran of Sorghum		3	
ROOTS AND TUBERS			
Potatoes	1000		10
Flour of Potatoes		25	
Sweet Potatoes			5
PULSES			
Beans, Dry	39		2
Chick-Peas	50		2
Lentils	29		2
Pulses Nes	39		2
Flour of Pulses		75	
Bran of Pulses		15	
SUGAR CROPS			
Sugar Cane			

Cane Sugar		10	
Beet Sugar		9.5	
Sugar (Noncentrifugal)		10	
Sugar Refined		92	
Molasses		5.1	
Bagasse		20	
NUTS			
Almonds Shelled		35	
Walnuts Shelled		50	
OIL-BEARING CROPS			
Oil of Soya Beans		17	
Cake of Soya Beans		80	
Groundnuts in Shell	150		1
Groundnuts Shelled		80	
Oil of Groundnuts		40	
Cake of Groundnuts		48	
Prepared Groundnuts		100	
Oil of Coconuts		62	
Cake of Coconuts		35	
Castor Beans	14		3.7
Oil of Castor Beans		40	
Oil of Sunflower Seed		33	
Cake of Sunflower Seed		45	
Rapeseed	7		3
Oil of Rapeseed		35	
Cake of Rapeseed		62	
Sesame Seed	5		2
Oil of Sesame Seed		40	
Cake of Sesame Seed		54	
Cottonseed	44	66	2.2
Oil of Cotton Seed		18	
Cake of Cotton Seed		50	
Linseed	30		2
Oil of Linseed		35	
Cake of Linseed		63	
VEGETABLES AND MELONS			
Onions, Dry			5
Garlic			5
Vegetables Fresh Nes			10
Vegetables Dehydrated		25	
Vegetables Pr by Vinegar		80	
Vegetables Prepared Nes		80	
Vegetables Frozen		80	
Veg. in Temp Preservativ		100	
Veg.Prepr or Pres.Frozen		90	
FRUITS AND BERRIES			
Bananas			10
Oranges			5
Oranjuice Single-Strengt		80	
Lemons and Limes			5
Apples			5
Ferm. Beverages Exc Wine		60	

Pears		5	
Apricots		5	
Dry Apricots	30		
Peaches and Nectarines		5	
Plums		5	
Plums, Dried (Prunes)	35		
Grapes		5	
Raisins	35		
Figs, Dried	50		
Dates		3	
Mango Juice	12		
Mango Pulp	65		
Fruit Tropical Fresh Nes		10	
STIMULANTS AND BEVERAGES			
Tea		2	
OTHER CROPS			
Cotton Lint	33		
Cotton Linter	3		
LIVESTOCK NUMBERS			
	Birth rate	Take-off rate	
	%	%	
Cattle	10		
Buffaloes	18		
Sheep	44		
Goats	56		
Chickens	189		
LIVESTOCK PRODUCTS			
MEAT			
	Average	Average	Carcass weight as
	live weight	carcass weight	% of live weight
	KG or GR/AN	KG or GR/AN	%
Cattle	363	181	49
Buffaloes	264	132	50
Sheep	38	19	50
Goats	36	16	46
Chickens	1420	1065	75
Ducks		1300	
EDIBLE OFFALS			
	Yield per	Offals content	
	animal	of live weight	
	KG	%	
Offals of Cattle, Edible	18	5	
Offals of Buffalo,Edible	13	4.9	
Offals of Sheep, Edible	5.4	14	
Offals of Goats, Edible	4.8	13	

SLAUGHTER FATS

	Yield per	Fats content
	animal	of live weight
	KG	%
Fat of Cattle	13	3.7
Fat of Buffalo	9.4	3.5
Fat of Sheep	1.5	3.9
Fat of Goats	1.1	3

HIDES AND SKINS

	Average fresh	Hides content
	weight per piece	of live weight
	KG or GR	%
Cattle Hides, Fresh	23	6.5
Buffalo Hides, Fresh	17	6.5
Sheepskins, Fresh	4.2	11
Goatskins, Fresh	4.3	11

MILK

	Yield per	Extraction rates	Waste of supply
	milking animal		
	KG	%	%
Cow Milk, Whole, Fresh	947		5
Buffalo Milk	1889		
Ghee (From Buffalo Milk)		5	
Sheep Milk	55		
Goat Milk	106		

EGGS

	Yield per	Hatching eggs as	Average weight
	layer	% of production	of an egg
	KG	%	GR
Hen Eggs	5.4	5.7	47
Eggs Excl Hen	3		58

WOOL

	Yield per	Clean yield of
	sheep shorn	greasy wool
	KG	%
Wool, Greasy	1.8	59

HONEY

	Honey yield
	per beehive
	KG
Honey	10

PHILIPPINES**CROPS AND DERIVED PRODUCTS**

	Seeding rates	Extraction rates	Waste of supply
	KG/HA	%	%
CEREALS			
Flour of Wheat		74	
Bran of Wheat		23	
Rice, Paddy	75		1.5
Milled Paddy Rice		65	6
Bran of Rice		8	
Rice Fermented Beverages		200	
Malt of Barley		75	
Maize	20		20
Germ of Maize		7	
Flour of Maize		72	
Bran of Maize		18	
Oil of Maize		40	
Cake of Maize		52	
Maize Gluten		10	
Starch of Maize		88	
ROOTS AND TUBERS			
Potatoes	2250		5
Flour of Potatoes		25	
Sweet Potatoes			5
Flour of Cassava		25	
Cassava Tapioca		20	
Cassava Dried		25	
Cassava Starch		18	
Taro (Coco Yam)	339		5
Yams	1000		5
Roots and Tubers Nes	500		5
PULSES			
Beans, Dry	8		2
Peas, Dry			1
Chick-Peas			1
SUGAR CROPS			
Sugar Cane			5.5
Cane Sugar		9.2	
Sugar (Noncentrifugal)		8	
Sugar Refined		92	
Molasses		3.8	
Bagasse		20	
NUTS			
Preprd Nuts(Excl.Grnuts)		100	
OIL-BEARING CROPS			

Soybeans	14	4.8
Oil of Soya Beans		18
Cake of Soya Beans		80
Soya Sauce		400
Groundnuts in Shell	49	5
Groundnuts Shelled		70
Prepared Groundnuts		100
Coconuts		11
Coconuts, Dessicated		15
Copra		23
Oil of Coconuts		64
Cake of Coconuts		35
Palm Kernels		7.8
Oil of Palm		28
Oil of Palm Kernels		45
Cake of Palm Kernels		50
Oil of Castor Beans		40
Cottonseed	30	66
Oil of Cotton Seed		18
Cake of Cotton Seed		45
VEGETABLES AND MELONS		
Cabbages	0.2	5
Tomatoes	0.2	5
Tomatojuice Single-Stren		70
Eggplants	0.2	5
Onions, Dry	3	5
Garlic		5
Vegetables Fresh Nes		5
Vegetables Dehydrated		40
Vegetables Pr by Vinegar		100
Vegetables Prepared Nes		80
Vegetables Frozen		80
Veg. in Temp Preservativ		100
Veg.Prep or Pres.Frozen		85
Watermelons	1.6	5
FRUITS AND BERRIES		
Bananas		5
Oranges		5
Oranjuc Single-Strengt		40
Tang.Mand.Clement.Satsma		5
Lemons and Limes		5
Apples		5
Pears		5
Grapes		5
Mangoes		5
Avocados		5
Pineapples		5
Pineapples, Canned		50
Pineapplejuice Sing-Stre		20
Pineapplejuice Concentr.		8
Mango Juice		12
Mango Pulp		70

Papayas			5
Fruit Tropical Fresh Nes			3
Fruit Fresh Nes			5
STIMULANTS AND BEVERAGES			
Coffee, Green			5
Coffee Roasted		75	
Coffee Extracts		35	
Cocoa Beans			2
Cocoa Paste		80	
Cocoa Husks+Shell		20	
Cocoa Butter		47	
Cocoa Powder and Cake		53	
Chocolate Products Nes		470	
OTHER CROPS			
Cotton Lint		33	
LIVESTOCK NUMBERS			
	Birth rate	Take-off rate	
	%	%	
Cattle	77	24	
Buffaloes	35	9.2	
Sheep		30	
Goats	161	36	
Pigs	1045	57	
Chickens		348	
Turkeys		88	
LIVESTOCK PRODUCTS			
MEAT			
	Average	Average	Carcass weight as
	live weight	carcass weight	% of live weight
	KG or GR/AN	KG or GR/AN	%
Cattle	400	200	50
Buffaloes	370	185	50
Sheep	26	13	50
Goats	30	13	43
Pigs	80	56	70
Chickens	1452	1118	77
Ducks		980	
Geese		1500	
Turkeys	2000	1500	75
Horses	207	103	50
EDIBLE OFFALS			
	Yield per	Offals content	
	animal	of live weight	
	KG	%	
Offals of Cattle, Edible	34	8.6	
Offals of Buffalo,Edible	32	8.6	

Offals of Sheep, Edible	2.5	9.6	
Offals of Goats, Edible	4.3	14	
Offals of Pigs, Edible	11	14	
Offals of Horse	12	5.8	
SLAUGHTER FATS			
	Yield per	Fats content	
	animal	of live weight	
	KG	%	
Fat of Cattle	5	1.3	
Fat of Buffalo	5	1.4	
Fat of Sheep	0.4	1.5	
Fat of Goats	0.4	1.3	
Fat of Pigs	7.7	9.6	
HIDES AND SKINS			
	Average fresh	Hides content	
	weight per piece	of live weight	
	KG or GR	%	
Cattle Hides, Fresh	20	5	
Buffalo Hides, Fresh	22	5.9	
Sheepskins, Fresh	3	11	
Goatskins, Fresh	2.8	9.3	
Horse Hides, Fresh	15	7.2	
MILK			
	Yield per	Extraction rates	Waste of supply
	milking animal		
	KG	%	%
Cow Milk, Whole, Fresh	1030		
Whole Milk, Evaporated			
Buffalo Milk	598		
EGGS			
	Yield per	Hatching eggs as	Average weight
	layer	% of production	of an egg
	KG	%	GR
Hen Eggs	5.5	6	48
Eggs Excl Hen	6.7		65

QATAR

CROPS AND DERIVED PRODUCTS

Seeding rates	Extraction rates	Waste of supply
KG/HA	%	%

CEREALS

Flour of Wheat	80
----------------	----

Bran of Wheat	18
---------------	----

ROOTS AND TUBERS

Potatoes	5
----------	---

VEGETABLES AND MELONS

Tomatoes	10
----------	----

Watermelons	10
-------------	----

Cantaloupes+Oth Melons	10
------------------------	----

FRUITS AND BERRIES

Grapes	10
--------	----

Fruit Fresh Nes	10
-----------------	----

LIVESTOCK NUMBERS

Birth rate	Take-off rate
%	%

Cattle	14
--------	----

Sheep	27
-------	----

Goats	23
-------	----

Chickens	85
----------	----

LIVESTOCK PRODUCTS

MEAT

Average	Average	Carcass weight as
live weight	carcass weight	% of live weight
KG or GR/AN	KG or GR/AN	%

Cattle	240	120	50
--------	-----	-----	----

Sheep	28	15	53
-------	----	----	----

Goats	25	14	56
-------	----	----	----

Chickens	1300	1082	83
----------	------	------	----

Camels	172
--------	-----

EDIBLE OFFALS

Yield per	Offals content
animal	of live weight
KG	%

Offals of Cattle, Edible	24	10
--------------------------	----	----

Offals of Sheep, Edible	3	10
-------------------------	---	----

Offals of Goats, Edible	2.8	11	
SLAUGHTER FATS			
	Yield per animal	Fats content of live weight	
	KG	%	
Fat of Cattle	5	2.1	
Fat of Sheep	0.5	1.8	
Fat of Goats	0.4	1.6	
HIDES AND SKINS			
	Average fresh weight per piece	Hides content of live weight	
	KG or GR	%	
Cattle Hides, Fresh	18	7.5	
Sheepskins, Fresh	2	7.1	
Goatskins, Fresh	2.5	10	
MILK			
	Yield per milking animal	Extraction rates	Waste of supply
	KG	%	%
Cow Milk, Whole, Fresh	1607		1
Sheep Milk	72		
Goat Milk	94		
Camel Milk	625		

SAUDI ARABIA, KINGDOM OF**CROPS AND DERIVED PRODUCTS**

	Seeding rates	Extraction rates	Waste of supply
	KG/HA	%	%
CEREALS			
Wheat	149		2
Flour of Wheat		80	
Bran of Wheat		20	
Rice, Paddy			2
Milled Paddy Rice		70	2
Bran of Rice		8	
Barley	80		3
Maize	40		3
Millet	25		5
Flour of Millet		95	
Bran of Millet		2	
Sorghum	24		5
Flour of Sorghum		95	
Bran of Sorghum		2	
ROOTS AND TUBERS			
Potatoes	2600		10
Potato Starch		13	
PULSES			
Beans, Dry			3.3
Broad Beans, Dry			3
Peas, Dry			3
Chick-Peas			3
Lentils			3
Pulses Nes	40		2
Flour of Pulses		85	
OIL-BEARING CROPS			
Groundnuts Shelled		70	
Olives			5
Sesame Seed			5
Oil of Sesame Seed		48	
Cake of Sesame Seed		50	
VEGETABLES AND MELONS			
Cabbages			10
Artichokes			10
Lettuce			10
Tomatoes			10
Cauliflower			10
Pumpkins, Squash, Gourds			10
Cucumbers and Gherkins			10
Eggplants			10

Chillies+Peppers, Green		10
Onions, Dry		5
Garlic		5
Leeks and Oth.Alliac.Veg		5.3
Beans, Green		5
Peas, Green		5
Broad Beans, Green		5
Carrots		10
Okra		10
Mushrooms		10
Vegetables Fresh Nes		10
Watermelons		10
Cantaloupes+Oth Melons		10
FRUITS AND BERRIES		
Bananas		3
Oranges		2
Oranjuice Single-Strengt	50	
Tang.Mand.Clement.Satsma		2
Lemons and Limes		2
Grapefruit and Pomelo		2
Grapefruitjuice Sing-Str	45	
Citrus Fruit Nes		2
Apples		10
Pears		10
Quinces		10
Apricots		10
Cherries		10
Peaches and Nectarines		10
Plums		10
Strawberries		10
Grapes		10
Figs		10
Mangoes		10
Avocados		5
Pineapples		10
Dates		1
Papayas		10
Fruit Tropical Fresh Nes		10
Fruit Fresh Nes		10
STIMULANTS AND BEVERAGES		
Coffee Roasted	80	
Cocoa Paste	80	
Cocoa Husks+Shell	20	
LIVESTOCK NUMBERS		
	Birth rate	Take-off rate
	%	%
	Cattle	46
	Sheep	28
	Goats	25

Chickens	341		
LIVESTOCK PRODUCTS			
MEAT			
	Average	Average	Carcass weight as
	live weight	carcass weight	% of live weight
	KG or GR/AN	KG or GR/AN	%
Cattle	383	191	50
Sheep	35	17	50
Goats	28	14	50
Chickens	1300	1000	76
Camels	447	223	49
EDIBLE OFFALS			
	Yield per	Offals content	
	animal	of live weight	
	KG	%	
Offals of Cattle, Edible	38	10	
Offals of Sheep, Edible	3.5	10	
Offals of Goats, Edible	2.6	9.4	
Offals of Camel, Edible	44	10	
SLAUGHTER FATS			
	Yield per	Fats content	
	animal	of live weight	
	KG	%	
Fat of Cattle	5.8	1.5	
Fat of Sheep	1.4	4	
Fat of Goats	0.5	1.8	
Fat of Camels	17	3.9	
HIDES AND SKINS			
	Average fresh	Hides content	
	weight per piece	of live weight	
	KG or GR	%	
Cattle Hides, Fresh	27	7.2	
Sheepskins, Fresh	3	8.6	
Goatskins, Fresh	2.5	8.9	
Camel Hides, Fresh	35	7.8	
MILK			
	Yield per	Extraction rates	Waste of supply
	milking animal		
	KG	%	%
Cow Milk, Whole, Fresh	7251		5
Butter of Cow Milk		4	
Sheep Milk	30		
Butter+Ghee (Sheep Milk)		5	
Goat Milk	47		
Camel Milk	500		

EGGS			
	Yield per layer	Hatching eggs as % of production	Average weight of an egg
	KG	%	GR
Hen Eggs	12	16	54
WOOL			
	Yield per sheep shorn	Clean yield of greasy wool	
	KG	%	
Wool, Greasy	1.1	52	

SINGAPORE**CROPS AND DERIVED PRODUCTS**

	Seeding rates	Extraction rates	Waste of supply
	KG/HA	%	%
CEREALS			
Wheat			5
Flour of Wheat		73	
Bran of Wheat		25	
Milled Paddy Rice			4
Rice Fermented Beverages		170	
Maize			1
Germ of Maize		10	
Flour of Maize		74	
Bran of Maize		10	
Oil of Maize		45	
Cake of Maize		50	
ROOTS AND TUBERS			
Potatoes			10
Flour of Potatoes		20	
Sweet Potatoes			3
Cassava			1.1
Flour of Cassava			2
Cassava Dried		38	
SUGAR CROPS			
Sugar Refined		92	
OIL-BEARING CROPS			
Oil of Groundnuts		45	
Cake of Groundnuts		50	
Prepared Groundnuts		80	
Oil of Palm Kernels		48	
Cake of Palm Kernels		50	
Oil of Sesame Seed		50	
Cake of Sesame Seed		30	
VEGETABLES AND MELONS			
Cabbages			5
Lettuce			5
Tomatoes			5
Cucumbers and Gherkins			5
Onions, Dry			5
Beans, Green			5
Vegetables Fresh Nes			5
Vegetables Dehydrated			5
Vegetables Pr by Vinegar			1
Vegetables Prepared Nes			3
Vegetables Frozen			2

Veg. in Temp Preservativ	1
Watermelons	5
FRUITS AND BERRIES	
Bananas	10
Oranges	5
Oranjice Concentrated	8
Lemons and Limes	5
Lemonjuice Single-Streng	60
Grapefruit and Pomelo	2
Grapefruitjuice Concentr	15
Citrus Fruit Nes	5
Apples	5
Pears	5
Plumjuice Concentrated	8
Grapes	5
Pineapples	5
Pineapples, Canned	55
Pineapplejuice Sing-Stre	20
Pineapplejuice Concentr.	5
Papayas	5
Fruit Tropical Fresh Nes	5
Fruit Fresh Nes	5

LIVESTOCK NUMBERS

	Birth rate	Take-off rate
	%	%
Goats		0.2
Pigs		123
Chickens		299

LIVESTOCK PRODUCTS**MEAT**

	Average live weight KG or GR/AN	Average carcass weight KG or GR/AN	Carcass weight as % of live weight %
Cattle	0	220	59
Sheep	67	25	37
Goats	103	22	
Pigs	120	66	54
Chickens	2000	1500	75
Ducks		900	

EDIBLE OFFALS

	Yield per animal KG	Offals content of live weight %
Offals of Cattle, Edible	32	8.7
Offals of Sheep, Edible	5.5	8.2
Offals of Goats, Edible	3	2.9

Offals of Pigs, Edible	4	3.3
------------------------	---	-----

SLAUGHTER FATS

	Yield per animal KG	Fats content of live weight %
Fat of Cattle	8	2.2
Fat of Sheep	0.6	0.9
Fat of Goats	0.5	0.5
Fat of Pigs	3.3	2.7

HIDES AND SKINS

	Average fresh weight per piece KG or GR	Hides content of live weight %
Cattle Hides, Fresh	39	10
Buffalo Hides, Fresh	35	
Sheepskins, Fresh	3	4.5
Goatskins, Fresh	2.5	2.4

EGGS

	Yield per layer KG	Hatching eggs as % of production %	Average weight of an egg GR
Hen Eggs	9.2	10	52
Eggs Excl Hen	3.5		15

SRI LANKA**CROPS AND DERIVED PRODUCTS**

	Seeding rates	Extraction rates	Waste of supply
	KG/HA	%	%
CEREALS			
Wheat			0.9
Flour of Wheat		72	1
Bran of Wheat		24	
Wheat Starch		80	
Wheat Gluten		8	
Rice, Paddy	102		6
Milled/Husked Rice		85	
Milled Paddy Rice		68	
Bran of Rice		8	
Oil of Rice Bran		14	
Cake of Rice Bran		80	
Rice Flour		75	
Malt of Barley		80	
Maize	19		3
Flour of Maize		90	
Bran of Maize		8	
Millet	10		3
Flour of Millet		90	
Bran of Millet		8	
Sorghum	15		3
Flour of Sorghum		90	
Bran of Sorghum		8	
ROOTS AND TUBERS			
Potatoes	2346		10
Potatoes, frozen		55	
Sweet Potatoes			5
Cassava			5
Cassava Dried		25	
PULSES			
Beans, Dry	20		3
Peas, Dry			3
Chick-Peas			3
Cow Peas, Dry	21		3
Lentils			3
Pulses Nes			3
Flour of Pulses		80	
Bran of Pulses		15	
SUGAR CROPS			
Cane Sugar		11	
Sugar (Noncentrifugal)		12	

Sugar Refined		92	
Molasses		5.5	
Bagasse		20	
NUTS			
Cashew Nuts Shelled		25	
OIL-BEARING CROPS			
Soybeans	59		3
Oil of Soya Beans		18	
Cake of Soya Beans		60	
Groundnuts in Shell	50		3
Groundnuts Shelled		75	
Oil of Groundnuts		30	
Cake of Groundnuts		68	
Coconuts, Dessicated		19	
Copra		25	
Oil of Coconuts		60	
Cake of Coconuts		29	
Sesame Seed	19		5.2
Oil of Sesame Seed		40	
Cake of Sesame Seed		35	
Mustard Seed	20		5
Oil of Cotton Seed		17	
Cake of Cotton Seed		55	
VEGETABLES AND MELONS			
Cabbages			14
Tomatoes			14
Pumpkins, Squash, Gourds			15
Cucumbers and Gherkins			14
Chillies+Peppers, Green			14
Onions, Dry			7
Garlic			5
Beans, Green			15
Carrots			14
Vegetables Fresh Nes			15
Vegetables Dehydrated		20	
Vegetables Pr by Vinegar		80	
Vegetables Frozen		80	
Veg. in Temp Preservativ		80	
Veg.Preparation or Pres.Frozen		80	
FRUITS AND BERRIES			
Plantains			10
Oranges			10
Mangoes			15
Pineapples			14
Pineapples, Canned		55	
Pineapplejuice Sing-Stre		20	
Fruit Fresh Nes			15
STIMULANTS AND BEVERAGES			
Coffee Roasted		80	
Coffee Subst Cont Coffee		150	
Coffee Extracts		33	
Cocoa Paste		80	

Cocoa Husks+Shell	20
Cocoa Butter	47
Cocoa Powder and Cake	53
OTHER CROPS	
Cotton Linter	2

LIVESTOCK NUMBERS

	Birth rate	Take-off rate
	%	%
Cattle	11	
Buffaloes	5.1	
Sheep	63	
Goats	19	
Pigs	31	
Chickens	411	

LIVESTOCK PRODUCTS**MEAT**

	Average live weight KG or GR/AN	Average carcass weight KG or GR/AN	Carcass weight as % of live weight %
Cattle	271	135	50
Buffaloes	226	113	50
Sheep	35	20	57
Goats	35	20	57
Pigs	103	71	69
Chickens	1560	1200	76
Ducks		1000	

EDIBLE OFFALS

	Yield per animal KG	Offals content of live weight %
Offals of Cattle, Edible	25	9.2
Offals of Buffalo, Edible	30	13
Offals of Sheep, Edible	1.5	4.3
Offals of Goats, Edible	1.5	4.3
Offals of Pigs, Edible	2	1.9

SLAUGHTER FATS

	Yield per animal KG	Fats content of live weight %
Fat of Cattle	5	1.8
Fat of Buffalo	4.5	2
Fat of Sheep	0.5	1.4
Fat of Goats	0.5	1.4
Fat of Pigs	1.8	1.7

HIDES AND SKINS

	Average fresh weight per piece KG or GR	Hides content of live weight %
Cattle Hides, Fresh	20	7.4
Buffalo Hides, Fresh	35	15
Sheepskins, Fresh	2	5.7
Goatskins, Fresh	1.5	4.3

MILK

	Yield per milking animal KG	Extraction rates %	Waste of supply %
Cow Milk, Whole, Fresh	316		5
Butter of Cow Milk		4	
Whole Milk, Condensed		25	
Dry Whole Cow Milk		11	
Buffalo Milk	269		
Goat Milk	30		

EGGS

	Yield per layer KG	Hatching eggs as % of production %	Average weight of an egg GR
Hen Eggs	12	6.4	56
Eggs Excl Hen	4.4		55

SYRIA**CROPS AND DERIVED PRODUCTS**

	Seeding rates KG/HA	Extraction rates %	Waste of supply %
CEREALS			
Wheat	250		5
Flour of Wheat		86	3
Bran of Wheat		14	
Rice, Paddy	100		3
Milled Paddy Rice		70	
Bran of Rice		10	
Barley	100		5
Pot Barley		78	
Bran of Barley		15	
Malt of Barley		80	
Maize	35		3.3
Oats	79		5
Millet	19		3
Flour of Millet		90	
Bran of Millet		8	
Sorghum	30		10
ROOTS AND TUBERS			
Potatoes	3000		10
PULSES			
Beans, Dry	120		4.3
Broad Beans, Dry	300		3.6
Peas, Dry	100		3.5
Chick-Peas	80		3.8
Lentils	100		2.2
Vetches	150		3
Lupins	60		5
SUGAR CROPS			
Beet Sugar		10	
Sugar Refined		92	
Molasses		7.7	
Beet Pulp, Dry		5	
OIL-BEARING CROPS			
Oil of Soya Beans		19	
Cake of Soya Beans		75	
Groundnuts in Shell	50		
Groundnuts Shelled		51	
Oil of Coconuts		62	
Cake of Coconuts		35	
Olives			10
Oil of Olive		19	

Castor Beans	9.4	
Oil of Castor Beans		40
Sunflower Seed	30	
Oil of Sunflower Seed		39
Cake of Sunflower Seed		58
Olive Residues		25
Oil of Olive Residues		11
Sesame Seed	10	
Oil of Sesame Seed		59
Cake of Sesame Seed		50
Cottonseed	100	62
Oil of Cotton Seed		15
Cake of Cotton Seed		70
VEGETABLES AND MELONS		
Cabbages	0.6	10
Artichokes		9.2
Lettuce	0.5	10
Tomatoes	0.3	10
Tomatojuice Single-Stren		65
Cauliflower	0.6	10
Pumpkins, Squash, Gourds	10	10
Cucumbers and Gherkins	10	10
Eggplants	0.3	10
Chillies+Peppers, Green	0.3	10
Onions+Shallots, Green		10
Onions, Dry	1250	10
Garlic	75	11
Beans, Green	50	10
Peas, Green	100	10
Broad Beans, Green	300	10
Vegetables Fresh Nes		10
Vegetables Dehydrated		10
Vegetables Pr by Vinegar		130
Vegetables Prepared Nes		70
Veg. in Temp Preservativ		100
Watermelons		20
Cantaloupes+Oth Melons	10	10
FRUITS AND BERRIES		
Bananas		10
Oranges		10
Tang.Mand.Clement.Satsma		10
Lemons and Limes		10
Citrus Fruit Nes		5
Apples		10
Pears		10
Quinces		10
Apricots		5
Dry Apricots		28
Cherries		10
Peaches and Nectarines		10
Plums		10
Stone Fruit Nes, Fresh		10

Grapes		5	
Raisins	27		
Must of Grapes	75		
Wine	61		
Figs		10	
Figs, Dried	33	12	
Dates		3	
Fruit Fresh Nes		10	
STIMULANTS AND BEVERAGES			
Coffee Roasted	80		
Cocoa Paste	80		
Cocoa Husks+Shell	20		
Cocoa Butter	47		
Cocoa Powder and Cake	53		
Chocolate Products Nes	470		
OTHER CROPS			
Cotton Lint	35		
Cotton Linter	7		
LIVESTOCK NUMBERS			
	Birth rate	Take-off rate	
	%	%	
Cattle	65	37	
Buffaloes	75	71	
Sheep	92	47	
Goats	95	44	
Chickens		446	
Turkeys		263	
Rabbits		186	
LIVESTOCK PRODUCTS			
MEAT			
	Average	Average	Carcass weight as
	live weight	carcass weight	% of live weight
	KG or GR/AN	KG or GR/AN	%
Cattle	220	110	50
Buffaloes	220	110	50
Sheep	36	18	50
Goats	30	16	55
Chickens	1405	1000	71
Ducks		1500	
Geese		2500	
Turkeys	9500	7000	73
Camels	380	180	47
Rabbits	3000	1800	60
EDIBLE OFFALS			
	Yield per	Offals content	
	animal	of live weight	

	KG	%
Offals of Cattle, Edible	22	10
Offals of Buffalo, Edible	20	9.1
Offals of Sheep, Edible	4	11
Offals of Goats, Edible	3.8	12
Offals of Camel, Edible	25	6.6

SLAUGHTER FATS

	Yield per animal	Fats content of live weight
	KG	%
Fat of Cattle	3.3	1.5
Fat of Buffalo	3	1.4
Fat of Sheep	2.5	6.9
Fat of Goats	0.5	1.7
Fat of Camels	10	2.6

HIDES AND SKINS

	Average fresh weight per piece	Hides content of live weight
	KG or GR	%
Cattle Hides, Fresh	17	7.7
Buffalo Hides, Fresh	18	8.2
Sheepskins, Fresh	3	8.3
Goatskins, Fresh	3	10
Camel Hides, Fresh	28	7.4
Rabbit Skins	400	13

MILK

	Yield per milking animal	Extraction rates	Waste of supply
	KG	%	%
Cow Milk, Whole, Fresh	2997		
Butter of Cow Milk		6	
Ghee (From Cow Milk)		4	
Cheese (Whole Cow Milk)		17	
Buffalo Milk	1246		
Butter of Buffalo Milk		11	
Ghee (From Buffalo Milk)		7.1	
Cheese of Buffalo Milk		25	
Sheep Milk	110		
Butter+Ghee (Sheep Milk)		8	
Cheese of Sheep Milk		20	
Goat Milk	275		
Cheese of Goat Milk		20	

EGGS

	Yield per layer	Hatching eggs as % of production	Average weight of an egg
	KG	%	GR
Hen Eggs	8.4	7.2	50

WOOL		
	Yield per	Clean yield of
	sheep shorn	greasy wool
	KG	%
Wool, Greasy	1.2	51
HONEY		
	Honey yield	
	per beehive	
	KG	
Honey	3.8	

TAJIKISTAN

CROPS AND DERIVED PRODUCTS

	Seeding rates	Extraction rates	Waste of supply
	KG/HA	%	%
CEREALS			
Wheat	129		0.8
Flour of Wheat		78	0.1
Bran of Wheat		17	
Germ of Wheat		5	
Rice, Paddy	130		5.9
Milled Paddy Rice		67	2.6
Bran of Rice		8	
Barley	104		1.5
Pot Barley		65	
Bran of Barley		26	
Maize	40		2.5
Rye	121		
Oats	72		
Sorghum	52		
Buckwheat	900		
ROOTS AND TUBERS			
Potatoes	817		3.9
PULSES			
Pulses Nes	131		2
SUGAR CROPS			
Sugar Refined		92	
OIL-BEARING CROPS			
Cottonseed	36	57	
Oil of Cotton Seed		17	
Cake of Cotton Seed		45	
VEGETABLES AND MELONS			
Cabbages			6.2
Tomatoes			5.9
Cucumbers and Gherkins			10
Onions, Dry			5
Garlic			5
Carrots			5.1
Vegetables Fresh Nes			4.4
Watermelons			5.3
FRUITS AND BERRIES			
Apples			9.4
Apricots			10
Peaches and Nectarines			9.5
Plums			15
Grapes			10

Raisins	30		
Wine	65		
Fruit Fresh Nes		9	
OTHER CROPS			
Cotton Lint	33		
Cotton Waste	4		
Cotton Linter	6		
LIVESTOCK NUMBERS			
	Birth rate	Take-off rate	
	%	%	
Cattle	29	18	
Sheep		56	
Pigs		65	
Chickens		106	
LIVESTOCK PRODUCTS			
MEAT			
	Average	Average	Carcass weight as
	live weight	carcass weight	% of live weight
	KG or GR/AN	KG or GR/AN	%
Cattle	287	164	57
Sheep	34	15	44
Pigs	56	43	76
Chickens	1094	841	76
EDIBLE OFFALS			
	Yield per	Offals content	
	animal	of live weight	
	KG	%	
Offals of Cattle, Edible	35	12	
Offals of Sheep, Edible	2.3	6.8	
Offals of Pigs, Edible	3	5.4	
SLAUGHTER FATS			
	Yield per	Fats content	
	animal	of live weight	
	KG	%	
Fat of Cattle	5.4	1.9	
Fat of Sheep	0.7	2	
Fat of Pigs	1.7	3.1	
HIDES AND SKINS			
	Average fresh	Hides content	
	weight per piece	of live weight	
	KG or GR	%	
Cattle Hides, Fresh	19	6.6	
Sheepskins, Fresh	2	5.8	

MILK			
	Yield per	Extraction rates	Waste of supply
	milking animal		
	KG	%	%
Cow Milk, Whole, Fresh	795		
Butter of Cow Milk		4.3	
Whole Milk, Evaporated		35	
Cheese (Whole Cow Milk)		12	
Cheese of Goat Milk		30	
EGGS			
	Yield per	Hatching eggs as	Average weight
	layer	% of production	of an egg
	KG	%	GR
Hen Eggs		4.4	55
WOOL			
	Yield per	Clean yield of	
	sheep shorn	greasy wool	
	KG	%	
Wool, Greasy	1.6	59	

TURKMENISTAN**CROPS AND DERIVED PRODUCTS**

	Seeding rates	Extraction rates	Waste of supply
	KG/HA	%	%
CEREALS			
Wheat	122		6.2
Flour of Wheat		78	3.5
Bran of Wheat		18	
Germ of Wheat		3	
Rice, Paddy	183		3
Milled Paddy Rice		67	
Bran of Rice		8	
Barley	209		3.2
Maize	40		2
Germ of Maize		7	
Flour of Maize		75	6
Bran of Maize		18	
ROOTS AND TUBERS			
Potatoes	1000		2.9
PULSES			
Peas, Dry			5
SUGAR CROPS			
Sugar Refined		92	
NUTS			
Almonds			5
OIL-BEARING CROPS			
Cottonseed	51	60	3.1
Oil of Cotton Seed		18	
Cake of Cotton Seed		55	
VEGETABLES AND MELONS			
Cabbages			10
Tomatoes			10
Cucumbers and Gherkins			16
Onions, Dry			9.8
Garlic			9.6
Carrots			9.6
Vegetables Fresh Nes			10
Watermelons			8
FRUITS AND BERRIES			
Apples			11
Apricots			9
Peaches and Nectarines			12
Plums			8.9
Grapes			10
Raisins		25	

Wine	60		
OTHER CROPS			
Cotton Lint	29		
Cotton Waste	3		
Cotton Linter	3		
LIVESTOCK NUMBERS			
	Birth rate	Take-off rate	
	%	%	
Cattle	26		
Sheep	46		
Goats	50		
Pigs	41		
Chickens	68		
LIVESTOCK PRODUCTS			
MEAT			
	Average	Average	Carcass weight as
	live weight	carcass weight	% of live weight
	KG or GR/AN	KG or GR/AN	%
Cattle	314	179	57
Sheep	33	15	44
Goats	34	15	44
Pigs	79	60	76
Chickens	1630	1254	76
EDIBLE OFFALS			
	Yield per	Offals content	
	animal	of live weight	
	KG	%	
Offals of Cattle, Edible	26	8.6	
Offals of Sheep, Edible	2	5.9	
Offals of Goats, Edible	2.2	6.4	
Offals of Pigs, Edible	5	6.3	
SLAUGHTER FATS			
	Yield per	Fats content	
	animal	of live weight	
	KG	%	
Fat of Cattle	5.4	1.7	
Fat of Sheep	0.7	2.1	
Fat of Goats	0.4	1.2	
Fat of Pigs	5	6.3	
HIDES AND SKINS			
	Average fresh	Hides content	
	weight per piece	of live weight	
	KG or GR	%	
Cattle Hides, Fresh	19	6	

Sheepskins, Fresh	2	5.9	
Goatskins, Fresh	2.3	6.6	
MILK			
	Yield per	Extraction rates	Waste of supply
	milking animal		
	KG	%	%
Cow Milk, Whole, Fresh	1432		
Butter of Cow Milk		4.3	
Cheese (Whole Cow Milk)		12	
EGGS			
	Yield per	Hatching eggs as	Average weight
	layer	% of production	of an egg
	KG	%	GR
Hen Eggs		2	56
Eggs Excl Hen			66
WOOL			
	Yield per	Clean yield of	
	sheep shorn	greasy wool	
	KG	%	
Wool, Greasy	3.1	60	

THAILAND**CROPS AND DERIVED PRODUCTS**

	Seeding rates	Extraction rates	Waste of supply
	KG/HA	%	%
CEREALS			
Wheat	150		
Flour of Wheat		70	
Bran of Wheat		25	
Rice, Paddy	60		5
Rice, Husked		80	
Milled Paddy Rice		66	3.2
Bran of Rice		10	
Oil of Rice Bran		14	
Cake of Rice Bran		80	
Rice Flour		98	
Malt of Barley		77	
Maize	19		2
Flour of Maize		90	
Bran of Maize		8	
Maize Gluten		10	
Starch of Maize		73	
Sorghum	10		3
Cereals Nes	30		
ROOTS AND TUBERS			
Potatoes	990		5
Sweet Potatoes			10
Cassava			5.1
Flour of Cassava		39	
Cassava Tapioca		20	
Cassava Dried		36	
Cassava Starch		25	
PULSES			
Beans, Dry	60		3
Peas, Dry			3
Pulses Nes	50		3
Flour of Pulses		75	
Bran of Pulses		15	
SUGAR CROPS			
Sugar Cane			5
Cane Sugar		11	
Sugar Refined		92	
Molasses		5.4	
Bagasse		25	24
NUTS			
Cashew Nuts Shelled		25	

Preprd Nuts(Excl.Grnuts)	100	
OIL-BEARING CROPS		
Soybeans	24	5
Oil of Soya Beans	16	
Cake of Soya Beans	78	
Soya Sauce	150	
Groundnuts in Shell	100	5
Groundnuts Shelled	70	
Oil of Groundnuts	45	
Cake of Groundnuts	53	
Prepared Groundnuts	100	
Coconuts		5
Coconuts, Dessicated	20	
Copra	18	
Oil of Coconuts	64	
Cake of Coconuts	35	
Palm Kernels	3.5	
Oil of Palm	16	
Oil of Palm Kernels	45	
Cake of Palm Kernels	50	
Castor Beans	12	2
Oil of Castor Beans	38	
Sesame Seed	8	5.2
Oil of Sesame Seed	40	
Cake of Sesame Seed	58	
Cottonseed	35	
Oil of Cotton Seed	17	
Cake of Cotton Seed	50	
VEGETABLES AND MELONS		
Cabbages		10
Asparagus		5
Lettuce		5
Tomatoes		5
Tomatojuice Single-Stren	90	
Tomato Paste	35	
Peeled Tomatoes	70	
Cauliflower		10
Pumpkins, Squash, Gourds		10
Cucumbers and Gherkins		10
Eggplants		10
Chillies+Peppers, Green		5
Onions, Dry		5
Garlic		5
Beans, Green		10
Peas, Green		5
Broad Beans, Green		5
Green Corn (Maize)		5
Mushrooms		5
Dried Mushrooms	30	
Canned Mushrooms	115	
Vegetables Fresh Nes		10
Juice of Vegetables Nes	60	

Vegetables Dehydrated	15	
Vegetables Pr by Vinegar	100	
Vegetables Prepared Nes	80	
Vegetables Frozen	80	
Veg. in Temp Preservativ	80	
Watermelons		10
FRUITS AND BERRIES		
Bananas		10
Oranjucice Single-Strengt	65	
Tang.Mand.Clement.Satsma		2
Lemons and Limes		5
Grapefruitjuice Sing-Str	65	
Apples		1
Ferm. Beverages Exc Wine	60	
Grapes		5
Raisins	23	
Must of Grapes	60	
Mangoes		10
Pineapples		10
Pineapples, Canned	54	
Pineapplejuice Sing-Stre	20	
Mango Juice	10	
Mango Pulp	60	
Papayas		10
Fruit Fresh Nes		10
STIMULANTS AND BEVERAGES		
Coffee Roasted	75	
Coffee Subst Cont Coffee	100	
Coffee Extracts	33	
Cocoa Paste	80	
Cocoa Husks+Shell	20	
Cocoa Butter	58	
Cocoa Powder and Cake	41	
OTHER CROPS		
Cotton Lint	31	
Cotton Waste	6	
Cotton Linter	8	
Kapok Fibre		4
Jute		3
Jute-Like Fibres		5
LIVESTOCK NUMBERS		
	Birth rate	Take-off rate
	%	%
Cattle	14	
Buffaloes	5.8	
Sheep	36	
Goats	30	
Pigs	131	
Chickens	435	

LIVESTOCK PRODUCTS**MEAT**

	Average live weight	Average carcass weight	Carcass weight as % of live weight
	KG or GR/AN	KG or GR/AN	%
Cattle	364	200	54
Buffaloes	506	253	50
Sheep	33	15	45
Goats	33	15	45
Pigs	72	50	69
Chickens	1626	1301	80
Ducks		1499	
Geese		2500	

EDIBLE OFFALS

	Yield per animal	Offals content of live weight
	KG	%
Offals of Cattle, Edible	20	5.5
Offals of Buffalo, Edible	25	4.9
Offals of Sheep, Edible	3	9.1
Offals of Goats, Edible	3	9.1
Offals of Pigs, Edible	5	6.9

SLAUGHTER FATS

	Yield per animal	Fats content of live weight
	KG	%
Fat of Cattle	10	2.7
Fat of Buffalo	8	1.6
Fat of Sheep	0.5	1.5
Fat of Goats	0.4	1.2
Fat of Pigs	2	2.8

HIDES AND SKINS

	Average fresh weight per piece	Hides content of live weight
	KG or GR	%
Cattle Hides, Fresh	20	5.5
Buffalo Hides, Fresh	30	5.9
Sheepskins, Fresh	2.5	7.6
Goatskins, Fresh	2	6.1

MILK

	Yield per milking animal	Extraction rates	Waste of supply
	KG	%	%
Cow Milk, Whole, Fresh	1969		3
Whole Milk, Condensed		45	
Whole Milk, Evaporated			

EGGS			
	Yield per layer	Hatching eggs as % of production	Average weight of an egg
	KG	%	GR
Hen Eggs	7.3	10	55
Eggs Excl Hen	23		70

TURKEY**CROPS AND DERIVED PRODUCTS**

	Seeding rates	Extraction rates	Waste of supply
	KG/HA	%	%
CEREALS			
Wheat	184		14
Flour of Wheat		78	
Bran of Wheat		10	
Germ of Wheat		2	
Rice, Paddy	166		3.8
Milled Paddy Rice		60	
Rice, Starch		85	
Bran of Rice		8	
Rice Flour		78	
Barley	200		14
Malt of Barley		80	
Maize	35		3.4
Germ of Maize		6	
Flour of Maize		80	
Bran of Maize		10	
Oil of Maize		46	
Cake of Maize		54	
Maize Gluten		13	
Starch of Maize		85	
Rye	185		14
Flour of Rye		86	
Bran of Rye		10	
Oats	165		14
Millet	30		5
Canary Seed	40		
Mixed Grain	194		25
Flour of Mixed Grain		85	
Bran of Mixed Grain		12	
ROOTS AND TUBERS			
Potatoes	1795		10
Flour of Potatoes		15	
Potatoes, frozen		70	
Taro (Coco Yam)			5
PULSES			
Beans, Dry	100		3
Broad Beans, Dry	200		3
Peas, Dry	99		3
Chick-Peas	120		3
Lentils	80		3
Vetches	89		5

Pulses Nes		3
Flour of Pulses	80	
Bran of Pulses	20	
SUGAR CROPS		
Beet Sugar	13	
Sugar Refined	92	
Molasses	4.4	
Beet Pulp,Dry	6	
NUTS		
Chestnuts		3
Almonds		3
Walnuts		5
Pistachios		3
Almonds Shelled	35	
Walnuts Shelled	47	
Hazelnuts Shelled	50	
Preprd Nuts(Excl.Grnuts)	80	
OIL-BEARING CROPS		
Soybeans	100	4
Oil of Soya Beans	18	
Cake of Soya Beans	80	
Groundnuts in Shell	100	3
Groundnuts Shelled	70	
Prepared Groundnuts	100	
Peanut Butter	100	
Oil of Coconuts	60	
Cake of Coconuts	35	
Oil of Olive	13	
Olives, Preserved	100	
Sunflower Seed	15	3
Oil of Sunflower Seed	38	
Cake of Sunflower Seed	45	
Rapeseed		3
Oil of Rapeseed	35	
Cake of Rapeseed	61	
Olive Residues	32	
Oil of Olive Residues	5.5	
Safflower Seed	14	3
Sesame Seed	8	3
Oil of Sesame Seed	40	
Cake of Sesame Seed	51	
Flour of Mustard	80	
Cottonseed	60	3
Oil of Cotton Seed	18	
Cake of Cotton Seed	45	
Linseed	50	3
Oil of Linseed	34	
Cake of Linseed	63	
VEGETABLES AND MELONS		
Cabbages		15
Artichokes		14
Lettuce		15

Spinach		15
Tomatoes		14
Tomatojuice Single-Stren	80	
Tomato Paste	30	
Peeled Tomatoes	90	
Cauliflower		15
Pumpkins, Squash, Gourds		14
Cucumbers and Gherkins		14
Eggplants		15
Chillies+Peppers, Green		15
Onions+Shallots, Green		15
Onions, Dry		15
Garlic		15
Leeks and Oth.Alliac.Veg		15
Beans, Green		15
Peas, Green		15
Broad Beans, Green		14
String Beans		15
Carrots		15
Okra		15
Dried Mushrooms	15	
Canned Mushrooms	80	
Vegetables Fresh Nes		15
Juice of Vegetables Nes	50	
Vegetables Dehydrated	15	
Vegetables Pr by Vinegar	80	
Vegetables Prepared Nes	80	
Vegetables Frozen	70	
Veg. in Temp Preservativ	80	
Veg.Preparation or Pres.Frozen	90	
Watermelons		25
Cantaloupes+Oth Melons		25
FRUITS AND BERRIES		
Bananas		10
Oranges		7
Oranjuice Single-Strengt	80	
Oranjuice Concentrated	17	
Tang.Mand.Clement.Satsma		7
Lemons and Limes		7
Grapefruit and Pomelo		7
Grapefruitjuice Sing-Str	50	
Grapefruitjuice Concentr	17	
Apples		7
Ferm. Beverages Exc Wine	70	
Applejuice Single Streng	70	
Applejuice Concentrated	20	
Pears		25
Quinces		10
Apricots		10
Dry Apricots	30	
Sour Cherries		25
Cherries		25

Peaches and Nectarines		10	
Plums		10	
Plums, Dried (Prunes)	30		
Strawberries		20	
Berries Nes		5	
Grapes		10	
Raisins	24		
Grape Juice	60		
Must of Grapes	75		
Wine	59		
Figs		5	
Figs, Dried	29		
Fruit Fresh Nes		5	
STIMULANTS AND BEVERAGES			
Cocoa Paste	80		
Cocoa Husks+Shell	20		
Cocoa Butter	47		
Cocoa Powder and Cake	53		
Chocolate Products Nes	470		
Extract Tea,Mate, Prep.	5		
OTHER CROPS			
Cotton Lint	38		
Cotton Waste	3.7		
Cotton Linter	6		
LIVESTOCK NUMBERS			
	Birth rate	Take-off rate	
	%	%	
Cattle	15		
Buffaloes	13		
Sheep	54		
Goats	38		
Pigs	68		
Chickens	239		
Turkeys	155		
Rabbits			
LIVESTOCK PRODUCTS			
MEAT			
	Average	Average	Carcass weight as
	live weight	carcass weight	% of live weight
	KG or GR/AN	KG or GR/AN	%
Cattle	302	151	50
Buffaloes	298	149	49
Sheep	34	15	44
Goats	35	15	44
Pigs	82	60	74
Chickens	1500	1200	80
Ducks		1300	

Geese	2500		
Turkeys	2500	2000	80
Horses	320	150	46
Camels	525	248	47
Rabbits	1300	1000	76
EDIBLE OFFALS			
	Yield per	Offals content	
	animal	of live weight	
	KG	%	
Offals of Cattle, Edible	13	4.3	
Offals of Buffalo, Edible	16	5.4	
Offals of Sheep, Edible	2	5.7	
Offals of Goats, Edible	2.3	6.5	
Offals of Pigs, Edible	3	3.7	
Offals of Horse	10	3.1	
SLAUGHTER FATS			
	Yield per	Fats content	
	animal	of live weight	
	KG	%	
Fat of Cattle	2.5	0.8	
Fat of Buffalo	3.2	1.1	
Fat of Sheep	1	2.9	
Fat of Goats	0.5	1.4	
Fat of Pigs	2.5	3	
HIDES AND SKINS			
	Average fresh	Hides content	
	weight per piece	of live weight	
	KG or GR	%	
Cattle Hides, Fresh	17	5.6	
Buffalo Hides, Fresh	20	6.7	
Sheepskins, Fresh	2.8	8	
Goatskins, Fresh	2	5.6	
Horse Hides, Fresh	20	6.3	
Camel Hides, Fresh	26	5	
MILK			
	Yield per	Extraction rates	Waste of supply
	milking animal		
	KG	%	%
Cow Milk, Whole, Fresh	1514		4
Butter of Cow Milk		4	
Whole Milk, Condensed		35	
Cheese (Whole Cow Milk)		25	
Buffalo Milk	947		
Butter of Buffalo Milk		3.8	
Sheep Milk	48		
Butter+Ghee (Sheep Milk)		3.8	
Cheese of Sheep Milk		23	
Goat Milk	56		

Cheese of Goat Milk		25	
EGGS			
	Yield per	Hatching eggs as	Average weight
	layer	% of production	of an egg
	KG	%	GR
Hen Eggs	9.4	4.8	49
WOOL			
	Yield per	Clean yield of	
	sheep shorn	greasy wool	
	KG	%	
Wool, Greasy	1.4	40	
HONEY			
	Honey yield		
	per beehive		
	KG		
Honey	16		

UNITED ARAB EMIRATES**CROPS AND DERIVED PRODUCTS**

	Seeding rates	Extraction rates	Waste of supply
	KG/HA	%	%
CEREALS			
Wheat			8
Flour of Wheat		85	5.4
Bran of Wheat		10	
Milled Paddy Rice			5
Oil of Maize			2.2
ROOTS AND TUBERS			
Potatoes			5.2
Flour of Potatoes			10
PULSES			
Pulses Nes			10
SUGAR CROPS			
Sugar Refined			10
NUTS			
Almonds			2
OIL-BEARING CROPS			
Oil of Soya Beans			2
Groundnuts in Shell			10
Coconuts, Dessicated			5.8
Olives, Preserved			5
VEGETABLES AND MELONS			
Cabbages			25
Lettuce			25
Spinach			25
Tomatoes			25
Cauliflower			20
Pumpkins, Squash, Gourds			20
Cucumbers and Gherkins			20
Eggplants			20
Chillies+Peppers, Green			20
Onions+Shallots, Green			14
Onions, Dry			14
Garlic			10
Beans, Green			20
Carrots			15
Vegetables Fresh Nes			25
Vegetables Dehydrated			5
Vegetables Pr by Vinegar			5
Vegetables Prepared Nes			11
Vegetables Frozen			10
Veg. in Temp Preservativ			11

Watermelons	20		
Cantaloupes+Oth Melons	19		
FRUITS AND BERRIES			
Bananas	5.1		
Oranges	10		
Lemons and Limes	10		
Citrus Fruit Nes	20		
Apples	10		
Grapes	15		
Figs	19		
Mangoes	15		
Dates	5		
Fruit Tropical Fresh Nes	15		
STIMULANTS AND BEVERAGES			
Coffee, Green	5		
Coffee Roasted	80		
Tea	5.2		
LIVESTOCK NUMBERS			
	Birth rate	Take-off rate	
	%	%	
Cattle	13		
Sheep	29		
Goats	29		
Chickens	161		
LIVESTOCK PRODUCTS			
MEAT			
	Average	Average	Carcass weight as
	live weight	carcass weight	% of live weight
	KG or GR/AN	KG or GR/AN	%
Cattle	480	250	52
Sheep	36	18	50
Goats	32	16	50
Chickens	1500	1200	80
Camels	380	180	47
EDIBLE OFFALS			
	Yield per	Offals content	
	animal	of live weight	
	KG	%	
Offals of Cattle, Edible	24	5	
Offals of Sheep, Edible	3.2	8.9	
Offals of Goats, Edible	3.2	10	
Offals of Camel, Edible	30	7.9	
SLAUGHTER FATS			
	Yield per	Fats content	
	animal	of live weight	

	KG	%	
Fat of Cattle	5	1	
Fat of Sheep	0.9	2.5	
Fat of Goats	0.3	0.9	
Fat of Camels	10	2.8	
HIDES AND SKINS			
	Average fresh	Hides content	
	weight per piece	of live weight	
	KG or GR	%	
Cattle Hides, Fresh	20	4.2	
Sheepskins, Fresh	3	8.3	
Goatskins, Fresh	2	6.3	
Camel Hides, Fresh	20	5.4	
MILK			
	Yield per	Extraction rates	Waste of supply
	milking animal		
	KG	%	%
Cow Milk, Whole, Fresh	208		10
Sheep Milk	48		
Butter+Ghee (Sheep Milk)		5	
Goat Milk	48		
Camel Milk	212		
EGGS			
	Yield per	Hatching eggs as	Average weight
	layer	% of production	of an egg
	KG	%	GR
Hen Eggs	12	10	50

UZBEKISTAN

CROPS AND DERIVED PRODUCTS

	Seeding rates	Extraction rates	Waste of supply
	KG/HA	%	%
CEREALS			
Wheat	152		5.2
Flour of Wheat		78	0.9
Bran of Wheat		19	
Germ of Wheat		3	
Rice, Paddy	295		4.2
Milled Paddy Rice		65	1
Bran of Rice		8	
Barley	191		2
Pot Barley		65	1
Bran of Barley		26	
Maize	40		1.2
Germ of Maize		8	
Flour of Maize		75	1
Bran of Maize		17	
Oil of Maize		45	
Cake of Maize		50	
Rye	91		1
Oats	196		
Millet	100		
Sorghum	30		1
ROOTS AND TUBERS			
Potatoes	1209		4.3
PULSES			
Broad Beans, Dry	100		3
OIL-BEARING CROPS			
Oil of Soya Beans		18	
Cake of Soya Beans		80	
Groundnuts in Shell	66		3
Groundnuts Shelled		70	
Oil of Groundnuts		42	
Cake of Groundnuts		55	
Sunflower Seed	121		2
Rapeseed	59		0.5
Oil of Rapeseed		38	
Cake of Rapeseed		60	
Safflower Seed	27		1
Oil of Safflower		34	
Cake of Safflower		65	
Cottonseed	49	60	
Oil of Cotton Seed		18	

Cake of Cotton Seed	43		
Linseed	54	0.5	
Oil of Linseed	35		
Cake of Linseed	60		
VEGETABLES AND MELONS			
Cabbages		5.3	
Tomatoes		5.5	
Cucumbers and Gherkins		4.9	
Onions, Dry		7.5	
Carrots		13	
Vegetables Fresh Nes		7.1	
Vegetables Prepared Nes	65		
Watermelons		5	
FRUITS AND BERRIES			
Apples		9.3	
Pears		9.6	
Apricots		9.3	
Peaches and Nectarines		6.7	
Plums		7.6	
Grapes		11	
Raisins	25		
Wine	60		
Fruit Fresh Nes		5	
OTHER CROPS			
Cotton Lint	31		
Cotton Waste	4		
Cotton Linter	6		
LIVESTOCK NUMBERS			
	Birth rate	Take-off rate	
	%	%	
Cattle	38		
Sheep	48		
Pigs	79		
Chickens	89		
LIVESTOCK PRODUCTS			
MEAT			
	Average	Average	Carcass weight as
	live weight	carcass weight	% of live weight
	KG or GR/AN	KG or GR/AN	%
Cattle	319	182	57
Sheep	39	17	44
Pigs	81	62	76
Chickens	1643	1264	76
EDIBLE OFFALS			
	Yield per	Offals content	
	animal	of live weight	

	KG	%	
Offals of Cattle, Edible	27	8.7	
Offals of Sheep, Edible	2.1	5.3	
Offals of Pigs, Edible	5	6.1	
SLAUGHTER FATS			
	Yield per animal	Fats content of live weight	
	KG	%	
Fat of Cattle	5.5	1.7	
Fat of Sheep	0.7	1.8	
Fat of Pigs	5	6.1	
HIDES AND SKINS			
	Average fresh weight per piece	Hides content of live weight	
	KG or GR	%	
Cattle Hides, Fresh	19	5.9	
Sheepskins, Fresh	2	5.1	
MILK			
	Yield per milking animal	Extraction rates	Waste of supply
	KG	%	%
Cow Milk, Whole, Fresh	1623		
Butter of Cow Milk		4.3	
Whole Milk, Evaporated		35	
Cheese (Whole Cow Milk)		12	
Cheese of Sheep Milk		25	
Cheese of Goat Milk		25	
EGGS			
	Yield per layer	Hatching eggs as % of production	Average weight of an egg
	KG	%	GR
Hen Eggs		1.9	56
Eggs Excl Hen			64
WOOL			
	Yield per sheep shorn	Clean yield of greasy wool	
	KG	%	
Wool, Greasy	2.6	59	

VIET NAM

CULTURES ET PRODUITS DÉRIVÉS

	Taux d'ensemencement KG/HA	Coefficients d'extraction %	Déchets des disponibilités %
CÉRÉALES			
Blé			1
Farine de Blé		75	1
Son de Blé		23	
Riz, Paddy	105		5
Riz usiné		68	2
Son de Riz		8	
Huile de Son de Riz		15	
Tourteaux de Son de Riz		50	
Orge			1.7
Malt d'Orge		80	1.2
Maïs	25		4
Farine de Maïs		85	
Son de Maïs		13	
Sorgho	25		
RACINES ET TUBERCULES			
Pommes de Terre	1000		5
Patates Douces			5
Manioc			5
Manioc sec		35	
LÉGUMINEUSES SÈCHES			
Haricots Secs	70		3
Légumineuses Sèches Nda	50		3
CULTURES SACCHARIFÈRES			
Canne à sucre			5
Sucre de Canne (Brut)		10	
Sucre Raffiné		92	
Mélasses		2.2	
Bagasse		25	
CULTURES OLÉIFÈRES			
Graines de Soja	35		3
Huile de Soja		19	
Tourteaux de Soja		80	
Arachides Non décortiq	60		3
Arachides décortiquées		75	2
Huile d'Arachide		44	
Tourteaux d'Arachides		54	
Coprah		20	
Huile de Coprah		64	
Tourteaux de Coprah		35	
Graines de Ricin	15		2

Graines de Sésame	10	3.1
Huile de Sésame	43	
Tourteaux de Sésame	52	
Graines de Coton	40	66 5
LÉGUMES ET MELONS		
Choux		10
Choux-Fleurs		10
Oignons Secs		5
Champignons desséchés	20	
Champignons Préparés	100	
Légumes Frais Nda		10
Légumes Conserv Autres	85	
Légumes En Cons Tempor	100	
Pastèques		10
FRUITS ET BAIES		
Bananes		10
Oranges		5
Pamplemousses+Pomelos		3
Pommes		3
Poires		3
Baies Nda		10
Raisins Secs		2
Ananas		10
Ananas en Boîte	50	
Jus d' Ananas	20	
Fruits Frais Nda		10
AUTRES CULTURES		
Fibres de Coton	33	

ANIMAUX D'ÉLEVAGE

	Coefficient de natalité	Coefficient d'abattages
	%	%
Bovins		15
Buffles		15
Caprins		49
Porcins		98
Poules		167

PRODUITS DE L'ÉLEVAGE

VIANDE			
	Poids-vif moyen	Poids moyen de la carcasse	Poids de carcasse en % du poids-vif
	KG ou GR/AN	KG ou GR/AN	%
Bovins	276	151	54
Buffles	430	215	50
Caprins	33	15	45
Porcins	92	61	66
Poules	961	800	83
Canards		1200	

Chevaux	230	110	47
ABATS COMESTIBLES			
	Rendement	Contenu d'abats	
	par animal	dans le poids-vif	
	KG	%	
Abats Comestibles,Bovins	30	10	
Abats Comestibles,Buffle	23	5.3	
Abats Comestib de Chèvre	3	9.1	
Abats Comestibl. de Porc	7	7.6	
Abats de Cheval	15	6.5	
GRAISSES D'ABATTAGE			
	Rendement	Contenu de graisses	
	par animal	dans le poids-vif	
	KG	%	
Graisse de Bovins	4.5	1.6	
Graisse de Buffle	7	1.6	
Graisse de Caprins	0.4	1.2	
Graisse de Porc	3.5	3.8	
CUIRS ET PEAUX			
	Poids moyen par	Contenu de peaux	
	unité fraîche	dans le poids-vif	
	KG ou GR	%	
Peaux Fraîches de Bovins	28	10	
Peaux Fraîches de Buffle	40	9.3	
Peaux Fraîches Caprins	2.5	7.6	
Peaux Fraîches de Cheval	20	8.7	
LAIT			
	Rendement par	Coefficients	Déchets des
	femelle laitière	d'extraction	disponibilités
	KG	%	%
Lait de Vache, Ent, Frai	800		3
Lait de Bufflonne	1000		
OEUFS			
	Rendement par	Oeufs à couver %	Poids moyen
	pondeuse	de la production	d'un oeuf
	KG	%	GR
Oeufs de Poule	4.7	8.7	50
MIEL			
	Rendement en		
	miel par ruche		
	KG		
Miel	18		

YEMEN**CROPS AND DERIVED PRODUCTS**

	Seeding rates	Extraction rates	Waste of supply
	KG/HA	%	%
CEREALS			
Wheat	79		3
Flour of Wheat		82	
Bran of Wheat		14	
Milled Paddy Rice			2
Barley	80		3
Malt of Barley		80	
Maize	50		5
Flour of Maize		90	
Bran of Maize		5	
Millet	25		4
Flour of Millet		90	
Bran of Millet		6	
Sorghum	25		3
Flour of Sorghum		90	
Bran of Sorghum		6	
ROOTS AND TUBERS			
Potatoes	1000		3
Sweet Potatoes			5
OIL-BEARING CROPS			
Sesame Seed	10		5
Oil of Sesame Seed		48	
Cake of Sesame Seed		50	
Cottonseed	49	66	2
Oil of Cotton Seed		18	
Cake of Cotton Seed		55	
VEGETABLES AND MELONS			
Cabbages			5
Lettuce			5
Tomatoes			5
Pumpkins, Squash, Gourds			5
Cucumbers and Gherkins			5
Eggplants			5
Chillies+Peppers, Green			5
Onions, Dry			5
Garlic			5
Leeks and Oth.Alliac.Veg			5
Beans, Green			5
Carrots			5
Okra			5
Vegetables Fresh Nes			5

Watermelons	5		
Cantaloupes+Oth Melons	5		
FRUITS AND BERRIES			
Bananas	4		
Oranges	5		
Tang.Mand.Clement.Satsma	5		
Lemons and Limes	5		
Citrus Fruit Nes	5		
Apples	5		
Pears	5		
Quinces	5		
Apricots	5		
Peaches and Nectarines	5		
Grapes	5		
Raisins	25		
Figs	5		
Mangoes	5		
Dates	2		
Papayas	5		
Fruit Tropical Fresh Nes	5		
Fruit Fresh Nes	5		
STIMULANTS AND BEVERAGES			
Coffee Roasted	100		
OTHER CROPS			
Cotton Lint	34		
LIVESTOCK NUMBERS			
	Birth rate	Take-off rate	
	%	%	
Cattle	30		
Sheep	50		
Goats	49		
Chickens	247		
LIVESTOCK PRODUCTS			
MEAT			
	Average	Average	Carcass weight as
	live weight	carcass weight	% of live weight
	KG or GR/AN	KG or GR/AN	%
Cattle	171	91	53
Sheep	20	10	50
Goats	20	10	50
Chickens	1189	915	76
Camels	320	160	50
EDIBLE OFFALS			
	Yield per	Offals content	
	animal	of live weight	
	KG	%	

Offals of Cattle, Edible	18	10
Offals of Sheep, Edible	2	9.9
Offals of Goats, Edible	2	10
Offals of Camel, Edible	24	7.5

SLAUGHTER FATS

	Yield per animal	Fats content of live weight
	KG	%
Fat of Cattle	2.7	1.6
Fat of Sheep	1	5
Fat of Goats	0.5	2.5
Fat of Camels	11	3.4

HIDES AND SKINS

	Average fresh weight per piece	Hides content of live weight
	KG or GR	%
Cattle Hides, Fresh	17	9.9
Sheepskins, Fresh	2	9.9
Goatskins, Fresh	2	10
Camel Hides, Fresh	30	9.4

MILK

	Yield per milking animal	Extraction rates	Waste of supply
	KG	%	%
Cow Milk, Whole, Fresh	601		5
Ghee (From Cow Milk)		4	
Cheese (Whole Cow Milk)		15	
Sheep Milk	20		
Butter+Ghee (Sheep Milk)		6	
Cheese of Sheep Milk		25	
Goat Milk	28		
Cheese of Goat Milk		20	
Camel Milk	169		

EGGS

	Yield per layer	Hatching eggs as % of production	Average weight of an egg
	KG	%	GR
Hen Eggs	6.3	21	51

WOOL

	Yield per sheep shorn	Clean yield of greasy wool
	KG	%
Wool, Greasy	1.1	55

HONEY

Honey yield per beehive

	<i>KG</i>
Honey	1.5

ALBANIE**CULTURES ET PRODUITS DÉRIVÉS**

	Taux d'ensemencement KG/HA	Coefficients d'extraction %	Déchets des disponibilités %
CÉRÉALES			
Blé	297		9.9
Farine de Blé		78	
Son de Blé		20	
Riz, Paddy			2
Riz usiné		55	
Son de Riz		8	
Orge	300		10
Gruau d'Orge		75	
Son d'Orge		15	
Malt d'Orge		78	
Maïs	44		9.9
Farine de Maïs		75	1
Son de Maïs		20	
Seigle	300		
Farine de Seigle		80	
Son de Seigle		16	
Avoine	250		5
Sorgho	40		10
RACINES ET TUBERCULES			
Pommes de Terre	2500		10
LÉGUMINEUSES SÈCHES			
Haricots Secs	200		17
Vescs	100		5
Légumineuses Sèches Nda	55		5
CULTURES SACCHARIFÈRES			
Sucre Betterave (Brut)		11	
Sucre Raffiné		92	
Mélasses		4	
Pulpe Betteraves Sèche		6	
CULTURES OLÉIFÈRES			
Graines de Soja	119		2
Huile de Soja		16	
Tourteaux de Soja		77	
Arachides décortiquées		70	
Olives			2
Huile d'Olive		15	
Graines de Tournesol	50		1
Huile de Tournesol		40	
Tourteaux de Tournesol		45	
Résidus d'Olives		25	

Graines de Coton	150	65	1
Huile de Coton		17	
Tourteaux de Coton		50	
LÉGUMES ET MELONS			
Tomates			9.8
Pâte de Tomate		90	
Légumes Frais Nda			5.7
Légumes déshydratés		20	
Légumes Conserv Autres		90	
Pastèques			5
FRUITS ET BAIES			
Oranges			5
Pommes			16
Poires			5
Coings			5
Abricots			5
Cerises Aigres			5
Cerises			5
Pêches et Nectarines			5
Prunes			5
Raisins			1
Vin		84	
Figues			5
Figues Sèches		27	
Fruits Frais Nda			5
STIMULANTS ET BOISSONS			
Café Torréfié		80	
AUTRES CULTURES			
Fibres de Coton		31	
ANIMAUX D'ÉLEVAGE			
	Coefficient	Coefficient	
	de natalité	d'abattages	
	%	%	
Bovins		35	
Ovins		63	
Caprins		45	
Porcins		262	
Poules		217	
PRODUITS DE L'ÉLEVAGE			
VIANDE			
	Poids-vif	Poids moyen	Poids de carcasse
	moyen	de la carcasse	en % du poids-vif
	KG ou GR/AN	KG ou GR/AN	%
Bovins	196	105	53
Ovins	17	8.5	48
Caprins	24	9.2	38
Porcins	57	45	78
Poules	809	608	75

ABATS COMESTIBLES

	Rendement	Contenu d'abats
	par animal	dans le poids-vif
	KG	%
Abats Comestibles, Bovins	13	6.6
Abats Comestibles Ovins	2.8	15
Abats Comestib de Chèvre	3	12
Abats Comestibl. de Porc	3	5.2

GRAISSES D'ABATTAGE

	Rendement	Contenu de graisses
	par animal	dans le poids-vif
	KG	%
Graisse de Bovins	4.5	2.3
Graisse d'Ovins	0.5	2.8
Graisse de Caprins	0.3	1.4
Graisse de Porc	3	5.2

CUIRS ET PEAUX

	Poids moyen par	Contenu de peaux
	unité fraîche	dans le poids-vif
	KG ou GR	%
Peaux Fraîches de Bovins	22	11
Peaux Fraîches d'Ovins	2.5	14
Peaux Fraîches Caprins	2.2	9

LAIT

	Rendement par	Coefficients	Déchets des
	femelle laitière	d'extraction	disponibilités
	KG	%	%
Lait de Vache, Ent, Frai	1618		2.5
Beurre de Lait de Vache		4.5	
Fromage (Lait Ent. Vache)		14	
Lait de Bufflonne	427		
Lait de Brebis	45		
Fromage de Brebis		15	
Lait de Chèvre	81		
Fromage de Chèvre		15	

OEUFS

	Rendement par	Oeufs à couver %	Poids moyen
	pondeuse	de la production	d'un oeuf
	KG	%	GR
Oeufs de Poule	5.4	2.4	48

LAINE

	Rendement par	Rendement en
	mouton tondu	laine dessuintée
	KG	%
Laine en Suint	1.6	53

MIEL	
Rendement en	
miel par ruche	
KG	
Miel	9.5

AUSTRIA**CROPS AND DERIVED PRODUCTS**

	Seeding rates	Extraction rates	Waste of supply
	KG/HA	%	%
CEREALS			
Wheat	181		1.7
Flour of Wheat		80	
Bran of Wheat		16	
Germ of Wheat		1	
Wheat Starch		80	
Wheat Gluten		10	
Milled/Husked Rice		83	
Milled Paddy Rice		65	
Rice Gluten		10	
Rice, Starch		85	
Bran of Rice		8	
Barley	184		2.6
Pot Barley		73	
Barley, Pearled		55	
Bran of Barley		20	
Barley Flour and Grits		45	
Malt of Barley		70	
Maize	31		4
Germ of Maize		7	
Flour of Maize		75	
Bran of Maize		17	
Maize Gluten		14	
Starch of Maize		85	
Rye	149		2.3
Flour of Rye		78	
Bran of Rye		19	
Oats	170		4.3
Oats, Rolled		73	
Bran of Oats		23	
Millet			5
Buckwheat			3
Mixed Grain	181		6
Flour of Mixed Grain		85	
Bran of Mixed Grain		10	
ROOTS AND TUBERS			
Potatoes	2356		5.8
Flour of Potatoes		20	
Potatoes, frozen		55	
Potato Starch		10	
PULSES			

Beans, Dry	24	5
Broad Beans, Dry	125	2
Peas, Dry	160	5
Lentils		2
Vetches		2
Flour of Pulses	80	
Bran of Pulses	15	
SUGAR CROPS		
Beet Sugar	17	
Sugar Refined	91	
Molasses	3.5	
Beet Pulp, Dry	7	
NUTS		
Brazil Nuts		2
Chestnuts		2
Pistachios		5
Almonds Shelled	30	
Walnuts Shelled	35	
Hazelnuts Shelled	40	
OIL-BEARING CROPS		
Soybeans	79	
Oil of Soya Beans	17	
Cake of Soya Beans	78	
Groundnuts Shelled	70	
Coconuts, Dessicated		5
Oil of Coconuts	64	
Cake of Coconuts	34	
Sunflower Seed	10	
Oil of Sunflower Seed	40	14
Cake of Sunflower Seed	44	
Rapeseed	4.8	6.6
Oil of Rapeseed	39	
Cake of Rapeseed	57	
Oil of Mustard Seed	36	
Cake of Mustard	53	
Flour of Mustard	85	
Oil of Linseed	36	
Cake of Linseed	64	
VEGETABLES AND MELONS		
Cabbages		15
Artichokes		15
Asparagus		15
Lettuce		12
Spinach		4.4
Tomatoes		15
Tomatojuice Single-Stren	70	
Cauliflower		14
Pumpkins, Squash, Gourds		15
Cucumbers and Gherkins		14
Eggplants		10
Chillies+Peppers, Green		7.7
Onions, Dry		11

Garlic	10
Leeks and Oth.Alliac.Veg	10
Beans, Green	15
Peas, Green	4.3
Carrots	12
Mushrooms	5.9
Vegetables Fresh Nes	5.5
Juice of Vegetables Nes	60
Vegetables Pr by Vinegar	120
Vegetables Frozen	88
Veg. in Temp Preservativ	88
Veg.Prepare or Pres.Frozen	88
Cantaloupes+Oth Melons	10
FRUITS AND BERRIES	
Bananas	5
Oranges	5
Oranjuice Single-Strengt	55
Tang.Mand.Clement.Satsma	5
Lemons and Limes	5
Lemonjuice Concentrated	14
Grapefruit and Pomelo	5
Grapefruitjuice Concentr	13
Citrus Fruit Nes	5
Apples	13
Ferm. Beverages Exc Wine	60
Applejuice Single Streng	65
Applejuice Concentrated	30
Pears	16
Quinces	10
Apricots	10
Sour Cherries	11
Cherries	11
Peaches and Nectarines	7.5
Plums	13
Plums, Dried (Prunes)	5
Stone Fruit Nes, Fresh	10
Strawberries	12
Raspberries	10
Gooseberries	10
Currants	5
Blueberries	10
Berries Nes	5
Raisins	5
Must of Grapes	75
Wine	77
Figs	10
Figs, Dried	5
Mangoes	5
Avocados	5
Pineapples	5
Pineapplejuice Sing-Stre	60
Dates	5

Persimmons	5		
Kiwi Fruit	5		
Papayas	5		
Fruit Fresh Nes	10		
STIMULANTS AND BEVERAGES			
Coffee Roasted	80		
Coffee Subst Cont Coffee	30		
Cocoa Paste	80		
Cocoa Husks+Shell	20		
Cocoa Butter	47		
Cocoa Powder and Cake	53		
Chocolate Products Nes	470		
LIVESTOCK NUMBERS			
	Birth rate	Take-off rate	
	%	%	
Cattle	112	35	
Sheep		80	
Goats		104	
Pigs	1573	138	
Chickens		489	
Turkeys		296	
Rabbits		139	
LIVESTOCK PRODUCTS			
MEAT			
	Average	Average	Carcass weight as
	live weight	carcass weight	% of live weight
	KG or GR/AN	KG or GR/AN	%
Cattle	545	289	53
Sheep	45	21	47
Goats	19	9.5	50
Pigs	127	103	81
Chickens	1642	1235	75
Ducks		2396	
Geese		5136	
Turkeys	11364	8436	74
Horses	459	229	49
Rabbits	2400	1675	69
EDIBLE OFFALS			
	Yield per	Offals content	
	animal	of live weight	
	KG	%	
Offals of Cattle, Edible	13	2.5	
Offals of Sheep, Edible	3.4	7.4	
Offals of Goats, Edible	1.4	7.1	
Offals of Pigs, Edible	3.7	2.9	
Offals of Horse	15	3.3	

SLAUGHTER FATS

	Yield per animal	Fats content of live weight
	KG	%
Fat of Cattle	23	4.2
Fat of Sheep	0.6	1.3
Fat of Goats	0.4	2
Fat of Pigs	5.4	4.3

HIDES AND SKINS

	Average fresh weight per piece	Hides content of live weight
	KG or GR	%
Cattle Hides, Fresh	32	5.9
Sheepskins, Fresh	5	10
Goatskins, Fresh	3	15
Horse Hides, Fresh	17	3.9
Rabbit Skins	400	16

MILK

	Yield per milking animal	Extraction rates	Waste of supply
	KG	%	%
Cow Milk, Whole, Fresh	4108		1
Cream, Fresh		15	
Butter of Cow Milk		4.7	
Whole Milk, Condensed		55	
Whole Milk, Evaporated		45	
Dry Whole Cow Milk		15	
Cheese (Whole Cow Milk)		13	
Sheep Milk	33		
Cheese of Sheep Milk		19	
Goat Milk	520		
Cheese of Goat Milk		15	

EGGS

	Yield per layer	Hatching eggs as % of production	Average weight of an egg
	KG	%	GR
Hen Eggs	15	4.1	58

WOOL

	Yield per sheep shorn	Clean yield of greasy wool
	KG	%
Wool, Greasy	1.9	65

HONEY

	Honey yield per beehive
	KG

Honey

17

BELGIQUE-LUXEMBOURG**CULTURES ET PRODUITS DÉRIVÉS**

	Taux d'ensemencement KG/HA	Coefficients d'extraction %	Déchets des disponibilités %
CÉRÉALES			
Blé	159		0.4
Farine de Blé		75	
Son de Blé		20	
Germe de Blé		2	
Amidon de Blé		85	
Gluten de Blé		10	
Riz usiné / décortiqué		86	
Riz, Gluten		10	
Riz, Amidon		85	
Son de Riz		8	
Farine de Riz		85	
Orge	111		0.2
Gruau d'Orge		88	
Orge Perlé		68	
Son d'Orge		10	
Farine/Semoule d'Orge		30	
Malt d'Orge		70	
Maïs	20		0.1
Germe de Maïs		8	
Farine de Maïs		65	
Son de Maïs		22	
Huile de Maïs		40	
Tourteaux de Maïs		50	
Gluten de Maïs		10	
Fécule de Maïs		80	
Seigle	143		0.8
Farine de Seigle		75	
Son de Seigle		21	
Avoine	150		0.3
Avoine Mondée		55	
Son d'Avoine		25	
Sorgho			0.7
Triticale	140		
Mélanges de céréales	190		3
Farine de Mélange Céréale		80	
Son de Mélanges céréales		18	
RACINES ET TUBERCULES			
Pommes de Terre	1238		4.3
Farine de Pommes de Terr		25	
Pommes Terre Congelées		65	

Déchets de Pomm.de Terre	30	
LÉGUMINEUSES SÈCHES		
Haricots Secs	100	1
Fèves Sèches	100	
Pois Secs	120	
Légumineuses Sèches Nda	100	
Farine de Légumineuses	80	
Son de Légumineuses séch	18	
CULTURES SACCHARIFÈRES		
Sucre Betterave (Brut)	16	
Sucre Raffiné	92	
Mélasses	4.2	
Pulpe Betteraves Sèche	5	
FRUITS À COQUE		
Noix du Brésil		5
Châtaignes		5
Amandes		5
Noix		5
Pistaches		5
CULTURES OLÉIFÈRES		
Graines de Soja		0.1
Huile de Soja	17	
Tourteaux de Soja	80	
Arachides décortiquées	70	
Huile d'Arachide	45	
Tourteaux d'Arachides	50	
Noix de Coco		3.5
Huile de Coprah	64	
Tourteaux de Coprah	34	
Huile de Palmiste	47	
Tourteaux de Palmiste	51	
Huile de Ricin	45	
Huile de Tournesol	42	
Tourteaux de Tournesol	56	
Graines de Colza		0
Huile de Colza	40	
Tourteaux de Colza	54	
Huile de Carthame	35	
Tourteaux de Carthame	64	
Huile de Sésame	47	
Tourteaux de Sésame	51	
Farine de Moutarde	75	
Graines de Lin	150	
Huile de Lin	32	
Tourteaux de Lin	61	
LÉGUMES ET MELONS		
Choux		4
Artichauts		4
Asperges		4
Laitue		4
Epinards		4
Tomates		4

Jus de Tomate	70	
Choux-Fleurs		2.1
Courges et Autres Cucurb		4
Concombres et Cornichons		4
Aubergines		2
Poivrons		4
Oignons+Echalotes Frais		4
Oignons Secs		4
Ail		4
Autres Légumes Alliacés		4
Haricots Verts à Ecosser		10
Petits Pois		19
Fèves Vertes		10
Carottes		4
Champignons		4
Légumes Frais Nda		5
Légumes déshydratés	15	
Légumes Conserv Autres	100	
Légumes Surgelés	90	
Légum. Préparés Surgelés	90	
Pastèques		5
Cantaloups et Autr Melon		5
FRUITS ET BAIES		
Bananes		2.6
Oranges		3
Tang.Mand.Clément.Satsma		3
Citrons et Limes		3
Jus de Citron Non Conc.	40	
Pamplemousses+Pomelos		3
Jus de Pamplemousse	40	
Pommes		3.5
Boissons Ferm. Exc Vin	60	
Jus de Pomme Non Concen.	73	
Jus de Pomme Concentré	22	
Poires		3.2
Abricots		2.7
Cerises Aigres		5
Cerises		10
Pêches et Nectarines		5
Prunes		10
Fraises		5
Framboises		5
Groseilles		5
Baies Nda		5
Raisins		10
Vin	74	
Figues		5
Figues Sèches		5
Mangues		5
Avocats		5
Ananas		5.3
Jus d'Ananas	50	

Dattes			2
Ananas Concentré	20		
Kiwi, Fruit			5
Papayes			5
Fruits Frais Nda			2
STIMULANTS ET BOISSONS			
Café Torréfié	80		
Succédanés Du Café	40		
Extraits de Café	50		
Pâte de Cacao	80		
Coque+Décht Cacao	20		
Beurre Graisse de Cacao	47		
Poudre de Cacao	53		
Chocolat et Aut Prep	470		
ANIMAUX D'ÉLEVAGE			
	Coefficient	Coefficient	
	de natalité	d'abattages	
	%	%	
Bovins		36	
Ovins		104	
Porcins		147	
Poules		397	
Dindons		510	
PRODUITS DE L'ÉLEVAGE			
VIANDE			
	Poids-vif	Poids moyen	Poids de carcasse
	moyen	de la carcasse	en % du poids-vif
	KG ou GR/AN	KG ou GR/AN	%
Bovins	603	331	54
Ovins	42	21	50
Porcins	114	91	79
Poules	1955	1427	72
Dindons	6956	5499	79
Chevaux	572	286	49
ABATS COMESTIBLES			
	Rendement	Contenu d'abats	
	par animal	dans le poids-vif	
	KG	%	
Abats Comestibles,Bovins	28	4.8	
Abats Comestibles Ovins	1.2	2.8	
Abats Comestibl. de Porc	5.9	5.1	
Abats de Cheval	14	2.5	
GRAISSES D'ABATTAGE			
	Rendement	Contenu de graisses	
	par animal	dans le poids-vif	
	KG	%	

Graisse de Bovins	27	4.5	
Graisse d'Ovins	0.5	1.2	
Graisse de Porc	6.8	6	
CUIRS ET PEAUX			
	Poids moyen par	Contenu de peaux	
	unité fraîche	dans le poids-vif	
	KG ou GR	%	
Peaux Fraîches de Bovins	30	5	
Peaux Fraîches d'Ovins	6	14	
Peaux Fraîches de Cheval	43	7.5	
LAIT			
	Rendement par	Coefficients	Déchets des
	femelle laitière	d'extraction	disponibilités
	KG	%	%
Lait de Vache, Ent, Frai	4895		
Crème Fraîche		11	
Beurre de Lait de Vache		4.8	
Lait Entier, Condensé		33	
Lait Entier, Evaporé		33	
Lait de Vache, Entier, Sec		14	
Fromage (Lait Ent. Vache)		15	
OEUFS			
	Rendement par	Oeufs à couvrir %	Poids moyen
	pondeuse	de la production	d'un oeuf
	KG	%	GR
Oeufs de Poule	17	6.5	56
LAINES			
	Rendement par	Rendement en	
	mouton tondu	laine dessuintée	
	KG	%	
Laine en Suint	2.2	50	
MIEL			
	Rendement en		
	miel par ruche		
	KG		
Miel	35		

BULGARIE**CULTURES ET PRODUITS DÉRIVÉS**

	Taux d'ensemencement KG/HA	Coefficients d'extraction %	Déchets des disponibilités %
CÉRÉALES			
Blé	180		10
Farine de Blé		73	0.7
Son de Blé		23	
Germe de Blé		0.3	
Amidon de Blé		82	
Gluten de Blé		8	
Riz, Paddy	199		3.6
Riz décortiqué		80	
Riz usiné / décortiqué		88	
Riz usiné		65	
Son de Riz		8	
Orge	175		2.2
Gruau d'Orge		65	2
Son d'Orge		28	
Malt d'Orge		70	
Maïs	40		10
Germe de Maïs		5	
Farine de Maïs		77	1
Son de Maïs		15	
Huile de Maïs		48	
Tourteaux de Maïs		50	
Gluten de Maïs		14	
Fécule de Maïs		80	
Seigle	179		2
Farine de Seigle		67	1
Son de Seigle		25	
Avoine	185		2.1
Avoine Mondée		55	
Son d'Avoine		15	
Céréales Nda	179		3.5
RACINES ET TUBERCULES			
Pommes de Terre	1500		10
LÉGUMINEUSES SÈCHES			
Haricots Secs	65		8.9
Fèves Sèches			5.5
Pois Secs	99		5.2
Pois Chiches	40		5.6
Lentilles	19		5.3
Vescs			5
Farine de Légumineuses		70	

Son de Légumineuses séch		24	
CULTURES SACCHARIFÈRES			
Sucre Betterave (Brut)		10	
Sucre Raffiné		92	
Mélasses		5.6	
Pulpe Betteraves Sèche		5.5	
FRUITS À COQUE			
Anacardes			1
Châtaignes			1
Amandes décortiquées		30	
Noix décortiquées		35	
Noisettes décortiquées		50	
Noix Elab (exc. Arachide		80	
CULTURES OLÉIFÈRES			
Graines de Soja	60		
Huile de Soja		17	
Tourteaux de Soja		78	
Sauce de Soja		350	
Arachides Non décortiq	159		
Arachides décortiquées		70	
Huile d' Arachide		46	
Tourteaux d' Arachides		54	
Arachides prép		100	
Huile de Palmiste		48	
Tourteaux de Palmiste		50	
Conserves d'Olives			4
Graines de Ricin			0.9
Huile de Ricin		42	
Graines de Tournesol	15		6.7
Huile de Tournesol		37	
Tourteaux de Tournesol		41	
Graines de Colza			3
Huile de Colza		38	
Tourteaux de Colza		55	
Graines de Sésame			1
Graines de Coton	79	66	1.2
Huile de Coton		17	
Tourteaux de Coton		47	
Graines de Lin			2.4
Huile de Lin		34	
Tourteaux de Lin		63	
LÉGUMES ET MELONS			
Choux			18
Laitue			10
Epinards			10
Tomates			16
Jus de Tomate		60	
Pâte de Tomate		30	
Tomates Pelées		80	
Choux-Fleurs			10
Courges et Autres Cucurb			1
Concombres et Cornichons			15

Aubergines		10
Poivrons		10
Oignons+Echalotes Frais		5
Oignons Secs		8.2
Ail		10
Haricots Verts à Ecosser		10
Petits Pois		10
Fèves Vertes		10
Carottes		5
Champignons		1
Champignons desséchés	20	
Champignons Préparés	65	
Légumes Frais Nda		10
Jus de Légumes	80	
Légumes déshydratés	15	
Légumes Cons Au Vinaigre	120	
Légumes Conserv Autres	73	
Légumes Surgelés	80	
Légumes En Cons Tempor	100	
Légum. Préparés Surgelés	100	
Pastèques		10
FRUITS ET BAIES		
Bananes		5
Oranges		5
Jus d'Orange	60	
Tang.Mand.Clément.Satsma		5
Citrons et Limes		5
Pamplemousses+Pomelos		5
Pommes		6.9
Boissons Ferm. Exc Vin	60	
Jus de Pomme Non Concen.	70	
Poires		9.5
Coings		10
Abricots		10
Abricots secs	30	
Cerises Aigres		10
Cerises		10
Pêches et Nectarines		7.5
Prunes		8.2
Prunes Sèches	40	
Fraises		10
Framboises		10
Groseilles		10
Raisins		12
Raisins Secs	33	
Jus de Raisins	40	
Vin	45	
Fruits Frais Nda		12
STIMULANTS ET BOISSONS		
Café Torréfié	80	
Pâte de Cacao	80	
Coque+Décht Cacao	20	

Beurre Graisse de Cacao	47		
Poudre de Cacao	53		
Chocolat et Aut Prep	470		
AUTRES CULTURES			
Fibres de Coton	33		
Linters de Coton	2		
ANIMAUX D'ÉLEVAGE			
	Coefficient	Coefficient	
	de natalité	d'abattages	
	%	%	
Bovins	93	64	
Buffles	81	55	
Ovins	109	87	
Caprins	97	64	
Porcins	1507	147	
Poules		345	
Lapins		648	
PRODUITS DE L'ÉLEVAGE			
VIANDE			
	Poids-vif	Poids moyen	Poids de carcasse
	moyen	de la carcasse	en % du poids-vif
	KG ou GR/AN	KG ou GR/AN	%
Bovins	371	192	51
Buffles	422	218	51
Ovins	38	16	42
Caprins	28	12	42
Porcins	111	74	66
Poules	1942	1400	72
Chevaux	218	109	
Lapins	3096	1702	55
ABATS COMESTIBLES			
	Rendement	Contenu d'abats	
	par animal	dans le poids-vif	
	KG	%	
Abats Comestibles,Bovins	44	12	
Abats Comestibles,Buffle	49	11	
Abats Comestibles Ovins	3	8	
Abats Comestib de Chèvre	2.3	7.9	
Abats Comestibl. de Porc	12	11	
GRAISSES D'ABATTAGE			
	Rendement	Contenu de graisses	
	par animal	dans le poids-vif	
	KG	%	
Graisse de Bovins	9.3	2.5	

Graisse de Buffle	5.5	1.3	
Graisse d'Ovins	0.8	2.1	
Graisse de Caprins	0.5	1.7	
Graisse de Porc	7.8	7	
CUIRS ET PEAUX			
	Poids moyen par unité fraîche	Contenu de peaux dans le poids-vif	
	KG ou GR	%	
Peaux Fraîches de Bovins	30	8.2	
Peaux Fraîches de Buffle	29	7.1	
Peaux Fraîches d'Ovins	6.5	17	
Peaux Fraîches Caprins	4.1	14	
Peaux Fraîches de Cheval	18	8.3	
Peaux de Lapin	400	12	
LAIT			
	Rendement par femelle laitière	Coefficients d'extraction	Déchets des disponibilités
	KG	%	%
Lait de Vache, Ent, Frai	3262		1
Beurre de Lait de Vache		4.5	
Beurre Fondu, Lait Vache		4	
Fromage (Lait Ent. Vache)		15	
Lait de Bufflonne	1582		
Lait de Brebis	48		
Fromage de Brebis		13	
Lait de Chèvre	189		
Fromage de Chèvre		15	
OEUFS			
	Rendement par pondeuse	Oeufs à couvrir % de la production	Poids moyen d'un oeuf
	KG	%	GR
Oeufs de Poule	9.7	5.5	56
Oeufs Exc Oeufs de Poule			69
LAINE			
	Rendement par mouton tondu	Rendement en laine dessuintée	
	KG	%	
Laine en Suint	2.8	47	
MIEL			
	Rendement en miel par ruche		
	KG		
Miel	12		

CZECHK.REP**CROPS AND DERIVED PRODUCTS**

	Seeding rates	Extraction rates	Waste of supply
	KG/HA	%	%
CEREALS			
Wheat	200		2
Flour of Wheat		70	0.5
Bran of Wheat		20	
Germ of Wheat		2	
Wheat Starch		80	
Wheat Gluten		10	
Milled Paddy Rice		65	
Rice Gluten		8	
Rice, Starch		66	
Bran of Rice		8	
Barley	190		2
Pot Barley		70	
Bran of Barley		23	
Malt of Barley		80	
Maize	40		2
Germ of Maize		7	
Flour of Maize		88	
Bran of Maize		10	
Maize Gluten		12	
Starch of Maize		78	
Rye	190		2
Flour of Rye		72	0.5
Bran of Rye		21	
Oats	190		2
Oats, Rolled		60	
Bran of Oats		27	
Millet	21		2
Triticale	180		2
Mixed Grain	75		2
Flour of Mixed Grain		82	
Bran of Mixed Grain		15	
Cereals Nes	180		2
ROOTS AND TUBERS			
Potatoes	3300		20
Flour of Potatoes		15	
Potato Starch		18	
PULSES			
Beans, Dry	180		2
Broad Beans, Dry	210		2
Peas, Dry	260		2

Lentils	100	2
Vetches	50	
Pulses Nes	39	
Flour of Pulses		80
Bran of Pulses		18
SUGAR CROPS		
Beet Sugar		14
Sugar Refined		92
Molasses		5.2
Beet Pulp, Dry		5.4
NUTS		
Walnuts		5
Pistachios		5
Preprd Nuts(Excl.Grnuts)		95
OIL-BEARING CROPS		
Soybeans	190	2
Oil of Soya Beans		17
Cake of Soya Beans		79
Groundnuts Shelled		70
Oil of Groundnuts		47
Cake of Groundnuts		51
Sunflower Seed	6	2
Oil of Sunflower Seed		42
Cake of Sunflower Seed		56
Rapeseed	5	2
Oil of Rapeseed		40
Cake of Rapeseed		58
Oil of Sesame Seed		48
Cake of Sesame Seed		50
Mustard Seed	8	2
Flour of Mustard		80
Linseed	70	2
Oil of Linseed		34
Cake of Linseed		63
VEGETABLES AND MELONS		
Cabbages		12
Lettuce		15
Spinach		34
Tomatoes		10
Cauliflower		8
Cucumbers and Gherkins		15
Chillies+Peppers, Green		5
Onions, Dry		10
Garlic		13
Beans, Green		5
Peas, Green		5
Carrots		12
Mushrooms		5
Vegetables Fresh Nes		15
Vegetables Dehydrated		8
Vegetables Pr by Vinegar		134
Watermelons		5

Cantaloupes+Oth Melons			10
FRUITS AND BERRIES			
Bananas			10
Apples			15
Ferm. Beverages Exc Wine		75	
Applejuice Single Streng		80	
Applejuice Concentrated		13	
Pears			15
Apricots			4
Sour Cherries			3
Cherries			8
Peaches and Nectarines			6
Plums			12
Strawberries			8
Raspberries			12
Gooseberries			8
Currants			8
Grapes			5
Wine		70	
Figs			5
Pineapples			5
Fruit Fresh Nes			15
STIMULANTS AND BEVERAGES			
Coffee Roasted		80	
Coffee Subst Cont Coffee		30	
Cocoa Paste		80	
Cocoa Husks+Shell		20	
Cocoa Butter		47	
Cocoa Powder and Cake		53	
Chocolate Products Nes		470	
LIVESTOCK NUMBERS			
	Birth rate	Take-off rate	
	%	%	
Cattle	98	37	
Sheep		101	
Goats		44	
Pigs	1760	137	
Chickens		480	
Turkeys		598	
Rabbits		376	
LIVESTOCK PRODUCTS			
MEAT			
	Average	Average	Carcass weight as
	live weight	carcass weight	% of live weight
	KG or GR/AN	KG or GR/AN	%
Cattle	522	277	53
Sheep	58	26	45

Goats	70	31	44
Pigs	112	80	71
Chickens	1800	1350	75
Ducks		2118	
Geese		4206	
Turkeys	14000	11200	80
Horses	600	318	53
Rabbits	3000	1770	59

EDIBLE OFFALS

	Yield per animal KG	Offals content of live weight %
Offals of Cattle, Edible	39	7.5
Offals of Sheep, Edible	2.9	5
Offals of Goats, Edible	3.5	5
Offals of Pigs, Edible	3.9	3.5

SLAUGHTER FATS

	Yield per animal KG	Fats content of live weight %
Fat of Cattle	37	7
Fat of Sheep	1.7	3
Fat of Goats	2.1	3
Fat of Pigs	10	9

HIDES AND SKINS

	Average fresh weight per piece KG or GR	Hides content of live weight %
Cattle Hides, Fresh	40	7.7
Sheepskins, Fresh	0.8	1.4
Goatskins, Fresh	1.5	2.1
Rabbit Skins	200	6.7

MILK

	Yield per milking animal KG	Extraction rates %	Waste of supply %
Cow Milk, Whole, Fresh	4837		3
Cream, Fresh		19	
Butter of Cow Milk		4.5	
Whole Milk, Condensed		166	
Whole Milk, Evaporated		37	
Dry Whole Cow Milk		20	
Cheese (Whole Cow Milk)		14	
Sheep Milk	34		
Cheese of Sheep Milk		21	
Goat Milk	547		
Cheese of Goat Milk		15	

EGGS			
	Yield per	Hatching eggs as	Average weight
	layer	% of production	of an egg
	KG	%	GR
Hen Eggs	16	5.8	57
WOOL			
	Yield per	Clean yield of	
	sheep shorn	greasy wool	
	KG	%	
Wool, Greasy	5.5	58	
HONEY			
	Honey yield		
	per beehive		
	KG		
Honey	12		

SLOVAKIA**CROPS AND DERIVED PRODUCTS**

	Seeding rates	Extraction rates	Waste of supply
	KG/HA	%	%
CEREALS			
Wheat	250		1
Flour of Wheat		73	1
Bran of Wheat		24	
Germ of Wheat		0.1	
Wheat Starch		64	
Wheat Gluten		9	
Rice, Husked		80	
Bran of Rice		8	
Rice Flour		80	
Barley	220		1
Pot Barley		65	
Bran of Barley		20	
Malt of Barley		50	
Maize	40		1
Germ of Maize		5	
Flour of Maize		70	
Bran of Maize		20	
Oil of Maize		46	
Cake of Maize		50	
Maize Gluten		11	
Starch of Maize		68	
Rye	230		1
Flour of Rye		74	1
Bran of Rye		25	
Oats	170		1
Millet	25		1
Sorghum	15		1
Triticale	230		1
ROOTS AND TUBERS			
Potatoes	3300		22
Potato Starch		15	
Potato Tapioca		12	
PULSES			
Beans, Dry	120		2
Broad Beans, Dry	200		2
Peas, Dry	150		2
Lentils	130		2
Vetches	90		2
Pulses Nes	60		2
SUGAR CROPS			

Beet Sugar	11	
Sugar Refined	85	
Molasses	4.9	
Beet Pulp,Dry	5	
NUTS		
Walnuts		1
Almonds Shelled	30	
Walnuts Shelled	35	
Hazelnuts Shelled	50	
OIL-BEARING CROPS		
Soybeans	60	
Oil of Soya Beans	17	
Cake of Soya Beans	77	
Groundnuts Shelled	70	
Oil of Groundnuts	44	
Cake of Groundnuts	52	
Sunflower Seed	7	4
Oil of Sunflower Seed	44	
Cake of Sunflower Seed	49	
Rapeseed	6	4
Oil of Rapeseed	40	
Cake of Rapeseed	53	
Mustard Seed	10	3
Flour of Mustard		
Linseed	100	4
Oil of Linseed	36	
Cake of Linseed	56	
VEGETABLES AND MELONS		
Cabbages		25
Lettuce		15
Spinach		15
Tomatoes		30
Tomatojuice Concentrated	28	
Tomatojuice Single-Stren	83	
Tomato Paste	21	
Peeled Tomatoes	90	
Cauliflower		25
Cucumbers and Gherkins		25
Eggplants		5.1
Chillies+Peppers, Green		5
Onions, Dry		10
Garlic		12
Leeks and Oth.Alliac.Veg		5
Beans, Green		5
Peas, Green		5
Broad Beans, Green		6
Carrots		25
Mushrooms		10
Vegetables Fresh Nes		30
Vegetables Pr by Vinegar	118	
Vegetables Prepared Nes	79	
Vegetables Frozen	86	

Veg. in Temp Preservativ	87	
Veg.Prepare or Pres.Frozen	98	
Watermelons		20
Cantaloupes+Oth Melons		20
FRUITS AND BERRIES		
Bananas		5
Oranges		5
Tang.Mand.Clement.Satsma		5
Lemons and Limes		5
Grapefruit and Pomelo		5
Citrus Fruit Nes		5
Apples		13
Ferm. Beverages Exc Wine	50	
Applejuice Single Streng	70	
Pears		8
Apricots		10
Sour Cherries		12
Cherries		10
Peaches and Nectarines		8
Plums		10
Plums, Dried (Prunes)	28	
Strawberries		8
Raspberries		8
Gooseberries		5
Currants		5
Grapes		5
Grape Juice	75	
Must of Grapes	74	
Wine	68	
Pineapples		5
STIMULANTS AND BEVERAGES		
Coffee Roasted	80	
Cocoa Paste	80	
Cocoa Husks+Shell	20	
Cocoa Butter	47	
Cocoa Powder and Cake	53	
Chocolate Products Nes	470	
LIVESTOCK NUMBERS		
	Birth rate	Take-off rate
	%	%
Cattle	98	31
Sheep	83	65
Goats		19
Pigs	1436	107
Chickens		366
Turkeys		179
Rabbits		287
LIVESTOCK PRODUCTS		

MEAT			
	Average live weight	Average carcass weight	Carcass weight as % of live weight
	KG or GR/AN	KG or GR/AN	%
Cattle	420	226	54
Sheep	17	8	47
Goats	11	5	45
Pigs	110	93	85
Chickens	1790	1253	70
Ducks	2600	1820	70
Geese	5200	3640	70
Turkeys	6500	4550	70
Horses	266	141	53
Rabbits	2800	1873	67
EDIBLE OFFALS			
	Yield per animal	Offals content of live weight	
	KG	%	
Offals of Cattle, Edible	34	7.8	
Offals of Sheep, Edible	1.3	7.6	
Offals of Goats, Edible	0.8	7.6	
Offals of Pigs, Edible	3.6	3.3	
SLAUGHTER FATS			
	Yield per animal	Fats content of live weight	
	KG	%	
Fat of Cattle	14	3.3	
Fat of Sheep	0.3	1.9	
Fat of Goats	0.2	1.5	
Fat of Pigs	11	10	
HIDES AND SKINS			
	Average fresh weight per piece	Hides content of live weight	
	KG or GR	%	
Cattle Hides, Fresh	30	7.1	
Sheepskins, Fresh	1.5	8.8	
Goatskins, Fresh	3.1	28	
Horse Hides, Fresh	20	7.5	
Rabbit Skins	300	11	
MILK			
	Yield per milking animal	Extraction rates	Waste of supply
	KG	%	%
Cow Milk, Whole, Fresh	3780		
Cream, Fresh		14	
Butter of Cow Milk		3.3	
Whole Milk, Condensed		22	

Whole Milk, Evaporated	17		
Cheese (Whole Cow Milk)	12		
Sheep Milk	50		
Cheese of Sheep Milk	12		
Goat Milk	500		
Cheese of Goat Milk	7.6		
EGGS			
	Yield per	Hatching eggs as	Average weight
	layer	% of production	of an egg
	KG	%	GR
Hen Eggs	13	3.2	56
WOOL			
	Yield per	Clean yield of	
	sheep shorn	greasy wool	
	KG	%	
Wool, Greasy	2.9	58	
HONEY			
	Honey yield		
	per beehive		
	KG		
Honey	10		

DENMARK**CROPS AND DERIVED PRODUCTS**

	Seeding rates	Extraction rates	Waste of supply
	KG/HA	%	%
CEREALS			
Wheat	175		2.4
Flour of Wheat		78	
Bran of Wheat		21	
Wheat Starch		85	
Wheat Gluten		10	
Rice Gluten		8	
Rice, Starch		80	
Rice Flour		80	
Barley	191		2.9
Pot Barley		88	
Barley, Pearled		85	
Bran of Barley		10	
Barley Flour and Grits		15	
Malt of Barley		80	
Germ of Maize		8	
Flour of Maize		68	
Bran of Maize		20	
Rye	184		3
Flour of Rye		95	
Oats	200		3.1
Oats, Rolled		60	
Bran of Oats		40	
Mixed Grain	130		
ROOTS AND TUBERS			
Potatoes	2702		9.7
Flour of Potatoes		17	
Potato Starch		85	
Potato Tapioca		95	
PULSES			
Peas, Dry	189		5.2
Lentils			2
Pulses Nes	92		3.8
Flour of Pulses		80	
Bran of Pulses		20	
SUGAR CROPS			
Beet Sugar		16	
Sugar Refined		92	
Molasses		4.2	
Beet Pulp, Dry		7	
OIL-BEARING CROPS			

Oil of Soya Beans	17	
Cake of Soya Beans	78	
Groundnuts Shelled	70	
Oil of Groundnuts	45	
Cake of Groundnuts	55	
Copra	20	
Oil of Coconuts	60	
Cake of Coconuts	34	
Oil of Palm Kernels	40	
Oil of Sunflower Seed	32	
Cake of Sunflower Seed	65	
Rapeseed	8	
Oil of Rapeseed	37	
Cake of Rapeseed	55	
Oil of Safflower	35	
Cake of Safflower	55	
Oil of Sesame Seed	47	
Cake of Sesame Seed	49	
Mustard Seed	10	
Flour of Mustard	80	
Linseed		1
Oil of Linseed	35	
Cake of Linseed	61	
VEGETABLES AND MELONS		
Cabbages		7.8
Artichokes		12
Asparagus		12
Lettuce		1.4
Tomatoes		2
Tomatojuice Single-Stren	80	
Pumpkins, Squash, Gourds		13
Eggplants		3
Chillies+Peppers, Green		3
Onions+Shallots, Green		3
Onions, Dry		6.5
Garlic		3
Leeks and Oth.Alliac.Veg		3
Peas, Green		3
Carrots		18
Mushrooms		5.3
Canned Mushrooms	115	
Vegetables Fresh Nes		13
Vegetables Pr by Vinegar	120	
Vegetables Frozen	80	
Watermelons		3
Cantaloupes+Oth Melons		3
FRUITS AND BERRIES		
Bananas		5
Oranges		3
Tang.Mand.Clement.Satsma		3
Lemons and Limes		3
Grapefruit and Pomelo		3

Grapefruitjuice Sing-Str	60		
Citrus Fruit Nes		3	
Apples		2.9	
Ferm. Beverages Exc Wine	80		
Applejuice Single Streng	70		
Pears		1	
Peaches and Nectarines		5	
Plums, Dried (Prunes)		1	
Grapes		3	
Mangoes		3	
Avocados		5	
Pineapples		3	
Pineapplejuice Sing-Stre	65		
Kiwi Fruit		3	
Fruit Fresh Nes		2	
STIMULANTS AND BEVERAGES			
Coffee Roasted	80		
Coffee Subst Cont Coffee	40		
Cocoa Paste	80		
Cocoa Husks+Shell	20		
Cocoa Butter	47		
Cocoa Powder and Cake	53		
LIVESTOCK NUMBERS			
	Birth rate	Take-off rate	
	%	%	
Cattle	95	38	
Sheep		61	
Pigs		184	
Chickens		645	
Turkeys		300	
LIVESTOCK PRODUCTS			
MEAT			
	Average live weight	Average carcass weight	Carcass weight as % of live weight
	KG or GR/AN	KG or GR/AN	%
Cattle	500	247	49
Sheep	42	21	49
Pigs	106	75	70
Chickens	1718	1320	76
Ducks		2606	
Geese		6809	
Turkeys	11457	8184	71
Horses	635	295	46
Rabbits	3000		
EDIBLE OFFALS			
	Yield per	Offals content	

	animal	of live weight	
	KG	%	
Offals of Cattle, Edible	22	4.4	
Offals of Sheep, Edible	4.5	10	
Offals of Pigs, Edible	3.3	3.1	
Offals of Horse	15	2.4	
SLAUGHTER FATS			
	Yield per animal	Fats content of live weight	
	KG	%	
Fat of Cattle	13	2.7	
Fat of Sheep	1.5	3.5	
Fat of Pigs	4.4	4.2	
HIDES AND SKINS			
	Average fresh weight per piece	Hides content of live weight	
	KG or GR	%	
Cattle Hides, Fresh	30	6	
Sheepskins, Fresh	6	14	
Horse Hides, Fresh	35	5.5	
Rabbit Skins	500	16	
MILK			
	Yield per milking animal	Extraction rates	Waste of supply
	KG	%	%
Cow Milk, Whole, Fresh	6382		
Cream, Fresh		14	
Butter of Cow Milk		4	
Whole Milk, Evaporated		20	
Dry Whole Cow Milk		16	
Cheese (Whole Cow Milk)		13	
EGGS			
	Yield per layer	Hatching eggs as % of production	Average weight of an egg
	KG	%	GR
Hen Eggs	20	10	59
WOOL			
	Yield per sheep shorn	Clean yield of greasy wool	
	KG	%	
Wool, Greasy	1.5	70	

FINLAND**CROPS AND DERIVED PRODUCTS**

	Seeding rates	Extraction rates	Waste of supply
	KG/HA	%	%
CEREALS			
Wheat	266		
Flour of Wheat		75	
Bran of Wheat		22	
Germ of Wheat		2	
Rice, Husked		80	
Milled/Husked Rice		85	
Bran of Rice		10	
Barley	206		
Pot Barley		75	
Bran of Barley		23	
Malt of Barley		62	
Flour of Maize		78	
Bran of Maize		20	
Rye	173		
Flour of Rye		98	
Oats	205		
Oats, Rolled		55	
Bran of Oats		25	
Mixed Grain	130		
ROOTS AND TUBERS			
Potatoes	2923		
Flour of Potatoes		22	
Potato Tapioca		25	
PULSES			
Beans, Dry			2
Peas, Dry	170		
SUGAR CROPS			
Beet Sugar		14	
Sugar Refined		92	
Molasses		4.3	
Beet Pulp, Dry		7	
NUTS			
Almonds			1
OIL-BEARING CROPS			
Oil of Soya Beans		18	
Cake of Soya Beans		80	
Groundnuts in Shell			1.4
Coconuts			1
Oil of Coconuts		63	
Cake of Coconuts		35	

Oil of Palm Kernels	47	
Cake of Palm Kernels	51	
Oil of Sunflower Seed	35	
Cake of Sunflower Seed	61	
Oil of Rapeseed	40	
Cake of Rapeseed	60	
Oil of Sesame Seed	48	
Cake of Sesame Seed	50	
Oil of Mustard Seed	35	
Cake of Mustard	20	
Oil of Linseed	35	
Cake of Linseed	61	
VEGETABLES AND MELONS		
Cabbages		10
Artichokes		5.6
Asparagus		10
Lettuce		10
Tomatoes		10
Tomatojuice Single-Stren	74	
Cauliflower		10
Cucumbers and Gherkins		10
Chillies+Peppers, Green		10
Onions, Dry		5
Garlic		5
Beans, Green		10
Peas, Green		10
Carrots		5
Juice of Vegetables Nes	65	
Vegetables Pr by Vinegar	130	
Vegetables Prepared Nes	80	
Vegetables Frozen	90	
Veg. in Temp Preservativ	110	
Watermelons		3
Cantaloupes+Oth Melons		5
FRUITS AND BERRIES		
Bananas		5
Oranges		3
Tang.Mand.Clement.Satsma		3
Lemons and Limes		3
Grapefruit and Pomelo		3
Citrus Fruit Nes		3
Apples		5
Ferm. Beverages Exc Wine	60	
Applejuice Single Streng	70	
Pears		5
Quinces		5
Apricots		5
Dry Apricots		1
Cherries		5
Peaches and Nectarines		5
Plums		5
Plums, Dried (Prunes)		1

Strawberries	5		
Raspberries	5		
Currants	3		
Grapes	1		
Figs, Dried	1		
Mangoes	3		
Avocados	5		
Pineapples	3		
Dates	3		
Fruit Fresh Nes	5		
STIMULANTS AND BEVERAGES			
Coffee Roasted	80		
Cocoa Paste	80		
Cocoa Husks+Shell	20		
Cocoa Butter	47		
Cocoa Powder and Cake	53		
Chocolate Products Nes	470		
LIVESTOCK NUMBERS			
	Birth rate	Take-off rate	
	%	%	
Cattle	35		
Sheep	86		
Pigs	163		
Chickens	640		
LIVESTOCK PRODUCTS			
MEAT			
	Average	Average	Carcass weight as
	live weight	carcass weight	% of live weight
	KG or GR/AN	KG or GR/AN	%
Cattle	466	242	52
Sheep	44	20	45
Pigs	104	78	75
Chickens	1575	1184	75
Horses	524	273	52
EDIBLE OFFALS			
	Yield per	Offals content	
	animal	of live weight	
	KG	%	
Offals of Cattle, Edible	19	4.1	
Offals of Sheep, Edible	1.5	3.3	
Offals of Pigs, Edible	3	2.9	
SLAUGHTER FATS			
	Yield per	Fats content	
	animal	of live weight	

	KG	%	
Fat of Cattle	21	4.5	
Fat of Sheep	0.6	1.4	
Fat of Pigs	1.5	1.5	
HIDES AND SKINS			
	Average fresh weight per piece	Hides content of live weight	
	KG or GR	%	
Cattle Hides, Fresh	26	5.7	
Sheepskins, Fresh	1.5	3.5	
Horse Hides, Fresh	26	5.1	
MILK			
	Yield per milking animal	Extraction rates	Waste of supply
	KG	%	%
Cow Milk, Whole, Fresh	5929		
Cream, Fresh		14	
Butter of Cow Milk		5	
Dry Whole Cow Milk		16	
Cheese (Whole Cow Milk)		10	
EGGS			
	Yield per layer	Hatching eggs as % of production	Average weight of an egg
	KG	%	GR
Hen Eggs	16	3.6	62
WOOL			
	Yield per sheep shorn	Clean yield of greasy wool	
	KG	%	
Wool, Greasy	1.6	79	
HONEY			
	Honey yield per beehive		
	KG		
Honey	36		

FRANCE

CULTURES ET PRODUITS DÉRIVÉS

	Taux d'ensemencement KG/HA	Coefficients d'extraction %	Déchets des disponibilités %
CÉRÉALES			
Blé	162		0.8
Farine de Blé		77	
Son de Blé		20	
Germe de Blé		1	
Amidon de Blé		85	
Gluten de Blé		10	
Riz, Paddy	123		
Riz usiné		70	
Riz, Gluten		5	
Riz, Amidon		90	
Son de Riz		8	
Farine de Riz		80	
Orge	151		0.8
Gruau d'Orge		70	
Orge Perlé		55	
Son d'Orge		25	
Farine/Semoule d'Orge		43	
Malt d'Orge		70	
Maïs	31		0.9
Germe de Maïs		10	
Farine de Maïs		70	
Son de Maïs		15	
Huile de Maïs		44	
Tourteaux de Maïs		50	
Gluten de Maïs		15	
Fécule de Maïs		80	
Seigle	178		
Farine de Seigle		65	
Son de Seigle		18	
Avoine	170		1.4
Avoine Mondée		55	
Son d'Avoine		40	
Sorgho	24		
Sarrasin	150		
Triticale	161		
Mélanges de céréales	150		
Farine de Mélange Cérééal		77	
Son de Mélanges céréales		20	
RACINES ET TUBERCULES			
Pommes de Terre	2138		7.5

Farine de Pommes de Terr	20	
Pomme de Terre, Amidon	15	
Tapioca de Pomm.de Terre	12	
LÉGUMINEUSES SÈCHES		
Haricots Secs	100	
Fèves Sèches	100	
Pois Secs	150	
Lentilles	69	7.5
Lupins	99	
Légumineuses Sèches Nda	100	
Farine de Légumineuses	80	
Son de Légumineuses séch	20	
CULTURES SACCHARIFÈRES		
Sucre Betterave (Brut)	15	
Sucre Raffiné	92	
Mélasses	3.5	
Pulpe Betteraves Sèche	7	
FRUITS À COQUE		
Noix du Brésil		3
Châtaignes		5
Pistaches		5
Amandes décortiquées	30	
Noix décortiquées	50	
Noisettes décortiquées	50	
CULTURES OLÉIFÈRES		
Graines de Soja	51	
Huile de Soja	17	
Tourteaux de Soja	78	
Huile d'Arachide	45	
Tourteaux d'Arachides	48	
Huile de Coprah	59	
Tourteaux de Coprah	33	
Huile de Palmiste	45	
Tourteaux de Palmiste	49	
Huile d'Olive	20	
Graines de Tournesol	10	3.3
Huile de Tournesol	42	
Tourteaux de Tournesol	55	
Graines de Colza	5	
Huile de Colza	42	
Tourteaux de Colza	56	
Résidus d'Olives	25	
Huile de Résidus d'Olive	6	
Huile de Carthame	35	
Tourteaux de Carthame	64	
Huile de Sésame	48	
Tourteaux de Sésame	51	
Graines de Moutarde	5	
Farine de Moutarde	80	
Huile de Coton	17	
Tourteaux de Coton	53	
Graines de Lin	70	

Huile de Lin	32	
Tourteaux de Lin	62	
LÉGUMES ET MELONS		
Choux		15
Artichauts		15
Asperges		15
Laitue		15
Epinards		14
Tomates		7.8
Jus de Tomate	80	
Pâte de Tomate	22	
Choux-Fleurs		14
Courges et Autres Cucurb		14
Concombres et Cornichons		15
Aubergines		15
Poivrons		14
Oignons+Echalotes Frais		15
Oignons Secs		14
Ail		14
Autres Légumes Alliacés		10
Haricots Verts à Ecosser		14
Petits Pois		15
Fèves Vertes		15
Haricot Mange-Tout		14
Carottes		15
Champignons		14
Champignons Préparés	115	
Légumes Frais Nda		14
Légumes déshydratés	15	
Légumes Conserv Autres	88	
Légumes Surgelés	88	
Légum. Préparés Surgelés	100	
Pastèques		15
Cantaloups et Autr Melon		15
FRUITS ET BAIES		
Bananes		5
Oranges		10
Jus d'Orange Concentré	20	
Tang.Mand.Clément.Satsma		10
Citrons et Limes		10
Pamplemousses+Pomelos		10
Agrumes Nda		10
Pommes		4.8
Boissons Ferm. Exc Vin	62	0.2
Jus de Pomme Concentré	22	
Poires		15
Coings		15
Abricots		15
Cerises		14
Pêches et Nectarines		15
Prunes		15
Prunes Sèches	38	

Fraises		15
Framboises		15
Groseilles		14
Myrtilles		5
Baies Nda		15
Raisins		0.1
Jus de Raisins	75	
Moût de Raisins	75	
Vin	78	0.5
Figues		14
Mangues		15
Avocats		15
Ananas		14
Ananas en Boîte	50	
Dattes		15
Ananas Concentré	18	
Kiwi, Fruit		14
Fruits Frais Nda		15

STIMULANTS ET BOISSONS

Café Torréfié	84	
Succédanés Du Café	75	
Extraits de Café	33	
Pâte de Cacao	80	
Coque+Décht Cacao	20	
Beurre Graisse de Cacao	47	
Poudre de Cacao	53	

ANIMAUX D'ÉLEVAGE

	Coefficient de natalité %	Coefficient d'abattages %
Bovins		37
Ovins		75
Caprins		105
Porcins		171
Poules		450
Dindons		319
Lapins		381

PRODUITS DE L'ÉLEVAGE

VIANDE			
	Poids-vif moyen KG ou GR/AN	Poids moyen de la carcasse KG ou GR/AN	Poids de carcasse en % du poids-vif %
Bovins	521	276	52
Ovins	35	17	50
Caprins	13	6.7	52
Porcins	114	85	74
Poules	1756	1317	75
Canards		2445	

Oies		3640	
Dindons	7568	5676	75
Chevaux	530	288	54
Lapins	2000	1500	75

ABATS COMESTIBLES

	Rendement par animal	Contenu d'abats dans le poids-vif
	KG	%
Abats Comestibles,Bovins	36	7
Abats Comestibles Ovins	1.5	4.3
Abats Comestib de Chèvre	1.5	11
Abats Comestibl. de Porc	10	9.5

GRAISSES D'ABATTAGE

	Rendement par animal	Contenu de graisses dans le poids-vif
	KG	%
Graisse de Bovins	14	2.8
Graisse d'Ovins	0.8	2.4
Graisse de Caprins	0.5	3.7
Graisse de Porc	3	2.6

CUIRS ET PEAUX

	Poids moyen par unité fraîche	Contenu de peaux dans le poids-vif
	KG ou GR	%
Peaux Fraîches de Bovins	25	5
Peaux Fraîches d'Ovins	2	5.7
Peaux Fraîches Caprins	0.2	1.3
Peaux Fraîches de Cheval	19	3.6
Peaux de Lapin	300	15

LAIT

	Rendement par femelle laitière	Coefficients d'extraction	Déchets des disponibilités
	KG	%	%
Lait de Vache, Ent, Frai	5331		0.2
Crème Fraîche		12	
Beurre de Lait de Vache		4.6	
Lait Entier,Condensé		35	
Lait Entier,Evaporé		43	
Lait de Vache,Entier,Sec		13	
Fromage (Lait Ent.Vache)		13	
Lait de Brebis	171		
Fromage de Brebis		22	
Lait de Chèvre	497		
Fromage de Chèvre		13	

OEUFS

	Rendement par	Oeufs à couvrir %	Poids moyen
--	---------------	-------------------	-------------

	pondeuse	de la production	d'un oeuf
	KG	%	GR
Oeufs de Poule	14	8.2	60
LAINÉ			
	Rendement par	Rendement en	
	mouton tondu	laine dessuintée	
	KG	%	
Laine en Suint	2.1	54	
MIEL			
	Rendement en		
	miel par ruche		
	KG		
Miel	16		

GERMANY**CROPS AND DERIVED PRODUCTS**

	Seeding rates	Extraction rates	Waste of supply
	KG/HA	%	%
CEREALS			
Wheat	180		1.6
Flour of Wheat		78	
Bran of Wheat		22	
Germ of Wheat		2	
Wheat Starch		50	
Wheat Gluten		43	
Rice, Husked		83	1
Milled/Husked Rice		83	0.8
Rice Gluten		8	
Rice, Starch		53	
Bran of Rice		5	
Rice Flour		75	
Barley	150		2.4
Pot Barley		75	
Barley, Pearled		63	
Bran of Barley		24	
Barley Flour and Grits		43	
Malt of Barley		83	
Maize	31		2.6
Germ of Maize		8	
Flour of Maize		62	
Bran of Maize		28	
Oil of Maize		43	
Cake of Maize		55	
Maize Gluten		6.5	
Starch of Maize		62	
Rye	130		2.6
Flour of Rye		87	0.3
Bran of Rye		13	
Oats	150		2.9
Oats, Rolled		73	
Bran of Oats		21	
Triticale	184		0
Mixed Grain	150		0
Flour of Mixed Grain		87	
Bran of Mixed Grain		10	
ROOTS AND TUBERS			
Potatoes	2250		5
Flour of Potatoes		15	1
Potatoes, frozen		45	

Potato Starch	20	2
PULSES		
Beans, Dry	40	2
Broad Beans, Dry	200	2
Peas, Dry	120	2
Chick-Peas		2
Lentils		2
Vetches	170	
Lupins	170	
Pulses Nes	170	2
Flour of Pulses	80	
Bran of Pulses	18	
SUGAR CROPS		
Beet Sugar	15	
Sugar Refined	92	
Molasses	3.6	
Beet Pulp,Dry	5.1	
NUTS		
Brazil Nuts		2
Cashew Nuts		2
Chestnuts		2
Almonds		2
Walnuts		2
Pistachios		2
Preprd Nuts(Excl.Grnuts)	100	
OIL-BEARING CROPS		
Soybeans		0.6
Oil of Soya Beans	18	
Cake of Soya Beans	80	
Groundnuts in Shell		2
Prepared Groundnuts	100	
Coconuts		5
Copra		1.4
Oil of Coconuts	63	
Cake of Coconuts	35	
Oil of Palm Kernels	42	
Cake of Palm Kernels	42	
Olives		5
Castor Beans		2
Oil of Castor Beans	45	
Sunflower Seed	11	0
Oil of Sunflower Seed	44	
Cake of Sunflower Seed	56	
Rapeseed	4.5	1.6
Oil of Rapeseed	41	4.6
Cake of Rapeseed	59	
Sesame Seed		2
Oil of Sesame Seed	48	
Cake of Sesame Seed	50	
Mustard Seed	12	1.3
Flour of Mustard	80	
Linseed		0.8

Oil of Linseed	34	
Cake of Linseed	65	
VEGETABLES AND MELONS		
Cabbages		12
Artichokes		19
Asparagus		11
Lettuce		20
Spinach		14
Tomatoes		15
Cauliflower		11
Pumpkins, Squash, Gourds		10
Cucumbers and Gherkins		11
Eggplants		10
Chillies+Peppers, Green		10
Onions+Shallots, Green		11
Onions, Dry		10
Garlic		10
Leeks and Oth.Alliac.Veg		3
Beans, Green		10
Peas, Green		10
Broad Beans, Green		10
Carrots		11
Mushrooms		12
Vegetables Fresh Nes		20
Veg.Prep or Pres.Frozen	63	
Watermelons		7
Cantaloupes+Oth Melons		7
FRUITS AND BERRIES		
Carobs		7
Bananas		6
Oranges		4
Oranjice Concentrated	15	
Tang.Mand.Clement.Satsma		2.8
Lemons and Limes		4
Grapefruit and Pomelo		4
Grapefruitjuice Concentr	20	
Citrus Fruit Nes		4
Apples		6
Ferm. Beverages Exc Wine	50	
Applejuice Single Streng	80	
Applejuice Concentrated	15	
Pears		2.3
Quinces		8
Apricots		7.9
Sour Cherries		10
Cherries		10
Peaches and Nectarines		8
Plums		10
Plums, Dried (Prunes)	42	
Strawberries		6.2
Raspberries		10
Gooseberries		10

Currants			10
Blueberries			10
Cranberries			10
Berries Nes			10
Grapes			10
Raisins			2
Wine	67		
Figs			10
Figs, Dried			2
Mangoes			10
Avocados			7
Pineapples			7
Dates			2
Kiwi Fruit			7
Papayas			10
Fruit Fresh Nes			8
STIMULANTS AND BEVERAGES			
Coffee Roasted		80	
Coffee Subst Cont Coffee		100	
Coffee Extracts		33	
Cocoa Paste		80	
Cocoa Husks+Shell		20	
Cocoa Butter		47	
Cocoa Powder and Cake		48	
Chocolate Products Nes		660	
LIVESTOCK NUMBERS			
	Birth rate	Take-off rate	
	%	%	
Cattle	91	35	
Sheep		89	
Goats		13	
Pigs		152	
Chickens		330	
Turkeys		261	
Rabbits		221	
LIVESTOCK PRODUCTS			
MEAT			
	Average	Average	Carcass weight as
	live weight	carcass weight	% of live weight
	KG or GR/AN	KG or GR/AN	%
Cattle	555	295	53
Sheep	40	19	48
Goats	37	18	49
Pigs	117	90	77
Chickens	1750	1280	73
Ducks		1960	
Geese		4480	

Turkeys	13750	11140	81
Horses	528	264	50
Rabbits	2400	1600	66
EDIBLE OFFALS			
	Yield per	Offals content	
	animal	of live weight	
	KG	%	
Offals of Cattle, Edible	26	4.7	
Offals of Sheep, Edible	1	2.1	
Offals of Goats, Edible	1	2.1	
Offals of Pigs, Edible	4.9	4.1	
Offals of Horse	10	1.9	
SLAUGHTER FATS			
	Yield per	Fats content	
	animal	of live weight	
	KG	%	
Fat of Cattle	19	3.5	
Fat of Sheep	1	2.5	
Fat of Goats	0.5	1.4	
Fat of Pigs	15	13	
HIDES AND SKINS			
	Average fresh	Hides content	
	weight per piece	of live weight	
	KG or GR	%	
Cattle Hides, Fresh	35	6.3	
Sheepskins, Fresh	4.5	11	
Goatskins, Fresh	4	11	
Horse Hides, Fresh	49	9.3	
Rabbit Skins	400	17	
MILK			
	Yield per	Extraction rates	Waste of supply
	milking animal		
	KG	%	%
Cow Milk, Whole, Fresh	5323		0.1
Cream, Fresh		16	
Butter of Cow Milk		5.2	
Whole Milk, Condensed		57	
Whole Milk, Evaporated		57	
Dry Whole Cow Milk		26	
Cheese (Whole Cow Milk)		15	
Goat Milk	720		
Cheese of Goat Milk		15	
EGGS			
	Yield per	Hatching eggs as	Average weight
	layer	% of production	of an egg
	KG	%	GR
Hen Eggs	16	3.3	61

WOOL		
	Yield per	Clean yield of
	sheep shorn	greasy wool
	KG	%
Wool, Greasy	3.5	46
HONEY		
	Honey yield	
	per beehive	
	KG	
Honey	20	

GRÈCE

CULTURES ET PRODUITS DÉRIVÉS

	Taux d'ensemencement KG/HA	Coefficients d'extraction %	Déchets des disponibilités %
CÉRÉALES			
Blé	209		1
Farine de Blé		71	
Son de Blé		20	
Germe de Blé		2	
Amidon de Blé		80	
Gluten de Blé		8	
Riz, Paddy	150		3
Riz décortiqué		80	
Riz usiné		65	
Son de Riz		8	
Farine de Riz		80	
Orge	139		3.1
Malt d'Orge		70	
Maïs	30		6.2
Germe de Maïs		8	
Farine de Maïs		75	
Son de Maïs		10	
Huile de Maïs		45	
Tourteaux de Maïs		45	
Gluten de Maïs		15	
Fécule de Maïs		75	
Seigle	130		3
Farine de Seigle		80	
Son de Seigle		15	
Avoine	130		3
Millet			3
Sorgho	20		3
Mélanges de céréales	60		3
RACINES ET TUBERCULES			
Pommes de Terre	2432		6.3
Farine de Pommes de Terr		25	
Pommes Terre Congelées		80	
Déchets de Pomm.de Terre		15	
Patates Douces			5
LÉGUMINEUSES SÈCHES			
Haricots Secs	99		5
Fèves Sèches	150		5
Pois Secs	100		5
Pois Chiches	119		5
Lentilles	80		5

Vesces	90	3
Lupins	80	3
Légumineuses Sèches Nda	80	3
CULTURES SACCHARIFÈRES		
Sucre Betterave (Brut)	11	
Sucre Raffiné	92	
Mélasses	4.7	
Pulpe Betteraves Sèche	6	
FRUITS À COQUE		
Châtaignes		10
Pistaches		5
Amandes décortiquées	30	
Noix décortiquées	35	
Noisettes décortiquées	49	
Noix Elab (exc. Arachide	90	
CULTURES OLÉIFÈRES		
Huile de Soja	18	
Tourteaux de Soja	78	
Arachides Non décortiq	100	
Arachides décortiquées	70	
Huile d'Arachide	45	
Tourteaux d'Arachides	53	
Arachides prép	100	
Noix de Coco		10
Huile de Palmiste	40	
Tourteaux de Palmiste	58	
Huile d'Olive	19	
Conserves d'Olives	80	5.1
Graines de Tournesol	12	
Huile de Tournesol	35	
Tourteaux de Tournesol	58	
Résidus d'Olives	25	
Huile de Résidus d'Olive	6.6	
Graines de Sésame	8	3
Huile de Sésame	40	
Tourteaux de Sésame	58	
Graines de Coton	120	2.1
Huile de Coton	13	
Tourteaux de Coton	75	
Huile de Lin	36	
Tourteaux de Lin	55	
LÉGUMES ET MELONS		
Choux		10
Artichauts		5
Asperges		5
Laitue		10
Epinards		10
Tomates		10
Jus de Tomate	88	
Pâte de Tomate	32	
Tomates Pelées	88	
Choux-Fleurs		10

Courges et Autres Cucurb		5
Concombres et Cornichons		10
Aubergines		5
Poivrons		5
Oignons+Echalotes Frais		5
Oignons Secs		5
Ail		5
Autres Légumes Alliacés		10
Haricots Verts à Ecosser		5
Petits Pois		5
Fèves Vertes		5
Carottes		5
Champignons desséchés	20	
Légumes Frais Nda		8
Légumes déshydratés	20	
Légumes Cons Au Vinaigre	130	
Légumes Conserv Autres	87	1
Légumes En Cons Tempor	88	
Pastèques		25
Cantaloups et Autr Melon		19
FRUITS ET BAIES		
Bananes		5
Plantains		5
Oranges		15
Jus d'Orange	55	
Jus d'Orange Concentré	17	
Tang.Mand.Clément.Satsma		10
Citrons et Limes		8
Jus de Citron Non Conc.	55	
Pamplemousses+Pomelos		2
Jus de Pamplemousse	70	
Jus de Pamplemousse Conc	15	
Pommes		10
Poires		10
Coings		10
Abricots		10
Cerises Aigres		8
Cerises		10
Pêches et Nectarines		10
Prunes		10
Fraises		10
Raisins		0.5
Raisins Secs	26	4
Jus de Raisins	90	
Moût de Raisins	75	
Vin	61	1.1
Figues		10
Figues Sèches	75	4
Fruits Frais Nda		10
STIMULANTS ET BOISSONS		
Café Torréfié	80	
Pâte de Cacao	80	

Coque+Décht Cacao	20		
Beurre Graisse de Cacao	47		
Poudre de Cacao	53		
AUTRES CULTURES			
Fibres de Coton	32		
Déchets de Coton	2		
Linters de Coton	2		
ANIMAUX D'ÉLEVAGE			
	Coefficient	Coefficient	
	de natalité	d'abattages	
	%	%	
Bovins		48	
Ovins		82	
Caprins		87	
Porcins		232	
Poules		485	
Dindons		483	
Lapins		187	
PRODUITS DE L'ÉLEVAGE			
VIANDE			
	Poids-vif	Poids moyen	Poids de carcasse
	moyen	de la carcasse	en % du poids-vif
	KG ou GR/AN	KG ou GR/AN	%
Bovins	424	221	52
Ovins	22	11	49
Caprins	20	10	49
Porcins	79	60	76
Poules	1500	1100	73
Canards		2100	
Oies		4200	
Dindons	5500	4200	76
Chevaux	360	180	50
Lapins	2015	1515	75
ABATS COMESTIBLES			
	Rendement	Contenu d'abats	
	par animal	dans le poids-vif	
	KG	%	
Abats Comestibles,Bovins	21	4.9	
Abats Comestibles Ovins	1	4.5	
Abats Comestib de Chèvre	0.9	4.3	
Abats Comestibl. de Porc	7	8.8	
GRAISSES D'ABATTAGE			
	Rendement	Contenu de graisses	
	par animal	dans le poids-vif	
	KG	%	

Graisse de Bovins	10	2.4	
Graisse de Buffle	10		
Graisse d'Ovins	1	4.5	
Graisse de Caprins	0.5	2.4	
Graisse de Porc	3.4	4.3	
CUIRS ET PEAUX			
	Poids moyen par	Contenu de peaux	
	unité fraîche	dans le poids-vif	
	KG ou GR	%	
Peaux Fraîches de Bovins	42	9.9	
Peaux Fraîches d'Ovins	2.4	10	
Peaux Fraîches Caprins	2.2	10	
Peaux Fraîches de Cheval	25	6.9	
Peaux de Lapin	400	19	
LAIT			
	Rendement par	Coefficients	Déchets des
	femelle laitière	d'extraction	disponibilités
	KG	%	%
Lait de Vache, Ent, Frai	3331		2
Crème Fraîche		11	
Beurre de Lait de Vache		4.5	
Fromage (Lait Ent.Vache)		10	
Lait de Bufflonne	915		
Lait de Brebis	98		
Fromage de Brebis		20	
Lait de Chèvre	121		
Fromage de Chèvre		20	
OEUFS			
	Rendement par	Oeufs à couvrir %	Poids moyen
	pondeuse	de la production	d'un oeuf
	KG	%	GR
Oeufs de Poule	7.4	7.8	54
LAINES			
	Rendement par	Rendement en	
	mouton tondu	laine dessuintée	
	KG	%	
Laine en Suint	1.1	55	
MIEL			
	Rendement en		
	miel par ruche		
	KG		
Miel	11		

HUNGARY**CROPS AND DERIVED PRODUCTS**

	Seeding rates	Extraction rates	Waste of supply
	KG/HA	%	%
CEREALS			
Wheat	240		2.8
Flour of Wheat		76	0.6
Bran of Wheat		19	
Germ of Wheat		0.4	
Wheat Starch		80	
Wheat Gluten		8	
Rice, Paddy	216		
Rice, Husked		80	
Milled Paddy Rice		64	
Bran of Rice		8	
Rice Flour		80	
Barley	202		1
Pot Barley		60	
Bran of Barley		22	
Malt of Barley		60	
Maize	52		1.2
Germ of Maize		3	
Flour of Maize		77	
Bran of Maize		17	
Oil of Maize		40	
Cake of Maize		52	
Maize Gluten		10	
Starch of Maize		88	
Rye	179		2.3
Flour of Rye		60	1
Bran of Rye		16	
Oats	144		1.4
Oats, Rolled		70	
Bran of Oats		20	
Millet	25		
Sorghum	25		4.5
Triticale	133		0.6
Cereals Nes	139		
ROOTS AND TUBERS			
Potatoes	1408		4.5
Potatoes, frozen		80	
Potato Starch		10	
Potato Offals		15	
Roots and Tubers Nes			5
PULSES			

Beans, Dry	120	1.8
Peas, Dry	160	0.4
Lentils	100	
Vetches	231	
Lupins	100	
Pulses Nes	152	
Flour of Pulses		60
Bran of Pulses		38
SUGAR CROPS		
Beet Sugar		13
Sugar Refined		92
Molasses		5.5
Beet Pulp,Dry		5.5
NUTS		
Chestnuts		10
Almonds		8.9
Walnuts		7.6
Walnuts Shelled		40
Hazelnuts Shelled		50
Preprd Nuts(Excl.Grnuts)		90
OIL-BEARING CROPS		
Soybeans	80	0.5
Oil of Soya Beans		17
Cake of Soya Beans		79
Oil of Groundnuts		46
Cake of Groundnuts		54
Oil of Palm Kernels		48
Cake of Palm Kernels		50
Oil of Castor Beans		45
Sunflower Seed	15	0.8
Oil of Sunflower Seed		42
Cake of Sunflower Seed		47
Rapeseed	10	0.6
Oil of Rapeseed		41
Cake of Rapeseed		53
Sesame Seed		1
Oil of Cotton Seed		17
Cake of Cotton Seed		53
Linseed	80	
Oil of Linseed		33
Cake of Linseed		59
VEGETABLES AND MELONS		
Cabbages		1
Asparagus		0.2
Lettuce		7
Spinach		0.4
Tomatoes		3.9
Tomatojuice Single-Stren		80
Tomato Paste		30
Peeled Tomatoes		80
Cauliflower		10
Pumpkins, Squash, Gourds		1.8

Cucumbers and Gherkins		1.8
Chillies+Peppers, Green		7
Onions+Shallots, Green		10
Onions, Dry		4.7
Garlic		10
Beans, Green		0.4
Peas, Green		4.1
Carrots		1.3
Green Corn (Maize)		10
Sweet Corn Frozen	90	
Sweet Corn Prep. or Pres	80	
Dried Mushrooms	20	
Canned Mushrooms	90	
Vegetables Fresh Nes		5.4
Vegetables Dehydrated	20	
Vegetables Pr by Vinegar	134	
Vegetables Prepared Nes	64	
Vegetables Frozen	80	
Veg. in Temp Preservativ	100	
Veg.Prep or Pres.Frozen	80	
Watermelons		0.4
Cantaloupes+Oth Melons		1.7
FRUITS AND BERRIES		
Bananas		5
Oranges		10
Oranjuice Single-Strengt	60	
Tang.Mand.Clement.Satsma		10
Lemons and Limes		10
Grapefruit and Pomelo		5
Grapefruitjuice Sing-Str	60	
Apples		0.3
Ferm. Beverages Exc Wine		
Applejuice Single Streng	70	
Pears		2
Quinces		5.3
Apricots		1.5
Sour Cherries		2.3
Cherries		2.1
Peaches and Nectarines		2.1
Plums		2.6
Plums, Dried (Prunes)	40	
Strawberries		4.9
Raspberries		1.8
Gooseberries		2.2
Currants		3.7
Raisins		2
Grape Juice	100	
Must of Grapes	75	
Wine	67	
Kiwi Fruit		1
Fruit Fresh Nes		5.4
STIMULANTS AND BEVERAGES		

Coffee Roasted	80
Coffee Subst Cont Coffee	80
Cocoa Paste	80
Cocoa Husks+Shell	20
Cocoa Butter	47
Cocoa Powder and Cake	53
Chocolate Products Nes	470

LIVESTOCK NUMBERS

	Birth rate	Take-off rate
	%	%
Cattle	86	50
Sheep		85
Goats	89	
Pigs	1891	133
Chickens		583
Turkeys		524
Rabbits		475

LIVESTOCK PRODUCTS**MEAT**

	Average live weight KG or GR/AN	Average carcass weight KG or GR/AN	Carcass weight as % of live weight %
Cattle	423	243	57
Sheep	25	12	48
Pigs	117	97	82
Chickens	1891	1419	75
Ducks		2312	
Geese		4209	
Turkeys	8016	6012	75
Horses	450		
Rabbits	2578	1418	55

EDIBLE OFFALS

	Yield per animal KG	Offals content of live weight %
Offals of Cattle, Edible	16	3.8
Offals of Sheep, Edible	2	7.8
Offals of Pigs, Edible	3.6	3

SLAUGHTER FATS

	Yield per animal KG	Fats content of live weight %
Fat of Cattle	6.9	1.6

Fat of Sheep	0.4	1.6	
Fat of Pigs	5	4.3	
HIDES AND SKINS			
	Average fresh	Hides content	
	weight per piece	of live weight	
	KG or GR	%	
Cattle Hides, Fresh	27	6.4	
Sheepskins, Fresh	3	11	
Horse Hides, Fresh	14	3.2	
Rabbit Skins	400	15	
MILK			
	Yield per	Extraction rates	Waste of supply
	milking animal		
	KG	%	%
Cow Milk, Whole, Fresh	4861		2.2
Cream, Fresh		35	
Butter of Cow Milk		5.3	
Whole Milk, Evaporated		33	
Dry Whole Cow Milk		7.5	
Cheese (Whole Cow Milk)		11	
Sheep Milk	32		
Cheese of Sheep Milk		25	
Goat Milk	379		
Cheese of Goat Milk		15	
EGGS			
	Yield per	Hatching eggs as	Average weight
	layer	% of production	of an egg
	KG	%	GR
Hen Eggs	10	6.9	55
Eggs Excl Hen			70
WOOL			
	Yield per	Clean yield of	
	sheep shorn	greasy wool	
	KG	%	
Wool, Greasy	2.8	40	
HONEY			
	Honey yield		
	per beehive		
	KG		
Honey	43		

ICELAND**CROPS AND DERIVED PRODUCTS**

	Seeding rates	Extraction rates	Waste of supply
	KG/HA	%	%

CEREALS

Flour of Wheat		72	
Bran of Wheat		25	
Wheat Starch		80	
Wheat Gluten		15	
Malt of Barley		80	
Flour of Maize		68	
Bran of Maize		20	
Maize Gluten		15	
Starch of Maize		80	
Flour of Rye		85	
Bran of Rye		10	

ROOTS AND TUBERS

Potatoes	1000		
----------	------	--	--

VEGETABLES AND MELONS

Onions, Dry			5
Cantaloupes+Oth Melons			2

FRUITS AND BERRIES

Bananas			2
Oranges			2
Tang.Mand.Clement.Satsma			2
Lemons and Limes			2
Grapefruit and Pomelo			2
Apples			2
Pears			2
Peaches and Nectarines			2
Plums			2
Strawberries			2
Berries Nes			2
Grapes			2
Avocados			2
Pineapples			2
Fruit Fresh Nes			2

STIMULANTS AND BEVERAGES

Coffee Roasted		80	
Cocoa Paste		80	
Cocoa Husks+Shell		20	
Cocoa Butter		47	
Cocoa Powder and Cake		53	

LIVESTOCK NUMBERS

	Birth rate	Take-off rate	
	%	%	
Cattle	87	32	
Sheep		114	
Pigs		125	
Chickens		547	
LIVESTOCK PRODUCTS			
MEAT			
	Average live weight	Average carcass weight	Carcass weight as % of live weight
	KG or GR/AN	KG or GR/AN	%
Cattle	226	136	60
Sheep	32	15	48
Pigs	80	60	76
Chickens	1641	1224	74
Horses	193	100	52
EDIBLE OFFALS			
	Yield per animal	Offals content of live weight	
	KG	%	
Offals of Cattle, Edible	20	9.2	
Offals of Sheep, Edible	2.2	6.7	
Offals of Pigs, Edible	4	5	
Offals of Horse	18	9.3	
SLAUGHTER FATS			
	Yield per animal	Fats content of live weight	
	KG	%	
Fat of Cattle	6.2	2.7	
Fat of Sheep	0.5	1.5	
Fat of Pigs	4	5	
HIDES AND SKINS			
	Average fresh weight per piece	Hides content of live weight	
	KG or GR	%	
Cattle Hides, Fresh	17	7.9	
Sheepskins, Fresh	3.5	10	
Horse Hides, Fresh	10	5.3	
MILK			
	Yield per milking animal	Extraction rates	Waste of supply
	KG	%	%
Cow Milk, Whole, Fresh	3493		
Cream, Fresh		11	

Butter of Cow Milk	5		
Dry Whole Cow Milk	13		
Cheese (Whole Cow Milk)	14		
EGGS			
	Yield per	Hatching eggs as	Average weight
	layer	% of production	of an egg
	KG	%	GR
Hen Eggs	13	4.6	60
WOOL			
	Yield per	Clean yield of	
	sheep shorn	greasy wool	
	KG	%	
Wool, Greasy	2	49	

IRELAND**CROPS AND DERIVED PRODUCTS**

	Seeding rates	Extraction rates	Waste of supply
	KG/HA	%	%
CEREALS			
Wheat	213		3
Flour of Wheat		73	
Bran of Wheat		21	
Wheat Starch		78	
Wheat Gluten		10	
Barley	150		3
Pot Barley		60	
Barley, Pearled		55	
Bran of Barley		23	
Barley Flour and Grits		43	
Malt of Barley		67	
Germ of Maize		2	
Flour of Maize		80	0.1
Bran of Maize		17	
Rye	130		
Flour of Rye		71	
Bran of Rye		25	
Oats	204		6
Oats, Rolled		62	
Bran of Oats		25	
ROOTS AND TUBERS			
Potatoes	3135		4.3
PULSES			
Beans, Dry	100		2
Peas, Dry	100		2
Flour of Pulses		68	
Bran of Pulses		30	
SUGAR CROPS			
Beet Sugar		17	
Sugar Refined		92	
Molasses		3.8	
Beet Pulp, Dry		5	
OIL-BEARING CROPS			
Oil of Soya Beans		18	
Cake of Soya Beans		79	
Groundnuts Shelled		70	
Oil of Coconuts		64	
Cake of Coconuts		34	
Rapeseed	12		
Oil of Rapeseed		30	

Cake of Rapeseed	55	
Oil of Cotton Seed	17	
Cake of Cotton Seed	53	
VEGETABLES AND MELONS		
Cabbages		10
Lettuce		10
Tomatoes		10
Cauliflower		10
Pumpkins, Squash, Gourds		5
Cucumbers and Gherkins		10
Chillies+Peppers, Green		10
Onions+Shallots, Green		5
Onions, Dry		10
Garlic		5
Leeks and Oth.Alliac.Veg		10
Beans, Green		10
Peas, Green		10
Broad Beans, Green		5
Carrots		10
Mushrooms		2
Dried Mushrooms	50	
Canned Mushrooms	80	
Vegetables Fresh Nes		10
Watermelons		10
Cantaloupes+Oth Melons		10
FRUITS AND BERRIES		
Bananas		5
Oranges		5
Oranjucice Single-Strengt	55	
Tang.Mand.Clement.Satsma		5
Lemons and Limes		5
Grapefruit and Pomelo		5
Apples		5
Applejuice Single Streng	70	
Applejuice Concentrated	20	
Pears		5
Peaches and Nectarines		5
Plums		5
Strawberries		5
Raspberries		5
Currants		5
Berries Nes		5
Grapes		5
Raisins		3
Avocados		5
Pineapples		5
Dates		3
Kiwi Fruit		5
Fruit Fresh Nes		9
STIMULANTS AND BEVERAGES		
Coffee Roasted	80	
Coffee Subst Cont Coffee	80	

Cocoa Paste	80
Cocoa Husks+Shell	20
Cocoa Butter	47
Cocoa Powder and Cake	53
Chocolate Products Nes	1943

LIVESTOCK NUMBERS

	Birth rate	Take-off rate
	%	%
Cattle	98	29
Sheep		78
Pigs		205
Chickens		404
Turkeys		300

LIVESTOCK PRODUCTS**MEAT**

	Average live weight KG or GR/AN	Average carcass weight KG or GR/AN	Carcass weight as % of live weight %
Cattle	612	318	52
Sheep	42	21	50
Pigs	92	69	75
Chickens	1540	1155	75
Ducks		2400	
Geese		4300	
Turkeys	7900	5925	75
Horses	509	244	48

EDIBLE OFFALS

	Yield per animal KG	Offals content of live weight %
Offals of Cattle, Edible	43	7
Offals of Sheep, Edible	3.3	7.9
Offals of Pigs, Edible	5	5.4
Offals of Horse	30	5.9

SLAUGHTER FATS

	Yield per animal KG	Fats content of live weight %
Fat of Cattle	28	4.6
Fat of Sheep	1.5	3.6
Fat of Pigs	4.8	5.2

HIDES AND SKINS

	Average fresh	Hides content
--	---------------	---------------

	weight per piece	of live weight	
	KG or GR	%	
Cattle Hides, Fresh	34	5.6	
Sheepskins, Fresh	4.6	10	
Horse Hides, Fresh	27	5.3	
MILK			
	Yield per milking animal	Extraction rates	Waste of supply
	KG	%	%
Cow Milk, Whole, Fresh	3973		
Cream, Fresh		9.5	
Butter of Cow Milk		4.3	
Whole Milk,Condensed		30	
Whole Milk, Evaporated		35	
Dry Whole Cow Milk		13	
Cheese (Whole Cow Milk)		10	
EGGS			
	Yield per layer	Hatching eggs as % of production	Average weight of an egg
	KG	%	GR
Hen Eggs	10	10	57
WOOL			
	Yield per sheep shorn	Clean yield of greasy wool	
	KG	%	
Wool, Greasy	2.2	57	

ITALIE			
CULTURES ET PRODUITS DÉRIVÉS			
	Taux d'ensemencement	Coefficients d'extraction	Déchets des disponibilités
	KG/HA	%	%
CÉRÉALES			
Blé	284		0.4
Farine de Blé		72	0
Son de Blé		26	
Germe de Blé		1	
Amidon de Blé		84	
Gluten de Blé		8	
Riz, Paddy	192		
Riz décortiqué		80	
Riz usiné		69	
Riz, Gluten		8	
Riz, Amidon		66	
Son de Riz		8	
Tourteaux de Son de Riz		70	
Farine de Riz		80	
Orge	206		0.8
Gruau d'Orge		66	
Orge Perlé		53	
Son d'Orge		30	
Farine/Semoule d'Orge		38	
Malt d'Orge		70	
Maïs	30		0.2
Germe de Maïs		8	
Farine de Maïs		75	
Son de Maïs		16	
Huile de Maïs		36	
Tourteaux de Maïs		60	
Gluten de Maïs		15	
Fécule de Maïs		80	
Seigle	238		
Farine de Seigle		76	1.5
Son de Seigle		20	
Avoine	239		1
Avoine Mondée		45	
Son d'Avoine		25	
Sorgho	30		0.4
Triticale	230		
Céréales Nda	200		
RACINES ET TUBERCULES			
Pommes de Terre	1681		2.8
Farine de Pommes de Terr		20	

Tapioca de Pomm.de Terre	12	
Patates Douces		0.3
LÉGUMINEUSES SÈCHES		
Haricots Secs	119	4
Fèves Sèches	231	1.3
Pois Secs	73	2.2
Pois Chiches	97	2
Lentilles	92	2
Vescès	50	3.2
Lupins	89	2
Légumineuses Sèches Nda		2
Farine de Légumineuses	75	
Son de Légumineuses séch	20	
CULTURES SACCHARIFÈRES		
Sucre Betterave (Brut)	13	
Sucre Raffiné	92	
Mélasses	4.5	
Pulpe Betteraves Sèche	6	
FRUITS À COQUE		
Châtaignes		5.1
Pistaches		5.1
Amandes décortiquées	30	
Noix décortiquées	35	
Noisettes décortiquées	50	
Noix Elab (exc. Arachide	57	
CULTURES OLÉIFÈRES		
Graines de Soja	87	3.9
Huile de Soja	16	
Tourteaux de Soja	79	
Arachides Non décortiq	147	
Arachides décortiquées	70	
Huile d' Arachide	44	
Tourteaux d' Arachides	51	
Arachides prép	100	
Beurre D' Arachide	95	
Noix de Coco		2
Coprah		
Huile de Palmiste	42	
Tourteaux de Palmiste	51	
Olives		0
Huile d' Olive	19	
Huile de Ricin	40	
Graines de Tournesol	6.2	1
Huile de Tournesol	38	
Tourteaux de Tournesol	52	
Graines de Colza	10	1.3
Huile de Colza	40	
Tourteaux de Colza	53	
Résidus d' Olives	25	
Huile de Résidus d' Olive	5.9	
Huile de Carthame	35	
Tourteaux de Carthame	60	

Huile de Sésame		47
Tourteaux de Sésame		50
Graines de Moutarde	10	
Farine de Moutarde		75
Huile de Coton		17
Tourteaux de Coton		78
Graines de Lin	80	
Huile de Lin		32
Tourteaux de Lin		56
LÉGUMES ET MELONS		
Choux		10
Artichauts		13
Asperges		12
Laitue		13
Epinards		10
Tomates		3.4
Jus de Tomate	74	
Pâte de Tomate	26	
Tomates Pelées	78	
Choux-Fleurs		6
Courges et Autres Cucurb		12
Concombres et Cornichons		12
Aubergines		13
Poivrons		13
Oignons+Echalotes Frais		5
Oignons Secs		10
Ail		10
Autres Légumes Alliacés		10
Haricots Verts à Ecosser		13
Petits Pois		13
Fèves Vertes		13
Carottes		13
Champignons		12
Champignons desséchés		5
Champignons Préparés	80	
Légumes Frais Nda		16
Légumes déshydratés	20	
Légumes Cons Au Vinaigre	120	
Légumes Conserv Autres	80	
Légumes Surgelés	88	
Légumes En Cons Tempor	88	
Légum. Préparés Surgelés	90	
Pastèques		15
Cantaloups et Autr Melon		15
FRUITS ET BAIES		
Bananes		0.7
Oranges		7.2
Jus d'Orange	55	
Jus d'Orange Concentré	17	
Tang.Mand.Clément.Satsma		2.8
Citrons et Limes		6.7
Jus de Citron Non Conc.	35	

Pamplemousses+Pomelos		5
Jus de Pamplemousse Conc	15	
Pommes		10
Boissons Ferm. Exc Vin	50	
Jus de Pomme Non Concen.	70	
Jus de Pomme Concentré	22	
Poires		1.6
Coings		10
Abricots		12
Cerises Aigres		5
Cerises		6.4
Pêches et Nectarines		2.5
Prunes		10
Prunes Sèches	27	5
Fruits à Noyau Frais Nda		5
Fraises		10
Framboises		10
Myrtilles		3
Raisins		0.2
Raisins Secs	36	5
Jus de Raisins	75	
Moût de Raisins	75	
Vin	74	0.5
Figues		5
Figues Sèches	44	5
Ananas		5
Dattes		5
Ananas Concentré	20	
Persimmons,Plaqueminiers		5
Kiwi, Fruit		5
Fruits Frais Nda		5
STIMULANTS ET BOISSONS		
Café Torréfié	80	
Succédanés Du Café	75	
Pâte de Cacao	80	
Coque+Décht Cacao	20	
Beurre Graisse de Cacao	47	
Poudre de Cacao	53	
Chocolat et Aut Prep	470	
AUTRES CULTURES		
Linters de Coton	2	
ANIMAUX D'ÉLEVAGE		
	Coefficient	Coefficient
	de natalité	d'abattages
	%	%
Bovins	113	43
Buffles		3.1
Ovins		59
Caprins		35
Porcins	2219	132

Poules	380		
Dindons	141		
Lapins	206		
PRODUITS DE L'ÉLEVAGE			
VIANDE			
	Poids-vif moyen KG ou GR/AN	Poids moyen de la carcasse KG ou GR/AN	Poids de carcasse en % du poids-vif %
Bovins	441	247	55
Buffles	359	178	49
Ovins	16	9.2	56
Caprins	14	8.3	55
Porcins	141	111	79
Poules	2118	1590	75
Dindons	11200	8385	74
Chevaux	412	218	52
Lapins	2000	1500	75
ABATS COMESTIBLES			
	Rendement par animal KG	Contenu d'abats dans le poids-vif %	
Abats Comestibles,Bovins	25	5.7	
Abats Comestibles,Buffle	25	7	
Abats Comestibles Ovins	0.6	3.6	
Abats Comestib de Chèvre	0.6	4.2	
Abats Comestibl. de Porc	7.1	5.1	
Abats de Cheval	14	3.4	
GRAISSES D'ABATTAGE			
	Rendement par animal KG	Contenu de graisses dans le poids-vif %	
Graisse de Bovins	5.7	1.3	
Graisse de Buffle	8.4	2.3	
Graisse d'Ovins	0.4	2.5	
Graisse de Caprins	0.3	2	
Graisse de Porc	4.6	3.2	
CUIRS ET PEAUX			
	Poids moyen par unité fraîche KG ou GR	Contenu de peaux dans le poids-vif %	
Peaux Fraîches de Bovins	31	7.1	
Peaux Fraîches de Buffle	30	8.3	
Peaux Fraîches d'Ovins	2.1	12	
Peaux Fraîches Caprins	1.9	13	
Peaux Fraîches de Cheval	26	6.5	

Peaux de Lapin	400	20	
LAIT			
	Rendement par femelle laitière	Coefficients d'extraction	Déchets des disponibilités
	KG	%	%
Lait de Vache, Ent, Frai	4794		
Crème Fraîche		11	
Beurre de Lait de Vache		4.4	
Lait Entier,Evaporé		36	
Lait de Vache,Entier,Sec		27	
Fromage (Lait Ent.Vache)		10	
Lait de Bufflonne	1123		
Fromage (Lait de Buffl.)		11	
Lait de Brebis	122		
Fromage de Brebis		17	
Lait de Chèvre	159		
Fromage de Chèvre		10	
OEUFS			
	Rendement par pondeuse	Oeufs à couvrir % de la production	Poids moyen d'un oeuf
	KG	%	GR
Oeufs de Poule	12	6.3	56
LAINES			
	Rendement par mouton tondu	Rendement en laine dessuintée	
	KG	%	
Laine en Suint	1.2	48	
MIEL			
	Rendement en miel par ruche		
	KG		
Miel	10		

MALTA**CROPS AND DERIVED PRODUCTS**

	Seeding rates	Extraction rates	Waste of supply
	KG/HA	%	%
CEREALS			
Wheat	150		7.6
Flour of Wheat		71	1
Bran of Wheat		21	
Germ of Wheat		2	
Milled Paddy Rice			1
Barley	80		3
Maize			2
Flour of Maize		75	
Bran of Maize		20	
ROOTS AND TUBERS			
Potatoes	1300		5
PULSES			
Beans, Dry	60		
Chick-Peas			1
Vetches	40		2
SUGAR CROPS			
Sugar Refined		92	
OIL-BEARING CROPS			
Groundnuts Shelled		70	
Coconuts			30
Oil of Olive		18	
Olive Residues		25	
VEGETABLES AND MELONS			
Cabbages			10
Tomatoes			10
Tomato Paste		40	
Peeled Tomatoes		90	
Cauliflower			10
Onions, Dry			10
Garlic			10
Broad Beans, Green			10
Vegetables Fresh Nes			10
Veg. in Temp Preservativ		100	
Cantaloupes+Oth Melons			5
FRUITS AND BERRIES			
Bananas			5
Oranges			5
Oranjucice Single-Strengt		55	
Tang.Mand.Clement.Satsma			5
Lemons and Limes			2.9

Grapefruit and Pomelo	5
Grapefruitjuice Sing-Str	50
Citrus Fruit Nes	5
Apples	5
Applejuice Single Streng	40
Pears	3
Peaches and Nectarines	3
Stone Fruit Nes, Fresh	5
Berries Nes	5
Grapes	5
Grape Juice	75
Must of Grapes	75
Wine	70
Figs	5
Dates	5
Kiwi Fruit	5
Fruit Fresh Nes	5

STIMULANTS AND BEVERAGES

Coffee Roasted	80
----------------	----

LIVESTOCK NUMBERS

	Birth rate	Take-off rate
	%	%
Cattle	31	
Sheep	14	
Goats	11	
Pigs	113	
Chickens	450	
Turkeys	109	
Rabbits	490	

LIVESTOCK PRODUCTS

MEAT			
	Average	Average	Carcass weight as
	live weight	carcass weight	% of live weight
	KG or GR/AN	KG or GR/AN	%
Cattle	438	250	57
Sheep	32	16	50
Goats	26	14	56
Pigs	95	76	79
Chickens	1664	1248	75
Turkeys	5586	4200	75
Horses	168	96	57
Rabbits	2100	1500	71

EDIBLE OFFALS		
	Yield per	Offals content
	animal	of live weight
	KG	%

Offals of Cattle, Edible	25	5.7	
Offals of Sheep, Edible	2.1	6.6	
Offals of Goats, Edible	2.1	7.9	
Offals of Pigs, Edible	7	7.3	
SLAUGHTER FATS			
	Yield per animal	Fats content of live weight	
	KG	%	
Fat of Cattle	9	2.1	
Fat of Sheep	1	3.1	
Fat of Goats	1	3.7	
Fat of Pigs	3	3.1	
HIDES AND SKINS			
	Average fresh weight per piece	Hides content of live weight	
	KG or GR	%	
Cattle Hides, Fresh	45	10	
Sheepskins, Fresh	4.4	13	
Goatskins, Fresh	4.3	16	
Horse Hides, Fresh	20	11	
Rabbit Skins	300	14	
MILK			
	Yield per milking animal	Extraction rates	Waste of supply
	KG	%	%
Cow Milk, Whole, Fresh	4086		6.4
Sheep Milk	111		
Cheese of Sheep Milk		18	
Goat Milk	365		
Cheese of Goat Milk		12	
EGGS			
	Yield per layer	Hatching eggs as % of production	Average weight of an egg
	KG	%	GR
Hen Eggs	12	3.5	57
WOOL			
	Yield per sheep shorn	Clean yield of greasy wool	
	KG	%	
Wool, Greasy	2	51	

NETHERLANDS**CROPS AND DERIVED PRODUCTS**

	Seeding rates	Extraction rates	Waste of supply
	KG/HA	%	%
CEREALS			
Wheat	173		0.4
Flour of Wheat		80	
Bran of Wheat		16	
Germ of Wheat		2	
Wheat Starch		85	
Wheat Gluten		10	
Milled/Husked Rice		85	
Rice, Starch		87	
Bran of Rice		15	
Rice Flour		80	
Barley	111		0.8
Pot Barley		54	
Barley, Pearled		50	
Bran of Barley		23	
Barley Flour and Grits		45	
Malt of Barley		80	
Maize	25		0.5
Germ of Maize		8.2	
Flour of Maize		64	
Bran of Maize		20	
Oil of Maize		50	
Cake of Maize		40	
Maize Gluten		15	
Starch of Maize		80	
Rye	151		
Flour of Rye		71	
Bran of Rye		13	
Oats	180		
Oats, Rolled		67	
Bran of Oats		15	
Flour of Sorghum		85	
Bran of Sorghum		10	
Canary Seed			1.1
ROOTS AND TUBERS			
Potatoes	2194		1.7
Flour of Potatoes		16	
Potatoes, frozen		50	
Potato Starch		20	
Potato Tapioca		75	
PULSES			

Peas, Dry	150	
Flour of Pulses	75	
Bran of Pulses	18	
SUGAR CROPS		
Beet Sugar	16	
Sugar Refined	92	
Molasses	4.4	
Beet Pulp, Dry	7	
NUTS		
Brazil Nuts		2
Almonds		2
Walnuts Shelled	40	
Hazelnuts Shelled	50	
Preprd Nuts(Excl.Grnuts)	100	
OIL-BEARING CROPS		
Oil of Soya Beans	18	
Cake of Soya Beans	78	
Groundnuts Shelled	70	
Oil of Groundnuts	42	
Cake of Groundnuts	55	
Prepared Groundnuts	90	
Peanut Butter	90	
Oil of Coconuts	64	
Cake of Coconuts	34	
Oil of Palm Kernels	47	
Cake of Palm Kernels	51	
Sunflower Seed		0.2
Oil of Sunflower Seed	43	
Cake of Sunflower Seed	53	
Oil of Rapeseed	40	
Cake of Rapeseed	59	
Oil of Sesame Seed	47	
Cake of Sesame Seed	51	
Oil of Linseed	35	
Cake of Linseed	61	18
VEGETABLES AND MELONS		
Cabbages		5
Asparagus		3
Lettuce		5
Tomatoes		5
Tomatojuice Single-Stren	74	
Cauliflower		5.1
Cucumbers and Gherkins		3
Eggplants		5
Chillies+Peppers, Green		5
Onions, Dry		3.1
Garlic		3
Leeks and Oth.Alliac.Veg		3
Beans, Green		3
Peas, Green		3
Broad Beans, Green		5
Carrots		3

Mushrooms		5
Canned Mushrooms	120	
Vegetables Fresh Nes		2
Vegetables Dehydrated	20	
Vegetables Pr by Vinegar	110	
Vegetables Prepared Nes	88	
Vegetables Frozen	80	
Veg. in Temp Preservativ	88	
Veg.Prepr or Pres.Frozen	90	
Watermelons		2
Cantaloupes+Oth Melons		5
FRUITS AND BERRIES		
Bananas		1
Oranges		1
Oranjuice Single-Strengt	40	
Tang.Mand.Clement.Satsma		1
Lemons and Limes		1
Lemonjuice Single-Streng	40	
Grapefruit and Pomelo		1
Apples		0.9
Ferm. Beverages Exc Wine	60	
Applejuice Single Streng	55	
Applejuice Concentrated	30	
Pears		3
Apricots		10
Cherries		10
Peaches and Nectarines		10
Plums		5
Plums, Dried (Prunes)		5
Strawberries		2
Raspberries		10
Gooseberries		10
Currants		2
Berries Nes		10
Grapes		10
Raisins		5
Figs		5
Mangoes		2
Avocados		2
Pineapples		5.1
Pineapples, Canned	55	
Pineapplejuice Sing-Stre	25	
Dates		5
Pineapplejuice Concentr.	20	
Kiwi Fruit		3
Papayas		3
Fruit Fresh Nes		10
STIMULANTS AND BEVERAGES		
Coffee Roasted	84	
Coffee Subst Cont Coffee	30	
Coffee Extracts	33	
Cocoa Paste	80	

Cocoa Husks+Shell	20
Cocoa Butter	47
Cocoa Powder and Cake	53
Chocolate Products Nes	1000

LIVESTOCK NUMBERS

	Birth rate	Take-off rate
	%	%
Cattle	90	42
Sheep		61
Goats		58
Pigs	1990	166
Chickens		535
Turkeys		490

LIVESTOCK PRODUCTS**MEAT**

	Average live weight KG or GR/AN	Average carcass weight KG or GR/AN	Carcass weight as % of live weight %
Cattle	447	244	54
Sheep	50	24	49
Goats	26	13	48
Pigs	113	86	75
Chickens	1600	1250	78
Ducks		2000	
Turkeys	7100	5000	70
Horses	569	239	42

EDIBLE OFFALS

	Yield per animal KG	Offals content of live weight %
Offals of Cattle, Edible	18	4.2
Offals of Sheep, Edible	2.1	4.2
Offals of Goats, Edible	2	7.5
Offals of Pigs, Edible	4.4	3.8
Offals of Horse	16	2.9

SLAUGHTER FATS

	Yield per animal KG	Fats content of live weight %
Fat of Cattle	11	2.5
Fat of Sheep	1.6	3.2
Fat of Goats	1	3.8
Fat of Pigs	5.1	4.5

HIDES AND SKINS

	Average fresh	Hides content
	weight per piece	of live weight
	KG or GR	%
Cattle Hides, Fresh	21	4.7
Sheepskins, Fresh	2.2	4.4
Goatskins, Fresh	2.5	9.3
Horse Hides, Fresh	28	4.9

MILK

	Yield per	Extraction rates	Waste of supply
	milking animal		
	KG	%	%
Cow Milk, Whole, Fresh	6517		
Cream, Fresh		9.1	
Butter of Cow Milk		5	
Whole Milk, Evaporated		45	
Dry Whole Cow Milk		12	
Cheese (Whole Cow Milk)		10	

EGGS

	Yield per	Hatching eggs as	Average weight
	layer	% of production	of an egg
	KG	%	GR
Hen Eggs	19	8	59

WOOL

	Yield per	Clean yield of
	sheep shorn	greasy wool
	KG	%
Wool, Greasy	2	30

NORWAY**CROPS AND DERIVED PRODUCTS**

	Seeding rates	Extraction rates	Waste of supply
	KG/HA	%	%
CEREALS			
Wheat	201		
Flour of Wheat		80	
Bran of Wheat		18	
Germ of Wheat		1	
Barley	227		
Pot Barley		50	
Bran of Barley		20	
Malt of Barley		80	
Rye	180		
Flour of Rye		80	
Bran of Rye		18	
Oats	257		
Oats, Rolled		50	
Bran of Oats		20	
ROOTS AND TUBERS			
Potatoes	2740		6.3
Flour of Potatoes		21	
PULSES			
Beans, Dry			2
Broad Beans, Dry			2
Peas, Dry			2
Chick-Peas			2
Lentils			2
Pulses Nes			2
SUGAR CROPS			
Sugar Refined		92	
NUTS			
Brazil Nuts			1
Chestnuts			1
Walnuts			1
Preprd Nuts(Excl.Grnuts)		80	
OIL-BEARING CROPS			
Oil of Soya Beans		18	
Cake of Soya Beans		80	
Groundnuts in Shell			1
Oil of Groundnuts		45	
Cake of Groundnuts		50	
Coconuts			1
Oil of Coconuts		63	
Cake of Coconuts		35	

Oil of Sunflower Seed	35
Cake of Sunflower Seed	61
Rapeseed	4.8
Oil of Rapeseed	35
Cake of Rapeseed	57
Flour of Mustard	75
Oil of Linseed	36
Cake of Linseed	58
VEGETABLES AND MELONS	
Cabbages	10
Artichokes	10
Asparagus	10
Lettuce	10
Tomatoes	10
Cauliflower	10
Cucumbers and Gherkins	10
Eggplants	10
Chillies+Peppers, Green	10
Onions+Shallots, Green	10
Onions, Dry	10
Garlic	14
Leeks and Oth.Alliac.Veg	10
Beans, Green	10
Peas, Green	10
Carrots	10
Mushrooms	15
Vegetables Fresh Nes	10
Watermelons	5
Cantaloupes+Oth Melons	5
FRUITS AND BERRIES	
Bananas	5
Oranges	4
Tang.Mand.Clement.Satsma	4
Lemons and Limes	4
Grapefruit and Pomelo	4
Citrus Fruit Nes	4
Apples	5
Pears	5
Apricots	5
Cherries	5
Peaches and Nectarines	5
Plums	5
Plums, Dried (Prunes)	1
Strawberries	10
Raspberries	21
Gooseberries	10
Currants	10
Grapes	5
Raisins	1
Mangoes	5
Avocados	5
Pineapples	5

Kiwi Fruit			5
Fruit Fresh Nes			10
STIMULANTS AND BEVERAGES			
Coffee Roasted		80	
Cocoa Paste		80	
Cocoa Husks+Shell		20	
Cocoa Butter		47	
Cocoa Powder and Cake		53	
Chocolate Products Nes		470	
LIVESTOCK NUMBERS			
	Birth rate	Take-off rate	
	%	%	
Cattle		35	
Sheep	147	53	
Goats		43	
Pigs		160	
Chickens		200	
LIVESTOCK PRODUCTS			
MEAT			
	Average	Average	Carcass weight as
	live weight	carcass weight	% of live weight
	KG or GR/AN	KG or GR/AN	%
Cattle	469	244	52
Sheep	44	19	45
Goats	26	11	45
Pigs	102	77	75
Chickens	1386	1047	75
Horses	489	254	51
EDIBLE OFFALS			
	Yield per	Offals content	
	animal	of live weight	
	KG	%	
Offals of Cattle, Edible	14	3.1	
Offals of Sheep, Edible	1.1	2.5	
Offals of Goats, Edible	1.1	4.2	
Offals of Pigs, Edible	3.2	3.1	
SLAUGHTER FATS			
	Yield per	Fats content	
	animal	of live weight	
	KG	%	
Fat of Cattle	7.1	1.5	
Fat of Sheep	0.7	1.6	
Fat of Goats	0.5	1.9	
Fat of Pigs	3	2.9	

HIDES AND SKINS

	Average fresh weight per piece KG or GR	Hides content of live weight %
Cattle Hides, Fresh	15	3.2
Sheepskins, Fresh	6	13
Goatskins, Fresh	2.5	9.5
Horse Hides, Fresh	40	8.2

MILK

	Yield per milking animal KG	Extraction rates %	Waste of supply %
Cow Milk, Whole, Fresh	6300		8.4
Cream, Fresh		11	
Butter of Cow Milk		4.5	
Whole Milk, Condensed		35	
Whole Milk, Evaporated		43	
Dry Whole Cow Milk		12	
Cheese (Whole Cow Milk)		12	
Goat Milk	429		
Cheese of Goat Milk		5	

EGGS

	Yield per layer KG	Hatching eggs as % of production %	Average weight of an egg GR
Hen Eggs	13	3.9	60

WOOL

	Yield per sheep shorn KG	Clean yield of greasy wool %
Wool, Greasy	2.2	63

POLAND**CROPS AND DERIVED PRODUCTS**

	Seeding rates	Extraction rates	Waste of supply
	KG/HA	%	%
CEREALS			
Wheat	255		4.6
Flour of Wheat		79	1
Bran of Wheat		16	
Germ of Wheat		0.3	
Rice Gluten		5	
Rice, Starch		85	
Barley	221		4.5
Pot Barley		53	2
Barley, Pearled		50	
Bran of Barley		27	
Barley Flour and Grits		40	
Malt of Barley		84	
Maize	66		2.4
Flour of Maize		90	
Bran of Maize		8	
Maize Gluten		13	
Starch of Maize		85	
Rye	202		4
Flour of Rye		81	1
Bran of Rye		10	
Oats	313		6.2
Oats, Rolled		52	2
Bran of Oats		18	
Millet			3
Sorghum			3
Buckwheat	63		3.6
Flour of Buckwheat		85	1
Bran of Buckwheat		5	
Triticale	221		4.1
Flour of Triticale		72	
Bran of Triticale		25	
Mixed Grain	160		3
ROOTS AND TUBERS			
Potatoes	2339		14
Flour of Potatoes		22	
Potatoes, frozen		80	
Potato Starch		13	
Potato Offals		15	
PULSES			
Beans, Dry	140		3.2

Peas, Dry	180	3.1
Vetches	40	3
Lupins	140	3
Pulses Nes	40	3
Flour of Pulses	70	
Bran of Pulses	28	
SUGAR CROPS		
Beet Sugar	13	
Sugar Refined	92	
Molasses	4.5	
Beet Pulp,Dry	5.5	
NUTS		
Walnuts Shelled	70	
OIL-BEARING CROPS		
Soybeans		2
Oil of Soya Beans	17	
Cake of Soya Beans	79	
Groundnuts Shelled	70	2
Oil of Groundnuts	46	
Cake of Groundnuts	53	
Coconuts		14
Oil of Coconuts	63	
Cake of Coconuts	35	
Oil of Palm Kernels	48	
Cake of Palm Kernels	50	
Oil of Castor Beans	45	
Sunflower Seed		2
Oil of Sunflower Seed	40	
Cake of Sunflower Seed	58	
Rapeseed	100	
Oil of Rapeseed	39	
Cake of Rapeseed	56	
Sesame Seed		2
Oil of Sesame Seed	47	
Cake of Sesame Seed	50	
Oil of Cotton Seed	17	
Cake of Cotton Seed	53	
Linseed	40	1
Oil of Linseed	34	
Cake of Linseed	62	
VEGETABLES AND MELONS		
Cabbages		16
Lettuce		10
Tomatoes		9.9
Tomatojuice Single-Stren	75	
Cauliflower		9.9
Cucumbers and Gherkins		15
Chillies+Peppers, Green		10
Onions, Dry		9.8
Carrots		7.1
Mushrooms		2
Dried Mushrooms	20	

Canned Mushrooms	90	
Vegetables Fresh Nes		10
Vegetables Dehydrated	20	
Vegetables Pr by Vinegar	134	
Vegetables Prepared Nes	70	
Vegetables Frozen	88	
Veg. in Temp Preservativ	88	
Veg.Prepared or Pres.Frozen	100	
Watermelons		10
FRUITS AND BERRIES		
Bananas		10
Plantains		10
Oranges		10
Oranjuice Concentrated	17	
Tang.Mand.Clement.Satsma		10
Lemons and Limes		5
Grapefruit and Pomelo		10
Grapefruitjuice Concentr	13	
Citrus Fruit Nes		10
Apples		9.7
Ferm. Beverages Exc Wine	84	
Applejuice Concentrated	30	
Pears		5
Apricots		10
Sour Cherries		8.8
Cherries		9.8
Peaches and Nectarines		10
Plums		9.1
Stone Fruit Nes, Fresh		10
Strawberries		7
Raspberries		10
Gooseberries		10
Currants		10
Blueberries		10
Cranberries		10
Grapes		10
Fruit Fresh Nes		5.3
STIMULANTS AND BEVERAGES		
Coffee Roasted	80	
Coffee Subst Cont Coffee	69	
Coffee Extracts	33	
Cocoa Paste	80	
Cocoa Husks+Shell	20	
Cocoa Butter	47	
Cocoa Powder and Cake	53	
Chocolate Products Nes	470	
LIVESTOCK NUMBERS		
	Birth rate	Take-off rate
	%	%

Cattle	96	45
Sheep	122	86
Pigs	1366	114
Chickens		472
Turkeys		393
Rabbits		283

LIVESTOCK PRODUCTS**MEAT**

	Average live weight KG or GR/AN	Average carcass weight KG or GR/AN	Carcass weight as % of live weight %
Cattle	256	133	52
Sheep	36	16	45
Pigs	112	86	77
Chickens	1700	1300	69
Ducks		2152	
Geese		4573	
Turkeys	6670	5000	69
Horses	507	280	55
Rabbits	2100	1211	57

EDIBLE OFFALS

	Yield per animal KG	Offals content of live weight %
Offals of Cattle, Edible	20	7.6
Offals of Sheep, Edible	1.9	5.4
Offals of Pigs, Edible	3	2.7
Offals of Horse	13	2.6

SLAUGHTER FATS

	Yield per animal KG	Fats content of live weight %
Fat of Cattle	10	4
Fat of Sheep	1.7	4.6
Fat of Pigs	15	13

HIDES AND SKINS

	Average fresh weight per piece KG or GR	Hides content of live weight %
Cattle Hides, Fresh	14	5.8
Sheepskins, Fresh	6.2	11
Horse Hides, Fresh	15	3.1
Rabbit Skins	400	19

MILK			
	Yield per	Extraction rates	Waste of supply
	milking animal		
	KG	%	%
Cow Milk, Whole, Fresh	3207		2
Cream, Fresh		26	
Butter of Cow Milk		4.7	
Whole Milk, Condensed		38	
Whole Milk, Evaporated		38	
Dry Whole Cow Milk		11	
Cheese (Whole Cow Milk)		10	
Sheep Milk	34		
Cheese of Sheep Milk		11	
EGGS			
	Yield per	Hatching eggs as	Average weight
	layer	% of production	of an egg
	KG	%	GR
Hen Eggs	8.9	5.9	55
WOOL			
	Yield per	Clean yield of	
	sheep shorn	greasy wool	
	KG	%	
Wool, Greasy	3.4	60	
HONEY			
	Honey yield		
	per beehive		
	KG		
Honey	6.9		

PORTUGAL**CROPS AND DERIVED PRODUCTS**

	Seeding rates	Extraction rates	Waste of supply
	KG/HA	%	%
CEREALS			
Wheat	148		0.1
Flour of Wheat		80	
Bran of Wheat		17	
Germ of Wheat		2	
Rice, Paddy	178		0.2
Milled/Husked Rice		85	
Milled Paddy Rice		70	
Bran of Rice		8	
Rice Flour		80	
Barley	129		2
Pot Barley		66	
Barley, Pearled		55	
Bran of Barley		23	
Barley Flour and Grits		45	
Malt of Barley		78	
Maize	33		0.9
Germ of Maize		6	
Flour of Maize		91	
Bran of Maize		2	
Oil of Maize		38	
Cake of Maize		59	
Maize Gluten		15	
Starch of Maize		85	
Rye	152		0.5
Flour of Rye		76	
Bran of Rye		21	
Oats	115		5.3
Oats, Rolled		55	
Bran of Oats		20	
Millet			2
Triticale	267		2
ROOTS AND TUBERS			
Potatoes	1521		1.9
Sweet Potatoes			10
Yams	239		5
PULSES			
Beans, Dry	24		5
Broad Beans, Dry	50		5
Peas, Dry			5
Chick-Peas	50		5

Lentils		5
Lupins	40	
SUGAR CROPS		
Cane Sugar		7.5
Beet Sugar		10
Sugar Refined		92
Molasses		5
Beet Pulp, Dry		5
Bagasse		25
NUTS		
Chestnuts		5
Pistachios		1
Almonds Shelled		30
Walnuts Shelled		40
Hazelnuts Shelled		40
OIL-BEARING CROPS		
Soybeans		0.4
Oil of Soya Beans		17
Cake of Soya Beans		79
Groundnuts Shelled		73
Oil of Groundnuts		45
Cake of Groundnuts		53
Oil of Coconuts		61
Cake of Coconuts		30
Oil of Palm Kernels		40
Cake of Palm Kernels		58
Oil of Olive		14
Olives, Preserved		100
Castor Beans		5
Oil of Castor Beans		47
Sunflower Seed	12	0.2
Oil of Sunflower Seed		39
Cake of Sunflower Seed		55
Oil of Rapeseed		35
Cake of Rapeseed		55
Olive Residues		25
Oil of Olive Residues		7.9
Oil of Safflower		32
Cake of Safflower		65
Sesame Seed		5.1
Oil of Sesame Seed		49
Cake of Sesame Seed		50
Cottonseed		5
Oil of Cotton Seed		17
Cake of Cotton Seed		81
Oil of Linseed		34
Cake of Linseed		63
VEGETABLES AND MELONS		
Cabbages		10
Artichokes		5
Lettuce		10
Spinach		5

Tomatoes		10
Tomatojuice Single-Stren	80	
Tomato Paste	18	
Peeled Tomatoes	90	
Cauliflower		10
Pumpkins, Squash, Gourds		5
Cucumbers and Gherkins		5
Eggplants		5
Chillies+Peppers, Green		5
Onions+Shallots, Green		5
Onions, Dry		5
Garlic		10
Leeks and Oth.Alliac.Veg		5
Beans, Green		10
Peas, Green		5
Broad Beans, Green		10
Carrots		10
Dried Mushrooms	20	
Vegetables Fresh Nes		10
Vegetables Dehydrated	15	
Vegetables Pr by Vinegar	130	
Vegetables Prepared Nes	88	
Vegetables Frozen	80	
Veg. in Temp Preservativ	88	
Watermelons		10
Cantaloupes+Oth Melons		10
FRUITS AND BERRIES		
Bananas		10
Oranges		10
Oranjuice Single-Strengt	60	
Oranjuice Concentrated	8	
Tang.Mand.Clement.Satsma		5
Lemons and Limes		10
Lemonjuice Single-Streng	38	
Grapefruit and Pomelo		10
Grapefruitjuice Sing-Str	50	
Apples		10
Ferm. Beverages Exc Wine	60	
Applejuice Single Streng	70	
Applejuice Concentrated	22	
Pears		10
Quinces		10
Apricots		10
Sour Cherries		10
Cherries		10
Peaches and Nectarines		10
Plums		10
Stone Fruit Nes, Fresh		10
Strawberries		10
Must of Grapes	70	
Wine	73	1.9
Figs		10

Figs, Dried	20		
Pineapples		3	
Pineapples, Canned	55		
Pineapplejuice Sing-Stre	25		
Pineapplejuice Concentr.	20		
Kiwi Fruit		3	
Fruit Fresh Nes		5	
STIMULANTS AND BEVERAGES			
Coffee Roasted	80		
Coffee Subst Cont Coffee	75		
Coffee Extracts	33		
Cocoa Paste	80		
Cocoa Husks+Shell	20		
Cocoa Butter	47		
Cocoa Powder and Cake	53		
OTHER CROPS			
Cotton Linter	1		
LIVESTOCK NUMBERS			
	Birth rate	Take-off rate	
	%	%	
Cattle		31	
Sheep		40	
Goats		49	
Pigs		157	
Chickens		546	
Turkeys		133	
LIVESTOCK PRODUCTS			
MEAT			
	Average live weight KG or GR/AN	Average carcass weight KG or GR/AN	Carcass weight as % of live weight %
Cattle	442	246	55
Sheep	20	10	50
Goats	15	7.6	50
Pigs	95	73	76
Chickens	1473	1107	75
Turkeys	5300	4000	75
Horses	329	164	49
EDIBLE OFFALS			
	Yield per animal KG	Offals content of live weight %	
Offals of Cattle, Edible	25	5.6	
Offals of Sheep, Edible	1.5	7.3	
Offals of Goats, Edible	0.9	6	
Offals of Pigs, Edible	8	8.4	

Offals of Horse	20	6.1	
SLAUGHTER FATS			
	Yield per animal	Fats content of live weight	
	KG	%	
Fat of Cattle	10	2.3	
Fat of Sheep	1	4.9	
Fat of Goats	0.5	3.3	
Fat of Pigs	8.1	8.5	
HIDES AND SKINS			
	Average fresh weight per piece	Hides content of live weight	
	KG or GR	%	
Cattle Hides, Fresh	26	5.9	
Sheepskins, Fresh	2	10	
Goatskins, Fresh	2.6	17	
Horse Hides, Fresh	22	6.7	
MILK			
	Yield per milking animal	Extraction rates	Waste of supply
	KG	%	%
Cow Milk, Whole, Fresh	4297		
Cream, Fresh		10	
Butter of Cow Milk		4	
Whole Milk, Condensed		35	
Whole Milk, Evaporated		35	
Dry Whole Cow Milk		12	
Cheese (Whole Cow Milk)		8	
Cheese of Sheep Milk		17	
Cheese of Goat Milk		12	
EGGS			
	Yield per layer	Hatching eggs as % of production	Average weight of an egg
	KG	%	GR
Hen Eggs	18	11	55
WOOL			
	Yield per sheep shorn	Clean yield of greasy wool	
	KG	%	
Wool, Greasy	1.5	40	
HONEY			
	Honey yield per beehive		
	KG		
Honey	16		

ROUMANIE

CULTURES ET PRODUITS DÉRIVÉS

	Taux d'ensemencement KG/HA	Coefficients d'extraction %	Déchets des disponibilités %
CÉRÉALES			
Blé	270		2
Farine de Blé		78	2
Son de Blé		18	
Germe de Blé		0.3	
Amidon de Blé		80	
Gluten de Blé		5	
Riz, Paddy	300		5
Riz usiné		45	2
Son de Riz		8	
Orge	225		13
Malt d'Orge		70	
Maïs	25		1
Germe de Maïs		5	
Farine de Maïs		60	2.2
Son de Maïs		25	
Gluten de Maïs		5	
Fécule de Maïs		62	
Seigle	250		2
Farine de Seigle		70	1
Son de Seigle		25	
Avoine	130		2
Sorgho	40		
RACINES ET TUBERCULES			
Pommes de Terre	3800		5
Pomme de Terre, Amidon		20	
LÉGUMINEUSES SÈCHES			
Haricots Secs	100		5
Pois Secs	223		2
Lentilles			5.1
Légumineuses Sèches Nda	50		5
CULTURES SACCHARIFÈRES			
Sucre Betterave (Brut)		12	
Sucre Centrifugé, Brut			2
Sucre Raffiné		92	
Mélasses		5.1	
Pulpe Betteraves Sèche		5.5	
FRUITS À COQUE			
Noix décortiquées		35	
CULTURES OLÉIFÈRES			
Graines de Soja	120		

Huile de Soja		17	
Tourteaux de Soja		79	
Arachides décortiquées			1
Graines de Ricin	15		1
Huile de Ricin		45	
Graines de Tournesol	5		2
Huile de Tournesol		41	
Tourteaux de Tournesol		47	
Graines de Colza	10		1.6
Huile de Colza		35	
Tourteaux de Colza		60	
Graines de Moutarde	15		2.1
Graines de Coton		64	
Huile de Coton		18	
Tourteaux de Coton		45	
Graines de Lin	80		1.1
Huile de Lin		34	
Tourteaux de Lin		61	
LÉGUMES ET MELONS			
Choux			0.3
Tomates			8
Pâte de Tomate		15	
Tomates Pelées		80	
Courges et Autres Cucurb			5
Concombres et Cornichons			13
Poivrons			7.2
Oignons Secs			0.4
Ail			5
Haricots Verts à Ecosser			5
Petits Pois			10
Champignons desséchés		20	
Champignons Préparés		65	
Légumes Frais Nda			15
Légumes Secs		15	
Légumes en Boîte		65	
Légumes déshydratés		15	
Légumes Cons Au Vinaigre		60	
Légumes Conserv Autres		65	
Légumes Surgelés		100	
Légumes En Cons Tempor		100	
Cantaloups et Autr Melon			1.4
FRUITS ET BAIES			
Bananes			20
Oranges			20
Citrons et Limes			20
Pamplemousses+Pomelos			20
Pommes			15
Jus de Pomme Non Concen.		70	
Poires			15
Coings			15
Abricots			10

Cerises			15
Pêches et Nectarines			15
Prunes			15
Prunes Sèches	20		
Fraises			5
Raisins			10
Vin	62		
Figues Sèches			2
Dattes			10
Fruits Frais Nda			20
STIMULANTS ET BOISSONS			
Café Torréfié	80		
Pâte de Cacao	80		
Coque+Décht Cacao	20		
Beurre Graisse de Cacao	47		
Poudre de Cacao	53		
AUTRES CULTURES			
Fibres de Coton	35		
Déchets de Coton	4		
Linters de Coton	2		
ANIMAUX D'ÉLEVAGE			
	Coefficient de natalité	Coefficient d'abattages	
	%	%	
Bovins	78	49	
Ovins	100	46	
Caprins	100	46	
Porcins	1643	75	
Poules		306	
Lapins		325	
PRODUITS DE L'ÉLEVAGE			
VIANDE			
	Poids-vif moyen	Poids moyen de la carcasse	Poids de carcasse en % du poids-vif
	KG ou GR/AN	KG ou GR/AN	%
Bovins	248	121	49
Ovins	20	8	43
Caprins	22	9	41
Porcins	105	75	71
Poules	2000	1500	75
Chevaux	350	175	50
Lapins	3000	1500	50
ABATS COMESTIBLES			
	Rendement	Contenu d'abats	
	par animal	dans le poids-vif	
	KG	%	

Abats Comestibles,Bovins	31	13
Abats Comestibles Ovins	2	10
Abats Comestib de Chèvre	2	9.1
Abats Comestibl. de Porc	4	3.8

GRAISSES D'ABATTAGE

	Rendement par animal	Contenu de graisses dans le poids-vif
	KG	%
Graisse de Bovins	6	2.4
Graisse d'Ovins	1.2	6
Graisse de Caprins	1	4.5
Graisse de Porc	20	19

CUIRS ET PEAUX

	Poids moyen par unité fraîche	Contenu de peaux dans le poids-vif
	KG ou GR	%
Peaux Fraîches de Bovins	25	10
Peaux Fraîches d'Ovins	3	15
Peaux Fraîches Caprins	2.5	11
Peaux Fraîches de Cheval	20	5.7
Peaux de Lapin	250	8.3

LAIT

	Rendement par femelle laitière	Coefficients d'extraction	Déchets des disponibilités
	KG	%	%
Lait de Vache, Ent, Frai	3078		2
Beurre de Lait de Vache		4.5	
Lait Entier, Condensé		38	
Fromage (Lait Ent.Vache)		16	
Lait de Brebis	44		
Fromage de Brebis		25	

OEUFS

	Rendement par pondeuse	Oeufs à couvrir % de la production	Poids moyen d'un oeuf
	KG	%	GR
Oeufs de Poule	6.7	6.8	50
Oeufs Exc Oeufs de Poule			69

LAINE

	Rendement par mouton tondue	Rendement en laine dessuintée
	KG	%
Laine en Suint	2.4	65

MIEL

	Rendement en
--	--------------

miel par ruche	
	<i>KG</i>
Miel	17

ESPAÑA

CULTIVOS Y PRODUCTOS DERIVADOS

	Densidad de siembra KG/HA	Coefficientes de extracción %	Desperdicios del suministro %
CEREALES			
Trigo	180		0.3
Harina de Trigo		74	2.4
Salvado de Trigo		23	
Fecula de Trigo		85	
Gluten de Trigo		10	
Arroz en Cáscara	190		
Arroz Descascarado		80	
Arroz Elaborado		62	
Salvado de Arroz		8	
Harina de Arroz		80	
Cebada	168		0.3
Cebada Mondada		70	
Cebada Perlada		55	
Salvado de Cebada		23	
Harina/Semola de Cebada		45	
Malta de Cebada		78	
Maíz	29		0.2
Germen de Maíz		6	
Harina de Maíz		75	
Salvado de Maíz		15	
Aceite de Maíz		42	
Tortas Oleag de Maíz		51	
Gluten de Maíz		8	
Fecula de Maíz		85	
Centeno	145		0.2
Harina de Centeno		70	1.8
Salvado de Centeno		28	
Avena	233		2.6
Avena Molida		59	
Salvado de Avena		15	
Mijo	25		
Sorgo	25		
Triticale	211		
Alpiste	150		
Cereales Mezclados	150		
RAÍCES Y TUBÉRCULOS			
Patatas	1435		4.4
Patatas Congeladas		58	
Patatas, Almidón		8	
Residuos de Patatas		40	

Batatas (Camotes)		10
LEGUMBRES SECAS		
Frijoles Secos	110	5
Habas Secas	117	5
Guisantes Secos	105	5
Garbanzos	85	5.2
Lentejas	92	5
Vezas	91	5
Altramuces		5
Legumbres Secas Nep	110	
Harina de Legumbres		65
Salvado de Legumbres Sec		30
CULTIVOS AZUCAREROS		
Azúcar Caña (En Bruto)		8.3
Azúcar Remolacha (Bruto)		14
Azúcar Refinada		92
Melazas		4.7
Pulpa de Remolacha Seca		5.4
Bagazo		20
NUECES		
Castañas		5
Pistachos		5
Almendras Sin Cáscara		30
Nueces Sin Cáscara		40
Avellanas Sin Cáscara		49
Nueces Elab (exc maníes)		90
CULTIVOS OLEÍFEROS		
Soja	125	0
Aceite de Soja		17
Tortas de Soja		81
Maní Con Cáscara	160	
Maní Sin Cáscara		70
Aceite de Copra		63
Tortas de Copra		33
Aceite de Almendras Palm		47
Tortas de Almendras Palm		50
Aceite de Oliva		21
Aceitunas en Conserva		100
Aceite de Ricino		47
Semilla de Girasol	4.7	
Aceite de Girasol		41
Tortas de Girasol		53
Semillas de Colza	10	2
Aceite de Colza		40
Tortas de Colza		55
Orujo de Aceitunas		43
Aceite Orujo Aceitunas		8
Semilla de Cártamo	35	2
Aceite de Cártamo		36
Tortas de Cártamo		58
Semilla de Algodón	38	0.2
Aceite de Algodón		17

Tortas de Algodón	80	
Linaza	60	2
Aceite de Linaza	34	
Tortas de Linaza	63	
HORTALIZAS Y MELONES		
Coles		10
Alcachofas		10
Espárragos		10
Lechugas		14
Espinacas		10
Tomates		9.8
Jugo de Tomate	74	
Pasta de Tomates	30	
Tomates Pelados	85	
Coliflores		10
Calabazas,Todas Clases		10
Pepinos y Pepinillos		10
Berenjenas		10
Pimientos Frescos		10
Cebollas+Chalotes Fresc		10
Cebollas Secas		10
Ajos		10
Frijol Verde		10
Guisantes Verdes		10
Habas Verdes		10
Zanahorias		10
Setas y Hongos		5
Hongos Secos	20	
Hongos Enlatados	80	
Hortalizas Frescas Nep		10
Hortalizas Deshidratadas	15	
Hortalizas en Vinagre	130	
Hortalizas Conserv Otras	88	
Hortalizas Congeladas	80	
Sandías		10
Cantalupos y Melones		10
FRUTAS Y BAYAS		
Algarrobas		10
Bananos		13
Naranjas		7.3
Jugo de Naranjas	55	
Jugo de naranjas Concent	17	
Tang.Mand.Clement.Satsma		7.1
Limonos y Limas		7.4
Jugo Limon Noconcentrado	38	
Jugo de Limones Concentr	15	
Toronjas y Pomelos		2.2
Jugo de Toronja	50	
Jugo de Toronja Concentr	15	
Manzanas		10
Bebidas Ferm. Exc Vino	60	
Jugo Manzana No Concentr	70	

Jugo de Manzanas Concent	22	
Peras		10
Membrillos		10
Albaricoques		10
Albaricoques Secos	18	
Cerezas		10
Melocotones y Nectarinas		10
Ciruelas		10
Fresas		12
Uvas		0.4
Pasas	49	
Jugo de Uvas	60	
Mosto de Uvas	75	
Vino	71	1.3
Higos		13
Higos Secos	30	
Aguacates		12
Piñas		10
Dátiles		5
Kiwi (Fruto)		5
Fruta Tropic Fresca Nep		10
Frutas Frescas Nep		15
ESTIMULANTES Y BEBIDAS		
Café Verde		10
Café Tostado	80	
Sucedáneos del Café	70	
Extractos de Café	33	
Pasta de Cacao	80	
Cásc+Resid Cacao	20	
Manteca de Cacao	47	
Cacao en Polvo	53	
Chocolate y Otr Prep	470	
Té		1
OTROS CULTIVOS		
Fibra de Algodón	31	
Desperdicios de Algodón	1	
Borra de Algodón	7	
GANADERÍA		
	Coeficiente	Coeficiente
	de natalidad	de matanzas
	%	%
Ganado vacuno		32
Ovinos		83
Caprinos		69
Cerdos		145
Gallinas		395
Pavos		415
Conejos		500

PRODUCTOS PECUARIOS**CARNE**

	Peso medio en vivo KG o GR/AN	Peso medio de la canal KG o GR/AN	Peso de la canal % peso en vivo %
Ganado vacuno	475	250	52
Ovinos	22	11	49
Caprinos	19	7.9	39
Cerdos	97	78	79
Gallinas	2029	1522	75
Pavos	4800	4000	83
Caballos	371	187	50
Conejos	1842	1228	66

DESPOJOS COMESTIBLES

	Rendimiento por animal KG	Contenido de despojos en el peso vivo %
Despojos Comest Vacunos	35	7.4
Despojos Comestib Ovinos	2.5	11
Despojos Comestib Cabra	2	11
Despojos Comestibl Cerdo	5.7	5.9
Despojos de Caballo	32	8.6

GRASAS DE MATADERO

	Rendimiento por animal KG	Contenido de grasas en el peso vivo %
Grasas de Vacunos	32	6.7
Grasas de Ovinos	1.1	5
Grasas de Cabra	0.4	2.1
Grasas de Cerdo	2.4	2.5

CUEROS Y PIELES

	Peso medio por pieza fresca KG o GR	Contenido de pieles en el peso vivo %
Cueros Frescos Vacunos	20	4.4
Pieles Frescas de Oveja	1.1	5
Pieles Frescas de Cabra	0.5	2.4
Cueros Frescos d Caballo	29	7.8
Pieles de Conejo	400	21

LECHE

	Rendimiento por hembra lechera KG	Coefficientes de extracción %	Desperdicios del suministro %
Leche de Vaca,Ent,Fresca	4485		

Crema/Nata Fresca	12		
Mantequilla, Leche Vaca	3.5		
Leche Entera, Condensada	34		
Leche Entera,Evaporada	44		
Leche Vaca,Ent. Polvo	11		
Queso (Leche Ent. Vaca)	13		
Queso de Oveja	12		
Queso de Cabra	8		
HUEVOS			
	Rendimiento por	Huevos incubados	Peso medio
	ponedora	% de la producción	de un huevo
	KG	%	GR
Huevos de Gallina	15	8.2	57
Huevos Exc Huev Gallina	6.5		65
LANA			
	Rendimiento por	Rendimiento en	
	oveja esquilada	lana limpia	
	KG	%	
Lana Grasienda	1.3	59	
MIEL			
	Rendimiento en		
	miel por colmena		
	KG		
Miel	14		

SWEDEN**CROPS AND DERIVED PRODUCTS**

	Seeding rates	Extraction rates	Waste of supply
	KG/HA	%	%
CEREALS			
Wheat	209		5
Flour of Wheat		75	
Bran of Wheat		16	
Milled/Husked Rice		85	
Bran of Rice		10	
Barley	180		5
Pot Barley		74	
Barley, Pearled		55	
Bran of Barley		19	
Barley Flour and Grits		45	
Malt of Barley		77	
Flour of Maize		88	
Bran of Maize		10	
Rye	200		6.6
Flour of Rye		82	
Bran of Rye		16	
Oats	210		3.8
Oats, Rolled		64	
Bran of Oats		25	
Mixed Grain	200		
ROOTS AND TUBERS			
Potatoes	1800		20
Flour of Potatoes		20	
PULSES			
Beans, Dry	238		5
Peas, Dry	237		2
Vetches	223		
Flour of Pulses		75	
Bran of Pulses		17	
SUGAR CROPS			
Beet Sugar		15	
Sugar Refined		92	
Molasses		3.5	
Beet Pulp, Dry		5	
NUTS			
Brazil Nuts			1
Chestnuts			1
Almonds			1
Walnuts			1
OIL-BEARING CROPS			

Oil of Soya Beans	18	
Cake of Soya Beans	80	
Groundnuts in Shell		3
Coconuts		1
Oil of Coconuts	59	
Cake of Coconuts	26	
Oil of Sunflower Seed	32	
Cake of Sunflower Seed	65	
Oil of Rapeseed	41	
Cake of Rapeseed	55	
Oil of Mustard Seed	32	
Cake of Mustard	60	
Flour of Mustard	75	
Linseed	140	
Oil of Linseed	45	
Cake of Linseed	50	
VEGETABLES AND MELONS		
Cabbages		5
Artichokes		10
Asparagus		14
Lettuce		7.4
Spinach		7
Tomatoes		7
Cauliflower		5
Cucumbers and Gherkins		5
Eggplants		10
Chillies+Peppers, Green		10
Onions, Dry		3
Garlic		5
Leeks and Oth.Alliac.Veg		6
Beans, Green		7
Peas, Green		7
Carrots		3
Mushrooms		10
Vegetables Fresh Nes		10
Vegetables Frozen	90	
Veg. in Temp Preservativ	88	
Watermelons		4
Cantaloupes+Oth Melons		4
FRUITS AND BERRIES		
Bananas		4
Oranges		2.5
Tang.Mand.Clement.Satsma		2.5
Lemons and Limes		2.5
Grapefruit and Pomelo		2.5
Citrus Fruit Nes		2.5
Apples		8
Pears		8
Apricots		6
Cherries		6
Peaches and Nectarines		6
Plums		6

Plums, Dried (Prunes)	2
Strawberries	10
Currants	10
Blueberries	10
Berries Nes	10
Grapes	7.5
Raisins	1
Figs, Dried	2
Mangoes	4
Avocados	4
Pineapples	4
Dates	2
Kiwi Fruit	4
Fruit Fresh Nes	4

STIMULANTS AND BEVERAGES

Coffee Roasted	80
Cocoa Paste	80
Cocoa Husks+Shell	20
Cocoa Butter	47
Cocoa Powder and Cake	53
Chocolate Products Nes	470

LIVESTOCK NUMBERS

	Birth rate	Take-off rate
	%	%
Cattle		23
Sheep		42
Pigs		161
Chickens		450
Turkeys		324

LIVESTOCK PRODUCTS**MEAT**

	Average live weight KG or GR/AN	Average carcass weight KG or GR/AN	Carcass weight as % of live weight %
Cattle	510	275	54
Sheep	40	18	46
Pigs	107	82	77
Chickens	1650	1200	73
Turkeys	3971	3057	76
Horses	518	270	52

EDIBLE OFFALS

	Yield per animal KG	Offals content of live weight %
Offals of Cattle, Edible	15	2.9
Offals of Sheep, Edible	1.8	4.5

Offals of Pigs, Edible

3.4

3.2

SLAUGHTER FATSYield per
animalFats content
of live weight

KG

%

Fat of Cattle

8

1.6

Fat of Sheep

0.5

1.3

Fat of Pigs

4.2

3.9

HIDES AND SKINSAverage fresh
weight per pieceHides content
of live weight

KG or GR

%

Cattle Hides, Fresh

20

3.9

Sheepskins, Fresh

11

27

Horse Hides, Fresh

59

11

MILKYield per
milking animal

Extraction rates

Waste of supply

KG

%

%

Cow Milk, Whole, Fresh

6800

Cream, Fresh

13

Butter of Cow Milk

5.1

Dry Whole Cow Milk

11

Cheese (Whole Cow Milk)

10

EGGSYield per
layerHatching eggs as
% of productionAverage weight
of an egg

KG

%

GR

Hen Eggs

18

3.6

62

WOOLYield per
sheep shornClean yield of
greasy wool

KG

%

Wool, Greasy

1.4

76

HONEYHoney yield
per beehive

KG

Honey

10

SUISSE

CULTURES ET PRODUITS DÉRIVÉS

	Taux d'ensemencement KG/HA	Coefficients d'extraction %	Déchets des disponibilités %
CÉRÉALES			
Blé	208		3
Farine de Blé		76	0.9
Son de Blé		20	
Germe de Blé		2	
Amidon de Blé		85	
Gluten de Blé		10	
Farine de Riz		80	
Orge	167		3
Gruau d'Orge		50	
Son d'Orge		26	
Maïs	31		3
Germe de Maïs		2	
Farine de Maïs		55	
Son de Maïs		33	
Huile de Maïs		40	
Tourteaux de Maïs		55	
Gluten de Maïs		10	
Fécule de Maïs		85	
Seigle	254		3
Farine de Seigle		76	
Son de Seigle		20	
Avoine	255		3
Avoine Mondée		50	
Son d'Avoine		36	
Triticale	146		
Farine de Mélang Céréale		76	
Son de Mélanges céréales		20	
RACINES ET TUBERCULES			
Pommes de Terre	2580		10
Farine de Pommes de Terr		23	
Pommes Terre Congelées		80	
Déchets de Pomm.de Terre		15	
LÉGUMINEUSES SÈCHES			
Haricots Secs	130		3
Fèves Sèches	140		1
Pois Secs	250		1
Lentilles			1
Farine de Légumineuses		85	
Son de Légumineuses séch		15	
CULTURES SACCHARIFÈRES			

Sucre Betterave (Brut)	17	
Sucre Raffiné	90	
Mélasses	3.6	
Pulpe Betteraves Sèche	5.2	
FRUITS À COQUE		
Noix du Brésil		5.1
Anacardes		5
Châtaignes		5
Amandes		5
Noix		2
Pistaches		5
CULTURES OLÉIFÈRES		
Huile de Soja	17	
Tourteaux de Soja	78	
Sauce de Soja	350	
Arachides décortiquées	70	
Huile d'Arachide	43	
Tourteaux d'Arachides	52	
Noix de Coco		5
Huile de Coprah	58	
Tourteaux de Coprah	37	
Huile de Palmiste	42	
Tourteaux de Palmiste	53	
Huile de Tournesol	40	
Tourteaux de Tournesol	56	
Huile de Colza	42	
Tourteaux de Colza	53	
Graines de Lin		3
Huile de Lin	35	
Tourteaux de Lin	60	
LÉGUMES ET MELONS		
Choux		13
Artichauts		10
Asperges		9
Laitue		9
Epinards		17
Tomates		10
Choux-Fleurs		8
Courges et Autres Cucurb		5
Concombres et Cornichons		6
Aubergines		10
Poivrons		10
Oignons+Echalotes Frais		15
Oignons Secs		4.2
Ail		15
Autres Légumes Alliacés		10
Haricots Verts à Ecosser		11
Petits Pois		10
Fèves Vertes		10
Haricot Mange-Tout		5
Carottes		16
Champignons		10

Légumes Frais Nda		10
Jus de Légumes	50	
Pastèques		5
Cantaloups et Autr Melon		10
FRUITS ET BAIES		
Caroubes		10
Bananes		10
Oranges		4
Tang.Mand.Clément.Satsma		4
Citrons et Limes		4
Pamplemousses+Pomelos		4
Pommes		6
Boissons Ferm. Exc Vin	70	
Jus de Pomme Non Concen.	70	
Jus de Pomme Concentré	30	
Poires		6
Coings		6
Abricots		4
Cerises		8
Pêches et Nectarines		6
Prunes		4
Fraises		6
Framboises		6
Groseilles		6
Canneberges		5
Baies Nda		6
Raisins		1.8
Moût de Raisins	80	
Vin	78	
Figues		4
Mangues		4
Avocats		4
Ananas		4
Dattes		4
Kiwi, Fruit		4
Papayes		4
Fruits Tropic Frais Nda		2
Fruits Frais Nda		5
STIMULANTS ET BOISSONS		
Café Torréfié	80	
Succédanés Du Café	30	
Extraits de Café	33	
Pâte de Cacao	80	
Coque+Décht Cacao	20	
Beurre Graisse de Cacao	47	
Poudre de Cacao	53	
Chocolat et Aut Prep	694	
ANIMAUX D'ÉLEVAGE		
	Coefficient de natalité	Coefficient d'abattages

	%	%
Bovins		45
Ovins		62
Caprins		64
Porcins	2100	182
Poules		460
Lapins		259

PRODUITS DE L'ÉLEVAGE

VIANDE

	Poids-vif moyen KG ou GR/AN	Poids moyen de la carcasse KG ou GR/AN	Poids de carcasse en % du poids-vif %
Bovins	365	197	54
Ovins	43	19	44
Caprins	33	15	44
Porcins	107	84	78
Poules	1765	1200	68
Chevaux	535	294	55
Lapins	3300	2000	60

ABATS COMESTIBLES

	Rendement par animal KG	Contenu d'abats dans le poids-vif %
Abats Comestibles, Bovins	31	8.5
Abats Comestibles Ovins	1.9	4.4
Abats Comestib de Chèvre	2.2	6.7
Abats Comestibl. de Porc	3.2	3

GRAISSES D'ABATTAGE

	Rendement par animal KG	Contenu de graisses dans le poids-vif %
Graisse de Bovins	18	4.9
Graisse d'Ovins	0.9	2.1
Graisse de Caprins	0.5	1.5
Graisse de Porc	4.3	4

CUIRS ET PEAUX

	Poids moyen par unité fraîche KG ou GR	Contenu de peaux dans le poids-vif %
Peaux Fraîches de Bovins	25	6.8
Peaux Fraîches d'Ovins	3.3	7.7
Peaux Fraîches Caprins	1.4	4.2
Peaux Fraîches de Cheval	41	7.7

LAIT

	Rendement par femelle laitière	Coefficients d'extraction	Déchets des disponibilités
--	-----------------------------------	------------------------------	-------------------------------

	KG	%	%
Lait de Vache, Ent, Frai	5260		
Crème Fraîche		15	
Beurre de Lait de Vache		10	
Lait Entier,Evaporé		35	
Lait de Vache,Entier,Sec		16	
Fromage (Lait Ent.Vache)		8.8	
Lait de Chèvre	550		
OEUFS			
	Rendement par	Oeufs à couvrir %	Poids moyen
	pondeuse	de la production	d'un oeuf
	KG	%	GR
Oeufs de Poule	17	4.2	56
LAINE			
	Rendement par	Rendement en	
	mouton tondu	laine dessuintée	
	KG	%	
Laine en Suint	1.5	60	
MIEL			
	Rendement en		
	miel par ruche		
	KG		
Miel	12		

UNITED KINGDOM

CROPS AND DERIVED PRODUCTS

	Seeding rates KG/HA	Extraction rates %	Waste of supply %
CEREALS			
Wheat	180		0.5
Flour of Wheat		80	
Bran of Wheat		20	
Rice Gluten		10	
Rice, Starch		90	
Rice Flour		80	
Barley	170		0.5
Pot Barley		70	
Barley, Pearled		70	
Bran of Barley		23	
Barley Flour and Grits		30	
Malt of Barley		78	
Maize			0.5
Germ of Maize		8	
Flour of Maize		87	
Bran of Maize		3	
Oil of Maize		40	
Cake of Maize		50	
Maize Gluten		15	
Starch of Maize		85	
Rye	134		
Flour of Rye		80	
Bran of Rye		18	
Oats	160		0.5
Oats, Rolled		49	
Bran of Oats		28	
Triticale	145		
Flour of Mixed Grain		80	
Bran of Mixed Grain		15	
ROOTS AND TUBERS			
Potatoes	3096		11
PULSES			
Beans, Dry			1
Peas, Dry	218		2.1
Lentils			1
Pulses Nes	195		
Flour of Pulses		85	
Bran of Pulses		14	
SUGAR CROPS			

Beet Sugar	16	
Sugar Refined	92	
Molasses	4.1	
Beet Pulp,Dry	25	
NUTS		
Brazil Nuts		3
Chestnuts		3
Almonds		3
Walnuts		3
Preprd Nuts(Excl.Grnuts)	80	
OIL-BEARING CROPS		
Oil of Soya Beans	18	
Cake of Soya Beans	74	
Groundnuts Shelled	70	2
Cake of Groundnuts	48	
Prepared Groundnuts	100	
Peanut Butter	95	
Oil of Coconuts	63	
Cake of Coconuts	35	
Oil of Palm Kernels	43	
Cake of Palm Kernels	54	
Oil of Sunflower Seed	43	
Cake of Sunflower Seed	56	
Rapeseed	13	
Oil of Rapeseed	41	
Cake of Rapeseed	58	
Flour of Mustard	70	
Cake of Cotton Seed	55	
Linseed	80	
Oil of Linseed	35	
Cake of Linseed	64	
VEGETABLES AND MELONS		
Cabbages		16
Artichokes		5
Asparagus		5
Lettuce		0.9
Spinach		5
Tomatoes		0.3
Tomatojuice Single-Stren	74	
Cauliflower		13
Pumpkins, Squash, Gourds		5
Cucumbers and Gherkins		1.1
Eggplants		5
Chillies+Peppers, Green		0.2
Onions+Shallots, Green		5
Onions, Dry		2.2
Garlic		5
Leeks and Oth.Alliac.Veg		5
Beans, Green		3
Peas, Green		1.7
Broad Beans, Green		6.9
Carrots		9.3

Green Corn (Maize)		3
Mushrooms		10
Canned Mushrooms	90	
Vegetables Fresh Nes		10
Vegetables Dehydrated		3
Vegetables Pr by Vinegar		3
Veg. in Temp Preservativ		3
Watermelons		5
Cantaloupes+Oth Melons		15
FRUITS AND BERRIES		
Bananas		5
Oranges		5
Oranjuice Concentrated	20	
Tang.Mand.Clement.Satsma		5
Lemons and Limes		5
Grapefruit and Pomelo		5
Grapefruitjuice Concentr	22	
Apples		0.3
Ferm. Beverages Exc Wine	60	
Pears		0.2
Apricots		5
Cherries		0
Peaches and Nectarines		14
Plums		3.1
Plums, Dried (Prunes)		5
Strawberries		12
Raspberries		8.4
Gooseberries		7.4
Currants		6
Berries Nes		8.9
Grapes		10
Wine	75	
Figs		10
Figs, Dried		5
Mangoes		5
Avocados		5
Pineapples		5
Dates		5
Kiwi Fruit		5
Papayas		5
Fruit Fresh Nes		15
STIMULANTS AND BEVERAGES		
Coffee Roasted	65	
Coffee Subst Cont Coffee	60	
Cocoa Paste	80	
Cocoa Husks+Shell	20	
Cocoa Butter	47	
Cocoa Powder and Cake	53	
Chocolate Products Nes	471	
LIVESTOCK NUMBERS		

	Birth rate	Take-off rate	
	%	%	
Cattle	133	30	
Sheep	111	48	
Pigs	2150	193	
Chickens		811	
Turkeys		333	
LIVESTOCK PRODUCTS			
MEAT			
	Average	Average	Carcass weight as
	live weight	carcass weight	% of live weight
	KG or GR/AN	KG or GR/AN	%
Cattle	544	294	54
Sheep	37	19	51
Pigs	93	71	76
Chickens	2200	1500	68
Ducks		2200	
Geese		4700	
Turkeys	9200	7500	82
Horses	308	154	50
EDIBLE OFFALS			
	Yield per	Offals content	
	animal	of live weight	
	KG	%	
Offals of Cattle, Edible	28	5.1	
Offals of Sheep, Edible	2.7	7.3	
Offals of Pigs, Edible	2.3	2.5	
Offals of Horse	16	5.2	
SLAUGHTER FATS			
	Yield per	Fats content	
	animal	of live weight	
	KG	%	
Fat of Cattle	18	3.3	
Fat of Sheep	1	2.7	
Fat of Pigs	4.5	4.8	
HIDES AND SKINS			
	Average fresh	Hides content	
	weight per piece	of live weight	
	KG or GR	%	
Cattle Hides, Fresh	27	5	
Sheepskins, Fresh	4.2	11	
Horse Hides, Fresh	34	11	
MILK			

	Yield per	Extraction rates	Waste of supply
	milking animal		
	KG	%	%
Cow Milk, Whole, Fresh	5507		
Cream, Fresh		11	
Butter of Cow Milk		4.9	
Whole Milk, Evaporated		25	
Dry Whole Cow Milk		13	
Cheese (Whole Cow Milk)		10	
EGGS			
	Yield per	Hatching eggs as	Average weight
	layer	% of production	of an egg
	KG	%	GR
Hen Eggs	17	9.4	62
Eggs Excl Hen			87
WOOL			
	Yield per	Clean yield of	
	sheep shorn	greasy wool	
	KG	%	
Wool, Greasy	3.1	71	

BOSNIA AND HERZEGOVINA**CROPS AND DERIVED PRODUCTS**

	Seeding rates	Extraction rates	Waste of supply
	KG/HA	%	%
CEREALS			
Wheat	250		5
Flour of Wheat		80	
Bran of Wheat		18	
Barley	200		2
Pot Barley		86	
Malt of Barley		70	
Maize	45		5
Flour of Maize		90	
Bran of Maize		6	
Rye	250		5
Flour of Rye		76	
Bran of Rye		22	
Oats	170		5
ROOTS AND TUBERS			
Potatoes	856		5
PULSES			
Beans, Dry	70		3
Chick-Peas	40		2
Cow Peas, Dry	30		10
Lentils	30		5
Vetches	30		2
SUGAR CROPS			
Beet Sugar		11	
Sugar Refined		92	
Molasses		3.8	
Beet Pulp,Dry		5.5	
NUTS			
Chestnuts			5
Almonds			5
Walnuts			5
OIL-BEARING CROPS			
Soybeans	40		3
Oil of Soya Beans		18	
Cake of Soya Beans		78	
Rapeseed	10		5.5
Oil of Rapeseed		38	
Cake of Rapeseed		56	
VEGETABLES AND MELONS			
Cabbages			5
Tomatoes			5

Onions, Dry		5	
Garlic		5	
Beans, Green		5	
Carrots		5	
Vegetables Fresh Nes		12	
Vegetables Dehydrated	20		
Vegetables Pr by Vinegar	134		
Vegetables Prepared Nes	70		
Vegetables Frozen	80		
Veg. in Temp Preservativ	100		
Watermelons		23	
FRUITS AND BERRIES			
Oranges		5	
Apples		3	
Pears		5	
Sour Cherries		5	
Cherries		5	
Peaches and Nectarines		5	
Plums		5	
Strawberries		5	
Raspberries		5	
Grapes		5	
Wine	66	5	
Figs		5	
Fruit Fresh Nes		5	
STIMULANTS AND BEVERAGES			
Coffee Roasted	80		
LIVESTOCK NUMBERS			
	Birth rate	Take-off rate	
	%	%	
Cattle		43	
Sheep		77	
Pigs		130	
Chickens		258	
Turkeys		242	
LIVESTOCK PRODUCTS			
MEAT			
	Average	Average	Carcass weight as
	live weight	carcass weight	% of live weight
	KG or GR/AN	KG or GR/AN	%
Cattle	279	168	60
Sheep	23	12	52
Pigs	81	66	81
Chickens	1189	892	75
Ducks		1511	
Geese		3656	
Turkeys	9846	7385	75

EDIBLE OFFALS

	Yield per animal	Offals content of live weight
	KG	%
Offals of Cattle, Edible	31	11
Offals of Sheep, Edible	4.5	19
Offals of Pigs, Edible	8	9.8

SLAUGHTER FATS

	Yield per animal	Fats content of live weight
	KG	%
Fat of Cattle	13	5
Fat of Sheep	4	16
Fat of Pigs	3	3.7

HIDES AND SKINS

	Average fresh weight per piece	Hides content of live weight
	KG or GR	%
Cattle Hides, Fresh	32	11
Sheepskins, Fresh	2.3	9.7

MILK

	Yield per milking animal	Extraction rates	Waste of supply
	KG	%	%
Cow Milk, Whole, Fresh	1401		5
Butter of Cow Milk		4.4	
Cheese (Whole Cow Milk)		10	
Sheep Milk	36		

EGGS

	Yield per layer	Hatching eggs as % of production	Average weight of an egg
	KG	%	GR
Hen Eggs	4.4	5.6	50

WOOL

	Yield per sheep shorn	Clean yield of greasy wool
	KG	%
Wool, Greasy	1.9	61

HONEY

	Honey yield per beehive
	KG
Honey	10

CROATIA**CROPS AND DERIVED PRODUCTS**

	Seeding rates	Extraction rates	Waste of supply
	KG/HA	%	%
CEREALS			
Wheat	258		2
Flour of Wheat		75	
Bran of Wheat		20	
Germ of Wheat		2	
Rice, Husked		80	
Barley	164		2
Malt of Barley		72	
Maize	31		2
Germ of Maize		3.5	
Flour of Maize		85	
Bran of Maize		10	
Maize Gluten		10	
Starch of Maize		85	
Rye	250		5
Flour of Rye		77	
Bran of Rye		20	
Oats	169		
Millet	25		
Sorghum	24		
Buckwheat	65		
Flour of Buckwheat		90	
Mixed Grain	239		
ROOTS AND TUBERS			
Potatoes	1500		5
PULSES			
Beans, Dry	70		2
Peas, Dry	39		2
Cow Peas, Dry	30		2
Lentils	30		2
Vetches	29		2
SUGAR CROPS			
Beet Sugar		10	
Sugar Refined		93	
Molasses		4.8	
Beet Pulp, Dry		5.5	
NUTS			
Almonds			3
Pistachios			3
Walnuts Shelled		35	
OIL-BEARING CROPS			

Soybeans	40	5.1
Oil of Soya Beans	18	
Cake of Soya Beans	72	
Groundnuts Shelled	70	
Prepared Groundnuts	100	
Oil of Olive	19	
Sunflower Seed	12	3.3
Oil of Sunflower Seed	42	
Cake of Sunflower Seed	45	
Rapeseed	10	2
Oil of Rapeseed	38	
Cake of Rapeseed	56	
Olive Residues	25	
Oil of Olive Residues	6	
Flour of Mustard	80	
Linseed	50	
VEGETABLES AND MELONS		
Cabbages		5
Tomatoes		5
Tomatojuice Single-Stren	80	
Cucumbers and Gherkins		5
Chillies+Peppers, Green		5
Onions, Dry		5
Garlic		5
Beans, Green		5
Peas, Green		5
Carrots		5
Vegetables Fresh Nes		5
Vegetables Pr by Vinegar	134	
Veg. in Temp Preservativ	100	
Watermelons		10
FRUITS AND BERRIES		
Bananas		5
Oranges		5
Tang.Mand.Clement.Satsma		10
Lemons and Limes		3
Grapefruit and Pomelo		5
Citrus Fruit Nes		5
Apples		5
Ferm. Beverages Exc Wine	60	
Applejuice Single Streng	70	
Pears		5
Quinces		5
Apricots		5
Sour Cherries		10
Cherries		5
Peaches and Nectarines		5
Plums		5
Plums, Dried (Prunes)	43	
Strawberries		5
Raspberries		5
Grapes		2

Wine	69		
Figs		5	
Figs, Dried	28		
STIMULANTS AND BEVERAGES			
Coffee Roasted	79		
Coffee Subst Cont Coffee	70		
Coffee Extracts	33		
Cocoa Paste	80		
Cocoa Husks+Shell	20		
Cocoa Butter	47		
Cocoa Powder and Cake	53		
Chocolate Products Nes	470		
LIVESTOCK NUMBERS			
	Birth rate	Take-off rate	
	%	%	
Cattle		24	
Sheep		30	
Goats		12	
Pigs		64	
Chickens		244	
Turkeys		143	
LIVESTOCK PRODUCTS			
MEAT			
	Average	Average	Carcass weight as
	live weight	carcass weight	% of live weight
	KG or GR/AN	KG or GR/AN	%
Cattle	412	221	53
Sheep	21	10	50
Goats	36	18	50
Pigs	93	72	77
Chickens	1169	872	74
Ducks		1587	
Geese		3821	
Turkeys	10589	7942	75
Horses	370	200	54
EDIBLE OFFALS			
	Yield per	Offals content	
	animal	of live weight	
	KG	%	
Offals of Cattle, Edible	63	15	
Offals of Sheep, Edible	1.5	7.1	
Offals of Goats, Edible	2	5.6	
Offals of Pigs, Edible	4.6	5	
SLAUGHTER FATS			
	Yield per	Fats content	

	animal	of live weight	
	KG	%	
Fat of Cattle	11	2.8	
Fat of Sheep	0.5	2.4	
Fat of Goats	0.5	1.4	
Fat of Pigs	2.6	2.8	
HIDES AND SKINS			
	Average fresh	Hides content	
	weight per piece	of live weight	
	KG or GR	%	
Cattle Hides, Fresh	41	10	
Sheepskins, Fresh	3.5	16	
Goatskins, Fresh	4	11	
Horse Hides, Fresh	26	7.2	
MILK			
	Yield per	Extraction rates	Waste of supply
	milking animal		
	KG	%	%
Cow Milk, Whole, Fresh	1943		1
Butter of Cow Milk		4.5	
Whole Milk, Condensed		20	
Dry Whole Cow Milk		15	
Cheese (Whole Cow Milk)		11	
Sheep Milk	51		
Cheese of Sheep Milk		11	
EGGS			
	Yield per	Hatching eggs as	Average weight
	layer	% of production	of an egg
	KG	%	GR
Hen Eggs	7.5	5.3	55
WOOL			
	Yield per	Clean yield of	
	sheep shorn	greasy wool	
	KG	%	
Wool, Greasy	0.9	59	
HONEY			
	Honey yield		
	per beehive		
	KG		
Honey	14		

MACEDONIA**CROPS AND DERIVED PRODUCTS**

	Seeding rates	Extraction rates	Waste of supply
	KG/HA	%	%
CEREALS			
Wheat	230		8.6
Flour of Wheat		70	
Bran of Wheat		20	
Germ of Wheat		2	
Rice, Paddy	232		3.1
Rice, Husked		80	
Milled Paddy Rice		65	
Bran of Rice		8	
Barley	202		14
Malt of Barley		74	
Maize	16		7.1
Germ of Maize		3.5	
Flour of Maize		90	
Bran of Maize		6	
Maize Gluten		14	
Starch of Maize		85	
Rye	215		9
Flour of Rye		76	
Bran of Rye		22	
Oats	164		11
Millet	20		14
Sorghum	20		
ROOTS AND TUBERS			
Potatoes	1956		12
PULSES			
Beans, Dry	100		5.8
Peas, Dry	100		6.3
Chick-Peas	125		2
Cow Peas, Dry	152		5
Lentils	68		2
Vetches	139		1.3
SUGAR CROPS			
Beet Sugar		14	
Sugar Refined		92	
Molasses		4.4	
Beet Pulp, Dry		5.5	
NUTS			
Almonds			4
Walnuts			4
Almonds Shelled		30	

OIL-BEARING CROPS		
Soybeans		5.1
Groundnuts Shelled	70	
Prepared Groundnuts	100	
Sunflower Seed	7	17
Oil of Sunflower Seed	45	
Cake of Sunflower Seed	47	
Rapeseed	7.2	8.5
Oil of Rapeseed	38	
Cake of Rapeseed	56	
Sesame Seed	10	
Cottonseed	63	62
VEGETABLES AND MELONS		
Cabbages		10
Artichokes		10
Tomatoes		10
Tomatojuice Single-Stren	75	
Tomato Paste	25	
Peeled Tomatoes	80	
Cucumbers and Gherkins		10
Chillies+Peppers, Green		10
Onions, Dry		10
Garlic		10
Beans, Green		10
Peas, Green		10
Carrots		10
Mushrooms		5
Dried Mushrooms	20	
Canned Mushrooms	80	
Vegetables Dehydrated	20	
Vegetables Pr by Vinegar	120	
Vegetables Frozen	88	
Veg. in Temp Preservativ	88	
Veg.Preparation or Pres.Frozen	90	
Watermelons		10
FRUITS AND BERRIES		
Bananas		10
Oranges		10
Tang.Mand.Clement.Satsma		10
Lemons and Limes		10
Grapefruit and Pomelo		5
Citrus Fruit Nes		5
Apples		10
Ferm. Beverages Exc Wine	60	
Applejuice Concentrated	30	
Pears		10
Quinces		10
Apricots		10
Sour Cherries		10
Cherries		10
Peaches and Nectarines		10
Plums		10

Plums, Dried (Prunes)	20		
Strawberries		10	
Grapes		10	
Must of Grapes	75		
Wine	63		
Figs		5	
Figs, Dried	20		
STIMULANTS AND BEVERAGES			
Coffee Roasted	80		
Cocoa Paste	80		
Cocoa Husks+Shell	20		
Cocoa Butter	47		
Cocoa Powder and Cake	53		
Chocolate Products Nes	470		
LIVESTOCK NUMBERS			
	Birth rate	Take-off rate	
	%	%	
Cattle	81	25	
Sheep	96	24	
Pigs	1188	58	
Chickens		268	
LIVESTOCK PRODUCTS			
MEAT			
	Average	Average	Carcass weight as
	live weight	carcass weight	% of live weight
	KG or GR/AN	KG or GR/AN	%
Cattle	170	93	54
Sheep	39	19	50
Pigs	119	95	79
Chickens	1316	989	75
EDIBLE OFFALS			
	Yield per	Offals content	
	animal	of live weight	
	KG	%	
Offals of Cattle, Edible	8.2	4.8	
Offals of Sheep, Edible	1	2.6	
Offals of Pigs, Edible	8.4	7	
SLAUGHTER FATS			
	Yield per	Fats content	
	animal	of live weight	
	KG	%	
Fat of Cattle	4.2	2.4	
Fat of Sheep	0.5	1.3	
Fat of Pigs	43	36	

HIDES AND SKINS

	Average fresh	Hides content
	weight per piece	of live weight
	KG or GR	%
Cattle Hides, Fresh	20	11
Sheepskins, Fresh	3.9	9.9

MILK

	Yield per	Extraction rates	Waste of supply
	milking animal		
	KG	%	%
Cow Milk, Whole, Fresh	1350		3.2
Butter of Cow Milk		5	
Cheese (Whole Cow Milk)		10	
Sheep Milk	40		
Cheese of Sheep Milk		11	

EGGS

	Yield per	Hatching eggs as	Average weight
	layer	% of production	of an egg
	KG	%	GR
Hen Eggs	6.7	2.8	49

WOOL

	Yield per	Clean yield of
	sheep shorn	greasy wool
	KG	%
Wool, Greasy	1.2	51

HONEY

	Honey yield
	per beehive
	KG
Honey	15

SLOVENIA**CROPS AND DERIVED PRODUCTS**

	Seeding rates	Extraction rates	Waste of supply
	KG/HA	%	%
CEREALS			
Wheat	250		16
Flour of Wheat		73	7.2
Bran of Wheat		19	
Germ of Wheat		2	
Wheat Starch		83	
Wheat Gluten		9	
Barley	164		2
Pot Barley		70	
Barley, Pearled		50	
Bran of Barley		23	
Barley Flour and Grits		43	
Malt of Barley		64	
Maize	45		5
Germ of Maize		3.5	
Flour of Maize		80	
Bran of Maize		6	
Rye	250		5
Flour of Rye		76	
Bran of Rye		22	
Oats	139		1
Oats, Rolled		65	
Bran of Oats		15	
Millet	25		2
Buckwheat	64		
Mixed Grain	50		
ROOTS AND TUBERS			
Potatoes			8.7
PULSES			
Beans, Dry	70		1
Peas, Dry	40		2
Cow Peas, Dry	30		5
Lentils	30		2
Vetches	30		2
SUGAR CROPS			
Beet Sugar		18	
Sugar Refined		92	
Molasses		5	
Beet Pulp, Dry		5.5	
NUTS			
Chestnuts			3

Almonds		3
Walnuts		3
Pistachios		5
OIL-BEARING CROPS		
Groundnuts Shelled	70	
Oil of Olive	17	
Sunflower Seed	11	3
Rapeseed	10	2.4
Oil of Rapeseed	38	
Cake of Rapeseed	44	
Olive Residues	25	
Flour of Mustard	80	
VEGETABLES AND MELONS		
Cabbages		10
Lettuce		5
Spinach		10
Tomatoes		10
Cauliflower		5
Cucumbers and Gherkins		5
Eggplants		10
Chillies+Peppers, Green		10
Onions, Dry		10
Garlic		10
Leeks and Oth.Alliac.Veg		5
Beans, Green		5
Peas, Green		5
Carrots		10
Dried Mushrooms	25	
Vegetables Pr by Vinegar	80	
Vegetables Prepared Nes	80	
Watermelons		10
FRUITS AND BERRIES		
Bananas		10
Oranges		10
Oranjice Single-Strengt	55	
Tang.Mand.Clement.Satsma		10
Lemons and Limes		10
Grapefruit and Pomelo		10
Citrus Fruit Nes		5
Apples		17
Ferm. Beverages Exc Wine	59	
Applejuice Single Streng	40	
Pears		10
Quinces		5
Apricots		5
Sour Cherries		2
Cherries		5
Peaches and Nectarines		5
Plums		5
Plums, Dried (Prunes)	24	
Strawberries		5
Raspberries		5

Grapes			2
Wine		72	6.1
Figs			5
Pineapples			5
STIMULANTS AND BEVERAGES			
Coffee Roasted		80	
Coffee Subst Cont Coffee		30	
Cocoa Paste		80	
Cocoa Husks+Shell		20	
Cocoa Butter		47	
Cocoa Powder and Cake		53	
LIVESTOCK NUMBERS			
	Birth rate	Take-off rate	
	%	%	
Cattle	87	29	
Sheep		54	
Pigs	1938	109	
Chickens		482	
Turkeys		206	
LIVESTOCK PRODUCTS			
MEAT			
	Average	Average	Carcass weight as
	live weight	carcass weight	% of live weight
	KG or GR/AN	KG or GR/AN	%
Cattle	482	264	54
Sheep	28	13	47
Pigs	106	93	87
Chickens	1448	1087	75
Ducks		2000	
Geese		4247	
Turkeys	10014	7529	75
Horses	407	230	56
EDIBLE OFFALS			
	Yield per	Offals content	
	animal	of live weight	
	KG	%	
Offals of Cattle, Edible	48	9.9	
Offals of Sheep, Edible	2	7.1	
Offals of Pigs, Edible	6	5.6	
SLAUGHTER FATS			
	Yield per	Fats content	
	animal	of live weight	
	KG	%	

Fat of Cattle	32	6.8	
Fat of Sheep	1.3	4.6	
Fat of Pigs	5.4	5.1	
HIDES AND SKINS			
	Average fresh	Hides content	
	weight per piece	of live weight	
	KG or GR	%	
Cattle Hides, Fresh	33	6.8	
Sheepskins, Fresh	1.4	5	
Horse Hides, Fresh	22	5.4	
MILK			
	Yield per	Extraction rates	Waste of supply
	milking animal		
	KG	%	%
Cow Milk, Whole, Fresh	2714		2
Cream, Fresh		14	
Butter of Cow Milk		4.4	
Whole Milk,Condensed		38	
Whole Milk, Evaporated		65	
Dry Whole Cow Milk		20	
Cheese (Whole Cow Milk)		12	
EGGS			
	Yield per	Hatching eggs as	Average weight
	layer	% of production	of an egg
	KG	%	GR
Hen Eggs	10	15	57
WOOL			
	Yield per	Clean yield of	
	sheep shorn	greasy wool	
	KG	%	
Wool, Greasy	1	49	
HONEY			
	Honey yield		
	per beehive		
	KG		
Honey	12		

YUGOSLAVIA, FED. REP.**CROPS AND DERIVED PRODUCTS**

	Seeding rates	Extraction rates	Waste of supply
	KG/HA	%	%
CEREALS			
Wheat	250		11
Flour of Wheat		76	
Bran of Wheat		20	
Germ of Wheat		2	
Wheat Starch		84	
Wheat Gluten		15	
Barley	200		2
Malt of Barley		77	
Maize	44		10
Germ of Maize		3.5	
Flour of Maize		86	
Bran of Maize		6	
Oil of Maize		48	
Cake of Maize		50	
Maize Gluten		14	
Starch of Maize		85	
Rye	250		10
Flour of Rye		76	
Bran of Rye		22	
Oats	140		1
Millet	20		2
Sorghum	19		2
Mixed Grain			5
ROOTS AND TUBERS			
Potatoes	2000		10
PULSES			
Beans, Dry	70		10
Peas, Dry	40		10
Cow Peas, Dry	30		2
Lentils			2.1
Vetches	30		2
SUGAR CROPS			
Beet Sugar		12	
Sugar Refined		92	
Molasses		4	
Beet Pulp, Dry		5.5	
NUTS			
Chestnuts			5
Almonds			10
Walnuts			5

Pistachios		5
OIL-BEARING CROPS		
Soybeans	40	5
Oil of Soya Beans		18
Cake of Soya Beans		78
Groundnuts Shelled		70
Oil of Groundnuts		50
Cake of Groundnuts		47
Oil of Olive		20
Oil of Castor Beans		45
Sunflower Seed	11	3
Oil of Sunflower Seed		40
Cake of Sunflower Seed		55
Rapeseed	10	2
Oil of Rapeseed		38
Cake of Rapeseed		44
Olive Residues		25
VEGETABLES AND MELONS		
Cabbages		10
Lettuce		10
Tomatoes		10
Tomato Paste		32
Peeled Tomatoes		90
Cucumbers and Gherkins		10
Chillies+Peppers, Green		10
Onions, Dry		10
Garlic		10
Leeks and Oth.Alliac.Veg		5
Beans, Green		10
Peas, Green		10
Carrots		10
Mushrooms		10
Dried Mushrooms		25
Canned Mushrooms		80
Vegetables Fresh Nes		10
Vegetables Dehydrated		20
Vegetables Pr by Vinegar		120
Vegetables Prepared Nes		70
Vegetables Frozen		88
Veg. in Temp Preservativ		100
Veg.Preparation or Pres.Frozen		88
Watermelons		10
FRUITS AND BERRIES		
Bananas		10
Oranges		10
Tang.Mand.Clement.Satsma		10
Lemons and Limes		10
Lemonjuice Single-Streng		35
Grapefruit and Pomelo		10
Citrus Fruit Nes		10
Apples		5
Ferm. Beverages Exc Wine		60

Applejuice Concentrated	22		
Pears		5	
Quinces		5	
Apricots		10	
Sour Cherries		10	
Cherries		10	
Peaches and Nectarines		10	
Plums		1	
Plums, Dried (Prunes)	32		
Strawberries		10	
Raspberries		10	
Wine	69	1	
Figs		10	
STIMULANTS AND BEVERAGES			
Coffee Roasted	80		
Cocoa Paste	80		
Cocoa Husks+Shell	20		
Cocoa Butter	47		
Cocoa Powder and Cake	53		
LIVESTOCK NUMBERS			
	Birth rate	Take-off rate	
	%	%	
Cattle	48		
Sheep	69		
Goats	13		
Pigs	192		
Chickens	397		
Turkeys	200		
LIVESTOCK PRODUCTS			
MEAT			
	Average	Average	Carcass weight as
	live weight	carcass weight	% of live weight
	KG or GR/AN	KG or GR/AN	%
Cattle	440	235	53
Sheep	26	13	51
Goats	36	18	50
Pigs	99	77	78
Chickens	1226	919	75
Ducks		2000	
Geese		4000	
Turkeys	10662	7997	75
Horses	313	156	50
EDIBLE OFFALS			
	Yield per	Offals content	
	animal	of live weight	
	KG	%	

Offals of Cattle, Edible	18	4.1	
Offals of Sheep, Edible	2	7.4	
Offals of Goats, Edible	2	5.6	
Offals of Pigs, Edible	3	3	
SLAUGHTER FATS			
	Yield per animal	Fats content of live weight	
	KG	%	
Fat of Cattle	22	5	
Fat of Sheep	0.5	1.9	
Fat of Goats	0.5	1.4	
Fat of Pigs	5	5	
HIDES AND SKINS			
	Average fresh weight per piece	Hides content of live weight	
	KG or GR	%	
Cattle Hides, Fresh	25	5.7	
Sheepskins, Fresh	3	11	
Goatskins, Fresh	2	5.6	
Horse Hides, Fresh	22	7	
MILK			
	Yield per milking animal	Extraction rates	Waste of supply
	KG	%	%
Cow Milk, Whole, Fresh	1827		2
Butter of Cow Milk		4.5	
Whole Milk, Evaporated		45	
Dry Whole Cow Milk		13	
Cheese (Whole Cow Milk)		11	
Sheep Milk	42		
EGGS			
	Yield per layer	Hatching eggs as % of production	Average weight of an egg
	KG	%	GR
Hen Eggs	5.4	6	50
WOOL			
	Yield per sheep shorn	Clean yield of greasy wool	
	KG	%	
Wool, Greasy	1.5	60	
HONEY			
	Honey yield per beehive		
	KG		
Honey	11		

BELARUS, REP. OF**CROPS AND DERIVED PRODUCTS**

	Seeding rates	Extraction rates	Waste of supply
	KG/HA	%	%
CEREALS			
Wheat	331		5.5
Flour of Wheat		78	1.1
Bran of Wheat		20	
Barley	360		2.8
Pot Barley		65	
Bran of Barley		26	
Malt of Barley		85	
Maize	45		2
Rye	358		4
Flour of Rye		82	0.6
Bran of Rye		18	
Oats	379		3.9
Oats, Rolled		55	2.5
Bran of Oats		15	
Buckwheat	118		5
Triticale			3
ROOTS AND TUBERS			
Potatoes	2500		1.9
Potato Starch		12	
PULSES			
Beans, Dry	128		5
Peas, Dry	128		5
SUGAR CROPS			
Beet Sugar		13	
Sugar Refined		92	
Molasses		4.5	
Beet Pulp, Dry		5.5	
NUTS			
Walnuts			3
OIL-BEARING CROPS			
Sunflower Seed			2.2
Oil of Sunflower Seed		34	
Cake of Sunflower Seed		45	
Rapeseed	10		1
Oil of Rapeseed		35	
Cake of Rapeseed		60	
Linseed	89		2
Oil of Linseed		35	
Cake of Linseed		60	
VEGETABLES AND MELONS			

Cabbages	4.9		
Tomatoes	10		
Cucumbers and Gherkins	8.3		
Onions, Dry	5.9		
Carrots	10		
Vegetables Fresh Nes	2.7		
Vegetables Prepared Nes	65		
FRUITS AND BERRIES			
Bananas	2		
Oranges	2		
Apples	8.8		
Ferm. Beverages Exc Wine	86		
Applejuice Single Streng	70		
Pears	9.5		
Quinces	10		
Sour Cherries	10		
Cherries	9.5		
Plums	11		
Raisins	50		
Wine	79		
LIVESTOCK NUMBERS			
	Birth rate	Take-off rate	
	%	%	
Cattle	37		
Sheep	87		
Pigs	93		
Chickens	163		
LIVESTOCK PRODUCTS			
MEAT			
	Average	Average	Carcass weight as
	live weight	carcass weight	% of live weight
	KG or GR/AN	KG or GR/AN	%
Cattle	302	172	57
Sheep	45	19	44
Pigs	91	70	76
Chickens	1692	1301	76
EDIBLE OFFALS			
	Yield per	Offals content	
	animal	of live weight	
	KG	%	
Offals of Cattle, Edible	31	10	
Offals of Sheep, Edible	2	4.4	
Offals of Pigs, Edible	5	5.4	
SLAUGHTER FATS			
	Yield per	Fats content	

	animal	of live weight	
	KG	%	
Fat of Cattle	5.5	1.8	
Fat of Sheep	0.7	1.6	
Fat of Pigs	5	5.4	
HIDES AND SKINS			
	Average fresh	Hides content	
	weight per piece	of live weight	
	KG or GR	%	
Cattle Hides, Fresh	19	6.3	
Sheepskins, Fresh	5	11	
MILK			
	Yield per	Extraction rates	Waste of supply
	milking animal		
	KG	%	%
Cow Milk, Whole, Fresh	2460		0.1
Cream, Fresh		15	
Butter of Cow Milk		4.5	
Whole Milk, Condensed		38	
Dry Whole Cow Milk		13	
Cheese (Whole Cow Milk)		8.7	
EGGS			
	Yield per	Hatching eggs as	Average weight
	layer	% of production	of an egg
	KG	%	GR
Hen Eggs		2.7	56
Eggs Excl Hen			64
WOOL			
	Yield per	Clean yield of	
	sheep shorn	greasy wool	
	KG	%	
Wool, Greasy	1.7	60	

ESTONIA, REP. OF**CROPS AND DERIVED PRODUCTS**

	Seeding rates	Extraction rates	Waste of supply
	KG/HA	%	%
CEREALS			
Wheat	218		1.7
Flour of Wheat		78	1.4
Bran of Wheat		17	
Barley	206		0.4
Malt of Barley		80	
Rye	188		2.2
Flour of Rye		78	3.8
Bran of Rye		20	
Oats	312		2.4
Oats, Rolled		55	
Bran of Oats		15	
Mixed Grain	286		5
ROOTS AND TUBERS			
Potatoes	3728		3.7
SUGAR CROPS			
Sugar Refined		92	
VEGETABLES AND MELONS			
Cabbages			4.9
Tomatoes			7.7
Cucumbers and Gherkins			6.4
Carrots			7.6
Dried Mushrooms		20	
Canned Mushrooms		65	
Vegetables Fresh Nes			2.2
FRUITS AND BERRIES			
Ferm. Beverages Exc Wine		62	
Applejuice Concentrated		70	
Wine		69	
Fruit Fresh Nes			5.5
STIMULANTS AND BEVERAGES			
Cocoa Paste		80	
Cocoa Husks+Shell		20	
Cocoa Butter		47	
Cocoa Powder and Cake		53	
Chocolate Products Nes		470	

LIVESTOCK NUMBERS

	Birth rate	Take-off rate
	%	%

	Cattle	45	
	Sheep	63	
	Pigs	104	
	Chickens	178	
	Rabbits	146	
	LIVESTOCK PRODUCTS		
	MEAT		
		Average	Average
		live weight	carcass weight
		KG or GR/AN	KG or GR/AN
			Carcass weight as
			% of live weight
	Cattle	258	147
	Sheep	46	20
	Pigs	86	66
	Chickens	1321	1016
	Rabbits	2084	1667
	EDIBLE OFFALS		
		Yield per	Offals content
		animal	of live weight
		KG	%
	Offals of Cattle, Edible	28	11
	Offals of Sheep, Edible	3.6	7.6
	Offals of Pigs, Edible	3.7	4.3
	SLAUGHTER FATS		
		Yield per	Fats content
		animal	of live weight
		KG	%
	Fat of Cattle	5.6	2.2
	Fat of Sheep	0.9	1.8
	Fat of Pigs	2.6	3
	HIDES AND SKINS		
		Average fresh	Hides content
		weight per piece	of live weight
		KG or GR	%
	Cattle Hides, Fresh	19	7.3
	Sheepskins, Fresh	2.6	5.6
	Rabbit Skins	400	19
	MILK		
		Yield per	Extraction rates
		milking animal	Waste of supply
		KG	%
	Cow Milk, Whole, Fresh	3473	
	Cream, Fresh		19
	Butter of Cow Milk		5.5
	Ghee (From Cow Milk)		5.5

Whole Milk, Condensed	38		
Whole Milk, Evaporated	37		
Dry Whole Cow Milk	16		
Cheese (Whole Cow Milk)	15		
EGGS			
	Yield per layer	Hatching eggs as % of production	Average weight of an egg
	KG	%	GR
Hen Eggs		2.5	62
WOOL			
	Yield per sheep shorn	Clean yield of greasy wool	
	KG	%	
Wool, Greasy	2.5	59	
HONEY			
	Honey yield per beehive		
	KG		
Honey	10		

LATVIA, REP. OF**CROPS AND DERIVED PRODUCTS**

	Seeding rates	Extraction rates	Waste of supply
	KG/HA	%	%
CEREALS			
Wheat	250		2.6
Flour of Wheat		75	3.5
Bran of Wheat		22	
Germ of Wheat		3	
Barley	235		2.9
Pot Barley		65	
Bran of Barley		35	
Malt of Barley		78	
Rye	220		3
Flour of Rye		85	11
Bran of Rye		12	
Oats	235		3.4
Oats, Rolled		54	
Bran of Oats		46	
Triticale			3
Mixed Grain	157		
Flour of Mixed Grain		80	
Bran of Mixed Grain		19	
Cereals Nes	186		
ROOTS AND TUBERS			
Potatoes	4000		13
Flour of Potatoes		22	
Potatoes, frozen		33	
Potato Starch		17	
Potato Offals		1.5	
PULSES			
Beans, Dry	180		
Peas, Dry	210		5
Vetches	250		
SUGAR CROPS			
Beet Sugar		13	
Sugar Refined		96	
Molasses		4.4	
Beet Pulp,Dry		5.5	
OIL-BEARING CROPS			
Soybeans	136		1
Oil of Soya Beans		17	
Cake of Soya Beans		76	
Oil of Sunflower Seed		45	
Cake of Sunflower Seed		50	

Rapeseed	9	3	
Oil of Rapeseed		40	
Cake of Rapeseed		50	
Linseed	120		
VEGETABLES AND MELONS			
Cabbages		3.2	
Tomatoes		7	
Cucumbers and Gherkins		6.5	
Onions, Dry		2.6	
Garlic		14	
Peas, Green		11	
Carrots		3.9	
Dried Mushrooms		9	
Vegetables Fresh Nes		4	
FRUITS AND BERRIES			
Apples		6	
Applejuice Single Streng		70	
Wine		94	
LIVESTOCK NUMBERS			
	Birth rate	Take-off rate	
	%	%	
Cattle	76	25	
Sheep		14	
Pigs		87	
Chickens		198	
LIVESTOCK PRODUCTS			
MEAT			
	Average	Average	Carcass weight as
	live weight	carcass weight	% of live weight
	KG or GR/AN	KG or GR/AN	%
Cattle	281	177	63
Sheep	46	27	59
Pigs	100	82	82
Chickens	1824	1313	72
Horses	448	250	56
EDIBLE OFFALS			
	Yield per	Offals content	
	animal	of live weight	
	KG	%	
Offals of Cattle, Edible	26	9.3	
Offals of Sheep, Edible	1.1	2.3	
Offals of Pigs, Edible	9.1	9.1	
SLAUGHTER FATS			
	Yield per	Fats content	
	animal	of live weight	

	KG	%	
Fat of Cattle	9	3.2	
Fat of Sheep	0.8	1.9	
Fat of Pigs	2.6	2.6	
HIDES AND SKINS			
	Average fresh weight per piece	Hides content of live weight	
	KG or GR	%	
Cattle Hides, Fresh	20	7.1	
Sheepskins, Fresh	4.5	9.8	
MILK			
	Yield per milking animal	Extraction rates	Waste of supply
	KG	%	%
Cow Milk, Whole, Fresh	3407		0.2
Cream, Fresh		14	
Butter of Cow Milk		4.1	
Whole Milk,Condensed		40	
Whole Milk, Evaporated		39	
Dry Whole Cow Milk		14	
Cheese (Whole Cow Milk)		12	
Goat Milk	750		
EGGS			
	Yield per layer	Hatching eggs as % of production	Average weight of an egg
	KG	%	GR
Hen Eggs	12	1	60
Eggs Excl Hen			85
WOOL			
	Yield per sheep shorn	Clean yield of greasy wool	
	KG	%	
Wool, Greasy	2.3	56	

LITHUANIA, REP. OF**CROPS AND DERIVED PRODUCTS**

	Seeding rates	Extraction rates	Waste of supply
	KG/HA	%	%
CEREALS			
Wheat	228		2.7
Flour of Wheat		70	1.5
Bran of Wheat		26	
Germ of Wheat		3	
Barley	192		0.6
Pot Barley		65	
Barley, Pearled		50	
Bran of Barley		26	
Barley Flour and Grits		43	
Malt of Barley		77	
Maize Gluten		14	
Starch of Maize		80	
Rye	216		2.8
Flour of Rye		80	2.8
Bran of Rye		20	
Oats	204		3.7
Buckwheat	47		2
Triticale			2
Mixed Grain	168		2
ROOTS AND TUBERS			
Potatoes	2740		4.2
PULSES			
Peas, Dry	217		
Vetches	68		
Pulses Nes	184		
SUGAR CROPS			
Beet Sugar		13	
Sugar Refined		92	
Molasses		6.2	
Beet Pulp,Dry		5.5	
OIL-BEARING CROPS			
Oil of Sunflower Seed		45	
Cake of Sunflower Seed		54	
Rapeseed	36		
Oil of Rapeseed		38	
Cake of Rapeseed		52	
Mustard Seed	101		
Oil of Linseed		35	
Cake of Linseed		60	
VEGETABLES AND MELONS			

Cabbages		3.5	
Tomatoes		7.9	
Tomatojuice Single-Stren	74		
Tomato Paste	18		
Cucumbers and Gherkins		5.4	
Onions, Dry		5.4	
Peas, Green		4	
Carrots		3.7	
Dried Mushrooms	20		
Canned Mushrooms	90		
Vegetables Fresh Nes		3	
Vegetables Dehydrated	20		
Vegetables Prepared Nes	65		
Veg. in Temp Preservativ	100		
Veg.Prep or Pres.Frozen	100		
FRUITS AND BERRIES			
Ferm. Beverages Exc Wine	62		
Applejuice Single Streng	70		
Plums		1.7	
Blueberries		4.2	
Wine	78		
LIVESTOCK NUMBERS			
	Birth rate	Take-off rate	
	%	%	
Cattle	61		
Sheep	155		
Pigs	82		
Chickens	205		
Rabbits	81		
LIVESTOCK PRODUCTS			
MEAT			
	Average	Average	Carcass weight as
	live weight	carcass weight	% of live weight
	KG or GR/AN	KG or GR/AN	%
Cattle	272	155	57
Sheep	51	22	44
Pigs	111	85	76
Chickens	1709	1314	76
Horses	370	180	48
Rabbits	2004	1603	79
EDIBLE OFFALS			
	Yield per	Offals content	
	animal	of live weight	
	KG	%	
Offals of Cattle, Edible	29	10	
Offals of Sheep, Edible	2.7	5.3	

Offals of Pigs, Edible	5	4.5
------------------------	---	-----

SLAUGHTER FATS

	Yield per animal	Fats content of live weight
	KG	%
Fat of Cattle	4.5	1.7
Fat of Sheep	0.7	1.4
Fat of Pigs	5	4.5

HIDES AND SKINS

	Average fresh weight per piece	Hides content of live weight
	KG or GR	%
Cattle Hides, Fresh	19	7
Sheepskins, Fresh	2.7	5.3
Horse Hides, Fresh	23	6.2
Rabbit Skins	300	14

MILK

	Yield per milking animal	Extraction rates	Waste of supply
	KG	%	%
Cow Milk, Whole, Fresh	2969		1
Cream, Fresh		20	
Butter of Cow Milk		4.5	
Whole Milk, Condensed		36	
Whole Milk, Evaporated		38	
Dry Whole Cow Milk		13	
Cheese (Whole Cow Milk)		15	

EGGS

	Yield per layer	Hatching eggs as % of production	Average weight of an egg
	KG	%	GR
Hen Eggs		3.8	56

WOOL

	Yield per sheep shorn	Clean yield of greasy wool
	KG	%
Wool, Greasy	2	60

MOLDOVA, REP. OF**CROPS AND DERIVED PRODUCTS**

	Seeding rates	Extraction rates	Waste of supply
	KG/HA	%	%
CEREALS			
Wheat	233		7.8
Flour of Wheat		78	2.7
Bran of Wheat		18	
Germ of Wheat		3	5
Milled Paddy Rice		65	
Bran of Rice		8	
Barley	103		3
Pot Barley		65	1
Bran of Barley		26	
Malt of Barley		77	
Maize	40		3
Germ of Maize		7	
Flour of Maize		75	8
Bran of Maize		18	
Oil of Maize		45	
Cake of Maize		53	
Rye	79		3.5
Flour of Rye		85	1
Bran of Rye		14	
Oats	106		3.2
Oats, Rolled		55	1
Bran of Oats		15	
Millet	30		3
Sorghum	43		3
Buckwheat	90		3
ROOTS AND TUBERS			
Potatoes	2500		3.2
Potatoes, frozen		80	
Potato Offals		1.5	
PULSES			
Beans, Dry			5
Peas, Dry	127		5
Vetches			5
SUGAR CROPS			
Beet Sugar		12	
Sugar Refined		92	
Molasses		5.2	
Beet Pulp, Dry		5.5	
NUTS			
Almonds Shelled		30	

Walnuts Shelled	50	
Hazelnuts Shelled	50	
Preprd Nuts(Excl.Grnuts)	80	
OIL-BEARING CROPS		
Soybeans	192	
Oil of Soya Beans	17	
Cake of Soya Beans	76	
Prepared Groundnuts	90	
Sunflower Seed	15	2
Oil of Sunflower Seed	45	
Cake of Sunflower Seed	54	
VEGETABLES AND MELONS		
Cabbages		10
Tomatoes		9.7
Tomatojuice Single-Stren	60	
Tomato Paste	20	
Peeled Tomatoes	80	
Cauliflower		10
Pumpkins, Squash, Gourds		11
Cucumbers and Gherkins		10
Eggplants		10
Chillies+Peppers, Green		10
Onions, Dry		10
Beans, Green		10
Peas, Green		10
Carrots		10
Canned Mushrooms	65	
Vegetables Fresh Nes		10
Vegetables Dehydrated	15	
Vegetables Pr by Vinegar	134	
Vegetables Prepared Nes	65	
Vegetables Frozen	80	
Veg. in Temp Preservativ	100	
Veg.Prep or Pres.Frozen	100	
Watermelons		8
Cantaloupes+Oth Melons		6
FRUITS AND BERRIES		
Apples		10
Ferm. Beverages Exc Wine	60	
Applejuice Single Streng	70	
Applejuice Concentrated	30	
Pears		10
Quinces		10
Apricots		10
Sour Cherries		10
Cherries		10
Peaches and Nectarines		10
Plums		10
Plums, Dried (Prunes)	20	
Strawberries		5
Raspberries		5
Gooseberries		5

Currants	5
Berries Nes	5
Grapes	7.3
Raisins	30
Grape Juice	75
Must of Grapes	75
Wine	65
Fruit Fresh Nes	5

LIVESTOCK NUMBERS

	Birth rate	Take-off rate
	%	%
Cattle	36	
Sheep	21	
Pigs	80	
Chickens	122	
Turkeys		
Rabbits		

LIVESTOCK PRODUCTS**MEAT**

	Average live weight	Average carcass weight	Carcass weight as % of live weight
	KG or GR/AN	KG or GR/AN	%
Cattle	315	180	57
Sheep	29	12	44
Pigs	95	73	76
Chickens	1705	1311	76
Turkeys	7666	5896	76
Horses	370	180	48
Rabbits	2000	1600	80

EDIBLE OFFALS

	Yield per animal	Offals content of live weight
	KG	%
Offals of Cattle, Edible	32	10
Offals of Sheep, Edible	1.5	5.2
Offals of Pigs, Edible	5	5.2

SLAUGHTER FATS

	Yield per animal	Fats content of live weight
	KG	%
Fat of Cattle	6.1	1.9
Fat of Sheep	0.7	2.4
Fat of Pigs	5	5.2

HIDES AND SKINS

	Average fresh weight per piece	Hides content of live weight	
	KG or GR	%	
Cattle Hides, Fresh	19	6	
Sheepskins, Fresh	6	20	
Rabbit Skins	300	15	
MILK			
	Yield per milking animal	Extraction rates	Waste of supply
	KG	%	%
Cow Milk, Whole, Fresh	2256		
Cream, Fresh		15	
Butter of Cow Milk		4.3	
Whole Milk, Condensed		38	
Whole Milk, Evaporated		35	
Dry Whole Cow Milk		13	
Cheese (Whole Cow Milk)		12	
Cheese of Sheep Milk		25	
EGGS			
	Yield per layer	Hatching eggs as % of production	Average weight of an egg
	KG	%	GR
Hen Eggs		4.7	55
Eggs Excl Hen			65
WOOL			
	Yield per sheep shorn	Clean yield of greasy wool	
	KG	%	
Wool, Greasy	2.1	59	
HONEY			
	Honey yield per beehive		
	KG		
Honey	21		

RUSSIAN FEDERATION**CROPS AND DERIVED PRODUCTS**

	Seeding rates	Extraction rates	Waste of supply
	KG/HA	%	%
CEREALS			
Wheat	295		1.3
Flour of Wheat		78	0.5
Bran of Wheat		20	
Rice, Paddy	261		2.1
Milled Paddy Rice		65	1.2
Bran of Rice		8	
Barley	313		1.8
Pot Barley		65	1.7
Bran of Barley		26	
Malt of Barley		77	
Maize	30		1
Germ of Maize		8	3.4
Flour of Maize		75	
Bran of Maize		17	
Oil of Maize		45	
Cake of Maize		53	
Maize Gluten		15	
Starch of Maize		60	
Rye	337		
Flour of Rye		78	1.3
Bran of Rye		20	
Oats	325		1.7
Oats, Rolled		55	3.3
Bran of Oats		15	
Millet	29		3.2
Flour of Millet		85	1.2
Bran of Millet		14	
Sorghum	25		5.6
Buckwheat	108		2.6
Mixed Grain	209		5
ROOTS AND TUBERS			
Potatoes	2522		4.7
PULSES			
Beans, Dry	136		4.7
Peas, Dry	135		5
Lentils	107		4.7
Vetches	88		5.6
Lupins	93		5
Pulses Nes	211		5
SUGAR CROPS			

Beet Sugar	12	
Sugar Refined	92	
Molasses	4.7	
Beet Pulp,Dry	5.5	
OIL-BEARING CROPS		
Soybeans	89	1.1
Oil of Soya Beans	17	
Cake of Soya Beans	76	
Groundnuts Shelled	70	
Coconuts		10
Castor Beans	20	12
Oil of Castor Beans	39	
Sunflower Seed	15	4.6
Oil of Sunflower Seed	45	
Cake of Sunflower Seed	48	
Rapeseed	15	
Oil of Rapeseed	37	
Cake of Rapeseed	60	
Safflower Seed	50	14
Oil of Safflower	34	
Cake of Safflower	65	
Mustard Seed	12	4
Oil of Mustard Seed	36	
Cake of Mustard	53	
Oil of Linseed	35	
Cake of Linseed	60	
VEGETABLES AND MELONS		
Cabbages		2.3
Tomatoes		2.8
Cauliflower		48
Cucumbers and Gherkins		5.5
Onions, Dry		4.9
Garlic		6.5
Peas, Green		7.9
Carrots		3.7
Vegetables Fresh Nes		6
Watermelons		4.7
FRUITS AND BERRIES		
Apples		2.4
Pears		2.9
Quinces		15
Apricots		2.5
Sour Cherries		2.4
Cherries		2.8
Peaches and Nectarines		4.7
Plums		2.1
Strawberries		2.6
Raspberries		1.4
Gooseberries		4.5
Currants		1.7
Grapes		5
Wine	78	

Fruit Fresh Nes

1.5

LIVESTOCK NUMBERS

Birth rate

Take-off rate

%

%

Cattle

40

Sheep

47

Goats

13

Pigs

100

Chickens

158

Rabbits

286

LIVESTOCK PRODUCTS**MEAT**

Average

Average

Carcass weight as

live weight

carcass weight

% of live weight

KG or GR/AN

KG or GR/AN

%

Cattle

277

158

57

Sheep

34

15

44

Goats

30

14

46

Pigs

98

75

76

Chickens

1645

1265

76

Rabbits

2066

1601

77

EDIBLE OFFALS

Yield per

Offals content

animal

of live weight

KG

%

Offals of Cattle, Edible

27

9.9

Offals of Sheep, Edible

2.1

6.1

Offals of Goats, Edible

2

6.6

Offals of Pigs, Edible

5

5.1

SLAUGHTER FATS

Yield per

Fats content

animal

of live weight

KG

%

Fat of Cattle

5.3

1.9

Fat of Sheep

0.7

2

Fat of Goats

0.4

1.3

Fat of Pigs

5

5.1

HIDES AND SKINS

Average fresh

Hides content

weight per piece

of live weight

KG or GR

%

Cattle Hides, Fresh

19

6.8

Sheepskins, Fresh

2

5.8

Goatskins, Fresh

2.3

7.5

Rabbit Skins	350	16	
MILK			
	Yield per milking animal	Extraction rates	Waste of supply
	KG	%	%
Cow Milk, Whole, Fresh	2244		0.1
Cream, Fresh		15	
Butter of Cow Milk		4.3	
Whole Milk, Evaporated		34	
Dry Whole Cow Milk		13	
Cheese (Whole Cow Milk)		12	
EGGS			
	Yield per layer	Hatching eggs as % of production	Average weight of an egg
	KG	%	GR
Hen Eggs	12	3.2	56
Eggs Excl Hen			65
WOOL			
	Yield per sheep shorn	Clean yield of greasy wool	
	KG	%	
Wool, Greasy	3.2	59	
HONEY			
	Honey yield per beehive		
	KG		
Honey	11		

UKRAINE**CROPS AND DERIVED PRODUCTS**

	Seeding rates	Extraction rates	Waste of supply
	KG/HA	%	%
CEREALS			
Wheat	380		2.8
Flour of Wheat		78	1.1
Bran of Wheat		19	
Germ of Wheat		3	
Wheat Starch		75	
Wheat Gluten		8	
Rice, Paddy	240		1.9
Milled Paddy Rice		65	1
Bran of Rice		8	
Barley	253		3.6
Pot Barley		65	1.4
Bran of Barley		26	
Malt of Barley		77	
Maize	29		3.3
Germ of Maize		5	
Flour of Maize		75	
Bran of Maize		18	
Oil of Maize		45	
Cake of Maize		53	
Maize Gluten		15	
Starch of Maize		60	
Rye	306		3.5
Flour of Rye		78	3.8
Bran of Rye		20	
Oats	450		3.5
Oats, Rolled		55	
Bran of Oats		15	
Millet	33		
Flour of Millet		85	
Bran of Millet		14	
Sorghum	60		2
Buckwheat	125		2
Cereals Nes			2
ROOTS AND TUBERS			
Potatoes	3775		2.2
Potato Starch		20	
PULSES			
Beans, Dry	94		3
Peas, Dry	120		5
Vetches	126		3

Flour of Pulses	80	
Bran of Pulses	20	
SUGAR CROPS		
Beet Sugar	12	
Sugar Refined	92	0.4
Molasses	4.7	
Beet Pulp, Dry	5.5	
OIL-BEARING CROPS		
Soybeans	86	1
Oil of Soya Beans	17	
Cake of Soya Beans	76	
Sunflower Seed	65	1.4
Oil of Sunflower Seed	47	
Cake of Sunflower Seed	45	
Rapeseed	29	1.1
Oil of Rapeseed	38	
Cake of Rapeseed	60	
Linseed	72	4.9
Oil of Linseed	35	
Cake of Linseed	60	
VEGETABLES AND MELONS		
Cabbages		8.1
Tomatoes		5
Cauliflower		17
Pumpkins, Squash, Gourds		7.1
Cucumbers and Gherkins		7.3
Eggplants		10
Chillies+Peppers, Green		9.3
Onions, Dry		8
Garlic		10
Peas, Green		8.8
Carrots		7.4
Vegetables Fresh Nes		6.3
Vegetables Dehydrated	20	
Vegetables Pr by Vinegar	134	
Vegetables Prepared Nes	65	
Vegetables Frozen	100	
Watermelons		5
FRUITS AND BERRIES		
Apples		4.7
Pears		11
Apricots		8
Peaches and Nectarines		11
Plums		8.8
Strawberries		8.7
Raspberries		12
Currants		4.7
Grapes		5.4
Wine	61	
Fruit Fresh Nes		8.9

LIVESTOCK NUMBERS

	Birth rate	Take-off rate
	%	%
Cattle	77	39
Sheep	72	42
Goats		46
Pigs	1021	76
Chickens		153
Rabbits		170

LIVESTOCK PRODUCTS**MEAT**

	Average live weight KG or GR/AN	Average carcass weight KG or GR/AN	Carcass weight as % of live weight %
Cattle	268	159	59
Sheep	30	13	43
Goats	30	13	43
Pigs	112	82	73
Chickens	1500	1100	73
Horses	339	204	60
Rabbits	3800	1900	50

EDIBLE OFFALS

	Yield per animal KG	Offals content of live weight %
Offals of Cattle, Edible	23	8.6
Offals of Sheep, Edible	1.8	6
Offals of Goats, Edible	1.8	6
Offals of Pigs, Edible	5	4.5

SLAUGHTER FATS

	Yield per animal KG	Fats content of live weight %
Fat of Cattle	4.8	1.8
Fat of Sheep	0.5	1.7
Fat of Goats	0.5	1.7
Fat of Pigs	5	4.5

HIDES AND SKINS

	Average fresh weight per piece KG or GR	Hides content of live weight %
Cattle Hides, Fresh	22	8.2
Sheepskins, Fresh	4.9	16
Goatskins, Fresh	5	17
Rabbit Skins	350	9.2

MILK			
	Yield per milking animal	Extraction rates	Waste of supply
	KG	%	%
Cow Milk, Whole, Fresh	2757		0.2
Butter of Cow Milk		4.3	
Whole Milk, Condensed		38	
Whole Milk, Evaporated		35	
Dry Whole Cow Milk		13	
Cheese (Whole Cow Milk)		12	
Cheese of Sheep Milk		25	
Cheese of Goat Milk		25	
EGGS			
	Yield per layer	Hatching eggs as % of production	Average weight of an egg
	KG	%	GR
Hen Eggs	10	6.4	57
Eggs Excl Hen			90
WOOL			
	Yield per sheep shorn	Clean yield of greasy wool	
	KG	%	
Wool, Greasy	3.7	52	

AMERICAN SAMOA**CROPS AND DERIVED PRODUCTS**

Seeding rates

Extraction rates

Waste of supply

KG/HA

%

%

CEREALS

Flour of Wheat

1.3

Milled Paddy Rice

1.1

ROOTS AND TUBERS

Potatoes

3

Taro (Coco Yam)

10

OIL-BEARING CROPS

Copra

25

Oil of Coconuts

65

Cake of Coconuts

32

VEGETABLES AND MELONS

Onions, Dry

3

Green Corn (Maize)

2

Vegetables Fresh Nes

10

FRUITS AND BERRIES

Bananas

25

Citrus Fruit Nes

5.2

Pineapples

5

Fruit Fresh Nes

5

STIMULANTS AND BEVERAGES

Cocoa Beans

2.9

LIVESTOCK NUMBERS

Birth rate

Take-off rate

%

%

Cattle

20

Pigs

58

Chickens

83

LIVESTOCK PRODUCTS**MEAT**

Average

Average

Carcass weight as

live weight

carcass weight

% of live weight

KG or GR/AN

KG or GR/AN

%

Cattle

300

150

50

Pigs

75

50

66

Chickens

1100

800

72

EDIBLE OFFALS

	Yield per	Offals content
	animal	of live weight
	KG	%
Offals of Cattle, Edible	25	8.3
Offals of Pigs, Edible	3	4

SLAUGHTER FATS

	Yield per	Fats content
	animal	of live weight
	KG	%
Fat of Cattle	5	1.7
Fat of Pigs	2	2.7

HIDES AND SKINS

	Average fresh	Hides content
	weight per piece	of live weight
	KG or GR	%
Cattle Hides, Fresh	25	8.3

MILK

	Yield per	Extraction rates	Waste of supply
	milking animal		
	KG	%	%
Cow Milk, Whole, Fresh	800		5

EGGS

	Yield per	Hatching eggs as	Average weight
	layer	% of production	of an egg
	KG	%	GR
Hen Eggs	3.8	6.7	57

AUSTRALIA**CROPS AND DERIVED PRODUCTS**

	Seeding rates	Extraction rates	Waste of supply
	KG/HA	%	%
CEREALS			
Wheat	40		1.1
Flour of Wheat		72	
Bran of Wheat		24	
Germ of Wheat		2	
Wheat Starch		78	
Wheat Gluten		15	
Rice, Paddy	101		1
Rice, Husked		80	
Milled Paddy Rice		62	
Rice Gluten		10	
Rice, Starch		90	
Bran of Rice		10	
Barley	42		1.1
Malt of Barley		79	
Maize	18		1
Germ of Maize		3	
Flour of Maize		78	1
Bran of Maize		18	
Oil of Maize		45	
Cake of Maize		53	
Rye	45		
Flour of Rye		85	
Bran of Rye		14	
Oats	90		
Oats, Rolled		52	
Bran of Oats		25	
Millet	6.5		
Sorghum	8		
Triticale	76		
Canary Seed	45		
ROOTS AND TUBERS			
Potatoes	2974		2
Flour of Potatoes		25	
Sweet Potatoes			5
PULSES			
Beans, Dry	45		2
Broad Beans, Dry	50		2.3
Peas, Dry	134		2.3
Chick-Peas	30		2.6
Cow Peas, Dry	45		

Vetches	40	2
Lupins	56	2.1
Flour of Pulses		80
Bran of Pulses		10
SUGAR CROPS		
Cane Sugar		16
Sugar Refined		96
Molasses		2.8
Bagasse		20
NUTS		
Brazil Nuts		2.3
Cashew Nuts		5
Almonds		1
Walnuts		1
Preprd Nuts(Excl.Grnuts)		80
OIL-BEARING CROPS		
Soybeans	40	4
Oil of Soya Beans		17
Cake of Soya Beans		80
Groundnuts in Shell	29	5
Groundnuts Shelled		67
Oil of Groundnuts		39
Cake of Groundnuts		60
Prepared Groundnuts		100
Oil of Coconuts		59
Cake of Coconuts		39
Oil of Olive		15
Sunflower Seed	7	
Oil of Sunflower Seed		45
Cake of Sunflower Seed		50
Rapeseed	4	
Oil of Rapeseed		45
Cake of Rapeseed		50
Olive Residues		50
Oil of Olive Residues		10
Safflower Seed	40	
Oil of Safflower		32
Cake of Safflower		65
Oil of Sesame Seed		35
Cake of Sesame Seed		62
Oil of Mustard Seed		30
Cake of Mustard		70
Cottonseed	29	58
Oil of Cotton Seed		17
Cake of Cotton Seed		58
Linseed	66	
Oil of Linseed		35
Cake of Linseed		62
VEGETABLES AND MELONS		
Cabbages		2
Asparagus		5
Lettuce		2

Spinach		5
Tomatojuice Single-Stren	85	
Cauliflower		5
Pumpkins, Squash, Gourds		5
Cucumbers and Gherkins		5
Chillies+Peppers, Green		5
Onions, Dry		5
Beans, Green		5
Peas, Green		5
Carrots		2
Green Corn (Maize)		2
Mushrooms		5
Vegetables Fresh Nes		5
Juice of Vegetables Nes	65	
Veg. in Temp Preservativ	100	
Watermelons		3
FRUITS AND BERRIES		
Bananas		2
Oranges		1
Oranjuice Single-Strengt	45	
Oranjuice Concentrated	25	
Tang.Mand.Clement.Satsma		1
Lemons and Limes		1
Lemonjuice Single-Streng	65	
Lemonjuice Concentrated	25	
Grapefruit and Pomelo		1
Grapefruitjuice Sing-Str	65	
Grapefruitjuice Concentr	25	
Citrus Fruit Nes		2
Apples		2
Ferm. Beverages Exc Wine	50	
Applejuice Single Streng	60	
Pears		3
Quinces		3
Dry Apricots	20	
Cherries		5
Peaches and Nectarines		2
Plums		2
Plums, Dried (Prunes)	35	
Strawberries		5
Raspberries		5
Currants		5
Berries Nes		5
Raisins	22	2.2
Wine	85	
Figs		5
Mangoes		3
Pineapples, Canned	34	
Pineapplejuice Sing-Stre	35	
Papayas		5
STIMULANTS AND BEVERAGES		
Coffee Subst Cont Coffee	60	

Coffee Extracts	18		
Cocoa Paste	80		
Cocoa Husks+Shell	20		
Cocoa Butter	47		
Cocoa Powder and Cake	53		
Chocolate Products Nes	470		
Hops		2	
OTHER CROPS			
Cotton Lint	38		
Cotton Linter	2		
LIVESTOCK NUMBERS			
	Birth rate	Take-off rate	
	%	%	
Cattle	34		
Sheep	117		
Goats	187		
Pigs	188		
Chickens	470		
Turkeys	482		
LIVESTOCK PRODUCTS			
MEAT			
	Average	Average	Carcass weight as
	live weight	carcass weight	% of live weight
	KG or GR/AN	KG or GR/AN	%
Cattle	431	215	50
Sheep	38	19	50
Goats	48	25	52
Pigs	95	66	70
Chickens	1750	1425	81
Ducks		2114	
Turkeys	5500	3500	63
Horses	560	280	50
EDIBLE OFFALS			
	Yield per	Offals content	
	animal	of live weight	
	KG	%	
Offals of Cattle, Edible	30	7	
Offals of Sheep, Edible	2.5	6.4	
Offals of Goats, Edible	2	4.2	
Offals of Pigs, Edible	5.7	5.9	
SLAUGHTER FATS			
	Yield per	Fats content	
	animal	of live weight	
	KG	%	
Fat of Cattle	13	3	

Fat of Sheep	2.2	5.6	
Fat of Goats	2	4.2	
Fat of Pigs	2.8	3	
HIDES AND SKINS			
	Average fresh	Hides content	
	weight per piece	of live weight	
	KG or GR	%	
Cattle Hides, Fresh	24	5.8	
Sheepskins, Fresh	4.5	11	
Goatskins, Fresh	7.5	15	
Horse Hides, Fresh	30	5.4	
MILK			
	Yield per	Extraction rates	Waste of supply
	milking animal		
	KG	%	%
Cow Milk, Whole, Fresh	4545		
Cream, Fresh		10	
Butter of Cow Milk		4.7	
Whole Milk, Condensed		25	
Whole Milk, Evaporated		43	
Dry Whole Cow Milk		12	
Cheese (Whole Cow Milk)		12	
EGGS			
	Yield per	Hatching eggs as	Average weight
	layer	% of production	of an egg
	KG	%	GR
Hen Eggs	14	13	56
WOOL			
	Yield per	Clean yield of	
	sheep shorn	greasy wool	
	KG	%	
Wool, Greasy	5	64	
HONEY			
	Honey yield		
	per beehive		
	KG		
Honey	52		

SOLOMON ISLANDS

CROPS AND DERIVED PRODUCTS

	Seeding rates	Extraction rates	Waste of supply
	KG/HA	%	%
CEREALS			
Flour of Wheat		72	
Bran of Wheat		24	
Milled Paddy Rice		65	2.1
Bran of Rice		8	
ROOTS AND TUBERS			
Potatoes			5
Sweet Potatoes			2
Cassava			2
Taro (Coco Yam)			2
Yams			2
PULSES			
Pulses Nes	60		4
OIL-BEARING CROPS			
Copra		22	
Palm Kernels		5.6	
Oil of Palm		24	
VEGETABLES AND MELONS			
Vegetables Fresh Nes			5
Watermelons			5
Cantaloupes+Oth Melons			5
FRUITS AND BERRIES			
Bananas			5
Fruit Fresh Nes			5

LIVESTOCK NUMBERS

	Birth rate	Take-off rate
	%	%
Cattle		25
Pigs		83
Chickens		143

LIVESTOCK PRODUCTS

MEAT			
	Average live weight	Average carcass weight	Carcass weight as % of live weight
	KG or GR/AN	KG or GR/AN	%
Cattle	370	185	50

Pigs	60	40	66
Chickens	1100	800	72
EDIBLE OFFALS			
	Yield per	Offals content	
	animal	of live weight	
	KG	%	
Offals of Cattle, Edible	23	6.2	
Offals of Pigs, Edible	4	6.7	
SLAUGHTER FATS			
	Yield per	Fats content	
	animal	of live weight	
	KG	%	
Fat of Cattle	5	1.4	
Fat of Pigs	6.5	10	
HIDES AND SKINS			
	Average fresh	Hides content	
	weight per piece	of live weight	
	KG or GR	%	
Cattle Hides, Fresh	25	6.8	
MILK			
	Yield per	Extraction rates	Waste of supply
	milking animal		
	KG	%	%
Cow Milk, Whole, Fresh	650		
EGGS			
	Yield per	Hatching eggs as	Average weight
	layer	% of production	of an egg
	KG	%	GR
Hen Eggs	4	5.4	43

COOK ISLANDS**CROPS AND DERIVED PRODUCTS**

Seeding rates	Extraction rates	Waste of supply
KG/HA	%	%

CEREALS

Flour of Wheat	72
----------------	----

Bran of Wheat	26
---------------	----

Milled Paddy Rice	1
-------------------	---

ROOTS AND TUBERS

Potatoes	5
----------	---

Sweet Potatoes	10
----------------	----

Cassava	15
---------	----

Flour of Cassava	20
------------------	----

Roots and Tubers Nes	10
----------------------	----

OIL-BEARING CROPS

Copra	15
-------	----

Oil of Coconuts	65
-----------------	----

Cake of Coconuts	32
------------------	----

VEGETABLES AND MELONS

Tomatoes	2
----------	---

Vegetables Fresh Nes	10
----------------------	----

FRUITS AND BERRIES

Bananas	10
---------	----

Oranges	2
---------	---

Grapefruit and Pomelo	5
-----------------------	---

Mangoes	4
---------	---

Avocados	5
----------	---

Pineapples	2
------------	---

Pineapples, Canned	80
--------------------	----

Fruit Fresh Nes	2
-----------------	---

LIVESTOCK NUMBERS

Birth rate	Take-off rate
%	%

Cattle	14
--------	----

Goats	10
-------	----

Pigs	49
------	----

Chickens	17
----------	----

LIVESTOCK PRODUCTS**MEAT**

Average	Average	Carcass weight as
---------	---------	-------------------

	live weight	carcass weight	% of live weight
	KG or GR/AN	KG or GR/AN	%
Cattle	300	132	44
Goats	33	15	45
Pigs	45	30	66
Chickens	1100	800	72
EDIBLE OFFALS			
	Yield per animal	Offals content of live weight	
	KG	%	
Offals of Cattle, Edible	20	6.7	
Offals of Goats, Edible	3	9.1	
Offals of Pigs, Edible	2	4.4	
SLAUGHTER FATS			
	Yield per animal	Fats content of live weight	
	KG	%	
Fat of Cattle	4.5	1.5	
Fat of Goats	0.4	1.2	
Fat of Pigs	2	4.4	
HIDES AND SKINS			
	Average fresh weight per piece	Hides content of live weight	
	KG or GR	%	
Cattle Hides, Fresh	18	6	
Goatskins, Fresh	2.5	7.6	
EGGS			
	Yield per layer	Hatching eggs as % of production	Average weight of an egg
	KG	%	GR
Hen Eggs	3.7	3.1	40
HONEY			
	Honey yield per beehive		
	KG		
Honey	61		

FIJI**CROPS AND DERIVED PRODUCTS**

	Seeding rates KG/HA	Extraction rates %	Waste of supply %
CEREALS			
Flour of Wheat		72	3
Bran of Wheat		26	
Germ of Wheat		2	
Rice, Paddy	89		5
Milled Paddy Rice		68	
Bran of Rice		8	
Maize			2
Flour of Maize		80	
Bran of Maize		15	
Sorghum	69		
ROOTS AND TUBERS			
Potatoes	1000		3
Sweet Potatoes			3
Cassava			3
Cassava Dried		20	
Taro (Coco Yam)			3
Yams			3
PULSES			
Pulses Nes	79		3
SUGAR CROPS			
Cane Sugar		11	
Sugar Refined		92	
Molasses		4	
Bagasse		23	
OIL-BEARING CROPS			
Groundnuts in Shell	80		2
Groundnuts Shelled		70	
Coconuts, Dessicated		15	
Copra		14	
Oil of Coconuts		57	
Cake of Coconuts		30	
VEGETABLES AND MELONS			
Tomatoes			5
Onions, Dry			3
Garlic			3
Vegetables Fresh Nes			10
Vegetables Frozen			1
FRUITS AND BERRIES			
Bananas			10
Apples			1

Pears	1
Pineapples	5
Papayas	5
Fruit Tropical Fresh Nes	5.3
Fruit Fresh Nes	5

LIVESTOCK NUMBERS

	Birth rate	Take-off rate
	%	%
Cattle		14
Sheep		29
Goats		31
Pigs		65
Chickens		186
Turkeys		87

LIVESTOCK PRODUCTS**MEAT**

	Average live weight KG or GR/AN	Average carcass weight KG or GR/AN	Carcass weight as % of live weight %
Cattle	380	190	50
Sheep	30	15	53
Goats	25	11	46
Pigs	70	45	64
Chickens	1812	1292	71
Ducks		1400	
Turkeys	1900	1500	78

EDIBLE OFFALS

	Yield per animal KG	Offals content of live weight %
Offals of Cattle, Edible	27	7.1
Offals of Sheep, Edible	1.2	
Offals of Goats, Edible	1.2	4.7
Offals of Pigs, Edible	4	5.7

SLAUGHTER FATS

	Yield per animal KG	Fats content of live weight %
Fat of Cattle	9	2.4
Fat of Goats	0.4	1.6
Fat of Pigs	3	4.3

HIDES AND SKINS

	Average fresh weight per piece	Hides content of live weight
--	-----------------------------------	---------------------------------

	KG or GR	%	
Cattle Hides, Fresh	28	7.4	
Goatskins, Fresh	2	7.9	
MILK			
	Yield per milking animal	Extraction rates	Waste of supply
	KG	%	%
Cow Milk, Whole, Fresh	1690		3
Butter of Cow Milk		4	
EGGS			
	Yield per layer	Hatching eggs as % of production	Average weight of an egg
	KG	%	GR
Hen Eggs	5	15	50
HONEY			
	Honey yield per beehive		
	KG		
Honey	17		

POLYNÉSIE FRANÇAISE

CULTURES ET PRODUITS DÉRIVÉS

	Taux d'ensemencement KG/HA	Coefficients d'extraction %	Déchets des disponibilités %
CÉRÉALES			
Blé			1
Farine de Blé		72	
Son de Blé		26	
RACINES ET TUBERCULES			
Pommes de Terre	1000		5
Manioc			5
Tubercules+Racines Nda			10
LÉGUMINEUSES SÈCHES			
Légumineuses Sèches Nda			10
CULTURES SACCHARIFÈRES			
Canne à sucre			20
Sucre Raffiné		92	
CULTURES OLÉIFÈRES			
Noix de Coco desséchées		15	
Coprah		15	
Huile de Coprah		60	
Tourteaux de Coprah		28	
LÉGUMES ET MELONS			
Tomates			5
Oignons Secs			2
Ail			2
Légumes Frais Nda			5
Légumes Surgelés			3
FRUITS ET BAIES			
Bananes			5
Oranges			3
Tang.Mand.Clément.Satsma			3
Pamplemousses+Pomelos			10
Jus de Pamplemousse		50	
Agrumes Nda			10
Pommes			5
Baies Nda			8.3
Raisins			5
Ananas			10
Jus d'Ananas		70	
Fruits Frais Nda			10
STIMULANTS ET BOISSONS			
Café Vert			5

ANIMAUX D'ÉLEVAGE

	Coefficient de natalité	Coefficient d'abattages	
	%	%	
Bovins		10	
Ovins		44	
Caprins		30	
Porcins		62	
Poules		166	
PRODUITS DE L'ÉLEVAGE			
VIANDE			
	Poids-vif moyen KG ou GR/AN	Poids moyen de la carcasse KG ou GR/AN	Poids de carcasse en % du poids-vif %
Bovins	330	157	47
Ovins	33	15	45
Caprins	33	15	45
Porcins	75	53	71
Poules	1200	900	75
Canards		1000	
ABATS COMESTIBLES			
	Rendement par animal KG	Contenu d'abats dans le poids-vif %	
Abats Comestibles, Bovins	21	6.4	
Abats Comestibles Ovins	3	9.1	
Abats Comestib de Chèvre	3	9.1	
Abats Comestibl. de Porc	3.2	4.3	
GRAISSES D'ABATTAGE			
	Rendement par animal KG	Contenu de graisses dans le poids-vif %	
Graisse de Bovins	5.6	1.7	
Graisse d'Ovins	0.4	1.2	
Graisse de Caprins	0.4	1.2	
Graisse de Porc	2.1	2.8	
CUIRS ET PEAUX			
	Poids moyen par unité fraîche KG ou GR	Contenu de peaux dans le poids-vif %	
Peaux Fraîches de Bovins	23	7.2	
Peaux Fraîches d'Ovins	2.5	7.6	
Peaux Fraîches Caprins	2.5	7.6	
LAIT			
	Rendement par femelle laitière	Coefficients d'extraction	Déchets des disponibilités

	KG	%	%
Lait de Vache, Ent, Frai	1976		5
OEUFS			
	Rendement par	Oeufs à couvrir %	Poids moyen
	pondeuse	de la production	d'un oeuf
	KG	%	GR
Oeufs de Poule	15	1	53
Oeufs Exc Oeufs de Poule	2.5		50
MIEL			
	Rendement en		
	miel par ruche		
	KG		
Miel	23		

KIRIBATI**CROPS AND DERIVED PRODUCTS**

Seeding rates	Extraction rates	Waste of supply
KG/HA	%	%

CEREALS

Milled Paddy Rice	5
-------------------	---

SUGAR CROPS

Sugar Refined	96
---------------	----

OIL-BEARING CROPS

Copra	15
-------	----

Oil of Coconuts	65
-----------------	----

Cake of Coconuts	32
------------------	----

VEGETABLES AND MELONS

Vegetables Fresh Nes	5
----------------------	---

FRUITS AND BERRIES

Bananas	5
---------	---

Fruit Tropical Fresh Nes	5
--------------------------	---

LIVESTOCK NUMBERS

Birth rate	Take-off rate
%	%

Pigs	180
------	-----

Chickens	114
----------	-----

LIVESTOCK PRODUCTS**MEAT**

Average	Average	Carcass weight as
live weight	carcass weight	% of live weight
KG or GR/AN	KG or GR/AN	%

Pigs	55	40	72
------	----	----	----

Chickens	1100	850	77
----------	------	-----	----

EDIBLE OFFALS

Yield per	Offals content
animal	of live weight
KG	%

Offals of Pigs, Edible	2.5	4.5
------------------------	-----	-----

SLAUGHTER FATS

Yield per	Fats content
animal	of live weight
KG	%

Fat of Pigs	2	3.6	
EGGS			
	Yield per	Hatching eggs as	Average weight
	layer	% of production	of an egg
	KG	%	GR
Hen Eggs	2.4	13	46

GUAM**CROPS AND DERIVED PRODUCTS**

Seeding rates	Extraction rates	Waste of supply
KG/HA	%	%

CEREALS

Milled Paddy Rice		5
-------------------	--	---

Maize	30	1
-------	----	---

Flour of Maize		75
----------------	--	----

Bran of Maize		23
---------------	--	----

ROOTS AND TUBERS

Potatoes		5
----------	--	---

Sweet Potatoes		10
----------------	--	----

Roots and Tubers Nes		10
----------------------	--	----

OIL-BEARING CROPS

Copra		15
-------	--	----

Oil of Coconuts		63
-----------------	--	----

Cake of Coconuts		32
------------------	--	----

VEGETABLES AND MELONS

Tomatoes		5
----------	--	---

Onions, Dry		5
-------------	--	---

Vegetables Fresh Nes		10
----------------------	--	----

Vegetables Dehydrated		1.9
-----------------------	--	-----

FRUITS AND BERRIES

Bananas		5
---------	--	---

Oranges		3
---------	--	---

Citrus Fruit Nes		1
------------------	--	---

Apples		2
--------	--	---

Grapes		5
--------	--	---

Mangoes		2
---------	--	---

Fruit Fresh Nes		5
-----------------	--	---

LIVESTOCK NUMBERS

Birth rate	Take-off rate
%	%

Cattle	30
--------	----

Buffaloes	7.7
-----------	-----

Goats	34
-------	----

Pigs	37
------	----

Chickens	25
----------	----

LIVESTOCK PRODUCTS**MEAT**

	Average	Average	Carcass weight as
	live weight	carcass weight	% of live weight
	KG or GR/AN	KG or GR/AN	%
Cattle	350	166	47
Buffaloes	320	150	46
Goats	33	38	115
Pigs	90	65	72
Chickens	1100	860	78
EDIBLE OFFALS			
	Yield per	Offals content	
	animal	of live weight	
	KG	%	
Offals of Cattle, Edible	22	6.3	
Offals of Buffalo, Edible	30	9.4	
Offals of Goats, Edible	3	9.1	
Offals of Pigs, Edible	2	2.2	
SLAUGHTER FATS			
	Yield per	Fats content	
	animal	of live weight	
	KG	%	
Fat of Cattle	5	1.4	
Fat of Buffalo	6	1.9	
Fat of Goats	0.4	1.2	
Fat of Pigs	2	2.2	
HIDES AND SKINS			
	Average fresh	Hides content	
	weight per piece	of live weight	
	KG or GR	%	
Cattle Hides, Fresh	20	5.7	
Buffalo Hides, Fresh	25	7.8	
Goatskins, Fresh	2.5	7.6	
EGGS			
	Yield per	Hatching eggs as	Average weight
	layer	% of production	of an egg
	KG	%	GR
Hen Eggs	9.4	3.7	45
HONEY			
	Honey yield		
	per beehive		
	KG		
Honey	37		

NAURU**CROPS AND DERIVED PRODUCTS**

Seeding rates	Extraction rates	Waste of supply
KG/HA	%	%

CEREALS

Flour of Wheat	72
----------------	----

Bran of Wheat	26
---------------	----

VEGETABLES AND MELONS

Vegetables Fresh Nes	10
----------------------	----

FRUITS AND BERRIES

Fruit Tropical Fresh Nes	5
--------------------------	---

Fruit Fresh Nes	5
-----------------	---

LIVESTOCK NUMBERS

Birth rate	Take-off rate
%	%

Pigs	82
------	----

Chickens	100
----------	-----

LIVESTOCK PRODUCTS**MEAT**

Average	Average	Carcass weight as
live weight	carcass weight	% of live weight
KG or GR/AN	KG or GR/AN	%

Pigs	45	30	66
------	----	----	----

Chickens	1100	800	72
----------	------	-----	----

EDIBLE OFFALS

Yield per	Offals content
animal	of live weight
KG	%

Offals of Pigs, Edible	2.5	5.6
------------------------	-----	-----

SLAUGHTER FATS

Yield per	Fats content
animal	of live weight
KG	%

Fat of Pigs	2	4.4
-------------	---	-----

EGGS

Yield per	Hatching eggs as	Average weight
layer	% of production	of an egg

	KG	%	GR
Hen Eggs	4	10	31

NOUVELLE-CALÉDONIE

CULTURES ET PRODUITS DÉRIVÉS

	Taux d'ensemencement KG/HA	Coefficients d'extraction %	Déchets des disponibilités %
CÉRÉALES			
Blé	80		1
Farine de Blé		72	
Son de Blé		24	
Riz usiné			2.1
Sorgho	30		3
RACINES ET TUBERCULES			
Pommes de Terre			8
Patates Douces			20
Manioc			20
Taros (Colocases)			20
Ignames			20
LÉGUMINEUSES SÈCHES			
Légumineuses Sèches Nda	80		3
CULTURES SACCHARIFÈRES			
Sucre Raffiné		93	
CULTURES OLÉIFÈRES			
Coprah		15	
Huile de Coprah		65	
Tourteaux de Coprah		29	
LÉGUMES ET MELONS			
Tomates			5
Oignons+Echalotes Frais			5
Légumes Frais Nda			10
Légumes Conserv Autres			5
Légumes Surgelés			5
FRUITS ET BAIES			
Bananes			10
Plantains			10
Agrumes Nda			5
Pommes			5
Poires			5
Fruits à Noyau Frais Nda			5
Raisins			5
Fruits Frais Nda			5
STIMULANTS ET BOISSONS			
Café Vert			1

ANIMAUX D'ÉLEVAGE

	Coefficient	Coefficient
--	-------------	-------------

	de natalité	d'abattages	
	%	%	
Bovins		18	
Ovins		44	
Caprins		57	
Porcins		42	
Poules		224	
PRODUITS DE L'ÉLEVAGE			
VIANDE			
	Poids-vif	Poids moyen	Poids de carcasse
	moyen	de la carcasse	en % du poids-vif
	KG ou GR/AN	KG ou GR/AN	%
Bovins	348	174	50
Ovins	30	16	53
Caprins	26	12	45
Porcins	108	81	75
Poules	1200	779	64
ABATS COMESTIBLES			
	Rendement	Contenu d'abats	
	par animal	dans le poids-vif	
	KG	%	
Abats Comestibles,Bovins	23	6.7	
Abats Comestibles Ovins	3	10	
Abats Comestib de Chèvre	2.4	9.1	
Abats Comestibl. de Porc	5.5	5	
GRAISSES D'ABATTAGE			
	Rendement	Contenu de graisses	
	par animal	dans le poids-vif	
	KG	%	
Graisse de Bovins	5.3	1.5	
Graisse d'Ovins	0.8	2.7	
Graisse de Caprins	0.3	1.1	
Graisse de Porc	2.6	2.4	
CUIRS ET PEAUX			
	Poids moyen par	Contenu de peaux	
	unité fraîche	dans le poids-vif	
	KG ou GR	%	
Peaux Fraîches de Bovins	20	6	
Peaux Fraîches d'Ovins	2.5	8.3	
Peaux Fraîches Caprins	2	7.5	
LAIT			
	Rendement par	Coefficients	Déchets des
	femelle laitière	d'extraction	disponibilités
	KG	%	%
Lait de Vache, Ent, Frai	600		5

OEUFS			
	Rendement par	Oeufs à couver %	Poids moyen
	pondeuse	de la production	d'un oeuf
	KG	%	GR
Oeufs de Poule	11	3.2	54
MIEL			
	Rendement en		
	miel par ruche		
	KG		
Miel	17		

VANUATU

CROPS AND DERIVED PRODUCTS

	Seeding rates	Extraction rates	Waste of supply
	KG/HA	%	%
CEREALS			
Flour of Wheat			2
Maize	50		2
ROOTS AND TUBERS			
Potatoes			3
Roots and Tubers Nes			3
OIL-BEARING CROPS			
Groundnuts in Shell			2
Coconuts			5
Copra		17	1
Oil of Coconuts		65	
Cake of Coconuts		32	
VEGETABLES AND MELONS			
Vegetables Fresh Nes			2
FRUITS AND BERRIES			
Bananas			3
Fruit Tropical Fresh Nes			3
Fruit Fresh Nes			2

LIVESTOCK NUMBERS

	Birth rate	Take-off rate
	%	%
Cattle		11
Goats		21
Pigs		83
Chickens		110

LIVESTOCK PRODUCTS

MEAT			
	Average	Average	Carcass weight as
	live weight	carcass weight	% of live weight
	KG or GR/AN	KG or GR/AN	%
Cattle	448	215	48
Goats	22	10	45
Pigs	74	51	68
Chickens	1300	1000	76
Horses	300	150	50

EDIBLE OFFALS

	Yield per	Offals content
	animal	of live weight
	KG	%
Offals of Cattle, Edible	29	6.6
Offals of Goats, Edible	2	9.1
Offals of Pigs, Edible	4	5.4

SLAUGHTER FATS

	Yield per	Fats content
	animal	of live weight
	KG	%
Fat of Cattle	7.9	1.8
Fat of Goats	0.5	2.3
Fat of Pigs	2	2.7

HIDES AND SKINS

	Average fresh	Hides content
	weight per piece	of live weight
	KG or GR	%
Cattle Hides, Fresh	34	7.6
Goatskins, Fresh	2.2	10
Horse Hides, Fresh	25	8.3

MILK

	Yield per	Extraction rates	Waste of supply
	milking animal		
	KG	%	%
Cow Milk, Whole, Fresh	201		5

EGGS

	Yield per	Hatching eggs as	Average weight
	layer	% of production	of an egg
	KG	%	GR
Hen Eggs	4	7.3	40

NEW ZEALAND**CROPS AND DERIVED PRODUCTS**

	Seeding rates	Extraction rates	Waste of supply
	KG/HA	%	%
CEREALS			
Wheat	120		0
Flour of Wheat		78	
Bran of Wheat		22	
Barley	130		0
Malt of Barley		80	
Maize	18		0
Germ of Maize		8	
Flour of Maize		70	
Bran of Maize		5	
Oil of Maize		44	
Cake of Maize		53	
Maize Gluten		10	
Starch of Maize		70	
Oats	110		1
Oats, Rolled		57	
Bran of Oats		25	
Cereals Nes	150		
ROOTS AND TUBERS			
Potatoes	3500		2
Flour of Potatoes		25	
Potatoes, frozen		100	
Sweet Potatoes	2200		
PULSES			
Beans, Dry	110		5
Peas, Dry	250		5
Flour of Pulses		80	
Bran of Pulses		20	
SUGAR CROPS			
Sugar Refined		92	
OIL-BEARING CROPS			
Prepared Groundnuts		90	
Oil of Coconuts		59	
Cake of Coconuts		37	
Linseed	70		2
Oil of Linseed		35	
Cake of Linseed		62	
VEGETABLES AND MELONS			
Cabbages			5
Asparagus			5

Lettuce	5
Spinach	5
Tomatoes	5
Tomatojuice Single-Stren	75
Tomato Paste	17
Peeled Tomatoes	80
Cauliflower	5
Pumpkins, Squash, Gourds	5
Cucumbers and Gherkins	5
Onions+Shallots, Green	5
Leeks and Oth.Alliac.Veg	5
Carrots	5
Sweet Corn Frozen	100
Sweet Corn Prep. or Pres	100
Mushrooms	5
Vegetables Fresh Nes	5
Vegetables Dehydrated	10
Vegetables Prepared Nes	84
Vegetables Frozen	85
Veg. in Temp Preservativ	80
Watermelons	5
Cantaloupes+Oth Melons	5
FRUITS AND BERRIES	
Bananas	5
Oranges	5
Tang.Mand.Clement.Satsma	5
Lemons and Limes	5
Grapefruit and Pomelo	5
Grapefruitjuice Sing-Str	70
Citrus Fruit Nes	5
Apples	5
Ferm. Beverages Exc Wine	35
Applejuice Single Streng	70
Pears	5
Quinces	5
Apricots	5
Cherries	5
Peaches and Nectarines	5
Plums	5
Stone Fruit Nes, Fresh	5
Strawberries	5
Raspberries	5
Gooseberries	5.1
Currants	5
Wine	75
Avocados	5
Pineapples	5
Dates	5
Fruit Tropical Fresh Nes	5
Fruit Fresh Nes	5
STIMULANTS AND BEVERAGES	
Coffee Roasted	80

Cocoa Paste	80	
Cocoa Husks+Shell	20	
Cocoa Butter	47	
Cocoa Powder and Cake	53	
Chocolate Products Nes	470	
Hops		5

LIVESTOCK NUMBERS

	Birth rate	Take-off rate
	%	%
Cattle	90	43
Sheep	110	68
Goats	85	50
Pigs	1698	199
Chickens		502
Turkeys		329

LIVESTOCK PRODUCTS**MEAT**

	Average live weight KG or GR/AN	Average carcass weight KG or GR/AN	Carcass weight as % of live weight %
Cattle	340	170	50
Sheep	34	17	50
Goats	23	11	50
Pigs	86	62	72
Chickens	1820	1370	75
Ducks		2150	
Geese		4000	
Turkeys	4729	3920	83
Horses	520	260	50

EDIBLE OFFALS

	Yield per animal KG	Offals content of live weight %
Offals of Cattle, Edible	39	11
Offals of Sheep, Edible	2	6.2
Offals of Goats, Edible	2	8.8
Offals of Pigs, Edible	3	3.6
Offals of Horse	15	3

SLAUGHTER FATS

	Yield per animal KG	Fats content of live weight %
Fat of Cattle	15	4.2
Fat of Sheep	1	3.1

Fat of Goats	1	4.4	
Fat of Pigs	2.2	2.6	
HIDES AND SKINS			
	Average fresh	Hides content	
	weight per piece	of live weight	
	KG or GR	%	
Cattle Hides, Fresh	18	5.1	
Sheepskins, Fresh	3.1	9.1	
Goatskins, Fresh	2	8.8	
Horse Hides, Fresh	25	4.8	
MILK			
	Yield per	Extraction rates	Waste of supply
	milking animal		
	KG	%	%
Cow Milk, Whole, Fresh	3000		1
Cream, Fresh		11	
Butter of Cow Milk		6.1	
Whole Milk,Condensed		20	
Whole Milk, Evaporated		45	
Dry Whole Cow Milk		14	
Cheese (Whole Cow Milk)		9	
EGGS			
	Yield per	Hatching eggs as	Average weight
	layer	% of production	of an egg
	KG	%	GR
Hen Eggs	17	12	56
Eggs Excl Hen	8.7		
WOOL			
	Yield per	Clean yield of	
	sheep shorn	greasy wool	
	KG	%	
Wool, Greasy	5.4	74	
HONEY			
	Honey yield		
	per beehive		
	KG		
Honey	31		

NIUE**CROPS AND DERIVED PRODUCTS**

Seeding rates	Extraction rates	Waste of supply
KG/HA	%	%

ROOTS AND TUBERS

Sweet Potatoes	10
Cassava	19
Taro (Coco Yam)	20
Yams	20

VEGETABLES AND MELONS

Vegetables Fresh Nes	20
----------------------	----

FRUITS AND BERRIES

Bananas	10
Lemons and Limes	10
Fruit Tropical Fresh Nes	5
Fruit Fresh Nes	5

LIVESTOCK NUMBERS

Birth rate	Take-off rate
%	%

Cattle	10
Pigs	44
Chickens	150

LIVESTOCK PRODUCTS**MEAT**

	Average live weight KG or GR/AN	Average carcass weight KG or GR/AN	Carcass weight as % of live weight %
Cattle	400	200	50
Pigs	99	65	65
Chickens	1279	930	72

EDIBLE OFFALS

	Yield per animal KG	Offals content of live weight %
Offals of Cattle, Edible	13	3.3
Offals of Pigs, Edible	4.3	4.3

SLAUGHTER FATS

Yield per	Fats content
-----------	--------------

	animal	of live weight	
	KG	%	
Fat of Cattle	6	1.5	
Fat of Pigs	4.3	4.3	
HIDES AND SKINS			
	Average fresh weight per piece	Hides content of live weight	
	KG or GR	%	
Cattle Hides, Fresh	28	7.2	
MILK			
	Yield per milking animal	Extraction rates	Waste of supply
	KG	%	%
Cow Milk, Whole, Fresh	714		5
EGGS			
	Yield per layer	Hatching eggs as % of production	Average weight of an egg
	KG	%	GR
Hen Eggs	4	8.9	40
HONEY			
	Honey yield per beehive		
	KG		
Honey	7.5		

PAPUA NEW GUINEA**CROPS AND DERIVED PRODUCTS**

	Seeding rates	Extraction rates	Waste of supply
	KG/HA	%	%
CEREALS			
Flour of Wheat		85	1
Bran of Wheat		13	
Rice, Paddy	80		2
Milled Paddy Rice		63	
Bran of Rice		8	
Maize	35		1
Flour of Maize		75	
Bran of Maize		23	
Sorghum	20		2
Flour of Sorghum		80	
Bran of Sorghum		17	
ROOTS AND TUBERS			
Potatoes	800		5
Sweet Potatoes			15
Cassava			15
Taro (Coco Yam)			20
Yams			20
Roots and Tubers Nes			19
PULSES			
Pulses Nes	80		8
SUGAR CROPS			
Cane Sugar		11	
Sugar Refined		92	
Molasses		4.5	
Bagasse		25	
OIL-BEARING CROPS			
Groundnuts in Shell	60		2
Coconuts			2
Coconuts, Dessicated		30	
Copra		20	
Oil of Coconuts		65	
Cake of Coconuts		33	
Palm Kernels		6.1	
Oil of Palm		23	1
Oil of Palm Kernels		40	1.1
Cake of Palm Kernels		55	
VEGETABLES AND MELONS			
Tomatoes			5
Pumpkins, Squash, Gourds			3
Beans, Green			3

Green Corn (Maize)	14		
Vegetables Fresh Nes	5		
FRUITS AND BERRIES			
Bananas	10		
Pineapples	15		
Fruit Tropical Fresh Nes	10		
Fruit Fresh Nes	10		
LIVESTOCK NUMBERS			
	Birth rate	Take-off rate	
	%	%	
Cattle	13		
Sheep	25		
Goats	24		
Pigs	91		
Chickens	164		
Turkeys	100		
LIVESTOCK PRODUCTS			
MEAT			
	Average	Average	Carcass weight as
	live weight	carcass weight	% of live weight
	KG or GR/AN	KG or GR/AN	%
Cattle	300	150	50
Sheep	33	15	45
Goats	33	15	45
Pigs	45	30	66
Chickens	1200	900	75
Ducks		1000	
Turkeys	1700	1300	76
Horses	320	150	46
EDIBLE OFFALS			
	Yield per	Offals content	
	animal	of live weight	
	KG	%	
Offals of Cattle, Edible	25	8.3	
Offals of Sheep, Edible	3	9.1	
Offals of Goats, Edible	3	9.1	
Offals of Pigs, Edible	2	4.4	
SLAUGHTER FATS			
	Yield per	Fats content	
	animal	of live weight	
	KG	%	
Fat of Cattle	6	2	
Fat of Sheep	0.4	1.2	
Fat of Goats	0.4	1.2	
Fat of Pigs	2	4.4	

HIDES AND SKINS

	Average fresh weight per piece KG or GR	Hides content of live weight %
Cattle Hides, Fresh	25	8.3
Sheepskins, Fresh	2.5	7.6
Goatskins, Fresh	2.5	7.6
Horse Hides, Fresh	25	7.8

MILK

	Yield per milking animal KG	Extraction rates %	Waste of supply %
Cow Milk, Whole, Fresh	100		5
Goat Milk	27		

EGGS

	Yield per layer KG	Hatching eggs as % of production %	Average weight of an egg GR
Hen Eggs	3	9.5	45
Eggs Excl Hen	5		

TONGA			
CROPS AND DERIVED PRODUCTS			
	Seeding rates	Extraction rates	Waste of supply
	KG/HA	%	%
CEREALS			
Flour of Wheat			2
Rice, Husked			2
ROOTS AND TUBERS			
Potatoes			5
Sweet Potatoes			14
Cassava			14
Cassava Dried		25	
Taro (Coco Yam)			10
Yams			10
Roots and Tubers Nes			10
SUGAR CROPS			
Sugar Refined		92	
OIL-BEARING CROPS			
Groundnuts in Shell	80		3
Groundnuts Shelled		75	
Oil of Groundnuts		48	
Cake of Groundnuts		50	
Coconuts			5
Coconuts, Dessicated		20	
Copra		15	
Oil of Coconuts		69	
Cake of Coconuts		27	
VEGETABLES AND MELONS			
Tomatoes			10
Onions+Shallots, Green			5
Vegetables Fresh Nes			10
Watermelons			5
FRUITS AND BERRIES			
Bananas			3
Plantains			3
Oranges			5
Lemons and Limes			5
Apples			5
Fruit Tropical Fresh Nes			5
Fruit Fresh Nes			5
LIVESTOCK NUMBERS			
	Birth rate	Take-off rate	
	%	%	

	Cattle	14		
	Goats	14		
	Pigs	38		
	Chickens	112		
LIVESTOCK PRODUCTS				
MEAT				
	Average	Average	Carcass weight as	
	live weight	carcass weight	% of live weight	
	KG or GR/AN	KG or GR/AN	%	
	Cattle	356	190	53
	Goats	33	15	45
	Pigs	73	44	59
	Chickens	1143	816	71
EDIBLE OFFALS				
	Yield per	Offals content		
	animal	of live weight		
	KG	%		
	Offals of Cattle, Edible	33	9.4	
	Offals of Goats, Edible	3	9.1	
	Offals of Pigs, Edible	2.9	3.9	
SLAUGHTER FATS				
	Yield per	Fats content		
	animal	of live weight		
	KG	%		
	Fat of Cattle	6	1.7	
	Fat of Goats	0.5	1.5	
	Fat of Pigs	4.4	6	
HIDES AND SKINS				
	Average fresh	Hides content		
	weight per piece	of live weight		
	KG or GR	%		
	Cattle Hides, Fresh	28	7.9	
	Goatskins, Fresh	2.5	7.6	
MILK				
	Yield per	Extraction rates	Waste of supply	
	milking animal			
	KG	%	%	
	Cow Milk, Whole, Fresh	989	2	
EGGS				
	Yield per	Hatching eggs as	Average weight	
	layer	% of production	of an egg	
	KG	%	GR	
	Hen Eggs	4	8.2	24

HONEY	
Honey yield	
per beehive	
KG	
Honey	18

TUVALU

CROPS AND DERIVED PRODUCTS

	Seeding rates KG/HA	Extraction rates %	Waste of supply %
--	------------------------	-----------------------	----------------------

CEREALS

Milled/Husked Rice		85	
--------------------	--	----	--

Bran of Rice		15	
--------------	--	----	--

ROOTS AND TUBERS

Roots and Tubers Nes			5
----------------------	--	--	---

SUGAR CROPS

Sugar Refined		96	
---------------	--	----	--

OIL-BEARING CROPS

Copra		13	
-------	--	----	--

Oil of Coconuts		65	
-----------------	--	----	--

Cake of Coconuts		32	
------------------	--	----	--

VEGETABLES AND MELONS

Vegetables Fresh Nes			10
----------------------	--	--	----

FRUITS AND BERRIES

Bananas			5
---------	--	--	---

LIVESTOCK NUMBERS

	Birth rate %	Take-off rate %
--	-----------------	--------------------

Pigs		23
------	--	----

Chickens		136
----------	--	-----

LIVESTOCK PRODUCTS

MEAT

	Average live weight KG or GR/AN	Average carcass weight KG or GR/AN	Carcass weight as % of live weight %
--	---------------------------------------	--	--

Pigs	45	24	54
------	----	----	----

Chickens	1300	813	62
----------	------	-----	----

EDIBLE OFFALS

	Yield per animal KG	Offals content of live weight %
--	---------------------------	---------------------------------------

Offals of Pigs, Edible	1.4	3.2
------------------------	-----	-----

SLAUGHTER FATS

	Yield per	Fats content
--	-----------	--------------

	animal	of live weight	
	KG	%	
Fat of Pigs	2.1	4.6	
EGGS			
	Yield per	Hatching eggs as	Average weight
	layer	% of production	of an egg
	KG	%	GR
Hen Eggs	1.7	8.3	40

SAMOA**CROPS AND DERIVED PRODUCTS**

Seeding rates

Extraction rates

Waste of supply

KG/HA

%

%

CEREALS

Flour of Wheat

1

SUGAR CROPS

Sugar Refined

92

OIL-BEARING CROPS

Coconuts

15

Coconuts, Dessicated

17

Copra

20

Oil of Coconuts

42

Cake of Coconuts

27

VEGETABLES AND MELONS

Green Corn (Maize)

2

Vegetables Fresh Nes

5

FRUITS AND BERRIES

Bananas

555

15

Citrus Fruit Nes

306

15

Mangoes

150

20

Avocados

150

20

Pineapples

6666

15

Papayas

15

Fruit Tropical Fresh Nes

5

STIMULANTS AND BEVERAGES

Cocoa Paste

80

Cocoa Husks+Shell

20

Cocoa Butter

47

Cocoa Powder and Cake

53

LIVESTOCK NUMBERS

Birth rate

Take-off rate

%

%

Cattle

20

Pigs

57

Chickens

89

LIVESTOCK PRODUCTS**MEAT**

Average

Average

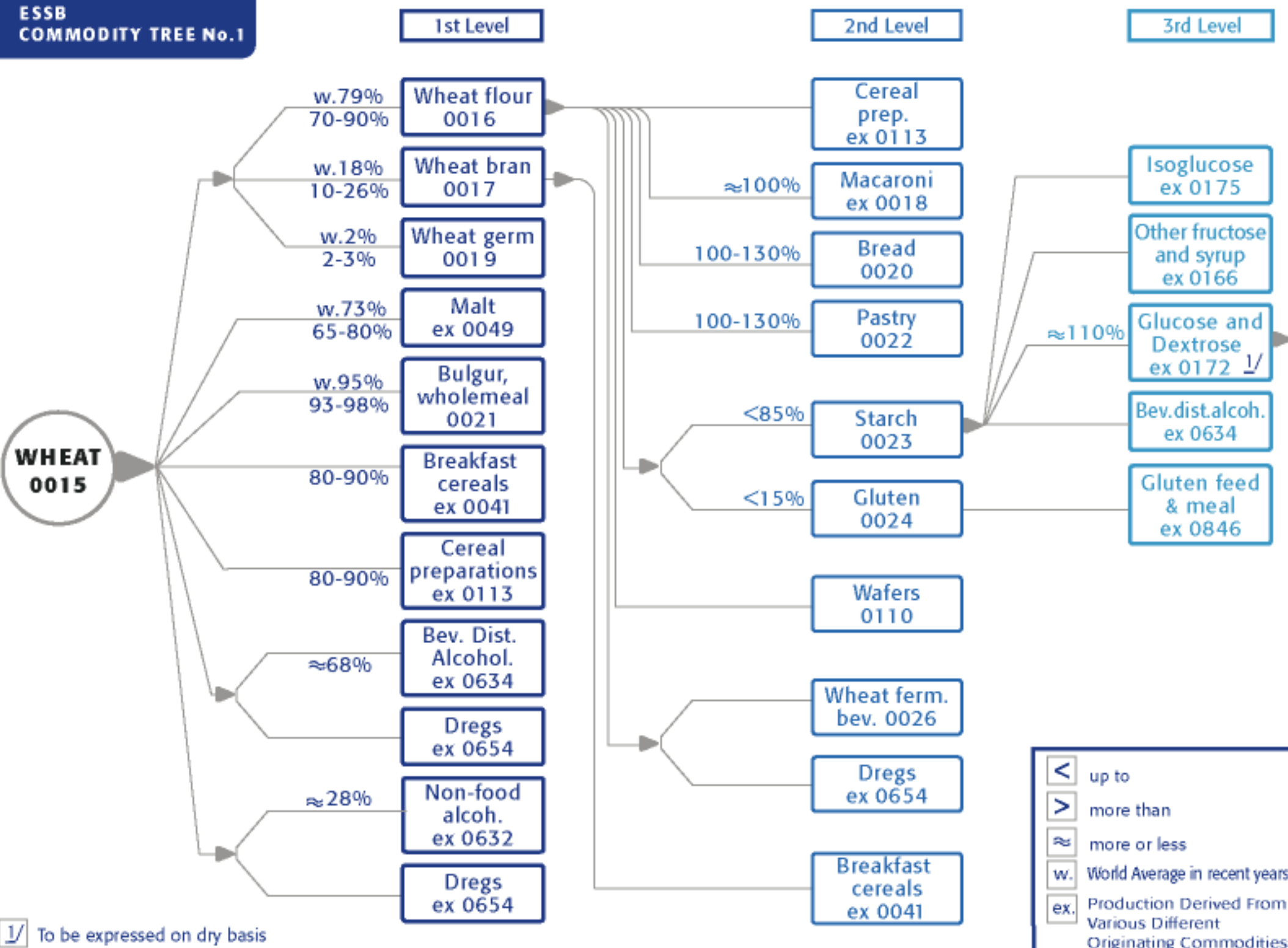
Carcass weight as

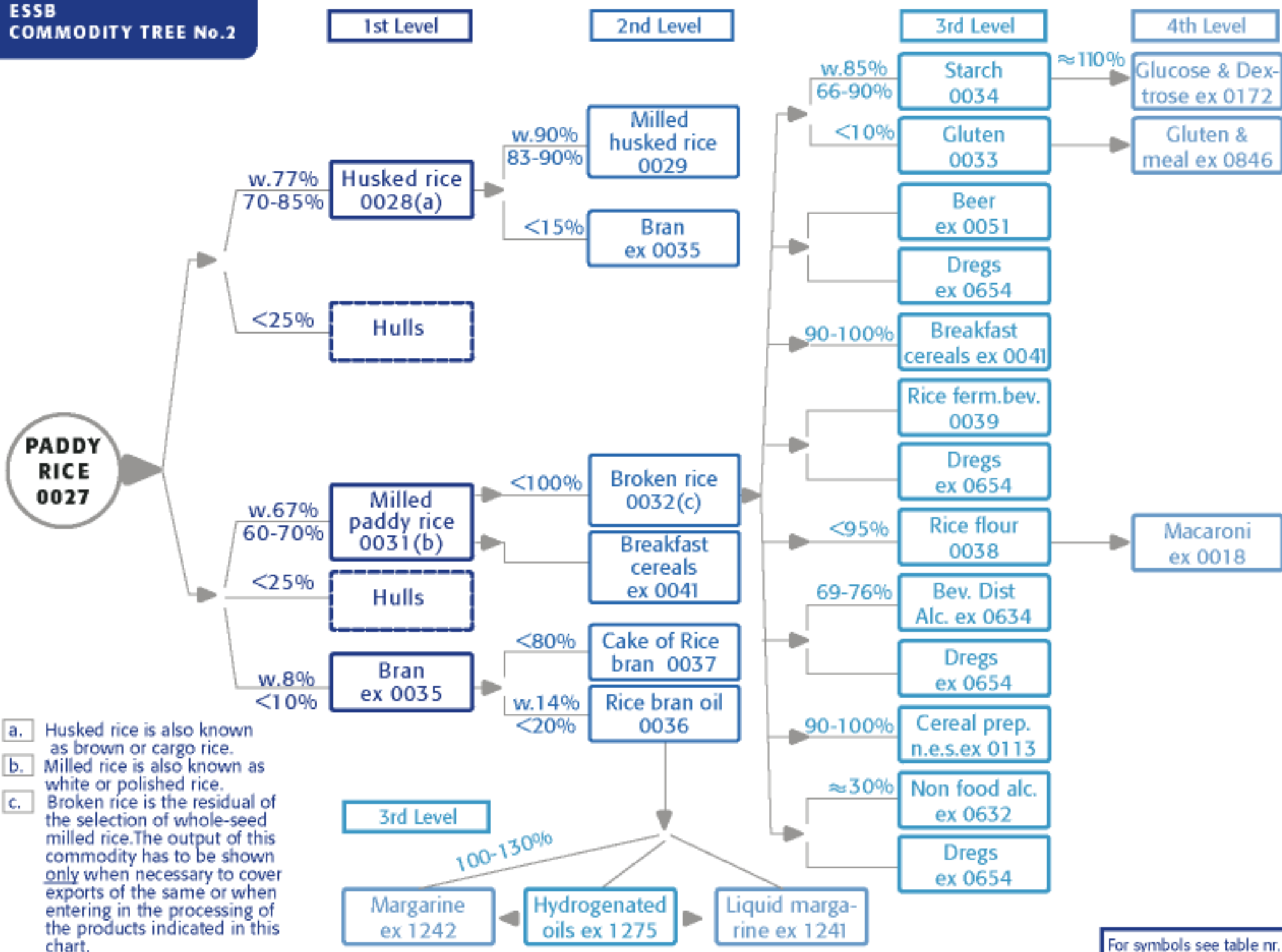
live weight

carcass weight

% of live weight

	KG or GR/AN	KG or GR/AN	%
Cattle	320	148	46
Pigs	48	35	72
Chickens	1200	781	65
EDIBLE OFFALS			
	Yield per animal	Offals content of live weight	
	KG	%	
Offals of Cattle, Edible	25	7.8	
Offals of Pigs, Edible	2.5	5.2	
SLAUGHTER FATS			
	Yield per animal	Fats content of live weight	
	KG	%	
Fat of Cattle	7	2.2	
Fat of Pigs	2	4.2	
HIDES AND SKINS			
	Average fresh weight per piece	Hides content of live weight	
	KG or GR	%	
Cattle Hides, Fresh	28	9	
MILK			
	Yield per milking animal	Extraction rates	Waste of supply
	KG	%	%
Cow Milk, Whole, Fresh	1000		5
EGGS			
	Yield per layer	Hatching eggs as % of production	Average weight of an egg
	KG	%	GR
Hen Eggs	5	11	46
HONEY			
	Honey yield per beehive		
	KG		
Honey	36		

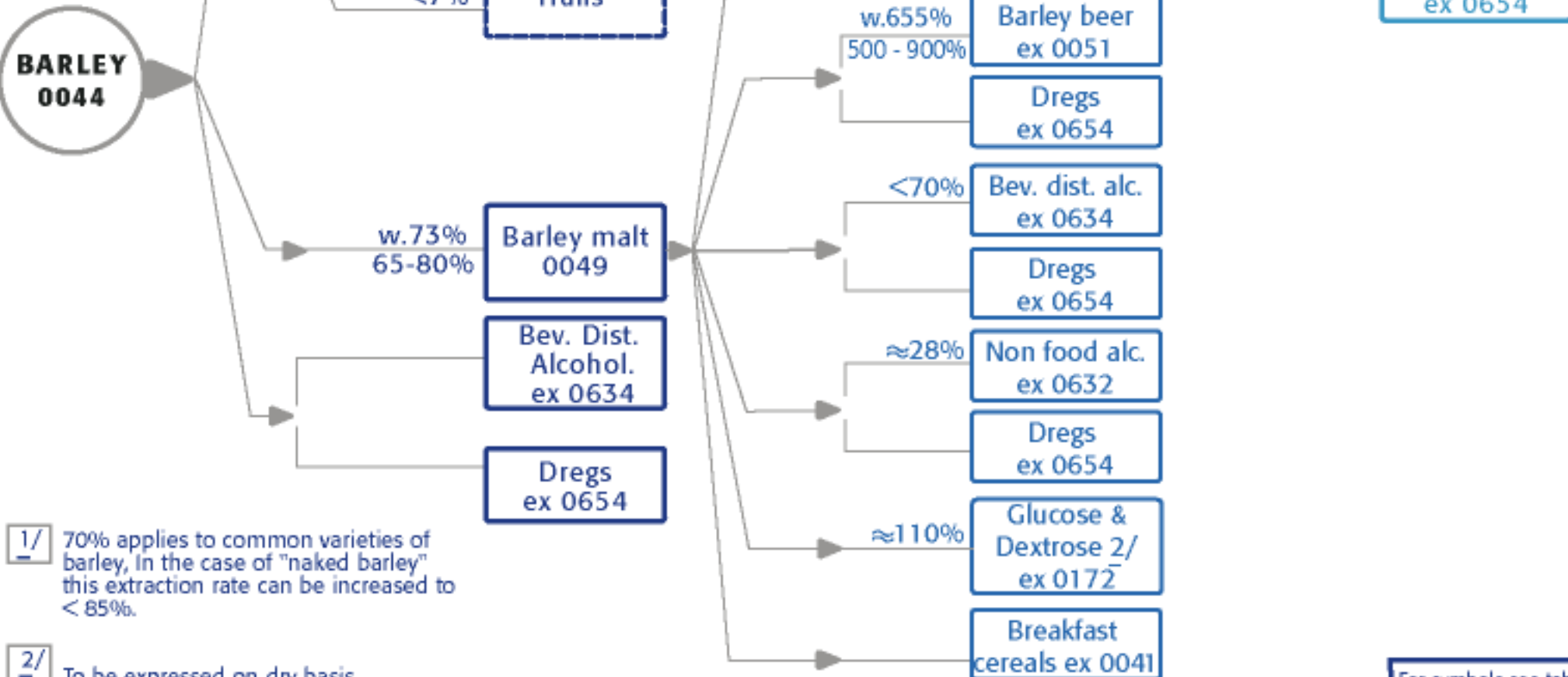


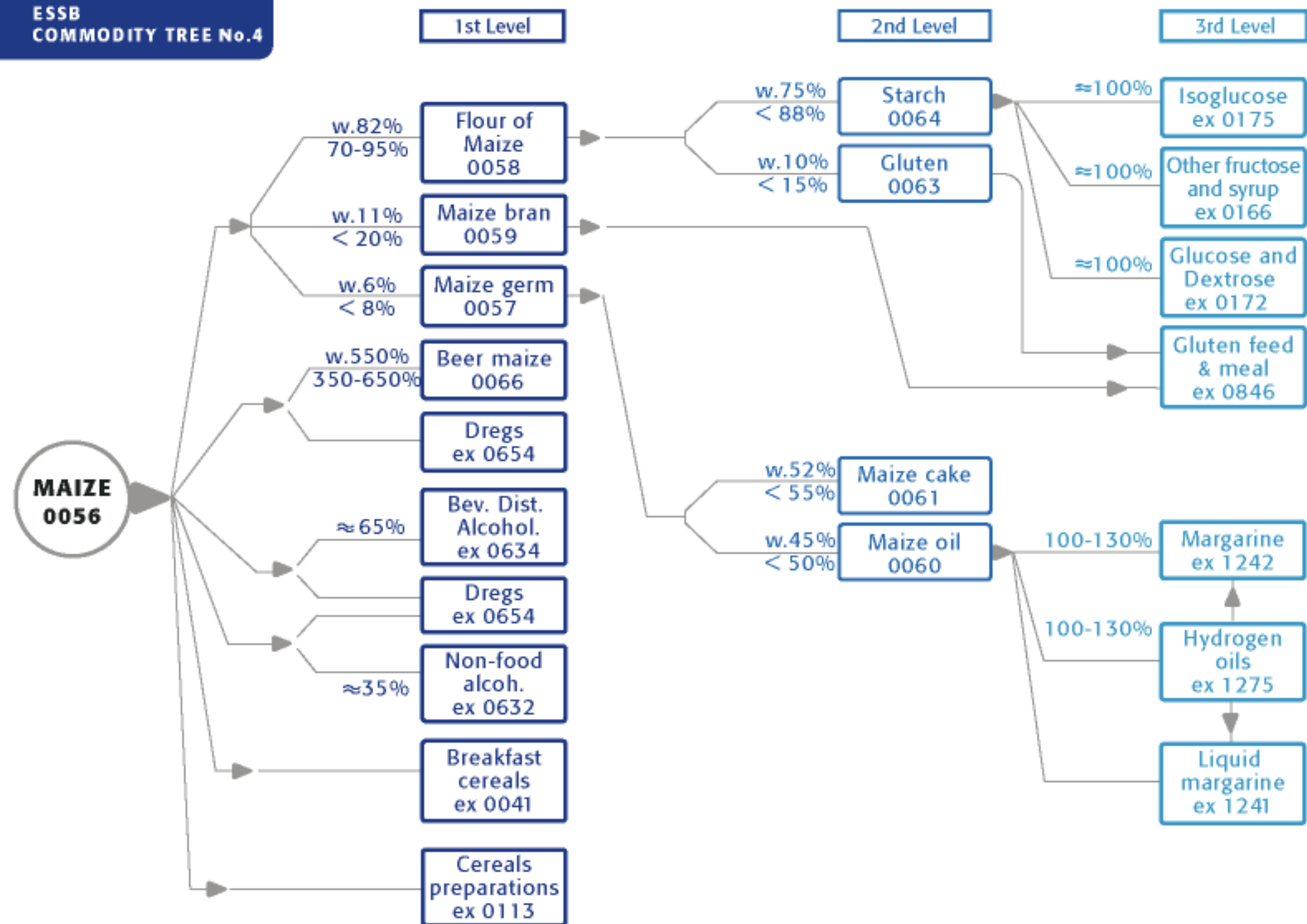


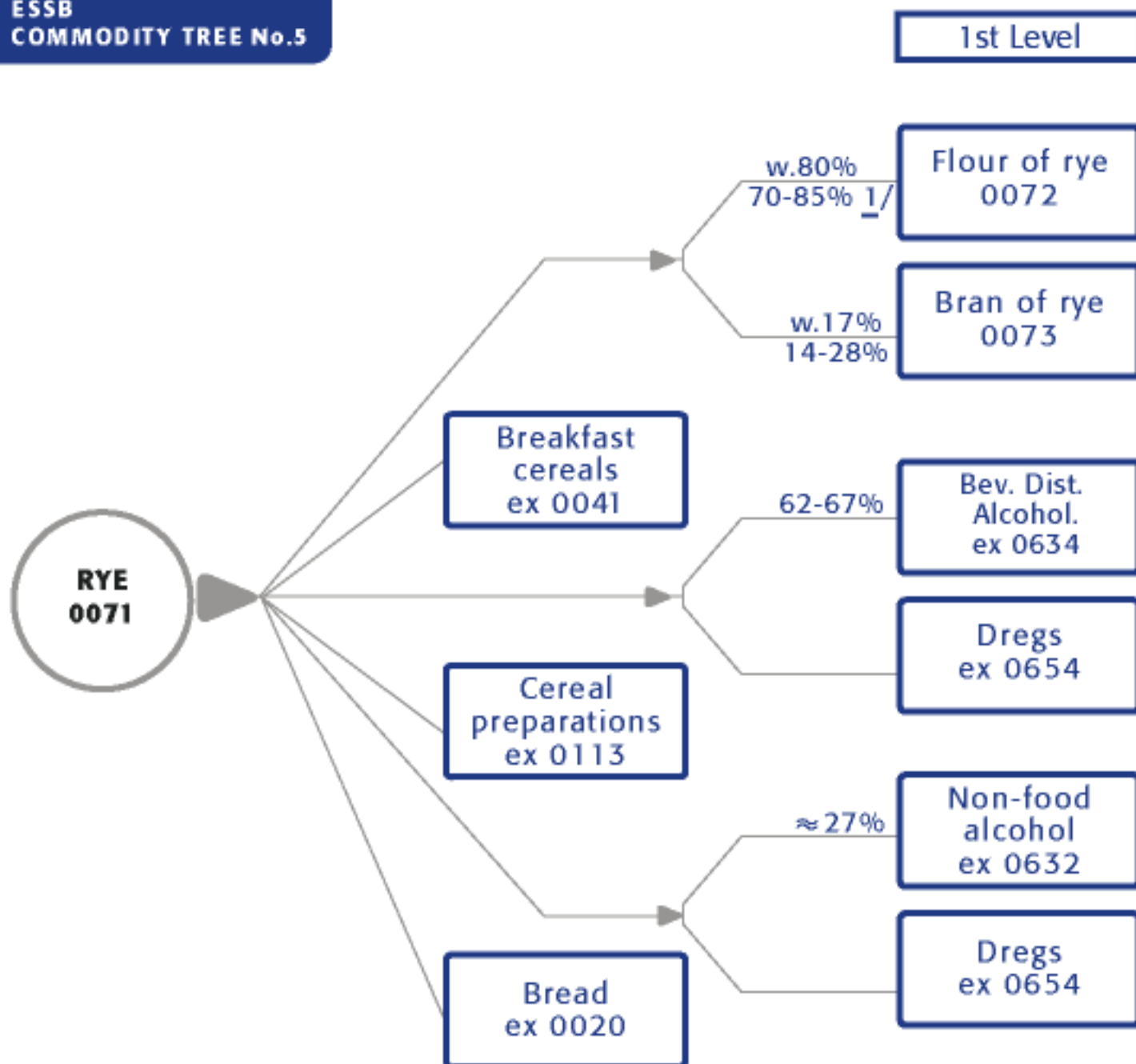
1st Level

2nd Level

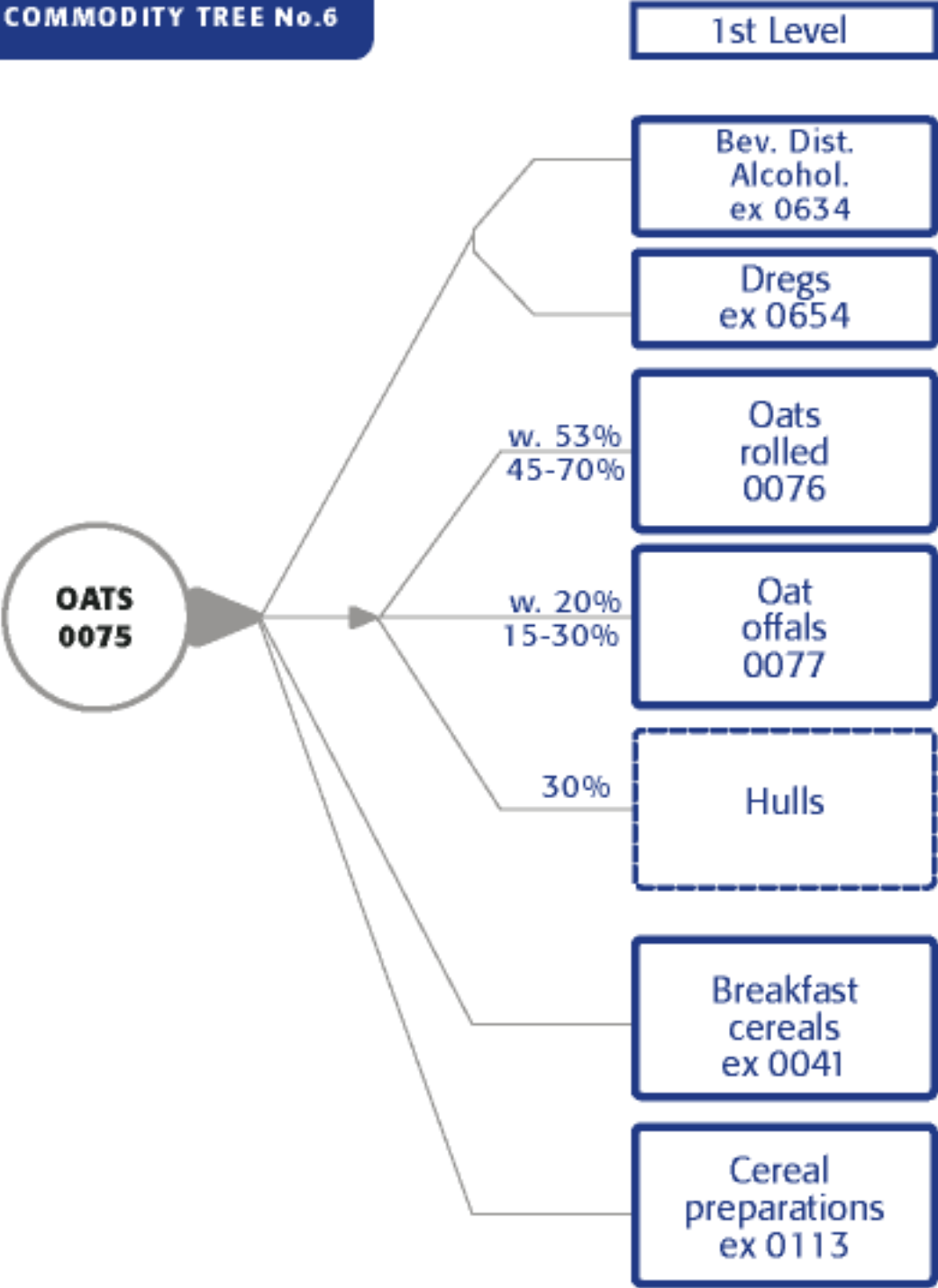
3rd Level

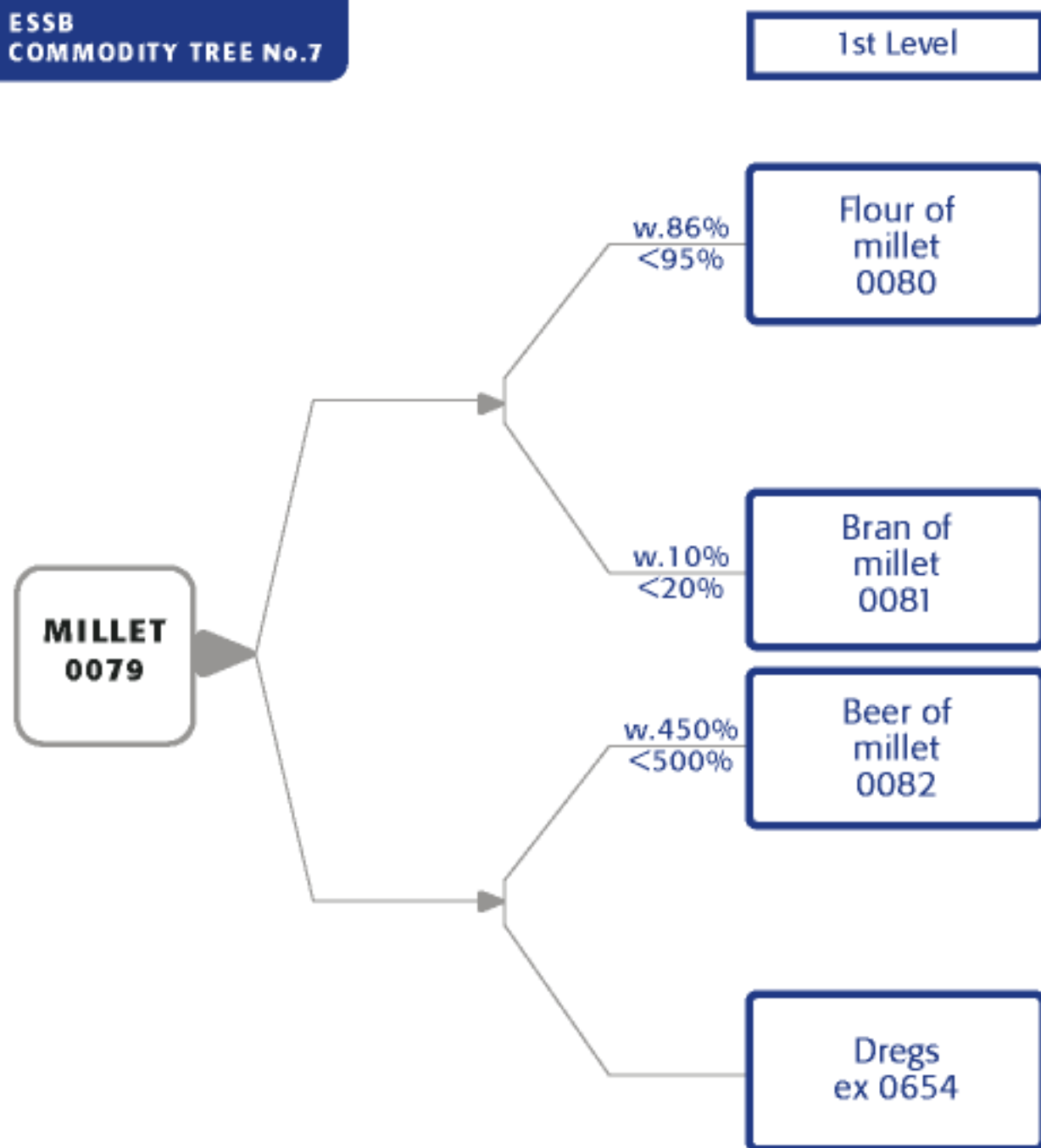


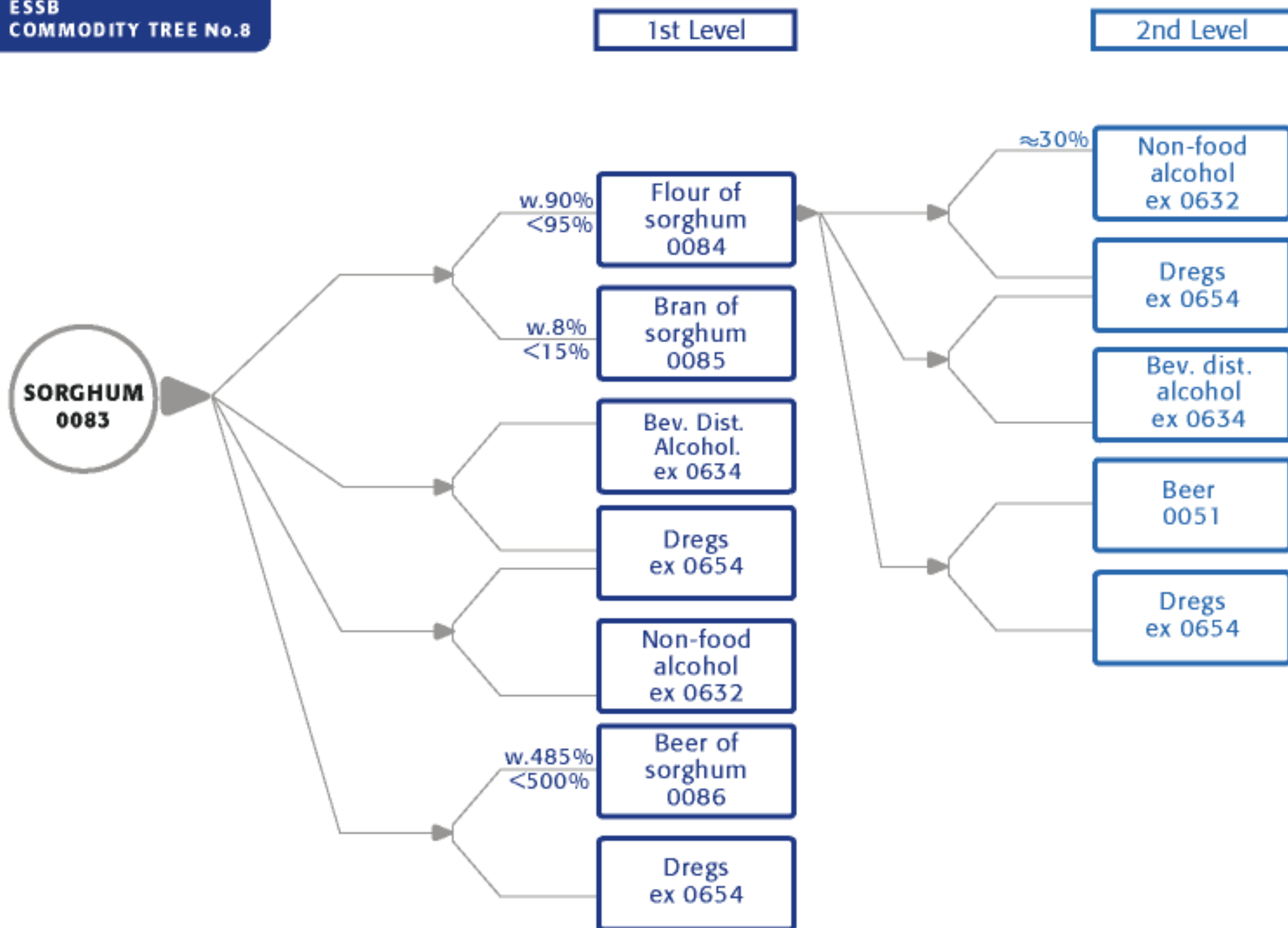




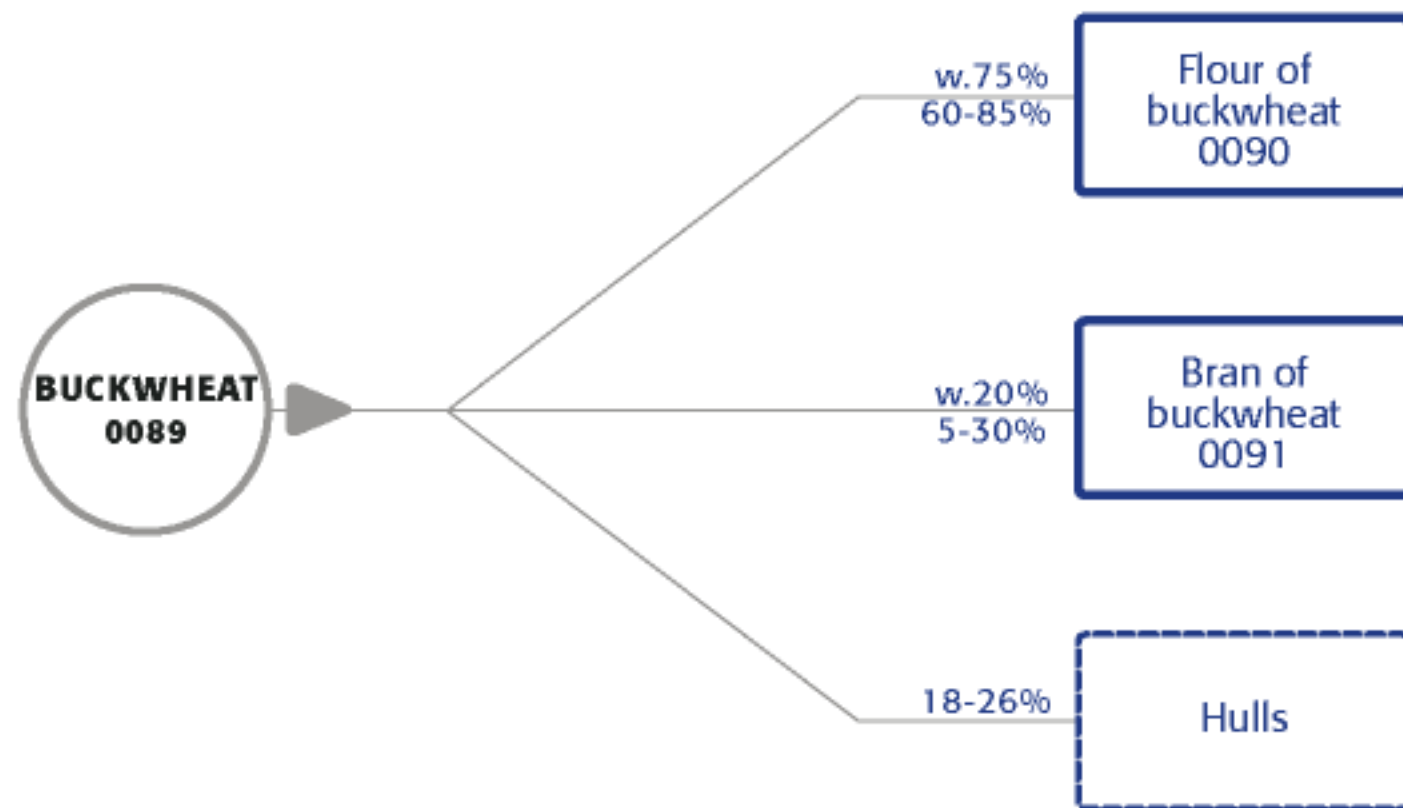
1/ In the case of a few countries producing wholemeal the extraction rate can reach 95%.



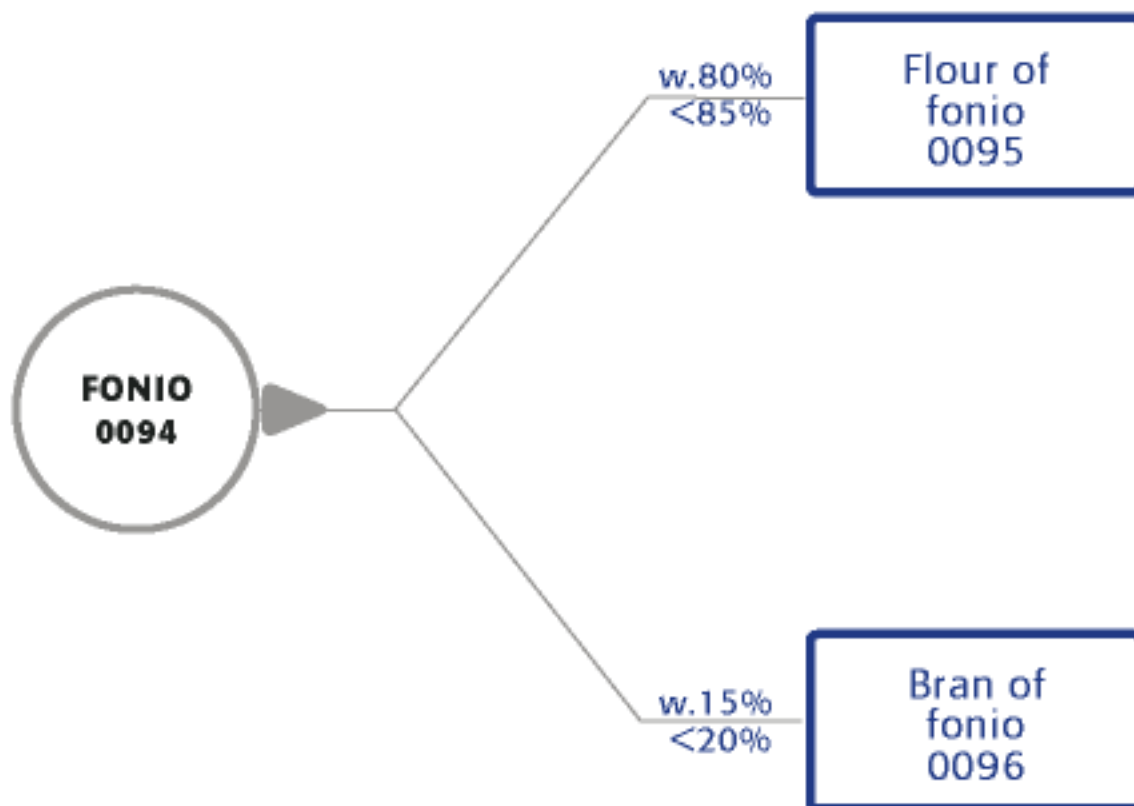




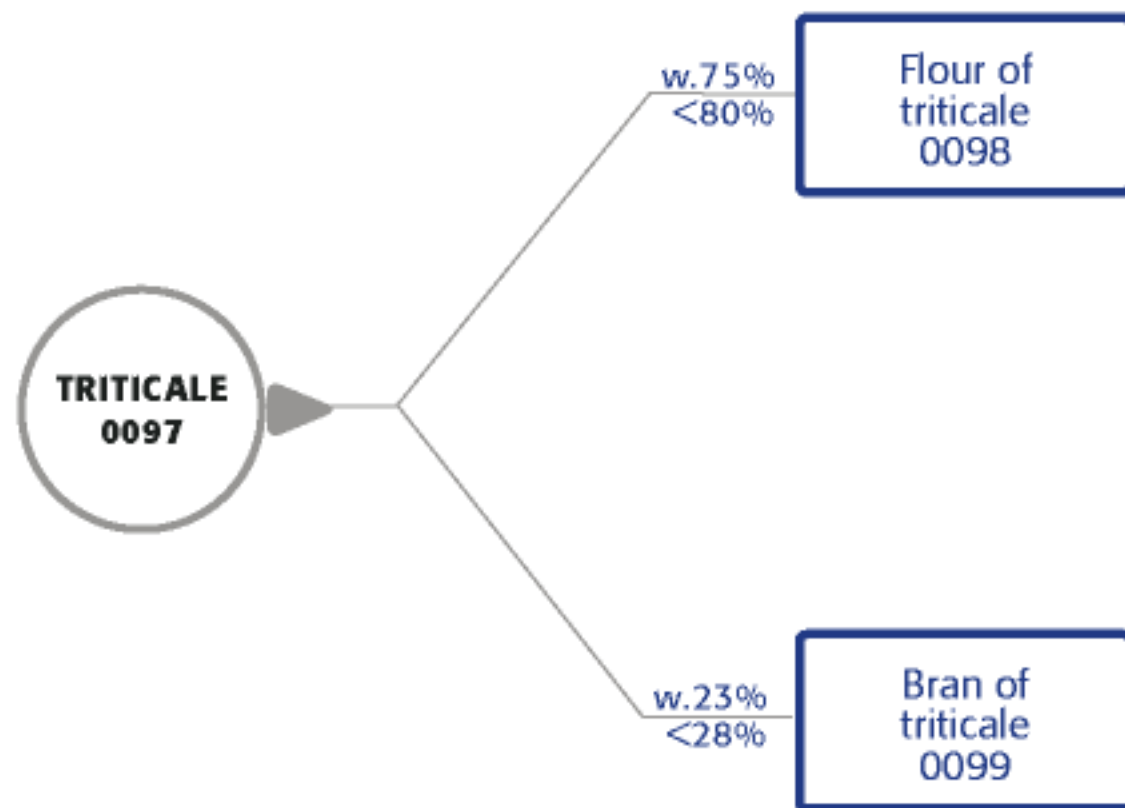
1st Level



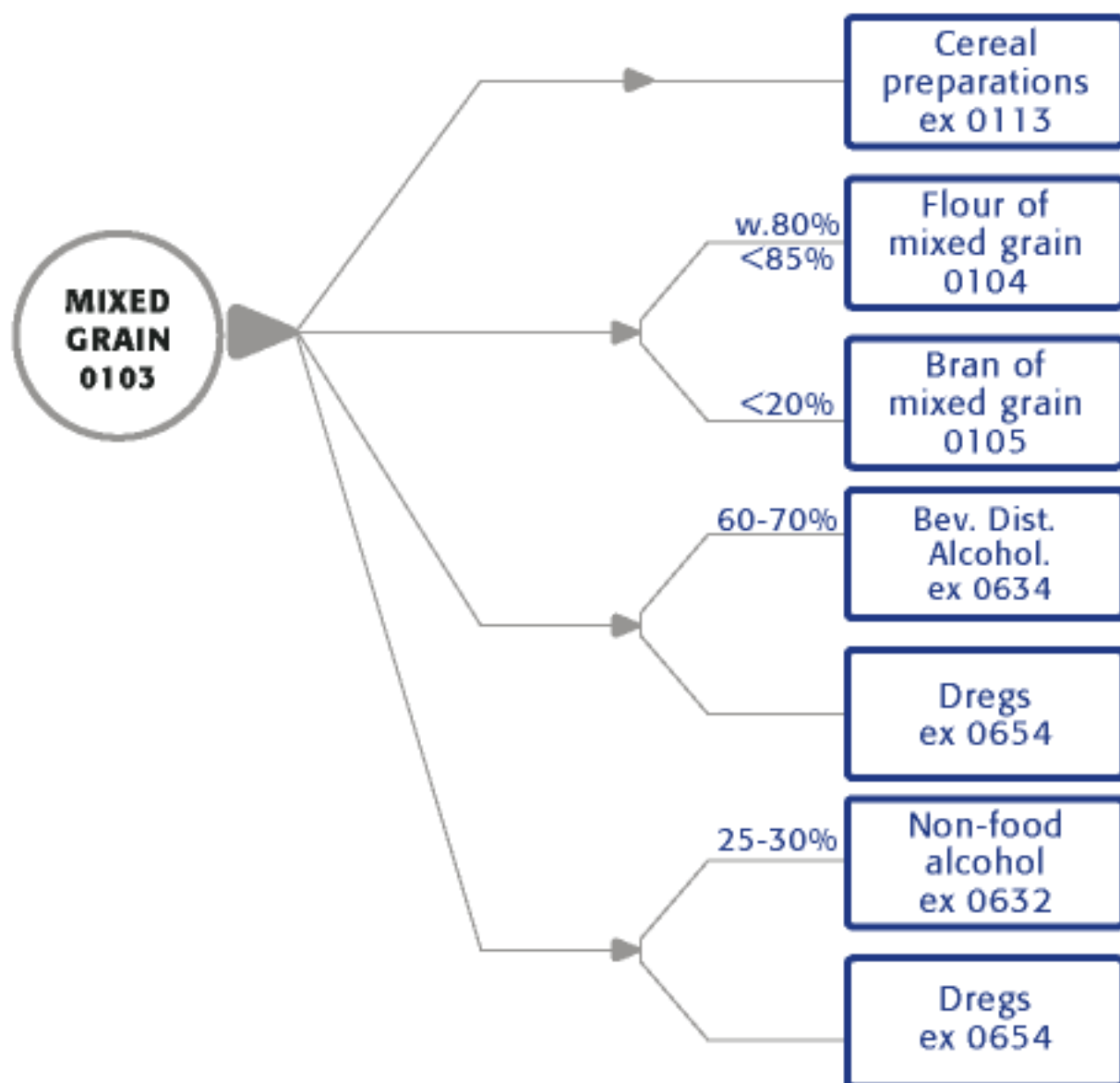
1st Level



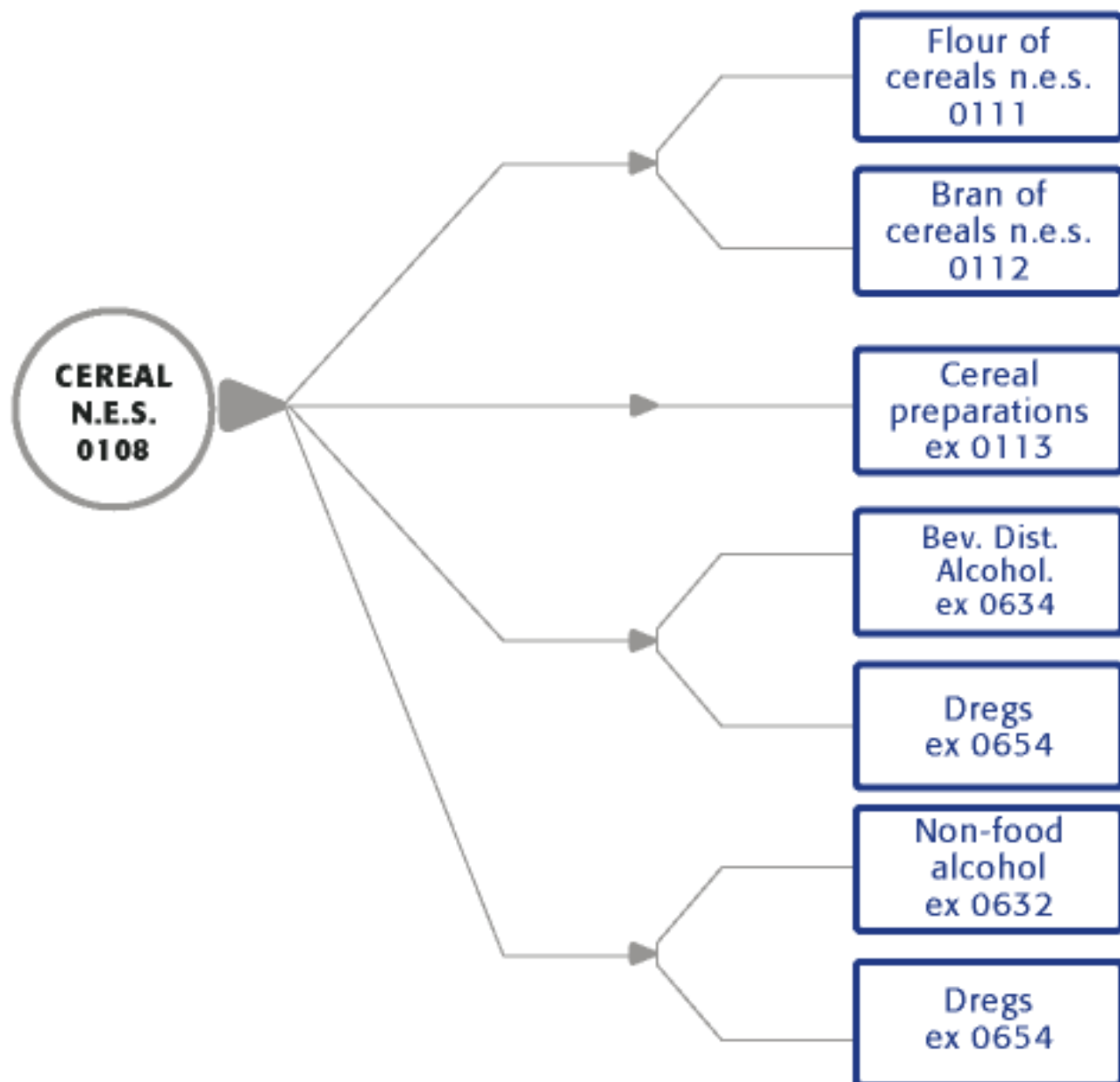
1st Level

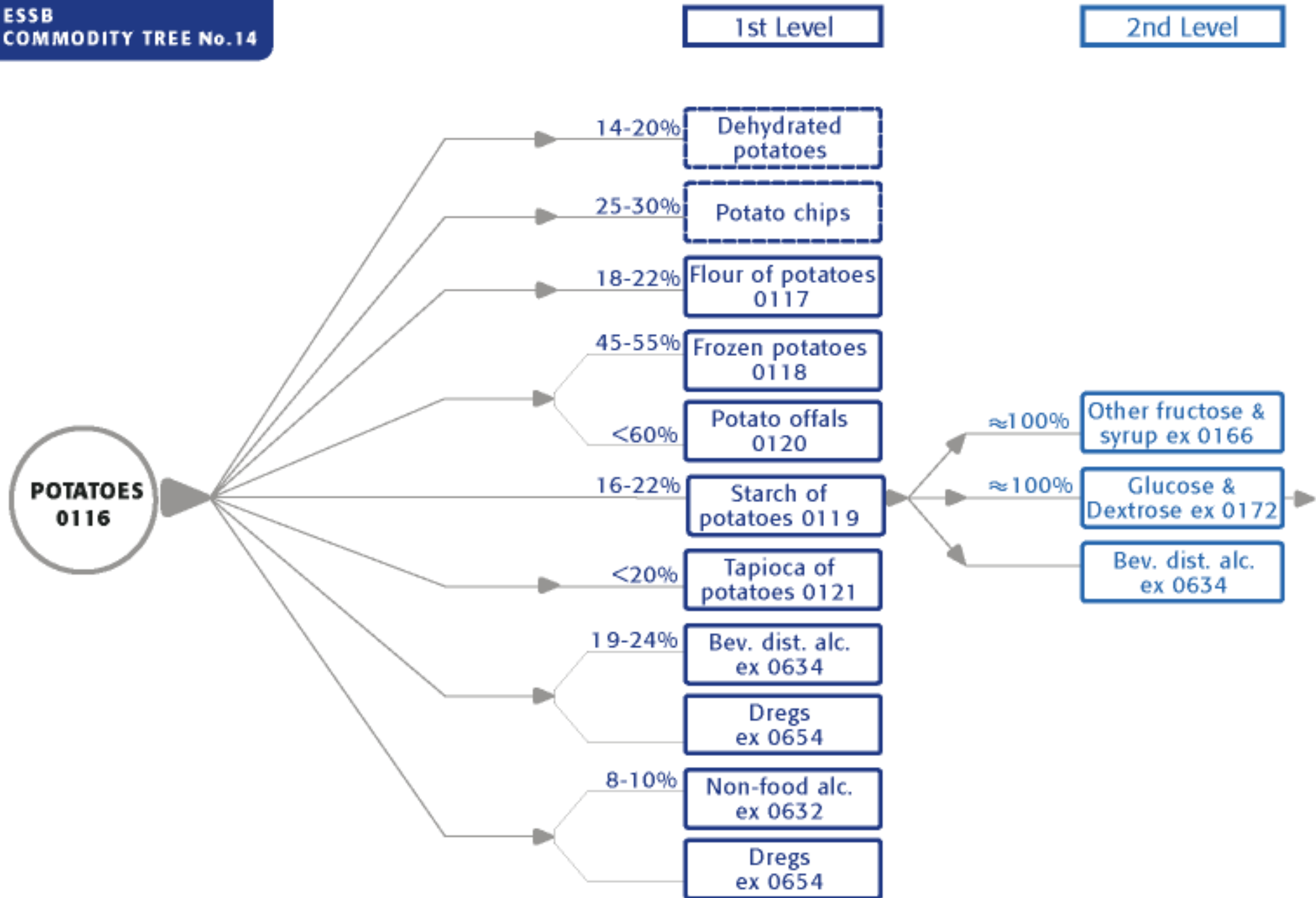


1st Level



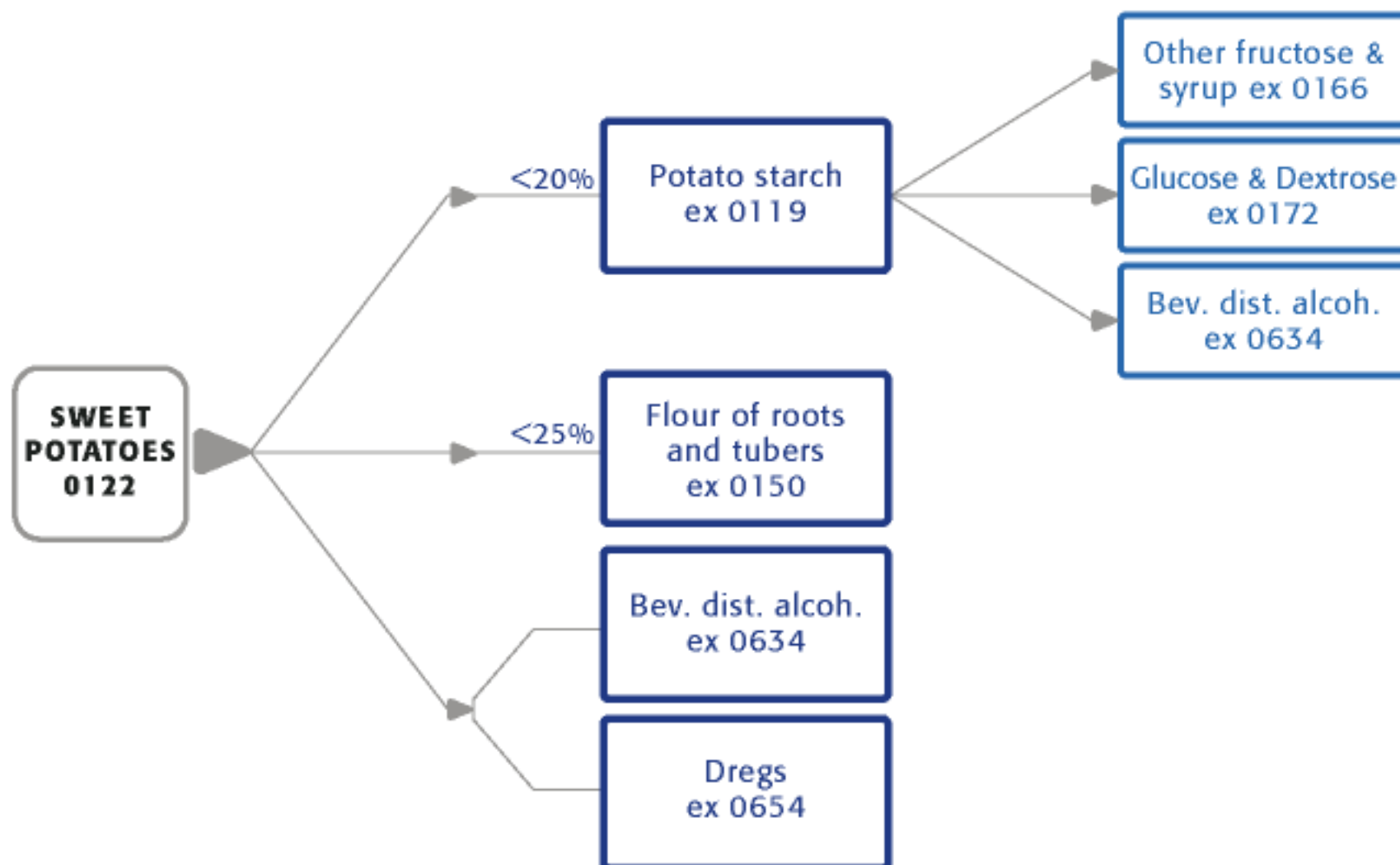
1st Level



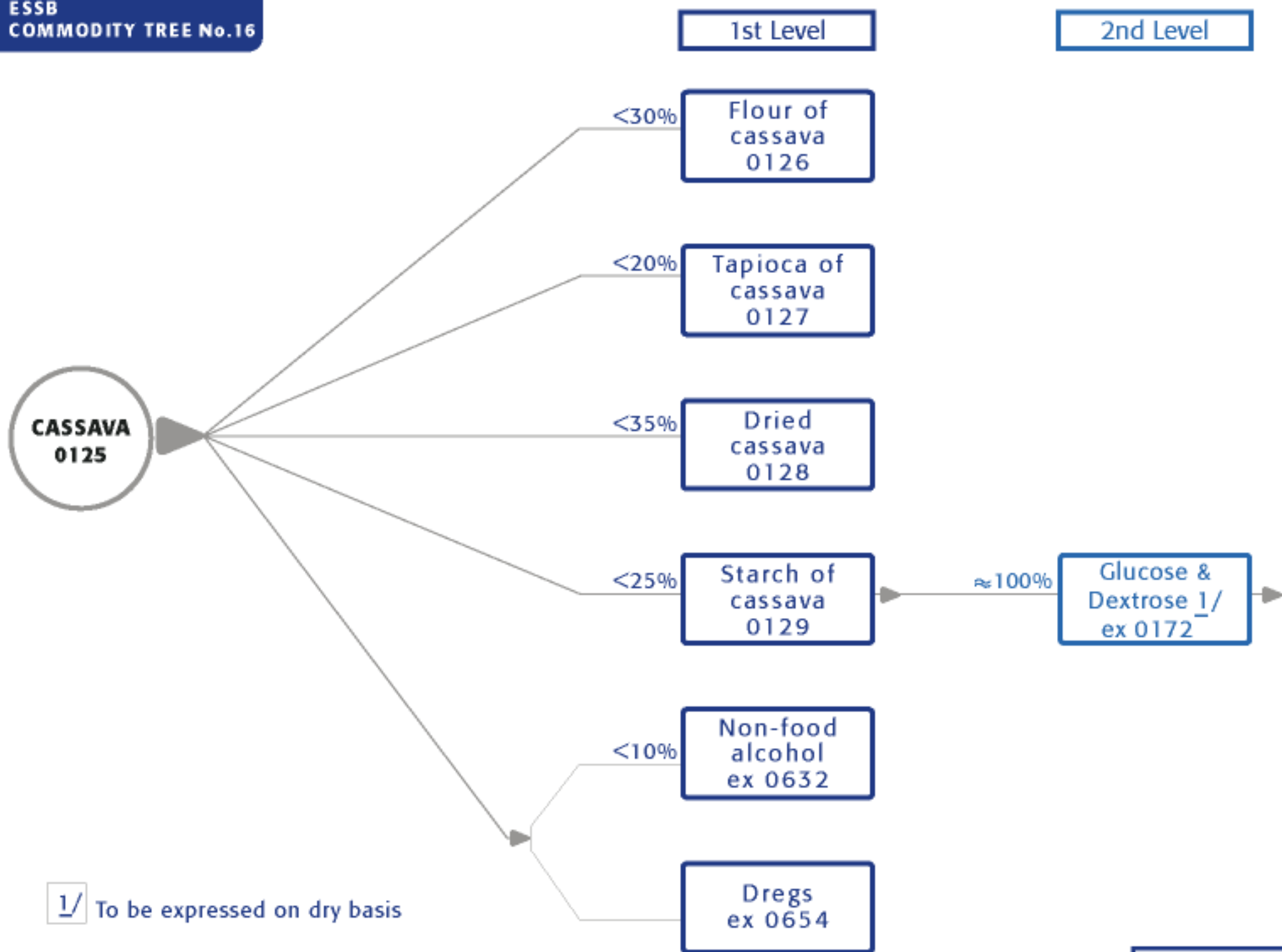


1st Level

2nd Level



ESSB
COMMODITY TREE No.16



1st Level

YAUTIA 0135
TARO 0136
YAMS 0137
ROOTS AND
TUBERS NES
0149

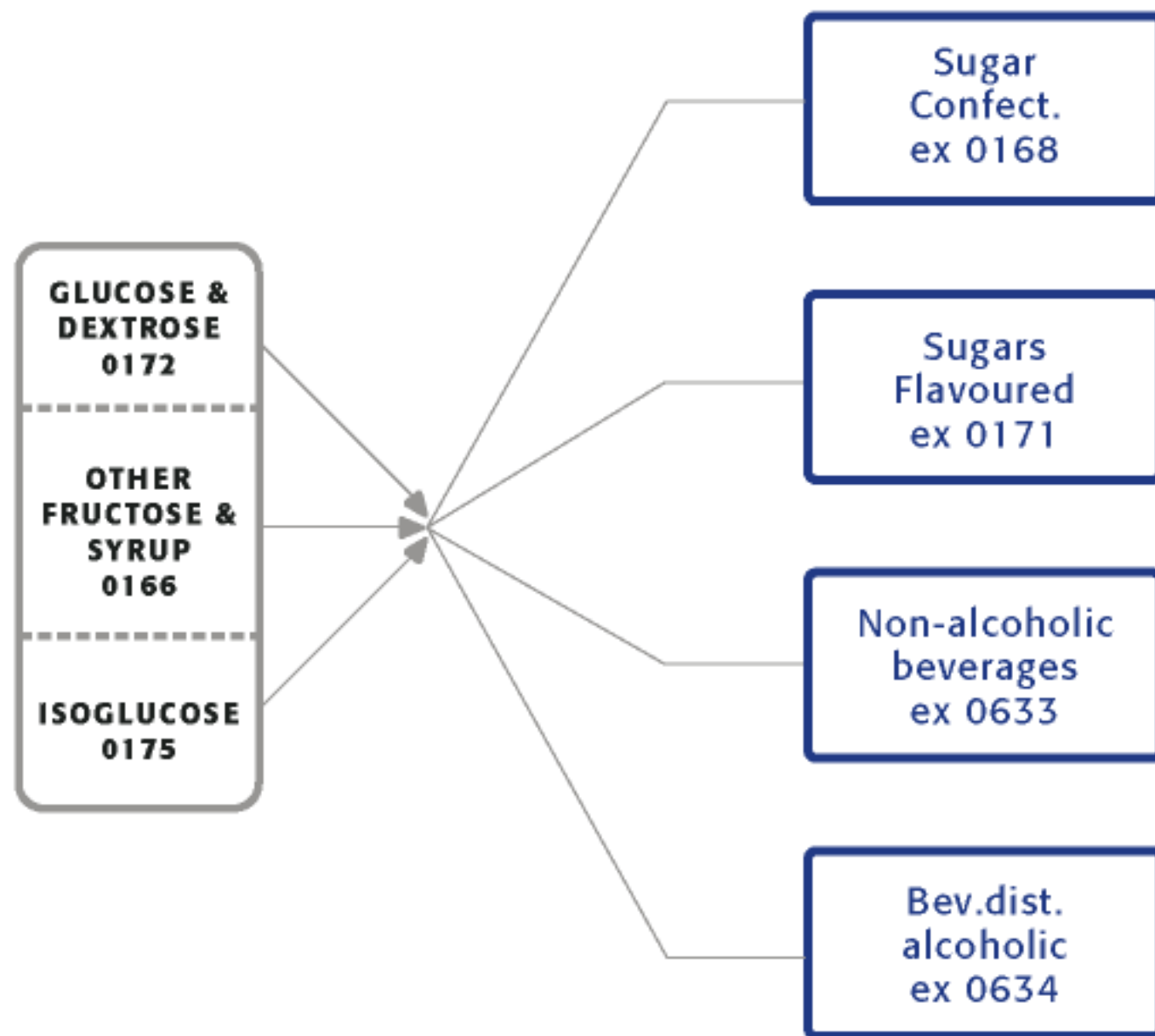
<25%

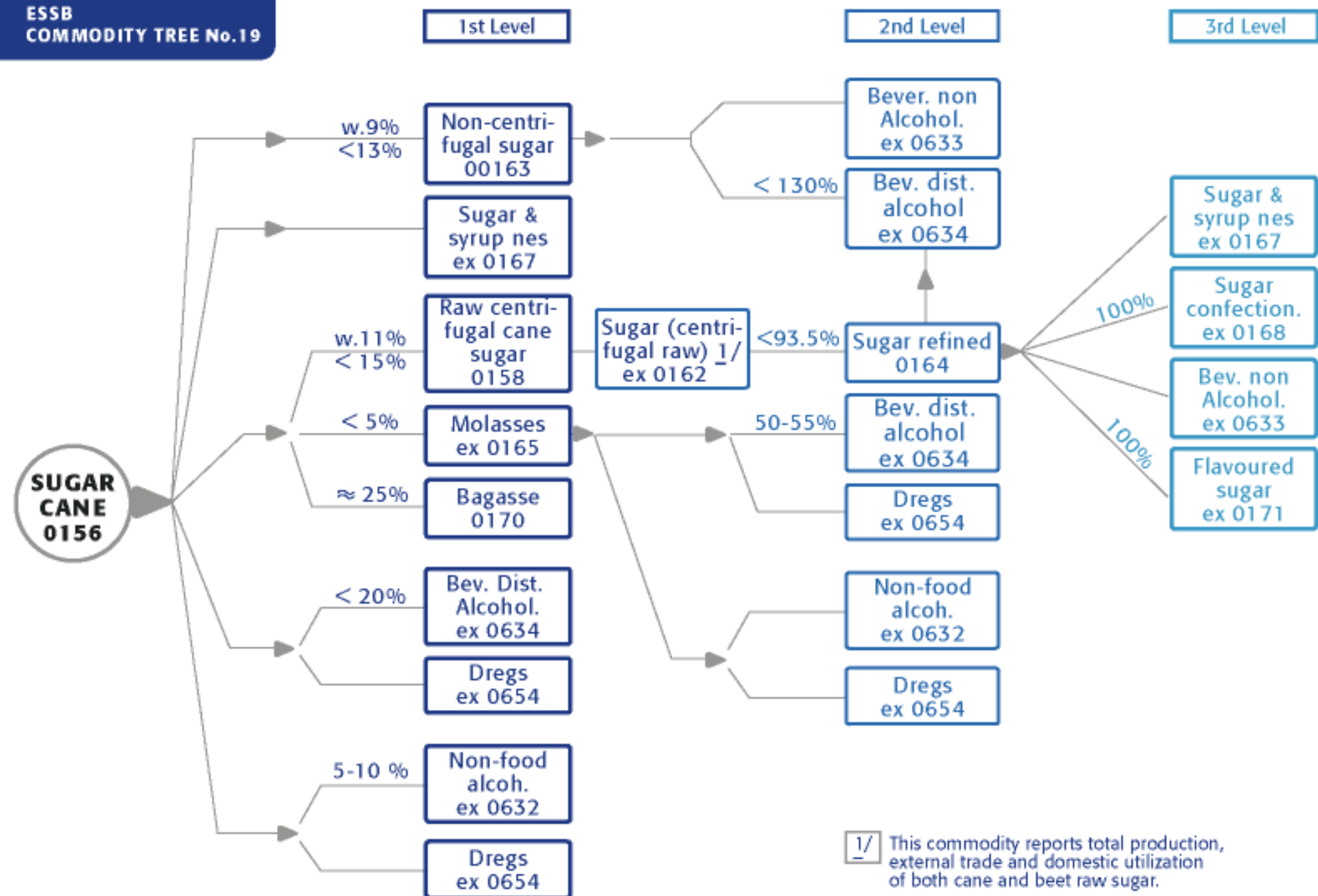
Flour of roots
and tubers nes
ex 0150

<30%

Roots and
tubers, dried
ex 0151

1st Level

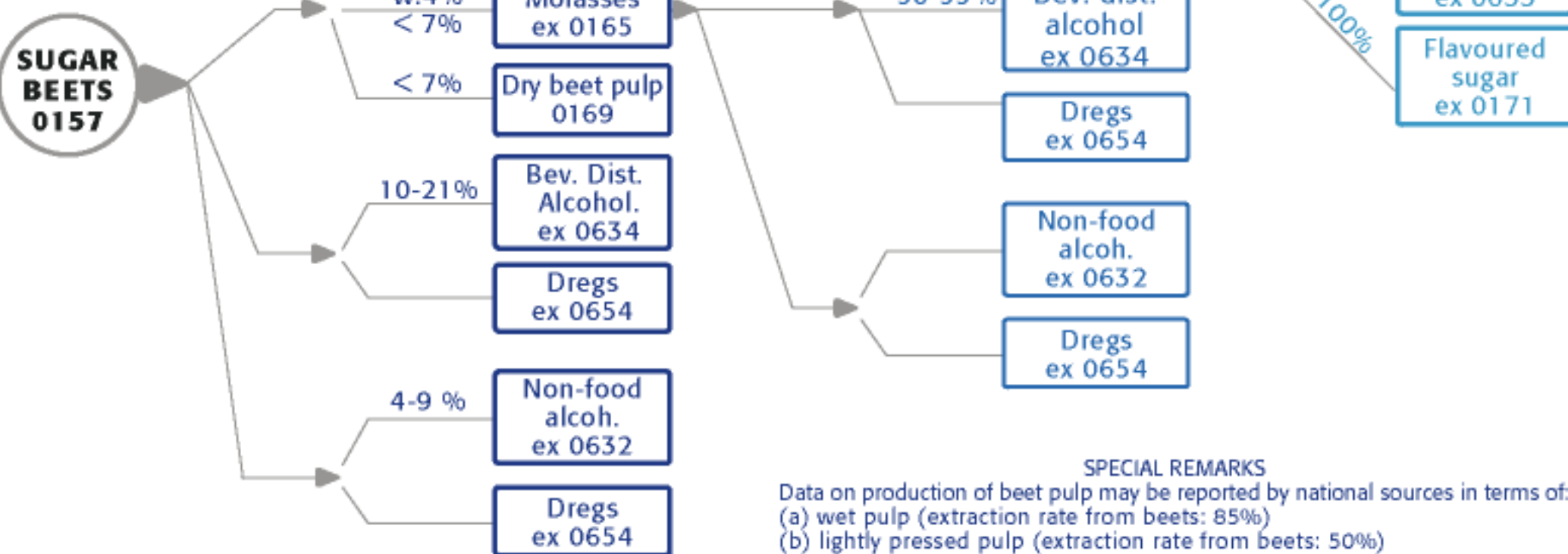




1st Level

2nd Level

3rd Level



SPECIAL REMARKS

Data on production of beet pulp may be reported by national sources in terms of:

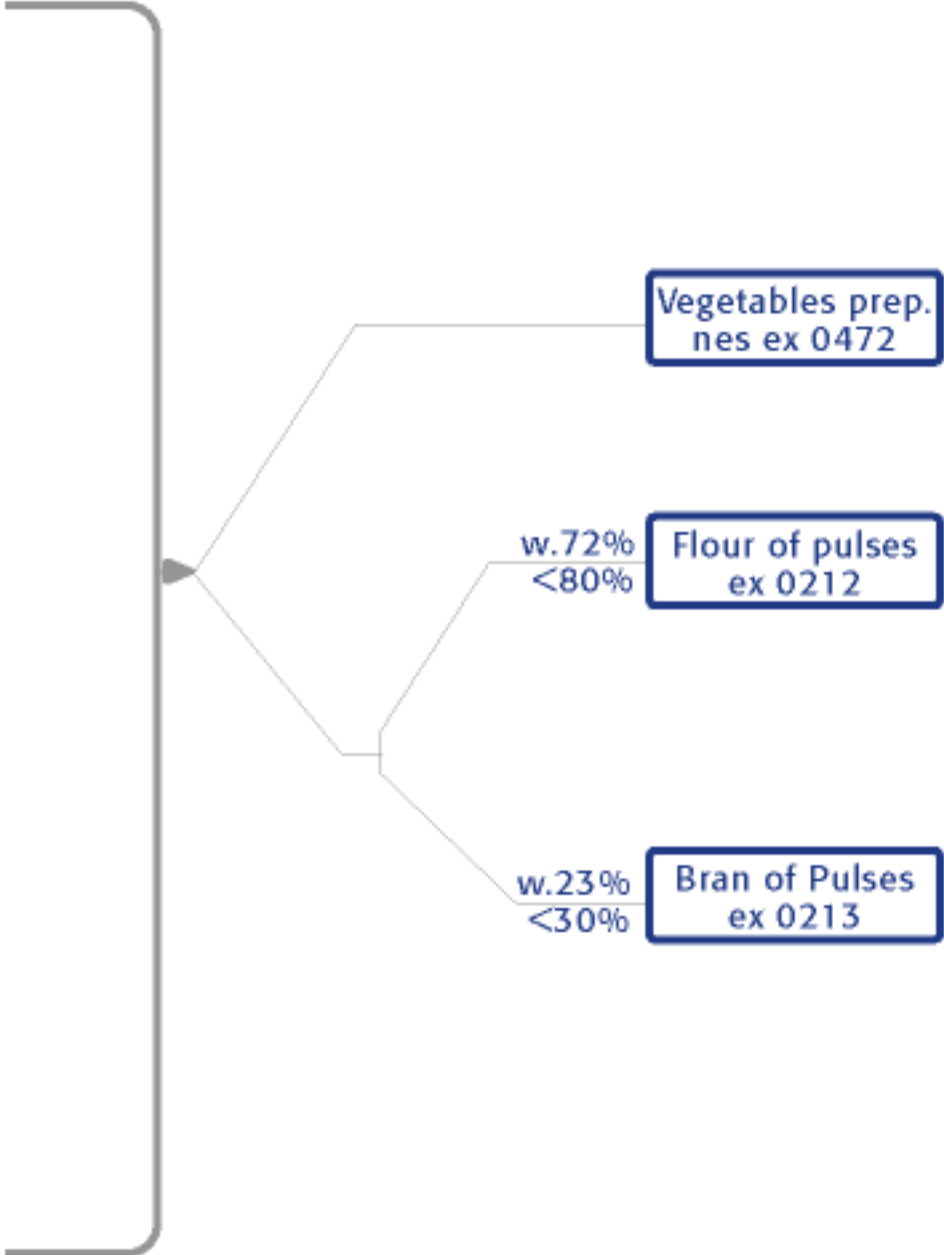
- (a) wet pulp (extraction rate from beets: 85%)
- (b) lightly pressed pulp (extraction rate from beets: 50%)
- (c) dry pulp with a moisture content of 10-12% (extraction rate from beets: 7%)

Whenever a country reports production in terms of wet pulp or lightly pressed pulp, data have to be adjusted to express them in terms of dry equivalent by applying the following rates:

wet to dry	5-7%
pressed to dry	10-12%

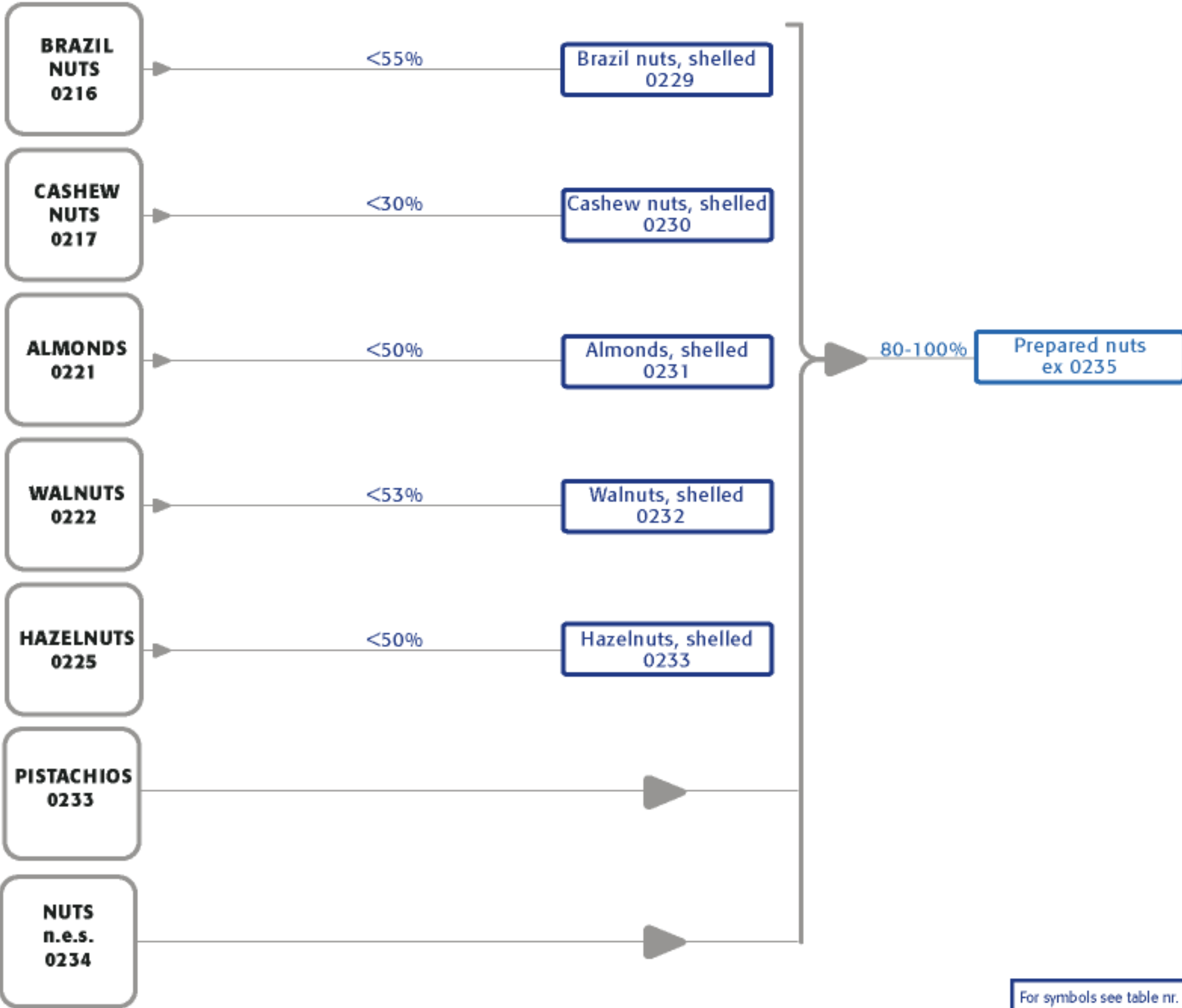
1/ This commodity reports total production, external trade and domestic utilization of both cane and beet raw sugar.

- DRY BEANS
0176
- DRY BROADBEANS
0181
- DRY PEAS
0187
- CHICK-PEAS
0191
- DRY COWPEAS
0195
- PIGEON PEAS
0197
- LENTILS
0201
- BAMBARA BEANS
0203
- VETCHES
0205
- LUPINS
0210
- PULSES N.E.S.
0211



1st Level

2nd Level



1st Level

2nd Level

3rd Level

**SOYABEANS
0236**

w.18%
<19%

Oil of
soyabeans
0237

w.79%
<80%

Cake of
soyabeans
0238

300-400%

Soya sauce
0239

≈450%

Soya paste
0240

≈375%

Soya curd
0241

<85%

Flour of
oilseeds
ex 0343

110-150%

Liquid
margarine
ex 1241

w.113
100-125%

Margarine +
Shortening
ex 1242

w.107%
100-125%

Hydrogenated
oils + Fats
ex 1275

≈100%

Fat preparations
nes
ex 1243

≈ 98%

Fatty acids
oils 431.31
ex 1276

Oils boiled,
dehydrated
ex 1274

Liquid
margarine
ex 1241

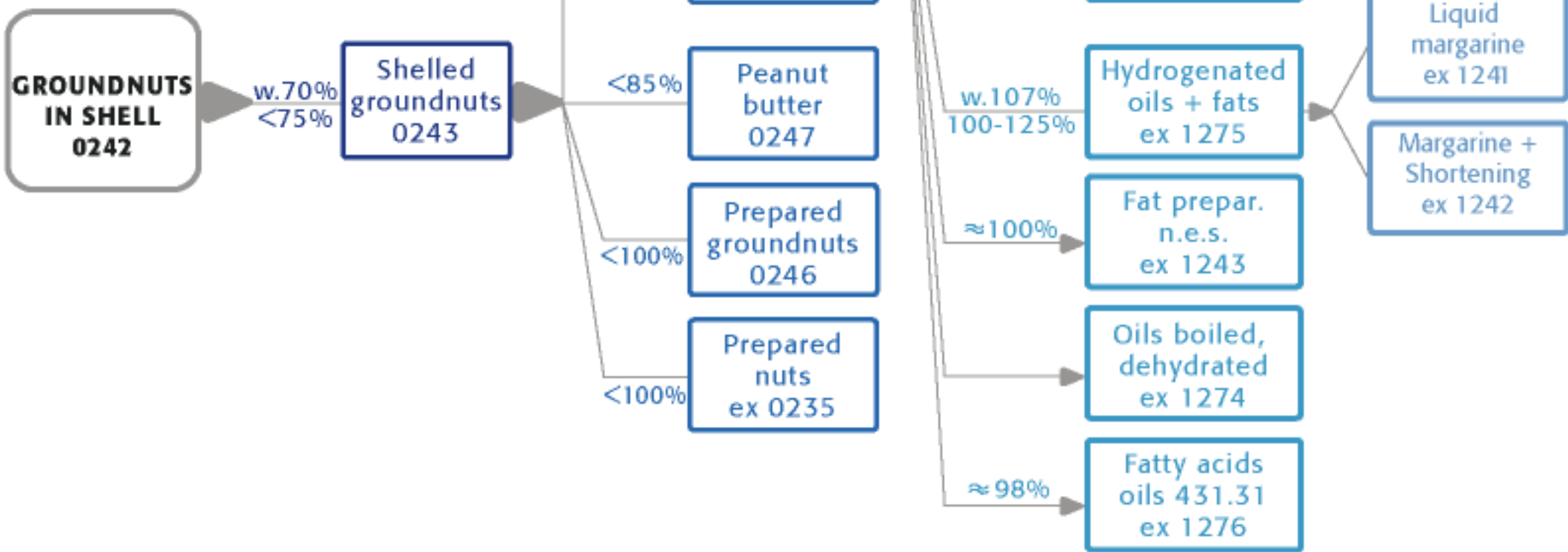
Margarine +
Shortening
ex 1242

1st Level

2nd Level

3rd Level

4th Level

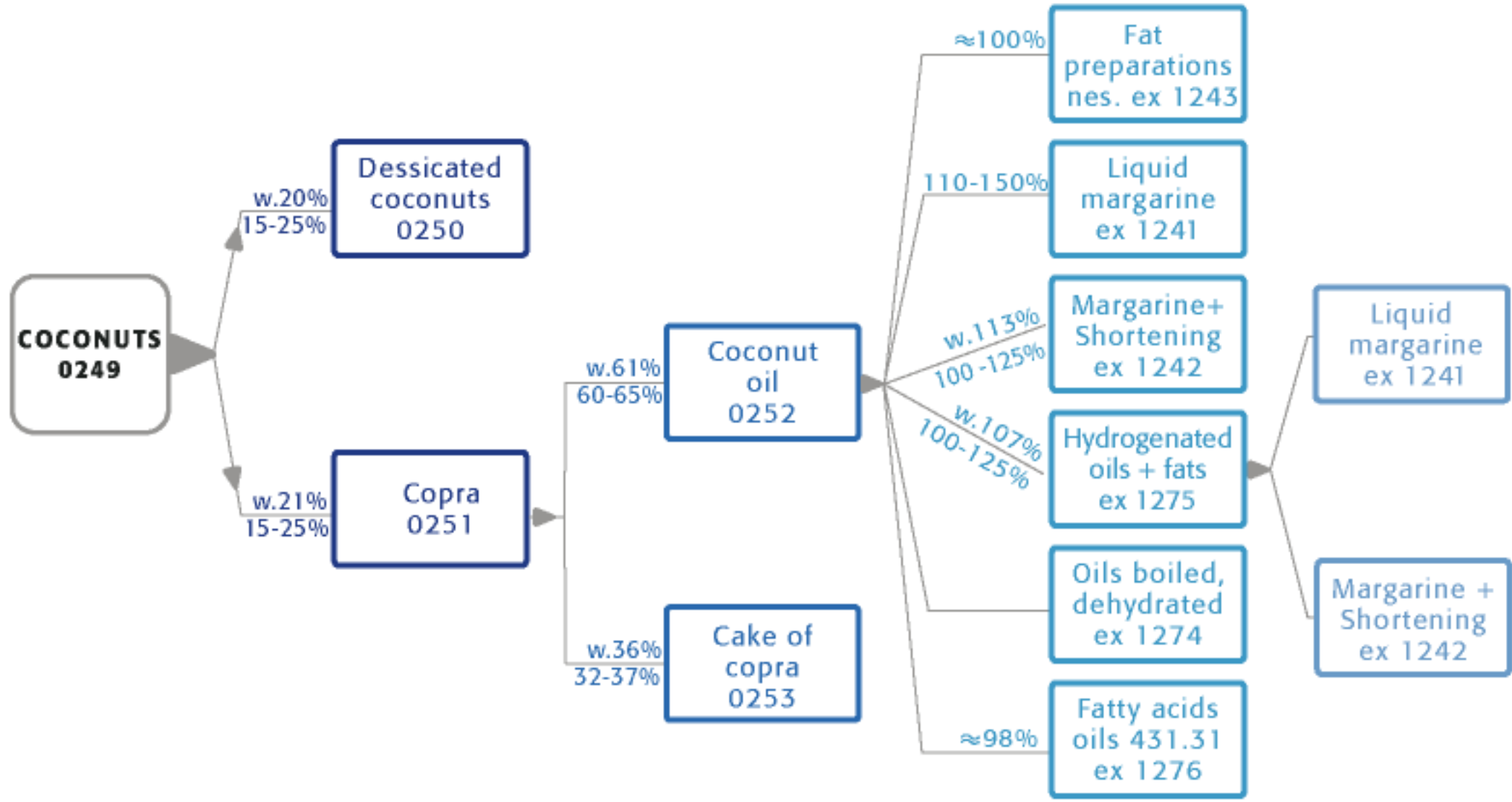


1st Level

2nd Level

3rd Level

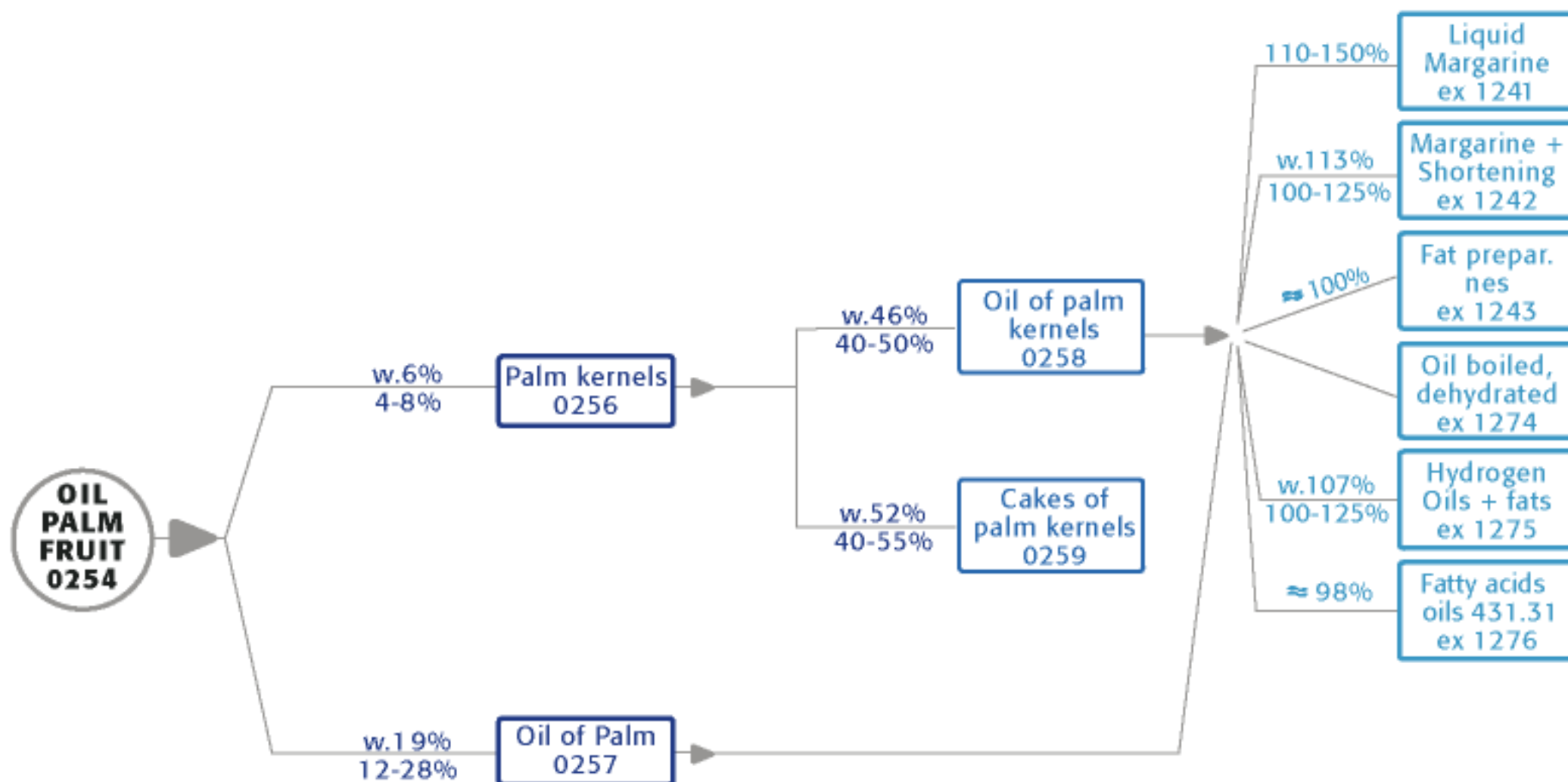
4th Level



1st Level

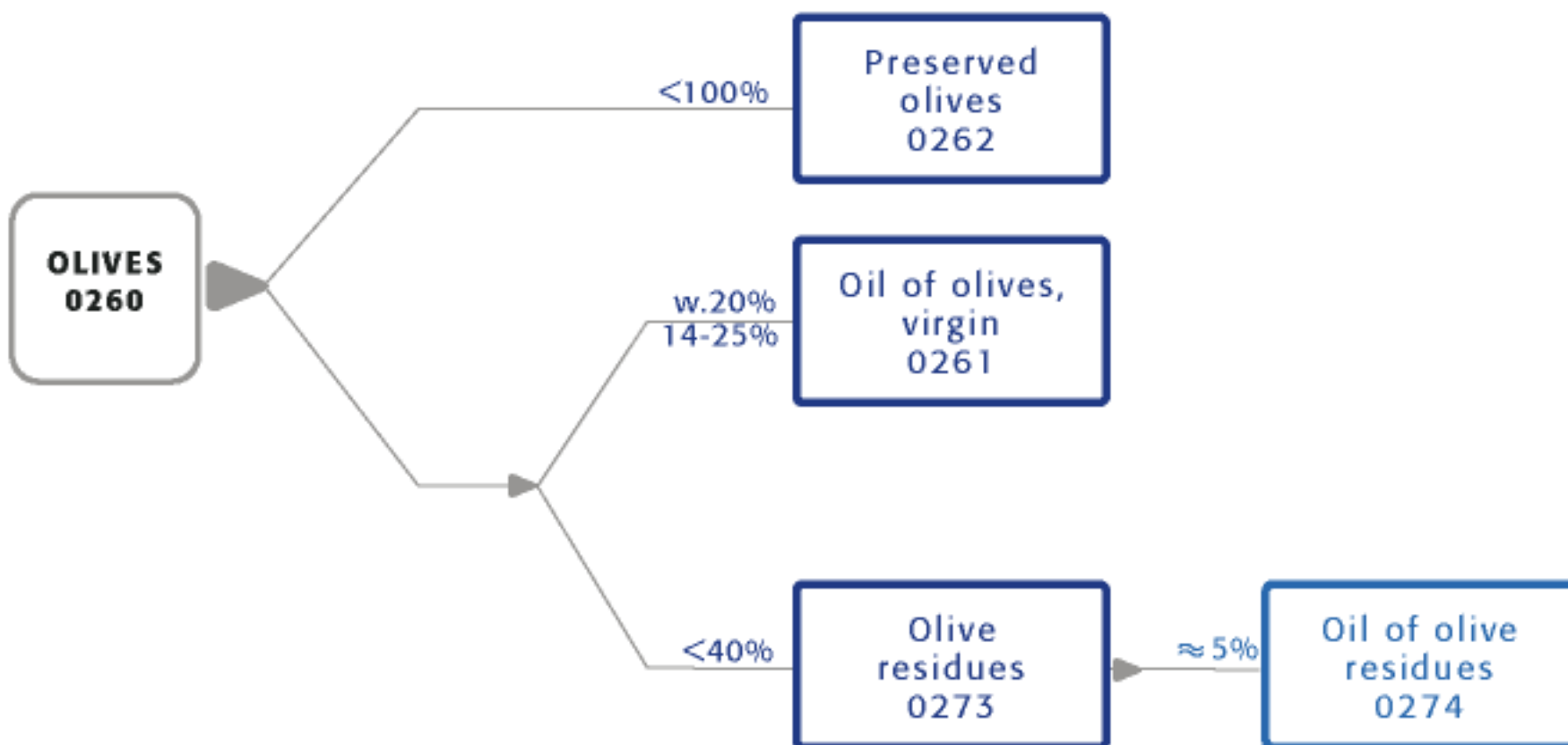
2nd Level

3rd Level



1st Level

2nd Level



**CASTOR
BEANS
0265**

w.40%
<45%

Oil of Castor
beans 0266

1st Level

2nd Level

**SUNFLOWER
SEED
0267**

w. 41%
35-45%

Oil of sunflower
seed 0268

110-150%

Liquid margarine
ex 1241

w. 113%
100-125%

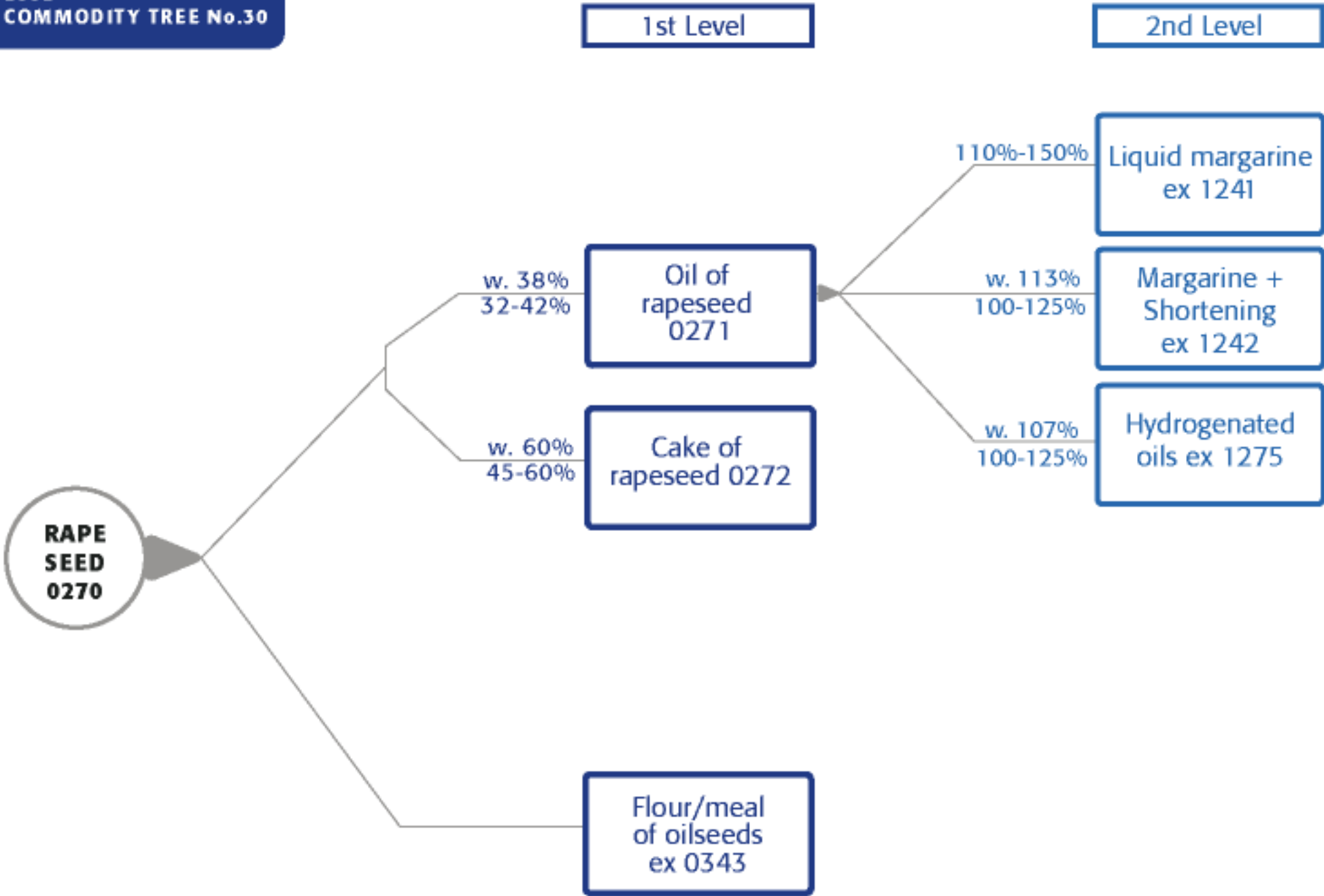
Margarine +
Shortening
ex 1242

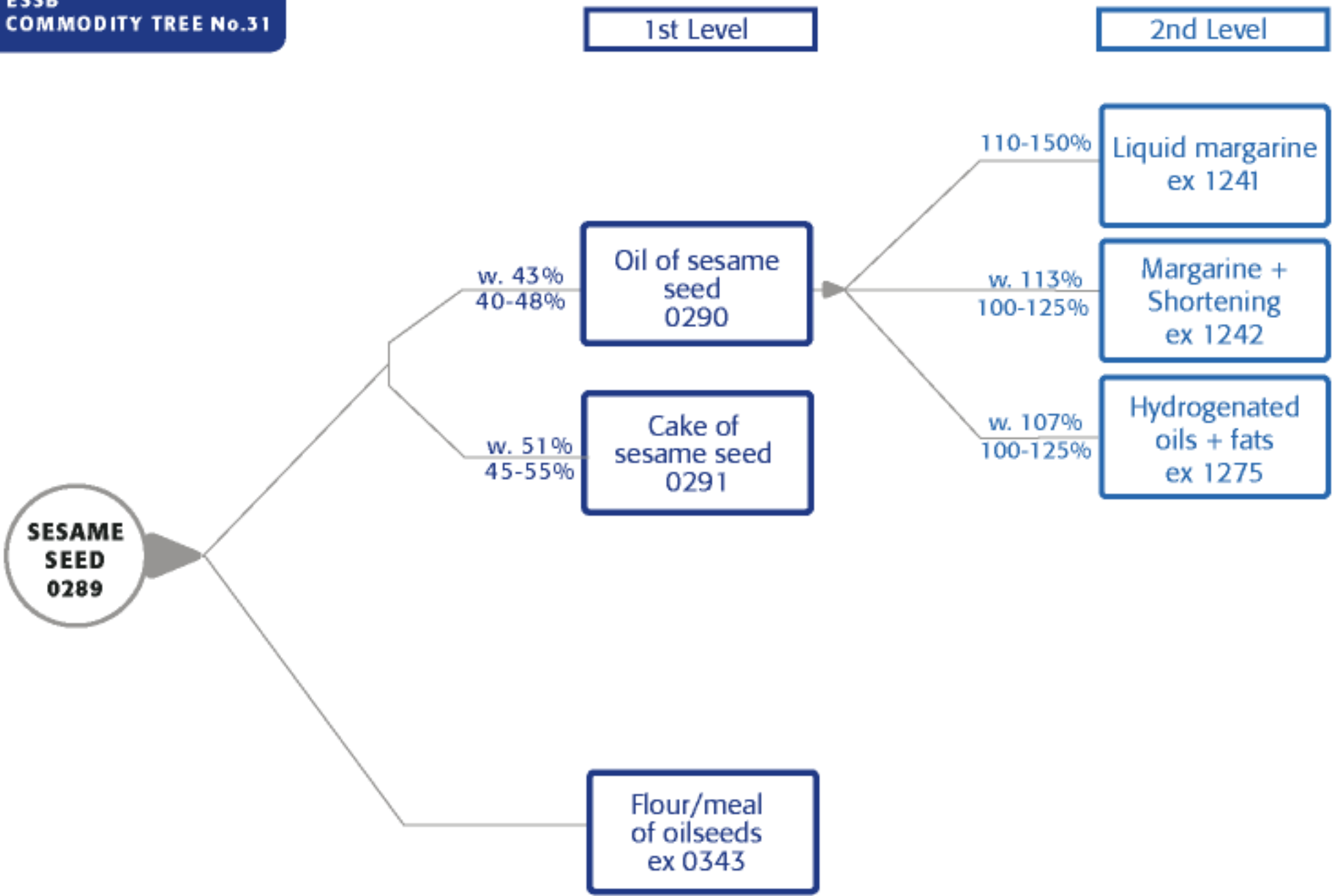
w. 107%
100-125%

Hydrogenated
oils + fats
ex 1275

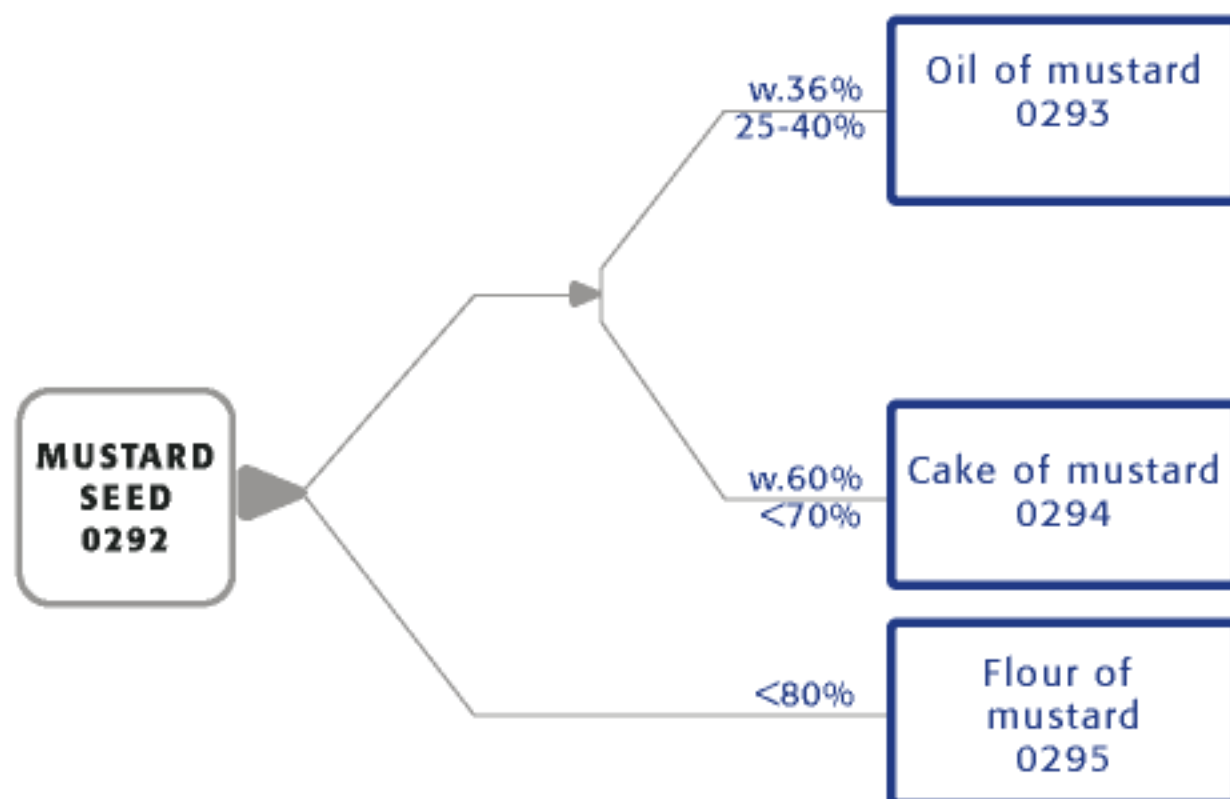
w. 47%
40-55%

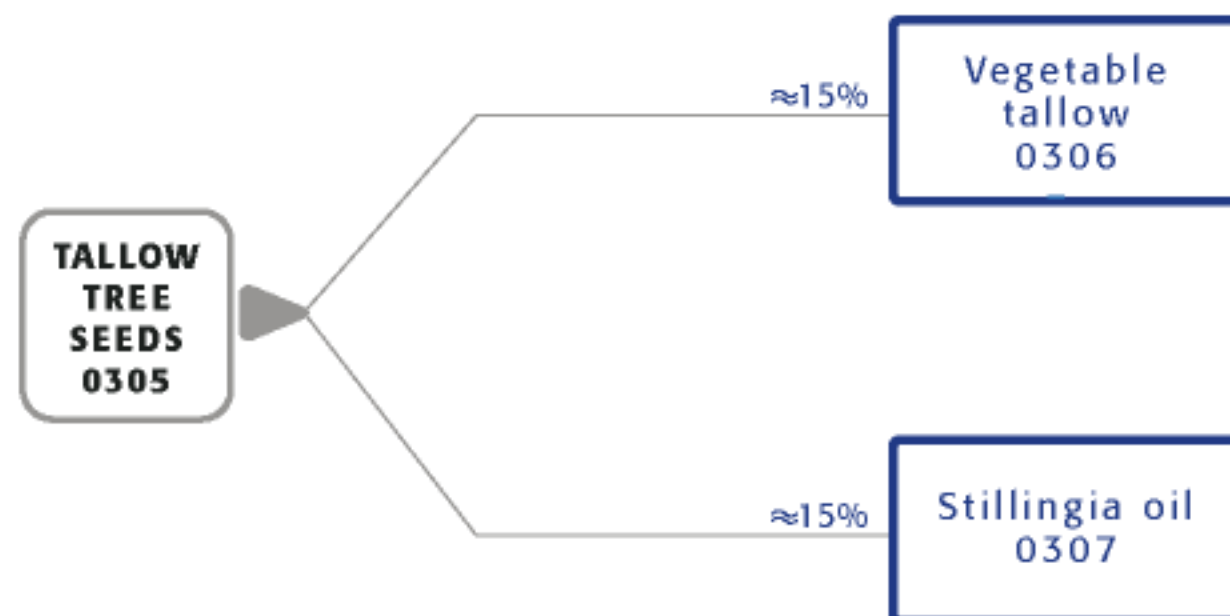
Cake of sunflower
seed 0269





1st Level

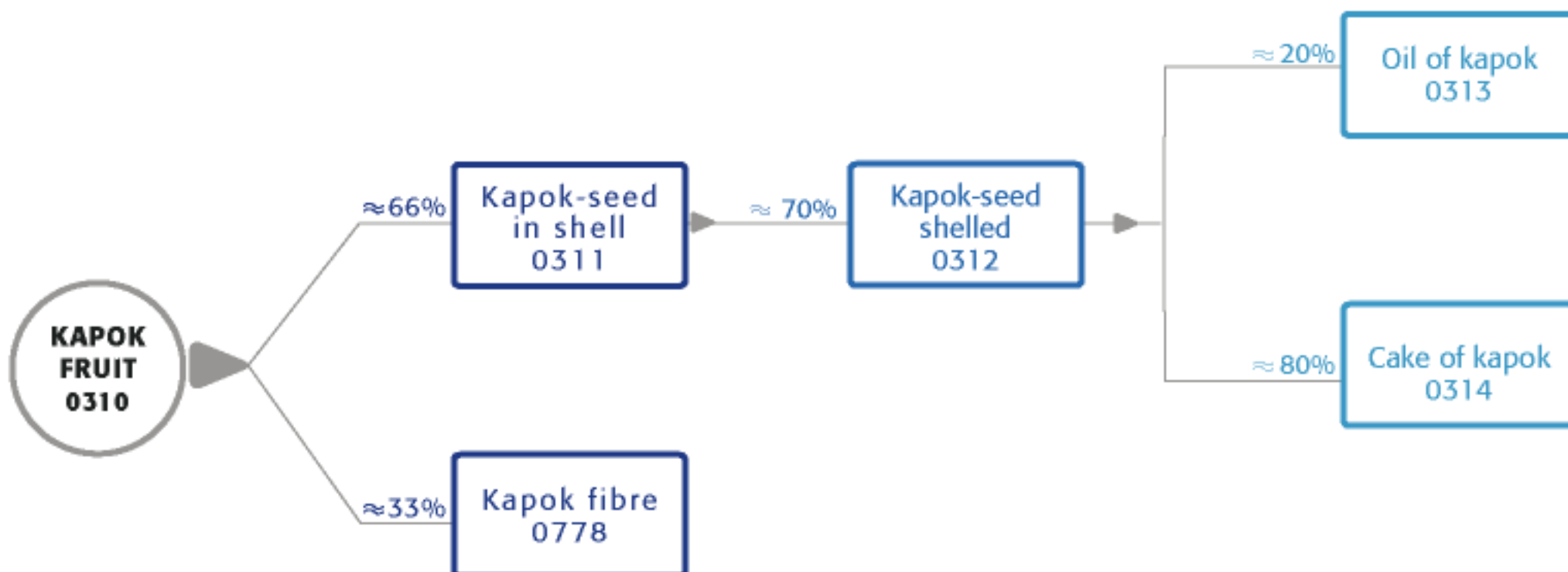


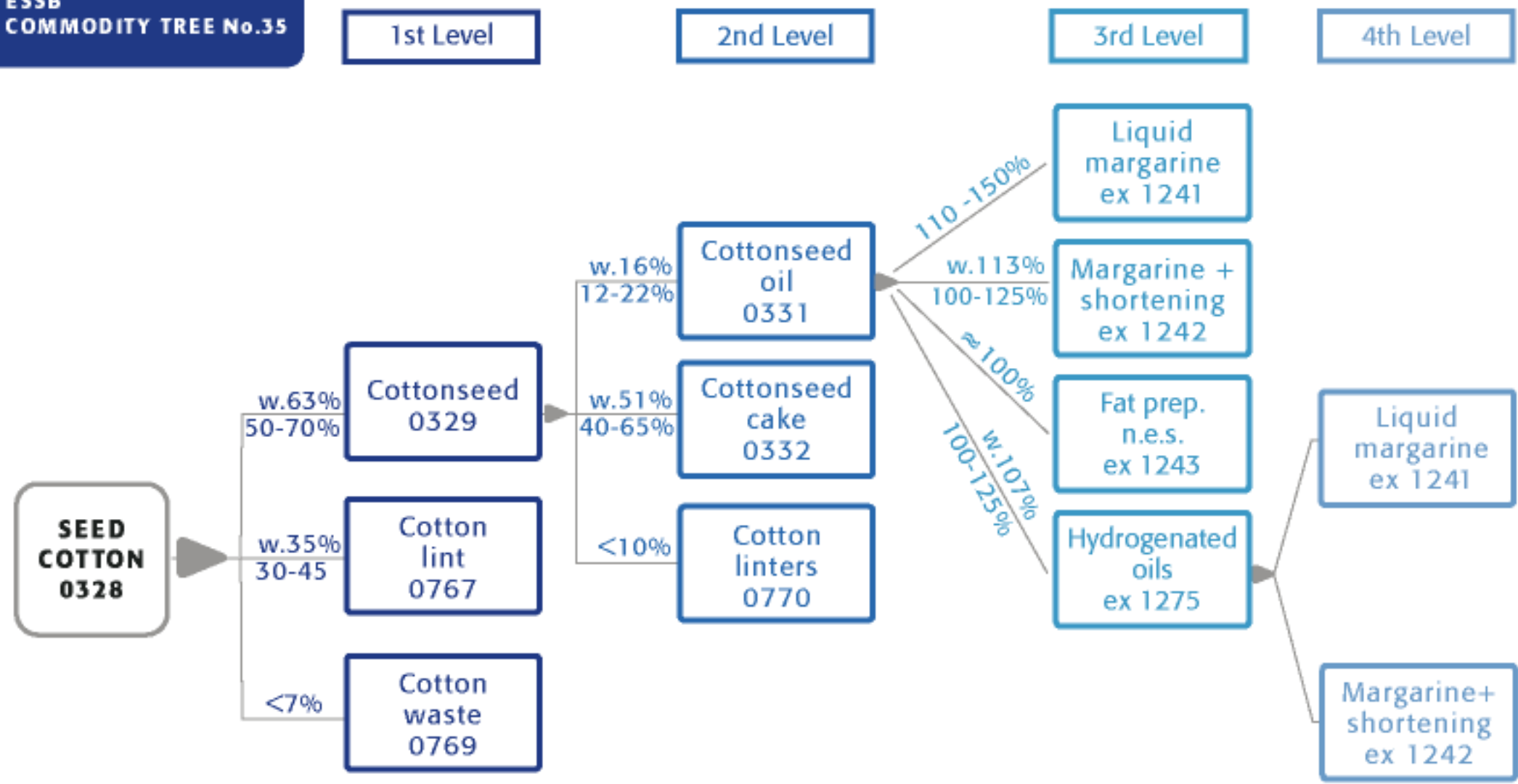


1st Level

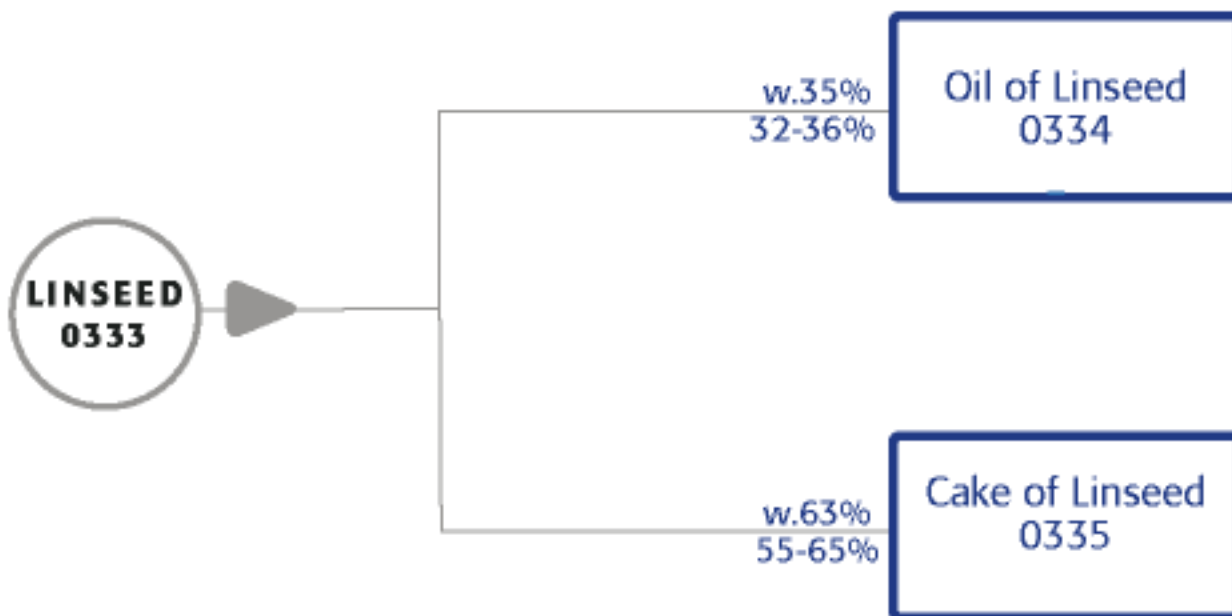
2nd Level

3rd Level

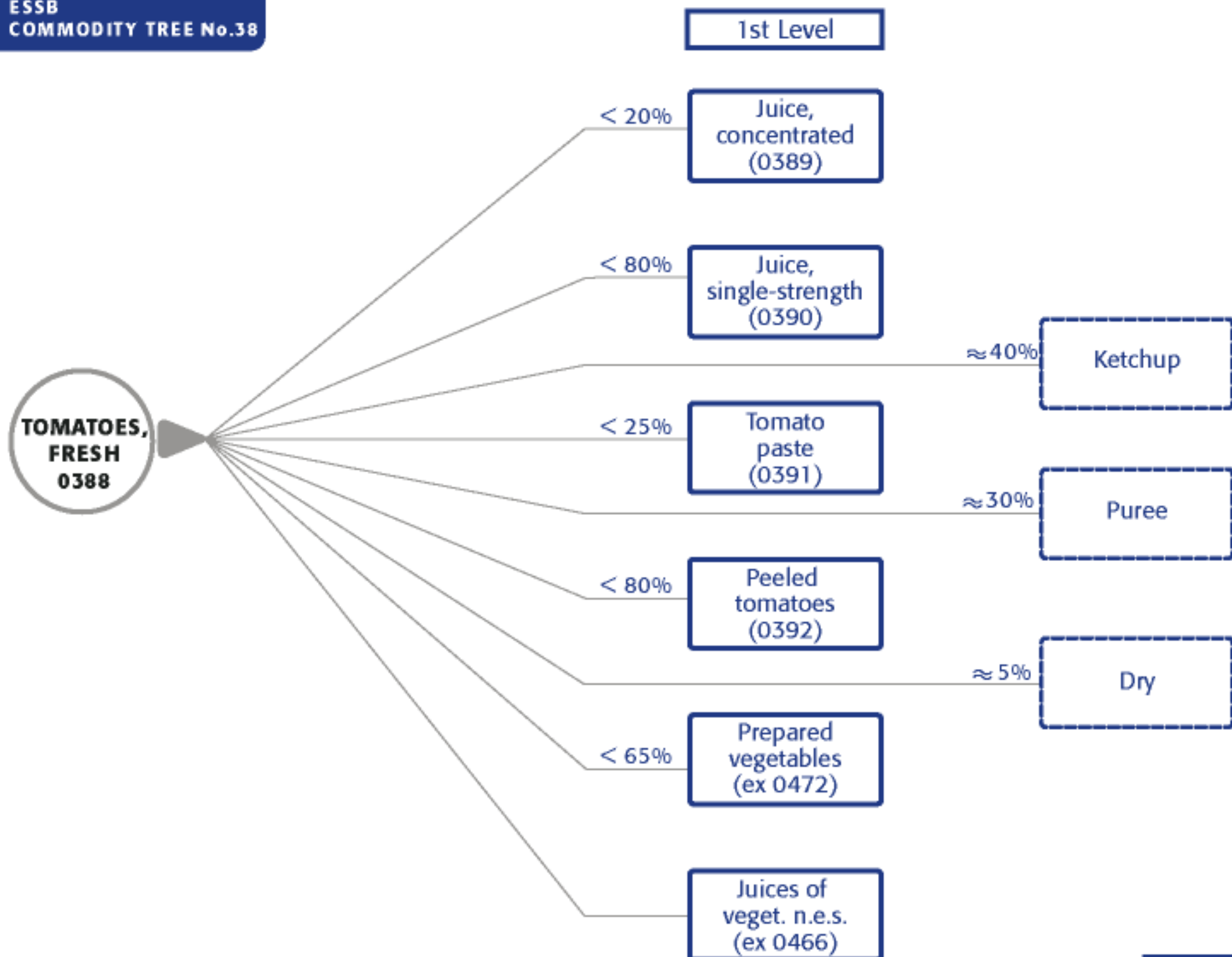




1st Level



PRIMARY COMMODITY				
	OIL	CAKE	FLOUR/MEAL	BUTTER
0263 KARITE NUTS				X
0275 TUNG NUTS	X			
0280 SAFFLOWER SEED	X	X		
0296 POPPY SEED	X	X		
0299 MELONSEED	X	X		
0336 HEMPSEED	X	X		
0339 OILSEEDS N.E.S.	X	X	X	



1st Level

w.26%
<30%

Dried
mushrooms
(0450)

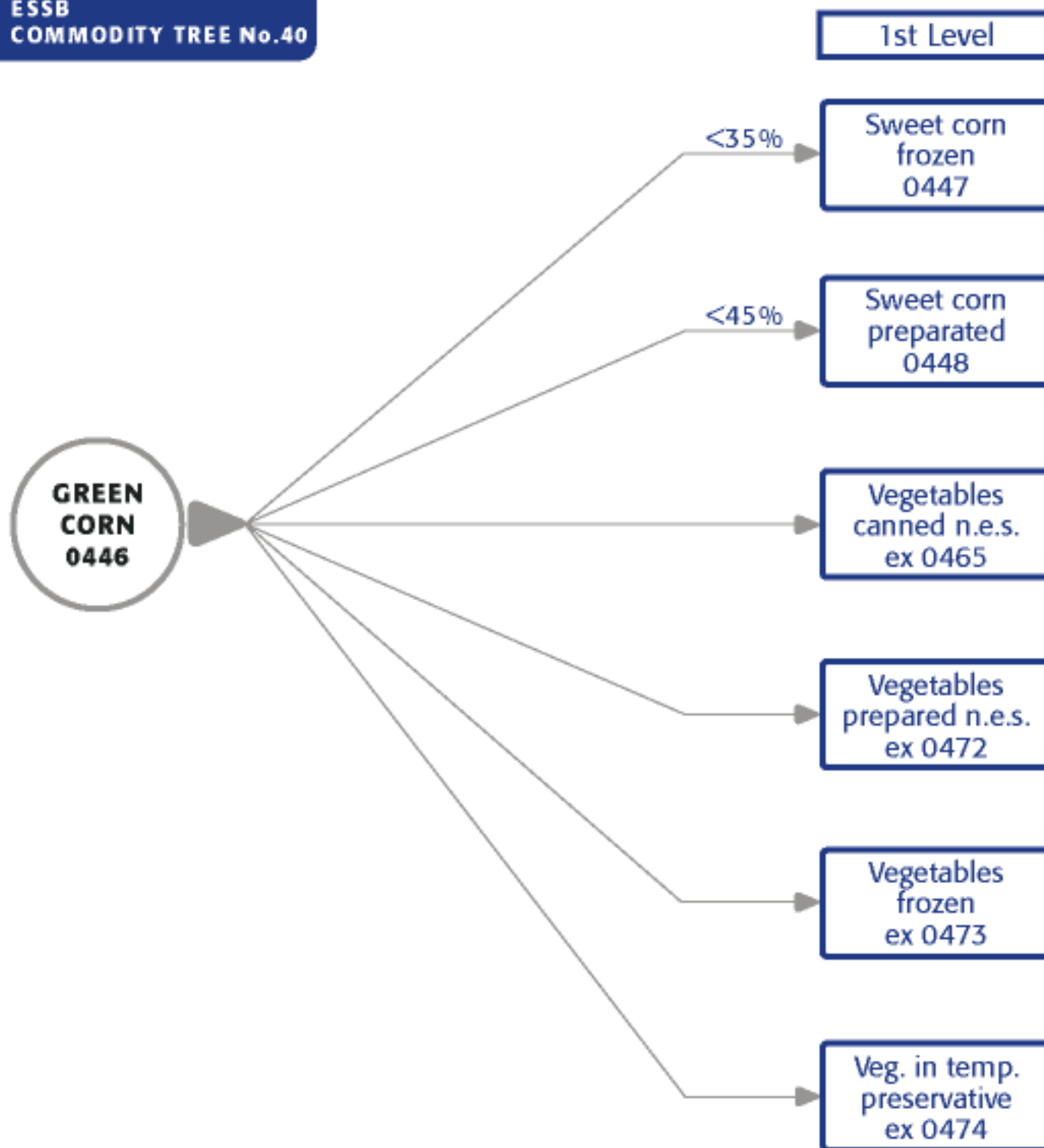
<110%

Canned
mushrooms
(0451)

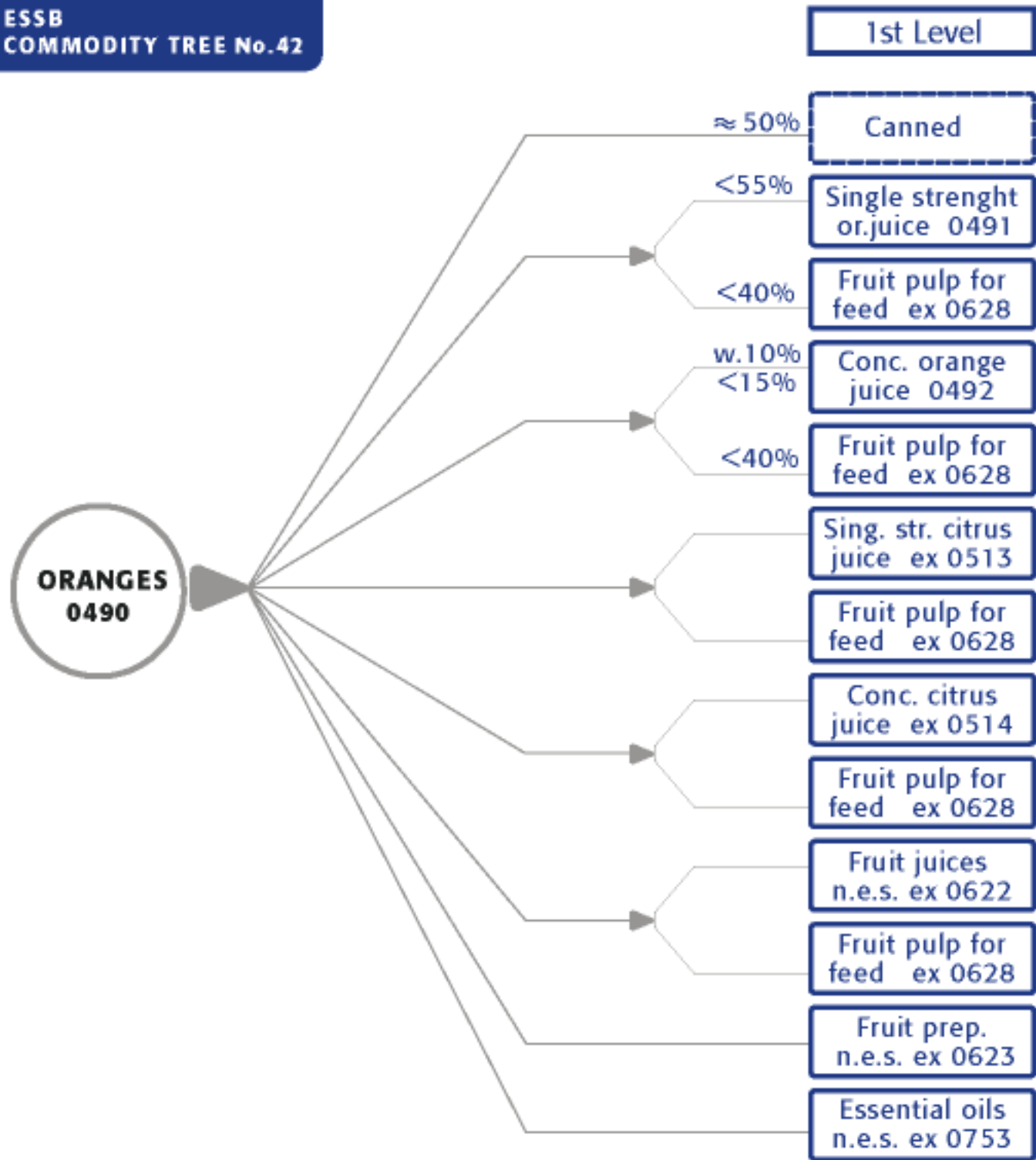
**MUSHROOMS
0449**

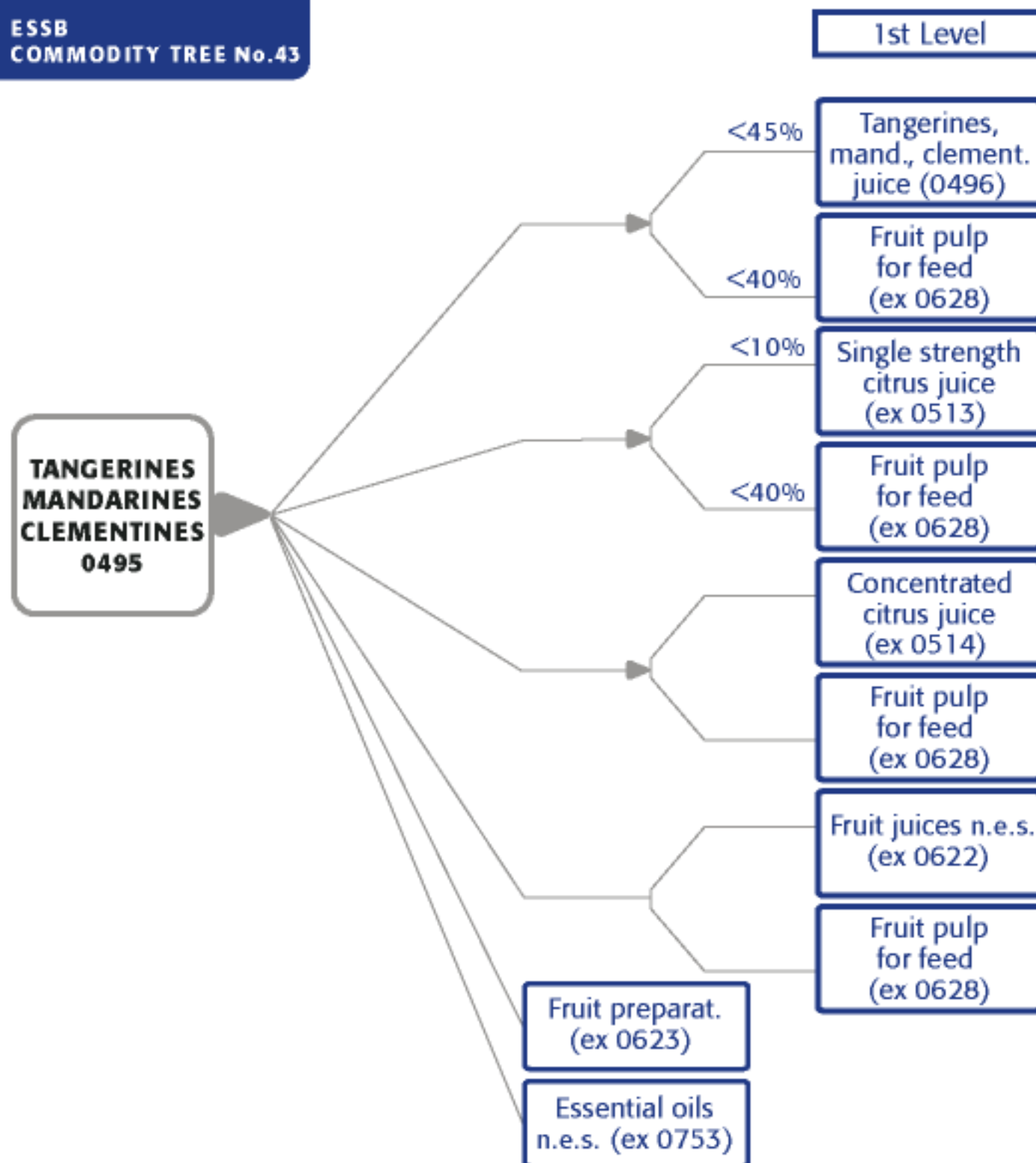
Prepared vegetables
by vinegar
(ex 0471)

Prepared
vegetables
(ex0472)

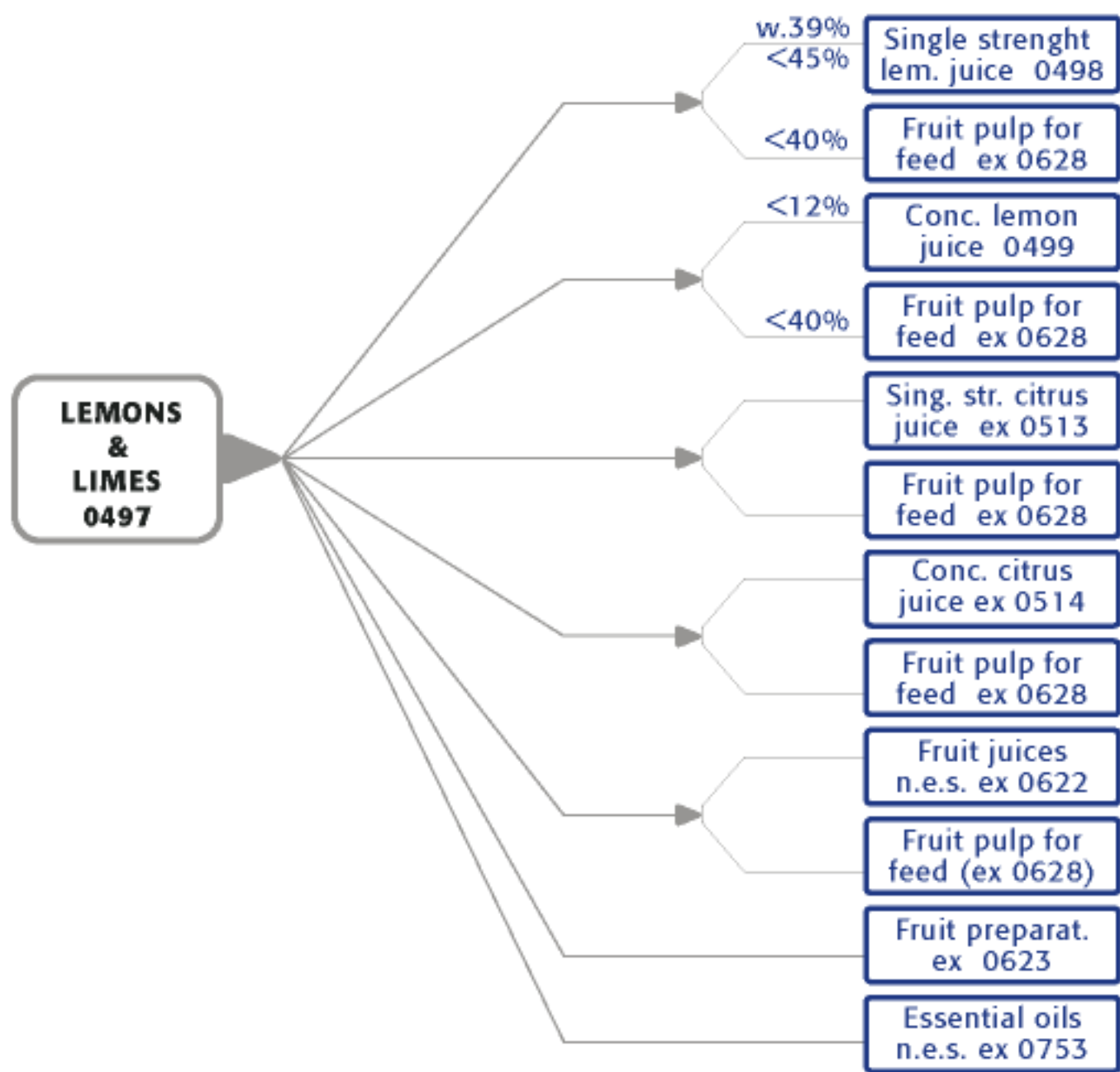


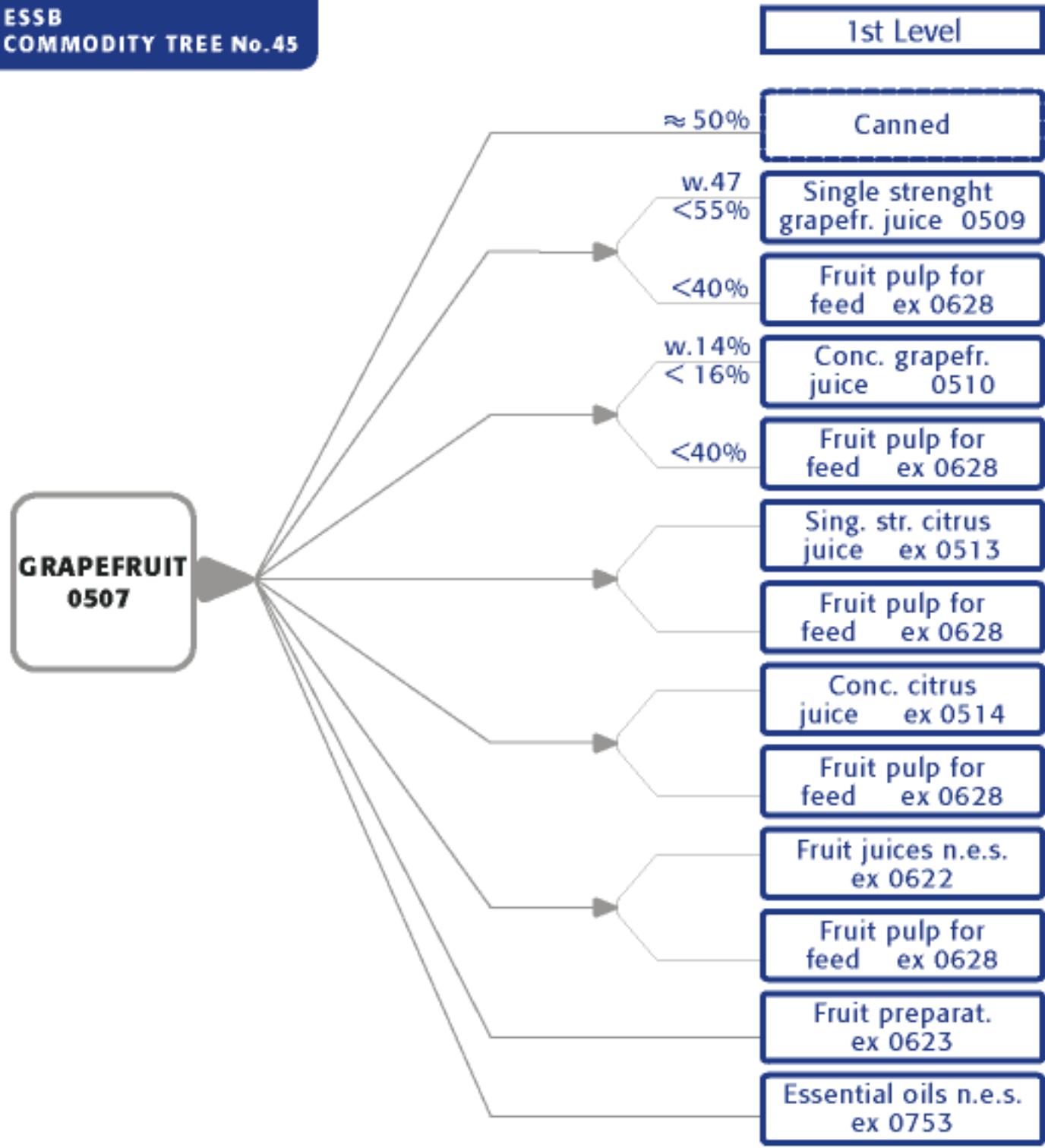
PRIMARY COMMODITY	0464 DRIED	0465 CANNED	0466 JUICES	0469 DEHYDRATED	0471 IN VINEGAR	0472 PREPARED	0473 FROZEN	0474 TEMPORARY PRESERVED	0475 VEG.PREP.OR PRES.FROZ.	0476 HOMOGENIZED VEGE.PREP.
0358 Cabbages	X	X			X	X	X	X	X	
0366 Artichokes		X			X	X	X	X	X	
0367 Asparagus	X	X			X	X	X	X	X	
0373 Spinach	X					X	X	X	X	
0393 Cauliflower		X			X	X	X	X	X	
0394 Pumpkins+Squash+Gourds		X			X	X	X	X	X	
0397 Cucumber+Gherkins		X			X	X		X		
0399 Eggplants		X		X	X	X	X	X	X	
0401 Chillies+Peppers	X	X			X	X	X	X	X	
0402 Onions, shallots (green)		X			X	X		X		
0403 Dry onions	X			X	X	X	X	X	X	
0406 Garlic	X			X						
0414 Green beans	X	X			X	X	X	X	X	
0417 Green peas	X	X			X	X	X	X	X	
0420 Green broadbeans		X			X	X	X	X	X	
0423 String beans		X			X	X	X	X	X	
0426 Carrots	X	X	X	X	X	X	X	X	X	
0463 Vegetables, fresh n.e.s	X	X	X	X	X	X	X	X	X	X
0388 Tomatoes, fresh	SEE COMMODITY TREE NO.38 SEE COMMODITY TREE NO.39 SEE COMMODITY TREE NO.40									
0449 Mushrooms										
0446 Green corn										
0372 Lettuce	NO PROCESSING									
0378 Cassava leaves										
0430 Okra		X			X	X				
0567 Watermelons			X							
0568 Cantaloupes+Oth Melons			X							

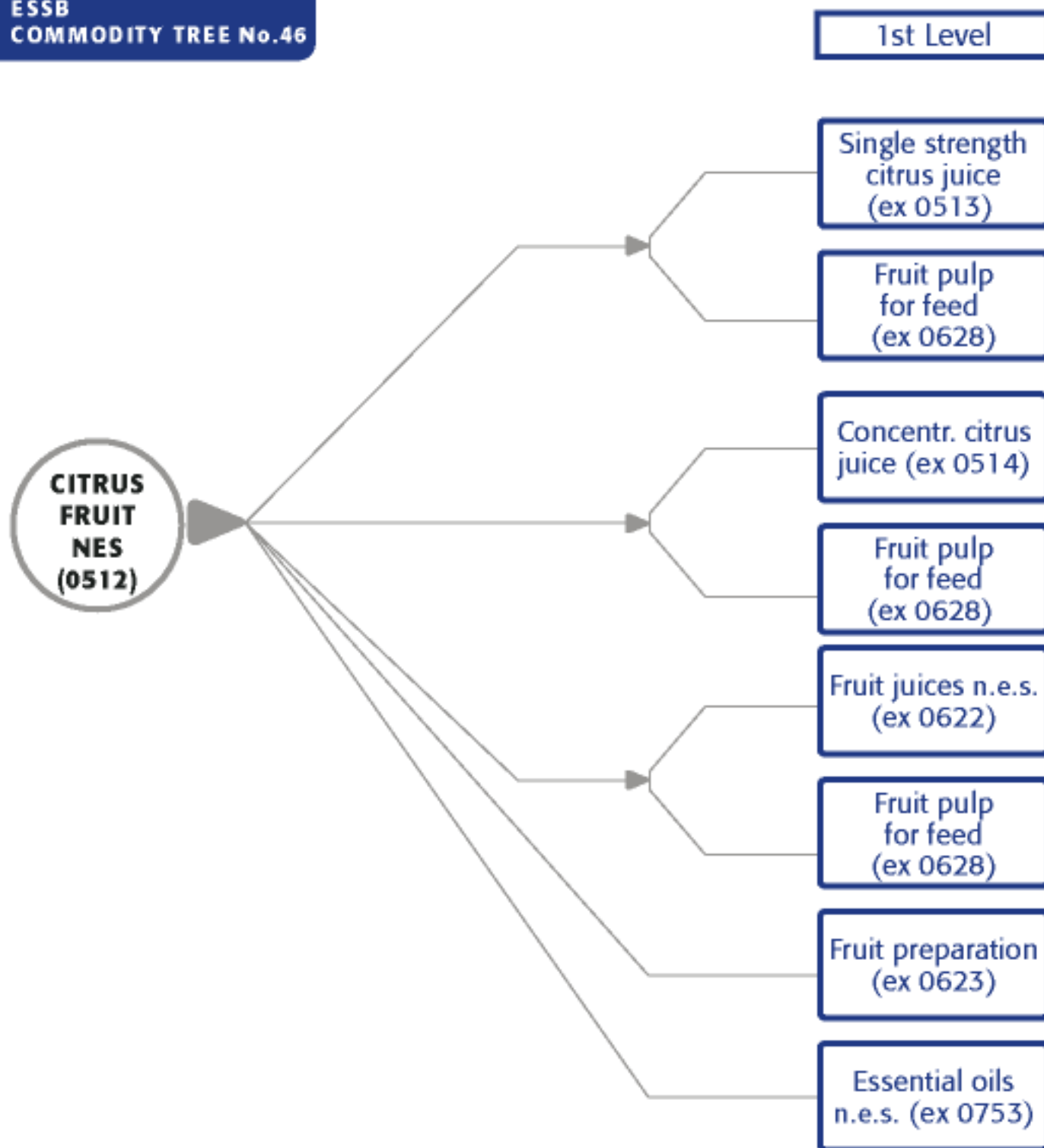


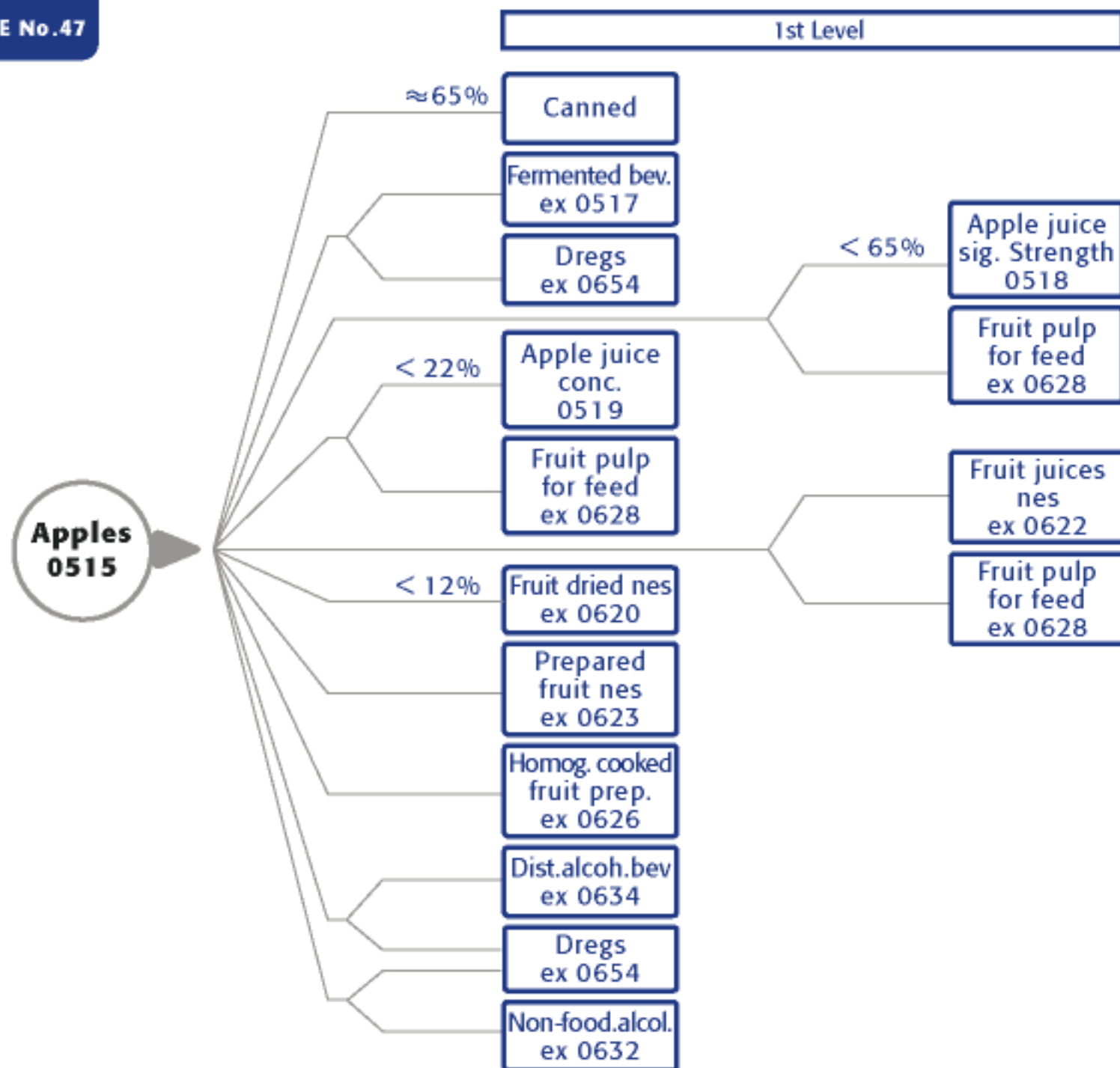


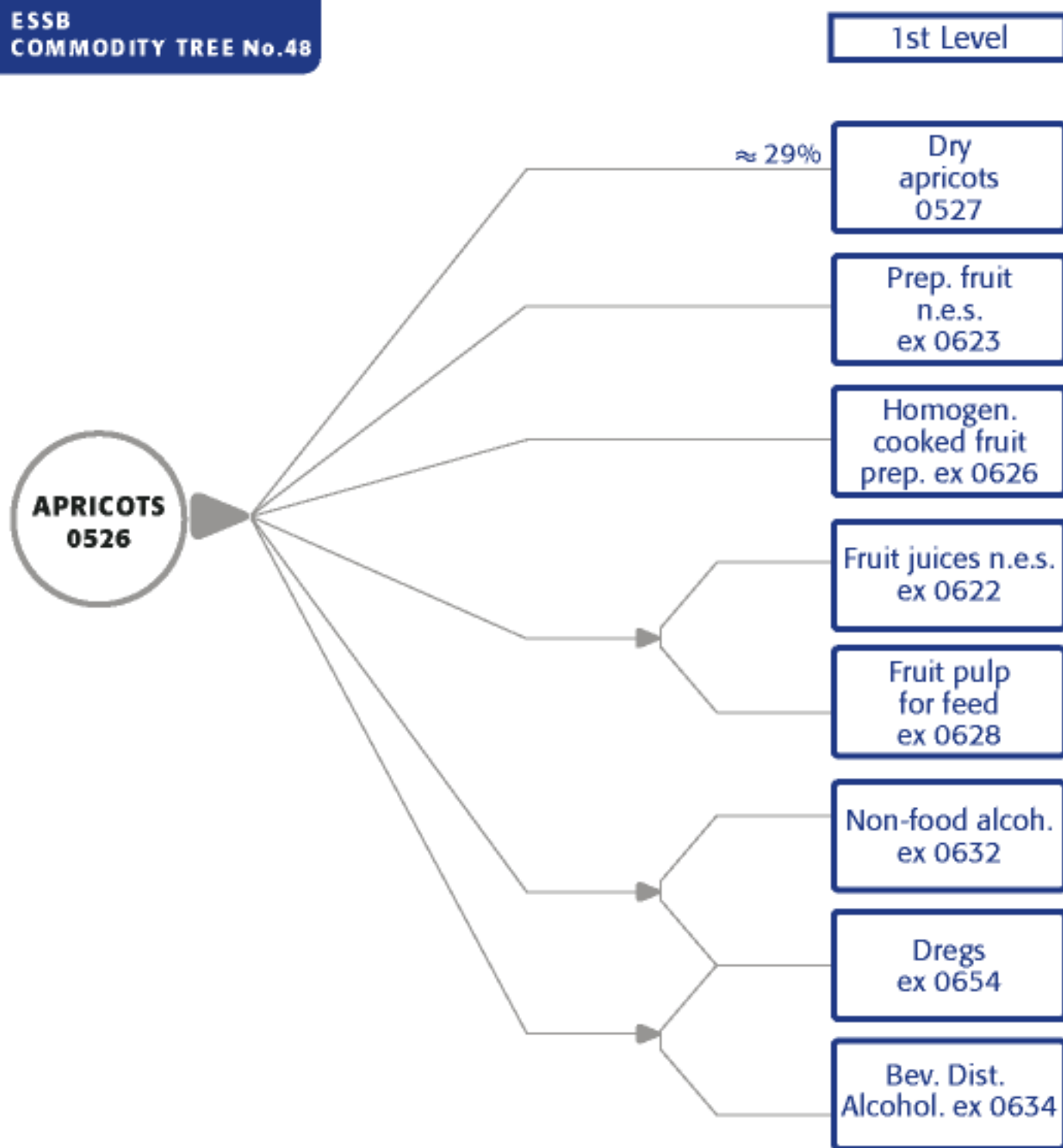
1st Level



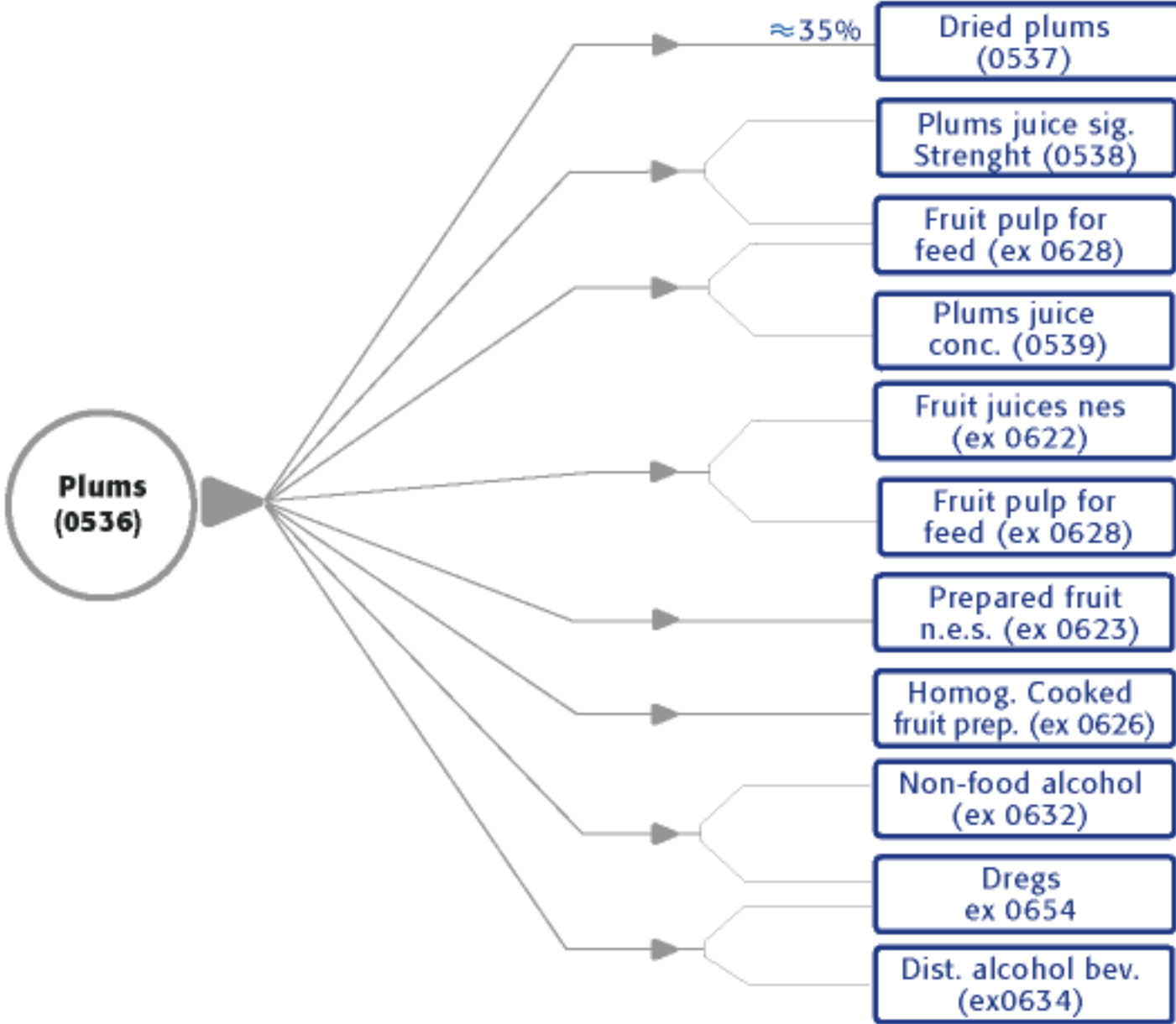


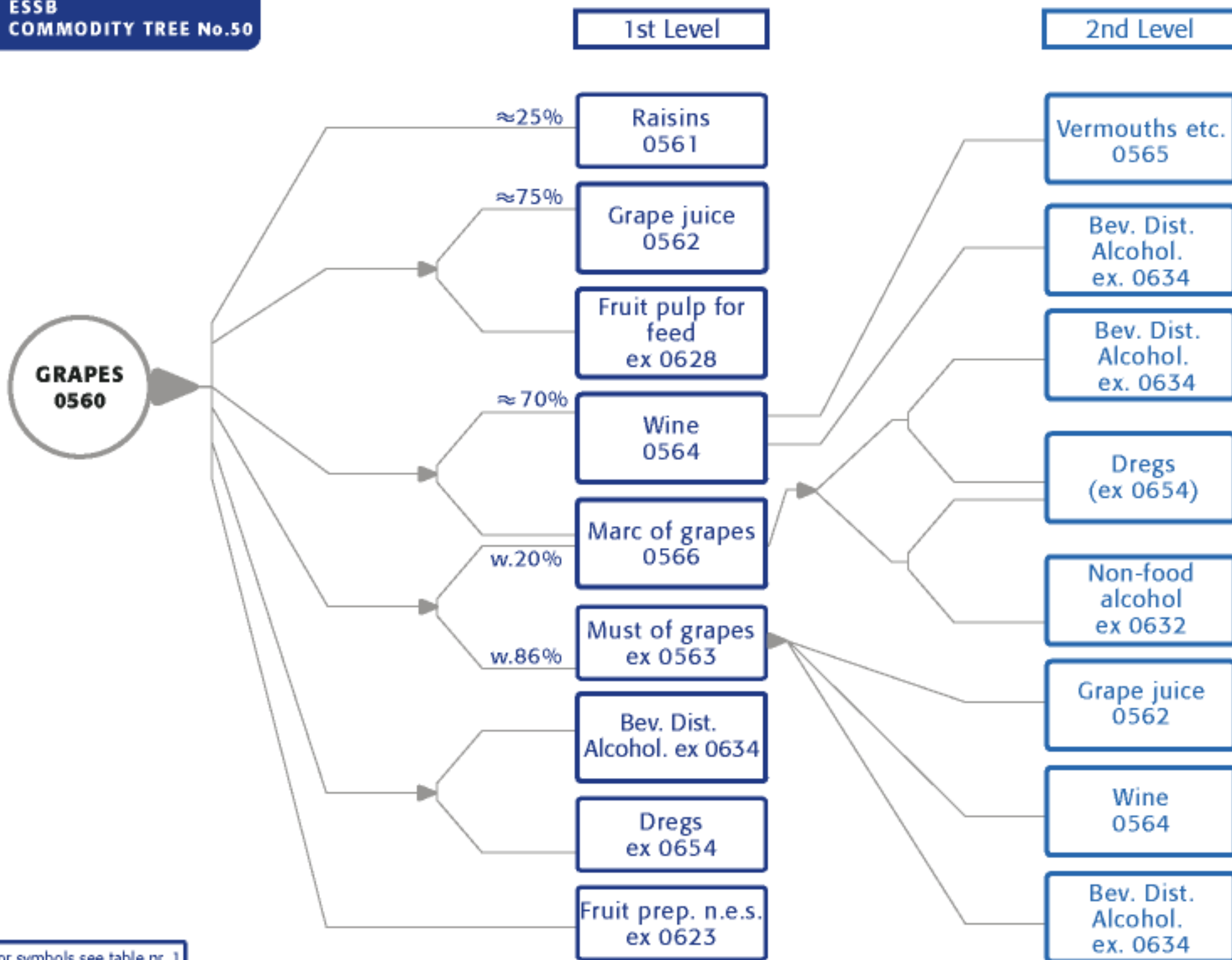




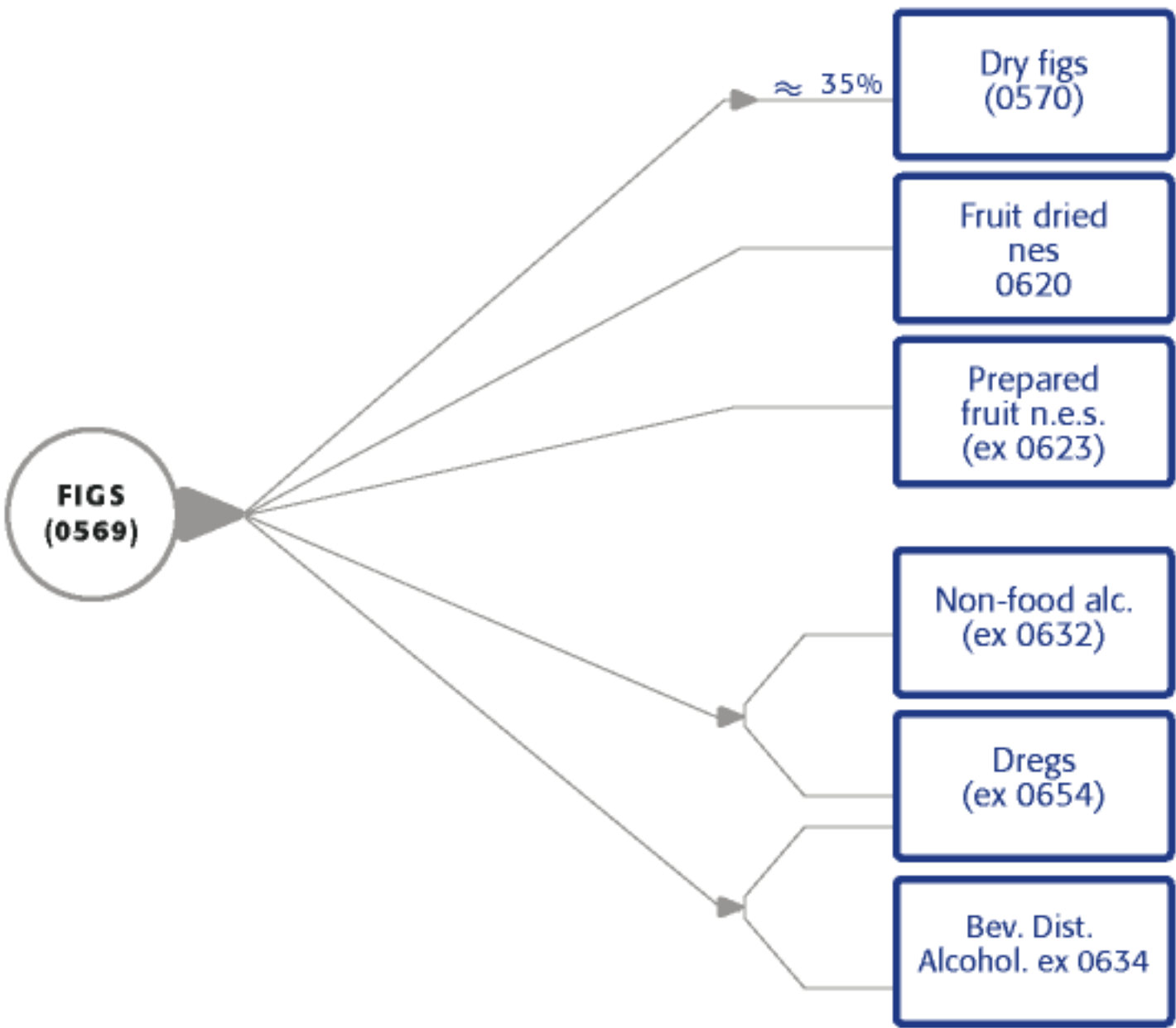


1st Level

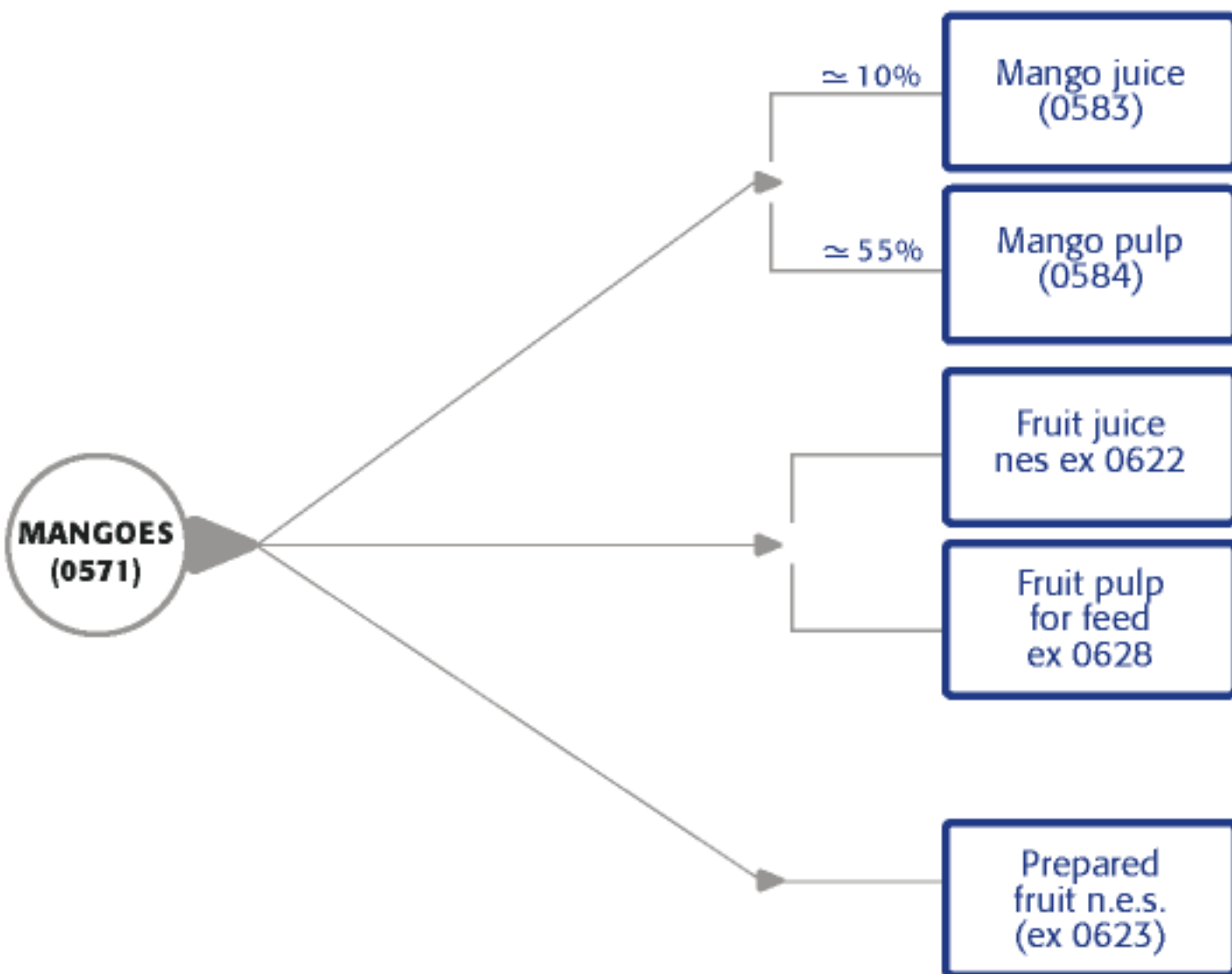


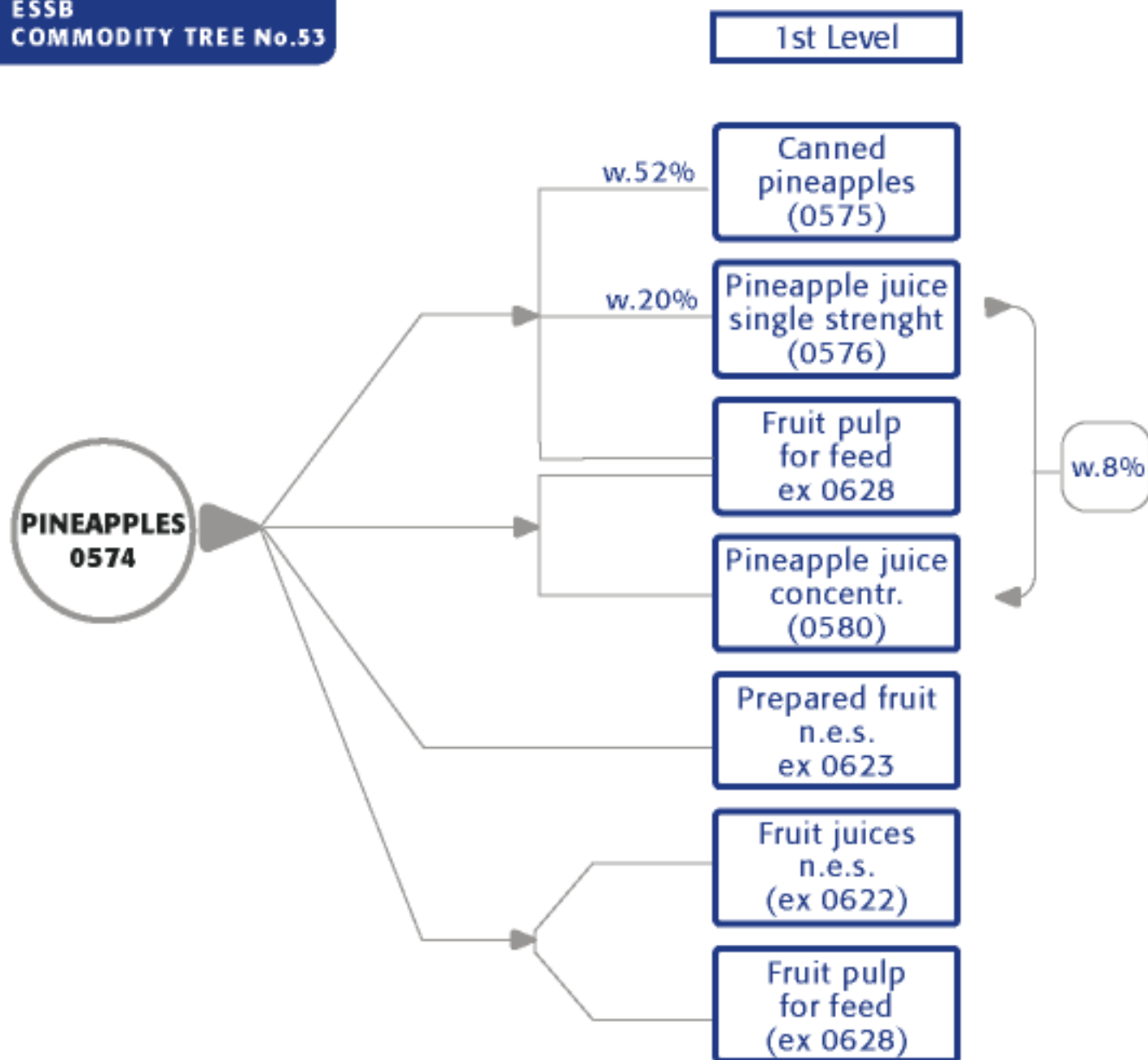


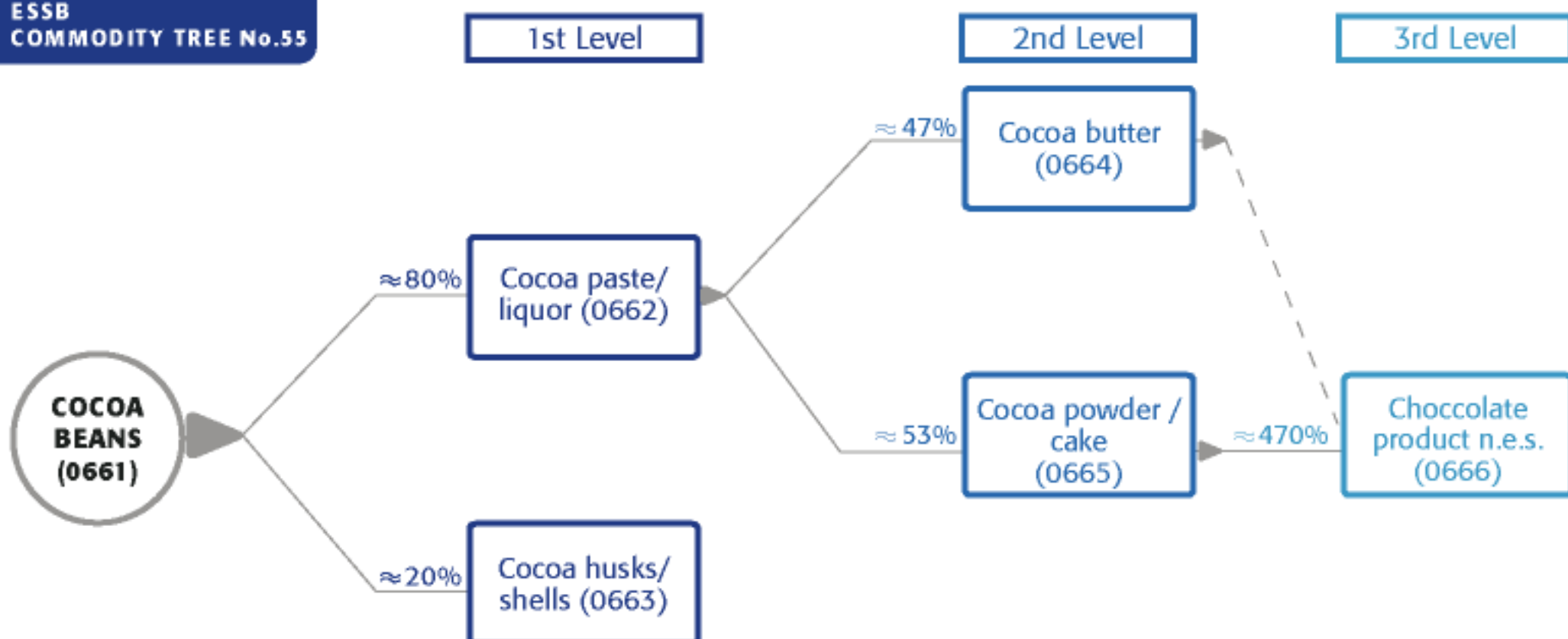
1st Level



1st Level







1/

It is recommended to show the utilization always up to the second level of processing (i. e. as far as cocoa powder/butter). Whenever official or unofficial (e. g. ICCO) data on grindings are available they shall be used.

2/

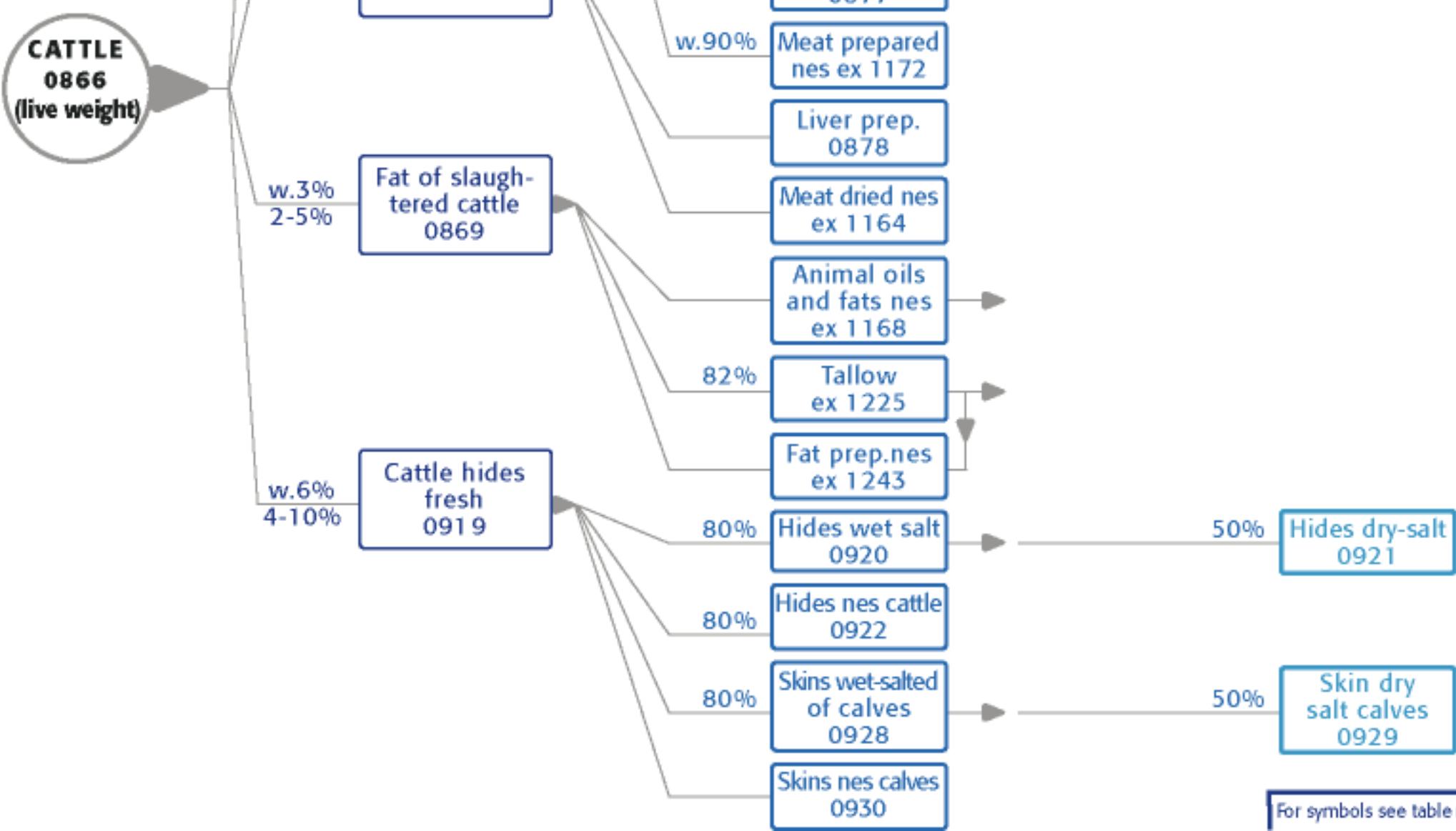
ESC Division compile data on annual consumption of cocoa products expressing it in terms of cocoa beans. It is necessary to reconcile our "food" figures given under "cocoa powder" with those compiled by ESC Division (considering that for each metric ton of cocoa beans given in ESC data we shall show 0.424 MT of cocoa powder in SUA). Please note that consumption of cocoa butter is not strictly related to that of cocoa powder as it is largely used for non-food purposes.

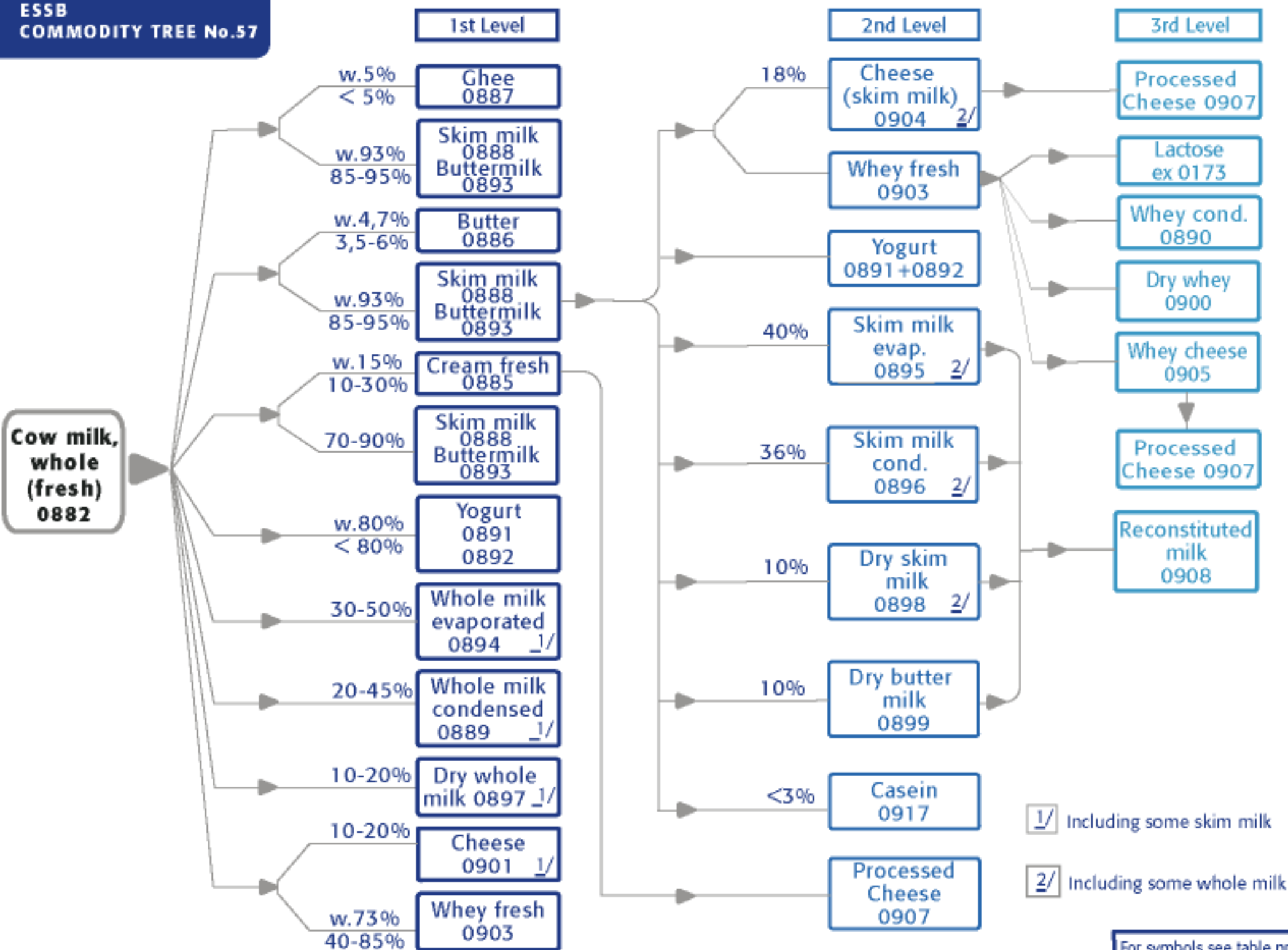
3/

When a country is a net exporter of chocolate it is necessary to reach the third level showing quantities for processing under cocoa powder but only to cover the excess of exports over imports. In this case it is necessary to show also processing of cocoa butter (0.887 MT of butter for every ton of processed powder) but without AUPUS sequence of butter to chocolate.

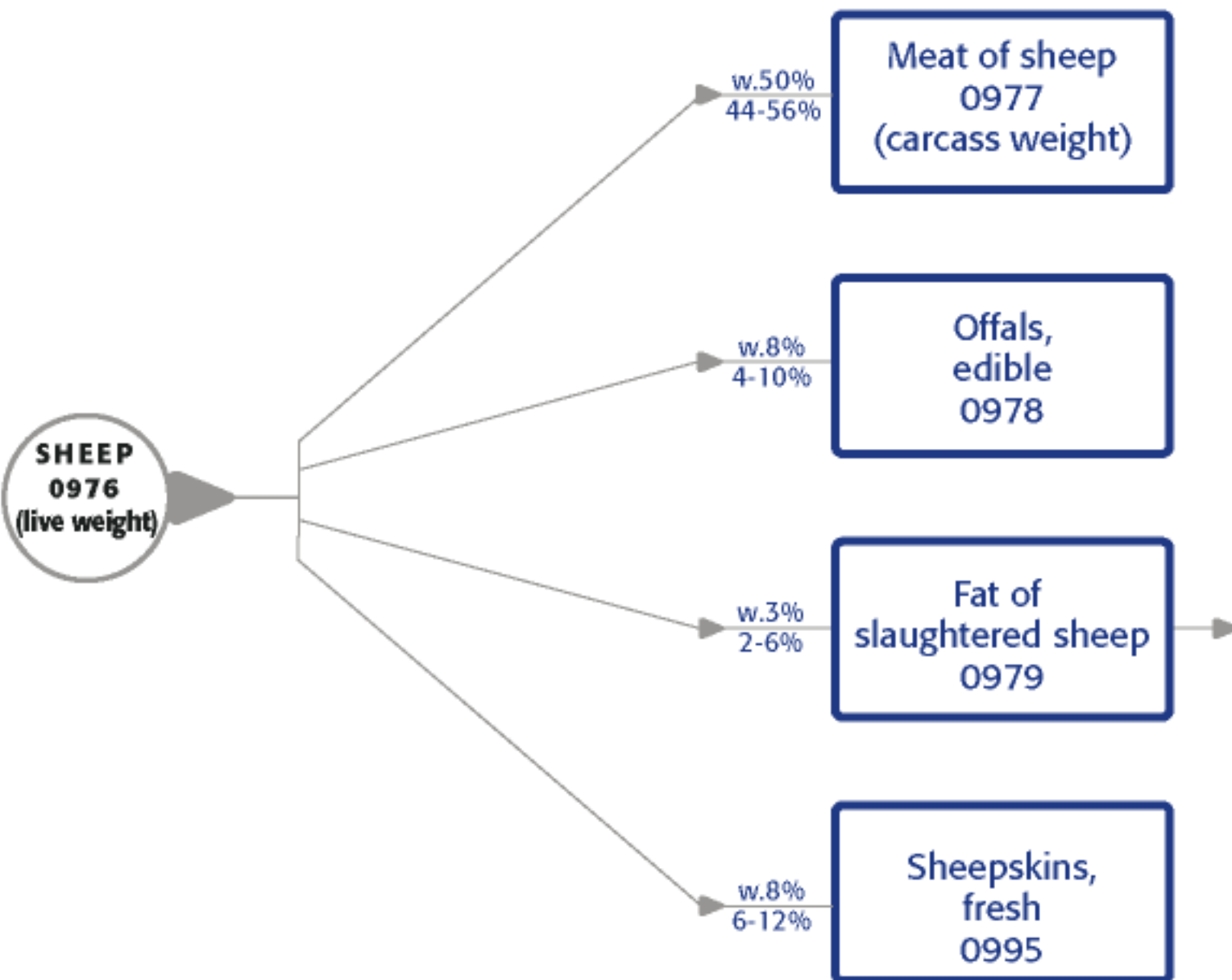
4/

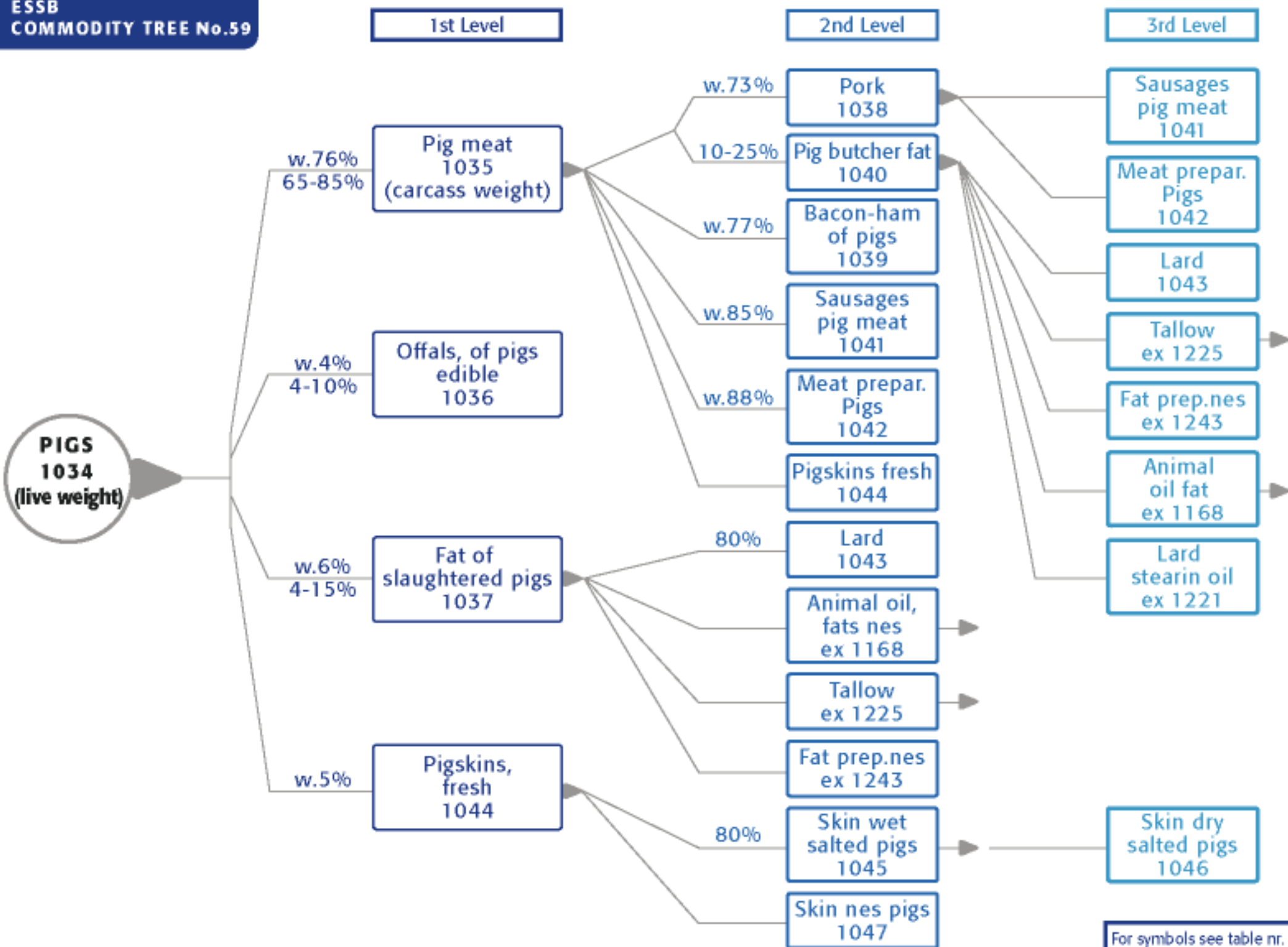
When a country is a net importer of chocolate the balance of the account has to be put for food but account has to be taken of these quantities in comparing our data on food consumption of cocoa products with those compiled by ESC Division. To this end please note that 1 MT of chocolate is equivalent to 0.5 MT of cocoa beans or 0.212 of powder.





1st Level

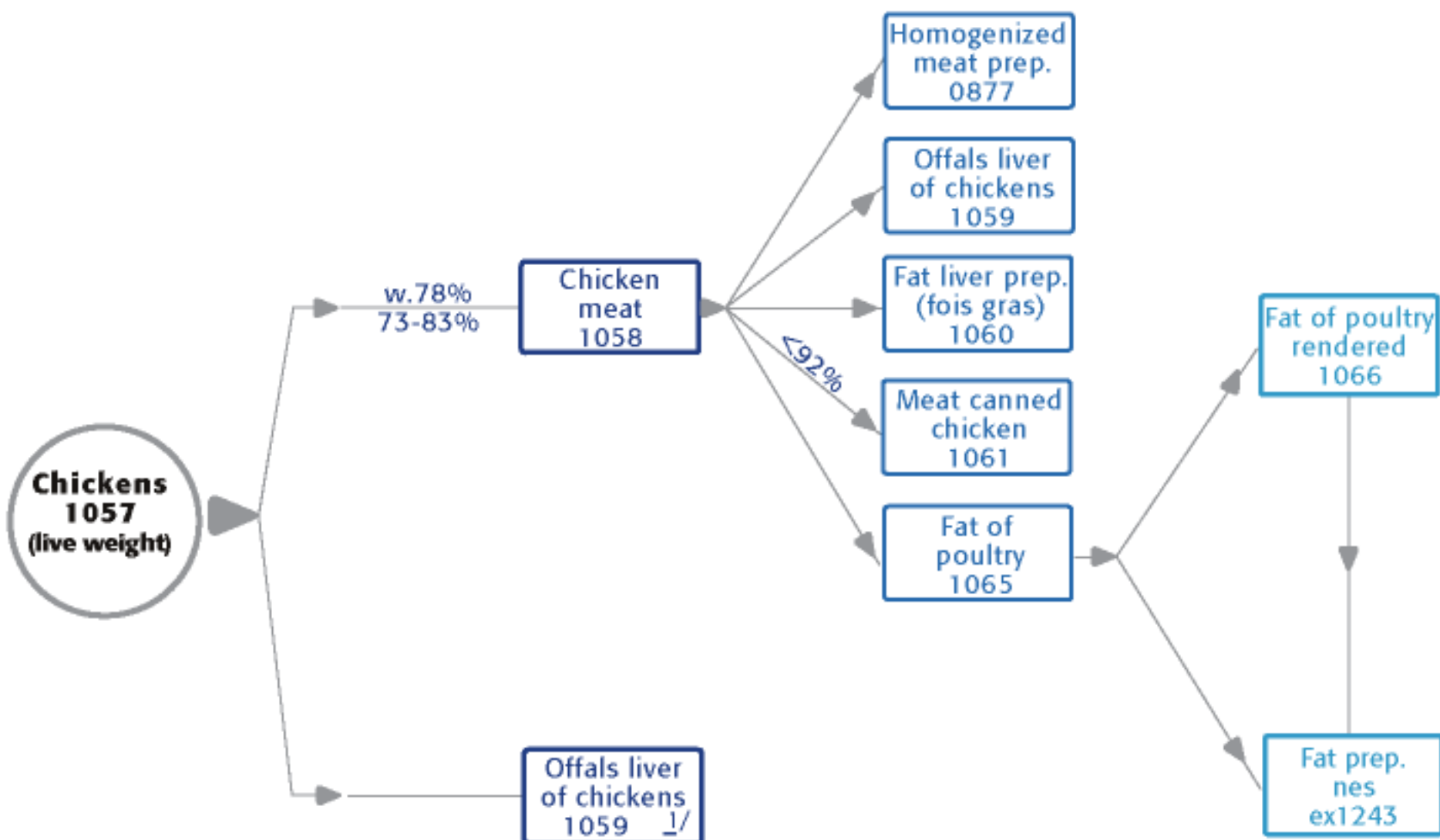




1st Level

2nd Level

3rd Level



When not included in chicken meat

1st Level

**TALLOW
1225**

Margarine
shortening 1242

Fat preparation
nes 1243

Hydrogenated
oils 1275

Fatty acids
oils 431.31
1276

**ANIMAL
OILS & FATS
NES
1168**

Tallow
1225

Margarine
shortening
1242

Fat preparation
nes
1243