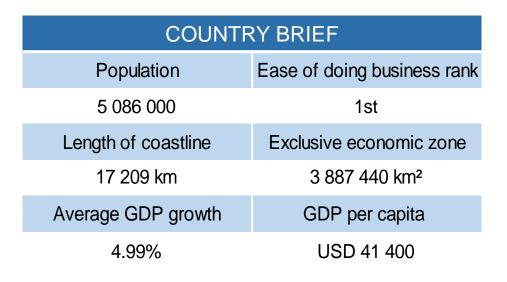
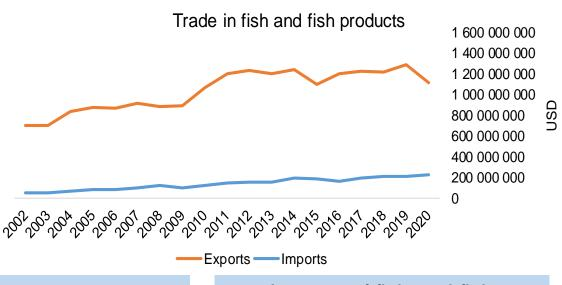


New Zealand

GLOBEFISH Market Profile - 2020





GDP from fisheries

Fish available for consumption

Imports of fish and fish products - 2020

0.85%

25.0 kg/capita

USD 231 676 110

Agricultural GDP from fisheries

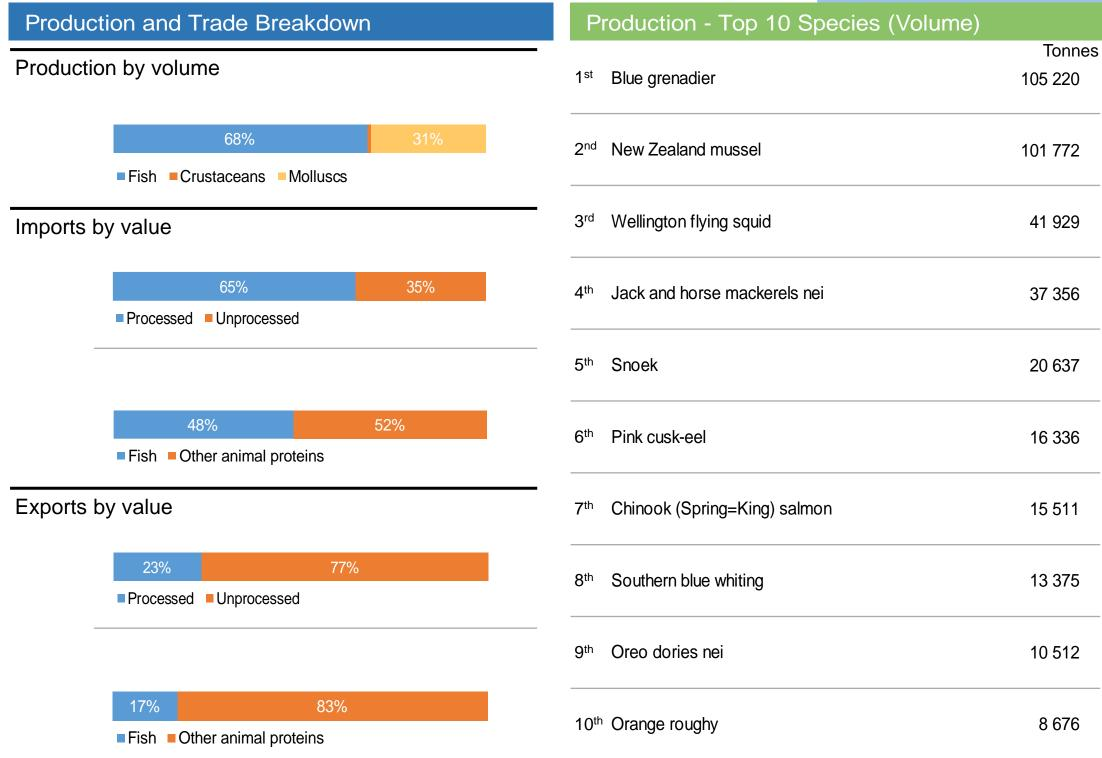
Fisheries and aquaculture production

Exports of fish and fish products - 2020

N/A

Total 482 460 tonnes
Fisheries 75%
Aquaculture 25%

USD 1 118 847 380



٨	ربيطا	Zea	land	20	20	١
-17	IEW	Lea	ıanu	 	ZU	,

In	Imports - Top 10 Products (Value)				Exports - Top 10 Products (Value)			
1 st	Shrimps, prawns	frozen	USD 29 587 060	1 st	Lobsters	live, fresh or chilled	USD 186 203 660	
		HS 0306.17				HS 0306.32		
2 nd	Tunas, skipjack, bonito	prepared or preserved; whole or in pieces HS 1604.14	28 251 430	2 nd	Mussels	frozen HS 0307.32	159 972 060	
3 rd	Fish fats or oils and fractions thereof	not chemically modified or from fish-livers	15 854 260	3 rd	Squid, cuttlefish	frozen	124 568 870	
		HS 1504.20				HS 0307.43		
4 th	Shrimps, prawns	prepared or preserved, not in airtight containers	15 293 380	4 th	Fish, other than species in 0304.7	frozen fillets	96 275 370	
		HS 1605.21				HS 0304.79		
5 th	Fish, other than species in 0304.7	frozen fillets	14 437 930	5 th	Fish, other than species in 0303	frozen; excluding fillets, livers and roes	84 900 950	
		HS 0304.79				HS 0303.89		
6 th	Pacific, Atlantic, Danube salmon	smoked, including fillets	13 229 500	6 th	Jack, horse mackerel	frozen; excluding fillets, livers and roes	43 204 070	
		HS 0305.41				HS 0303.55		
7 th	Crustaceans	frozen; includes derivative flours, meals and pellets HS 0306.19	11 520 740	7 th	Pacific salmon	fresh or chilled; excluding fillets, livers and roes HS 0302.13	42 646 180	
8 th	Fish	prepared or preserved	10 934 460	8 th	Fish	frozen; excluding fillets, livers and roes	31 920 790	
		HS 1604.20				HS 0303.69		
9 th	Fish, other than species in 1604	prepared or preserved; whole or in pieces HS 1604.19	10 529 670	9 th	Fish, other than species in 0302	fresh or chilled; excluding fillets, livers and roes HS 0302.89	31 720 470	
10 th	Toothfish	frozen; excluding fillets, livers and roes	9 782 920	10 ^{tl}	Fish, other than species in 0304	frozen fillets	28 716 980	
		HS 0303.83			300 1	HS 0304.89	HS codes	

A GLOBEFISH Product

Information, Disclaimer

Sources

Established in 1984, GLOBEFISH is a multi-donor funded project in the Fisheries Division of the Food and Agriculture Organization of the United Nations (FAO), responsible for providing up-to-date market and trade information on fish and fish products.

Visit our website

Subscribe to our newsletter or email us

Recent Publications



Globefish Highlights

Our flagship publication, focused on prices and analysis of market trends covering a variety of major commodities. Released quarterly.





Comprehensive coverage of Chinese price trends, market information for commercially significant species, along with industry news and policy updates.

Released quarterly.



Market and price analysis for fish and fish products in the European market. Released monthly.



This is the second edition of the GLOBEFISH Market Profiles produced for this country, and was made at the beginning of 2023.

These profiles are based on nationally reported data or information published by international agencies. As the profile is intended to reflect the most up to date information available, reporting varv between sections years may and commodities.

The designations employed and the presentation of material in this information product do not imply the expression of any opinion whatsoever on the part of FAO concerning the legal or constitutional status of any country, territory or sea area, or the delimitation of frontiers or boundaries.

The data herein presented is compiled by FAO staff at the time of its production, "as is" and "as available", and every effort is made to ensure. but not guarantee, their timeliness, accuracy and completeness. FAO assumes no responsibility for errors and omissions in the data provided. Users are, however, kindly asked to report any errors or deficiencies in this product to FAO GLOBEFISH (globefish@fao.org).

Please note

Re-exports and re-imports are not included. The term N/A has been used to indicate that information was not found in the indicated sources. The classification of fish and fish products as either processed or unprocessed is very broad and is intended for indicative purposes only.

HS codes for fish and fish products International trade codes for fish and fish products in a user friendly format.



Sources and time periods:

-Fishing and aquaculture production (2020): FAO's Global Fishery and Aquaculture Production **Statistics**

-Fish available for consumption (2017): FAO's Fishery and Aquaculture Statistics 2019

-Population (2020), GDP Growth (2016-2020), GDP per Capita (2020):

IMF's World Economic Outlook Databases

-Imports, Exports and Share of Trade (2020): FAO's Global Fishery and Aquaculture **Commodities Statistics**

-GDP, GDP from fisheries, GDP from agriculture (2020):

World Bank's World Development Indicators. OECD's National Accounts Statistics or **UNSD's National Accounts**

-Ease of doing business (2020): World Bank's Ease of Doing Business ranking

-Length of Coastline, Exclusive Economic Zone, Exclusive Fishing Zone (2003): **UNEP's Global Environment Outlook**

GLOBEFISH

Explore more market information on the GLOBEFISH website



European Price Dashboard Hundreds of prices. updated every Monday



