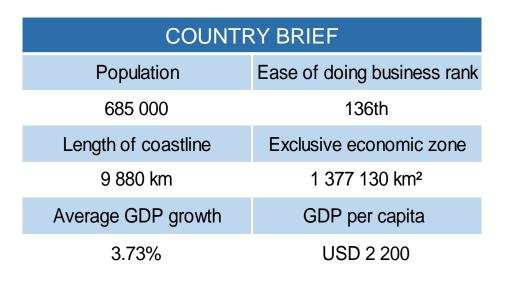
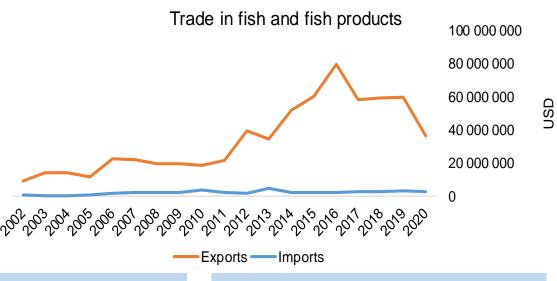


Solomon Islands

GLOBEFISH Market Profile - 2020





GDP from fisheries

Fish available for consumption

Imports of fish and fish products - 2020

N/A

30.3 kg/capita

USD 2 776 270

Agricultural GDP from fisheries

N/A

| Fisheries and aquaculture production | | | | | |
|--------------------------------------|---------------|--|--|--|--|
| Total | 40 874 tonnes | | | | |
| isheries | 100% | | | | |

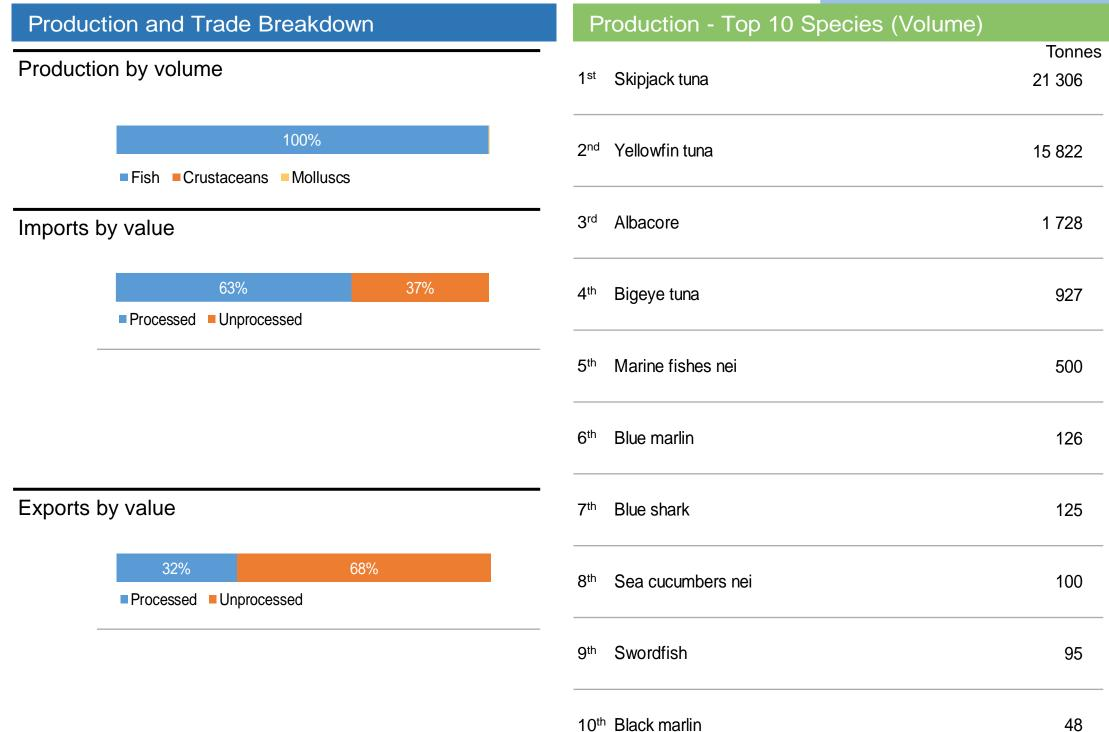
0%

Aquaculture

Exports of fish and fish products - 2020

USD 36 875 570

Solomon Islands 2020



| Sol | lomon | Islands | 2020 |
|-----|-------|---------|--------|
| JU | | ISIAHU | 5 ZUZU |

| Imports - Top 10 Products (Value) | | | Е | Exports - Top 10 Products (Value) | | | |
|-----------------------------------|--|---|----------------|-----------------------------------|--|--|-------------------|
| 1 st | Mackerel | prepared or preserved; whole or in pieces HS 1604.15 | USD 874 060 | 1 st | Skipjack, stripe-bellied bonito | frozen; excluding fillets, livers and roes HS 0303.43 | USD 13 470 800 |
| 2 nd | Tunas, skipjack, bonito | prepared or preserved; whole or in pieces HS 1604.14 | 465 380 | 2 nd | Tunas | frozen; excluding fillets, livers and roes HS 0303.49 | 7 700 000 |
| 3 rd | Mackerel | frozen; excluding fillets, livers and roes HS 0303.54 | 439 060 | 3 rd | Fish, other than species in 0305.4 | smoked, including fillets HS 0305.49 | 7 500 000 |
| 4 th | Sardines, sardinella, brisling or sprats | prepared or preserved; whole or in pieces HS 1604.13 | 357 840 | 4 th | Yellowfin tunas | frozen; excluding fillets, livers and roes HS 0303.42 | 3 371 180 |
| 5 th | Fish, other than species in 0303.5 | frozen; excluding fillets, livers and roes HS 0303.59 | 223 170 | 5 th | Fish | prepared or preserved HS 1604.20 | 2 071 570 |
| 6 th | Tunas | frozen; excluding fillets, livers and roes HS 0303.49 | 100 210 | 6 th | Tunas, skipjack, bonito | prepared or preserved; whole or in pieces HS 1604.14 | 1 481 310 |
| 7 th | Fish, other than species in 0303 | frozen; excluding fillets, livers and roes HS 0303.89 | 77 240 | 7 th | Sea cucumbers | dried, smoked, salted or in brine or smoked HS 0308.19 | 683 470 |
| 8 th | Shrimps, prawns | frozen HS 0306.17 | 74 300 | 8 th | Bigeye tunas | frozen; excluding fillets, livers and roes HS 0303.44 | 453 420 |
| 9 th | Skipjack, stripe-bellied bonito | frozen; excluding fillets, livers and roes HS 0303.43 | 37 340 | 9 th | Tunas, skipjack, stripe- bellied bonito | frozen fillets HS 0304.87 | 70 680 |
| 10 th | Fish | prepared or preserved | 17 400 | 10 th | ¹ Fish heads, tails, maws | dried, smoked, salted or in brine | 50 570 |
| | | HS 1604.20 | | | | HS 0305.72 | HS codes |

A GLOBEFISH Product

Information, Disclaimer

Sources

Established in 1984, GLOBEFISH is a multi-donor funded project in the Fisheries Division of the Food and Agriculture Organization of the United Nations (FAO), responsible for providing up-to-date market and trade information on fish and fish products.

Visit our website

Subscribe to our newsletter or email us

Recent Publications



Globefish Highlights

Our flagship publication, focused on prices and analysis of market trends covering a variety of major commodities. Released quarterly.





Comprehensive coverage of Chinese price trends, market information for commercially significant species, along with industry news and policy updates.

Released quarterly.



Market and price analysis for fish and fish products in the European market. Released monthly.



This is the second edition of the GLOBEFISH Market Profiles produced for this country, and was made at the beginning of 2023.

These profiles are based on nationally reported data or information published by international agencies. As the profile is intended to reflect the most up to date information available, reporting varv between sections years may and commodities.

The designations employed and the presentation of material in this information product do not imply the expression of any opinion whatsoever on the part of FAO concerning the legal or constitutional status of any country, territory or sea area, or the delimitation of frontiers or boundaries.

The data herein presented is compiled by FAO staff at the time of its production, "as is" and "as available", and every effort is made to ensure. but not guarantee, their timeliness, accuracy and completeness. FAO assumes no responsibility for errors and omissions in the data provided. Users are, however, kindly asked to report any errors or deficiencies in this product to FAO GLOBEFISH (globefish@fao.org).

Please note

Re-exports and re-imports are not included. The term N/A has been used to indicate that information was not found in the indicated sources. The classification of fish and fish products as either processed or unprocessed is very broad and is intended for indicative purposes only.

HS codes for fish and fish products International trade codes for fish and fish products in a user friendly format.



Sources and time periods:

-Fishing and aquaculture production (2020): FAO's Global Fishery and Aquaculture Production **Statistics**

-Fish available for consumption (2017): FAO's Fishery and Aquaculture Statistics 2019

-Population (2020), GDP Growth (2016-2020), GDP per Capita (2020):

IMF's World Economic Outlook Databases

-Imports, Exports and Share of Trade (2020): FAO's Global Fishery and Aquaculture **Commodities Statistics**

-GDP, GDP from fisheries, GDP from agriculture (2020):

World Bank's World Development Indicators. OECD's National Accounts Statistics or **UNSD's National Accounts**

-Ease of doing business (2020): World Bank's Ease of Doing Business ranking

-Length of Coastline, Exclusive Economic Zone, Exclusive Fishing Zone (2003): **UNEP's Global Environment Outlook**

GLOBEFISH

Explore more market information on the GLOBEFISH website



European Price Dashboard Hundreds of prices. updated every Monday



