May 2014 FC 153/INF/3



联合国粮食及 农业组织 Food and Agriculture Organization of the **United Nations**

Organisation des Nations et l'agriculture

Продовольственная и Unies pour l'alimentation сельскохозяйственная организация Объединенных Наций

Organización de las Naciones Unidas para la Alimentación y la Agricultura

منظمة ستسه الأغذية والزراعة للأمم المتحدة E

FINANCE COMMITTEE

Hundred and Fifty-third Session

Rome, 12 - 14 May 2014

Report on the Utilization of WFP's Advance Financing Mechanisms (1 January – 31 December 2013)

Queries on the substantive content of this document may be addressed to:

Mr Finbarr Curran Director, Budget & Programming Division World Food Programme Tel: +3906 6513 2408



2 FC 153/INF/3

EXECUTIVE SUMMARY

➤ On-time delivery of food to beneficiaries is crucial for WFP's operations. Advance financing means allocating funds to a project using forecast contributions as collateral. WFP's advance financing mechanisms are the Immediate Response Account (IRA) and the Working Capital Financing Facility (WCFF).

IRA

- ➤ The IRA, established in December 1991 by the forerunner of the Executive Board, is a multilateral funding facility that enables WFP to provide immediate assistance in emergencies, including logistics and non-food costs. The current target level is USD70 million.
- ➤ The IRA proved its value in 2013 by enabling WFP to respond immediately to situations that demand rapid injections of resources. Allocations from the IRA in 2013 amounted to USD165.3 million which was allocated to start and support 46 relief operations 18 protracted relief and recovery operations (PRROs), three special operation (SO) and 25 emergency operations (EMOPs); of the latter, 10 were immediate-response EMOPs approved under the delegated authority of Country Directors, Regional Directors and the Director of Emergencies.

WCF

- ➤ The Executive Board approved a WCFF ceiling of USD180 million in January 2005, following successful pilot schemes, and subsequently increased the facility ceiling in October 2010 to USD557 million. This enabled the Executive Director to ensure that projects continued to receive advance funding pending confirmation of forecast contributions, within established risk-management parameters.
- ➤ In 2013, advances totalling USD675.2 million were made from the Working Capital Facility. 67.1 percent of this funding was advanced to EMOPs, 17.3 percent to PRROs, 7.1 percent to development projects and country programmes, 2.4 percent to SOs and 6.1 percent to corporate services.
- ➤ Under the WCFF, the Forward Purchase Facility (FPF) was established in June 2008 with a pilot allocation from the WCF. On the basis of the successful pilot, in 2010 the Board approved use of up to USD150 million for allocation to the FPF. In view of increasing demand reflecting the value of the new approach, in June 2012 the Board approved a further increase of the FPF allocation from the WCF from USD150 million to USD300 million. An additional USD50 million was approved by the Executive Board in November 2013, earmarked for surge capacity in the supply chain.
- ➤ WFP's forward-purchase mechanisms enabled it to buy nearly 955,000 mt of food in 2013, of which 873,000 mt had been procured by projects in more than 30 country offices. Lead times were reduced by an average of two-and-a-half months, a 71 percent improvement.

GUIDANCE SOUGHT FROM THE FINANCE COMMITTEE

➤ The Finance Committee is requested to take note of WFP's "Report on the Utilization of WFP's Advance Financing Mechanisms (1 January–31 December 2013)".

Draft Advice

➤ The FAO Finance Committee advises the Executive Board, in accordance with Article XIV of the General Regulations of WFP, to take note of the "Report on the Utilization of WFP's Advance Financing Mechanisms (1 January −31 December 2013)"



Executive Board Annual Session

Rome, 3-6 June 2014

RESOURCE, FINANCIAL AND BUDGETARY MATTERS

Agenda item 6

For information*



Distribution: GENERAL
WFP/EB.A/2014/6-K/1
2 May 2014
ORIGINAL: ENGLISH

REPORT ON THE UTILIZATION OF WFP'S ADVANCE FINANCING MECHANISMS (1 JANUARY-31 DECEMBER 2013)

This document is printed in a limited number of copies. Executive Board documents are available on WFP's Website (http://executiveboard.wfp.org).

^{*} In accordance with the Executive Board's decisions on governance, approved at the Annual and Third Regular Sessions, 2000, items for information should not be discussed unless a Board member specifically requests it, well in advance of the meeting, and the Chair accepts the request on the grounds that it is a proper use of the Board's time.

2 WFP/EB.A/2014/6-K/1

NOTE TO THE EXECUTIVE BOARD

This document is submitted to the Executive Board for information.

The Secretariat invites members of the Board who may have questions of a technical nature with regard to this document to contact the WFP staff focal points indicated below, preferably well in advance of the Board's meeting.

Director, RMB*: Mr F. Curran tel.: 066513-2408

Chief, RMBB**: Mr C. Gardner tel.: 066513-2077

Should you have any questions regarding availability of documentation for the Executive Board, please contact the Conference Servicing Unit (tel.: 066513-2645).

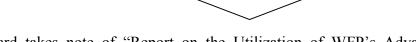


^{*} Budget and Programming Division

^{**} Organizational Budgeting Service

WFP/EB.A/2014/6-K/1 3





The Board takes note of "Report on the Utilization of WFP's Advance Financing Mechanisms (1 January–31 December 2013)" (WFP/EB.A/2014/6-K/1).

* This is a draft decision. For the final decision adopted by the Board, please refer to the Decisions and Recommendations document issued at the end of the session.



_

4 WFP/EB.A/2014/6-K/1

Introduction

 On-time delivery of food to beneficiaries is crucial for WFP's operations. In the last decade WFP has developed its advance financing mechanisms with a view to improving operational effectiveness and efficiency, and in particular the timeliness of food deliveries to beneficiaries.

2. Advance financing means allocating funds to a project using forecast contributions as collateral. Once the collateral is confirmed, the project repays the advance. This enables country offices to reduce the lead-time from a donor's expression of interest in contributing to an operation to delivery of food to beneficiaries. WFP's advance financing mechanisms are the Immediate Response Account (IRA) and the Working Capital Financing Facility (WCFF).

Immediate Response Account

- 3. The IRA, established in December 1991 by the forerunner of the Executive Board, is a multilateral funding facility that enables WFP to provide immediate assistance in emergencies, including logistics and non-food costs. The current target level, set in 2004, is USD 70 million.
- 4. The IRA serves as a replenishable fund and a revolving fund. It is replenished by donors' direct contributions (see Annex I). The term "revolving" means that funds allocated from the IRA to an operation may subsequently be reimbursed using donors' contributions received for that operation. Contributions that are used for this purpose are accounted for and reported under the operation to which they were pledged.
- 5. Allocations from the IRA (see Annex II) are loaned to operations in anticipation of donors' contributions. If no donations are received the loan may be regarded as a permanent non-reimbursable grant from the IRA.

Working Capital Financing Facility

- 6. The Board approved a WCFF ceiling of USD 180 million in January 2005 following successful pilot schemes, and increased the ceiling in October 2010 to USD 557 million. This enabled the Executive Director to ensure that projects continued to receive advance funding pending confirmation of forecast contributions within established risk-management parameters.
- 7. The WCFF has become an essential tool for efficient project implementation. By 2008, demand had grown significantly as contribution forecasts improved and as country offices became more familiar with the process. The Forward Purchase Facility (FPF), piloted in 2008 in the Horn of Africa and southern Africa, operates with various funds including those from the WCFF but food is not released to projects until they have confirmed contributions or forecast contributions advanced using the WCFF or IRA.



WFP/EB.A/2014/6-K/1 5

IMMEDIATE RESPONSE ACCOUNT

8. As a flexible funding mechanism, the IRA enables WFP to respond proactively to impending emergencies.

9. The IRA proved its value in 2013 by enabling WFP to respond immediately to situations that demand rapid injections of resources. Allocations from the IRA in 2013 were 31 percent higher than in 2012 with USD 165.3 million allocated to start and support 46 relief operations — 18 protracted relief and recovery operations (PRROs), 3 special operations and 25 emergency operations (EMOPs); of the EMOPs 10 were immediate-response EMOPs approved under the delegated authority of Country Directors, Regional Directors and the Director of Emergencies.

TABLE 1: IMMI	EDIATE RE		ACCOUNT million)	MOVEMEN	TS 2008–2	2013
	2008	2009	2010	2011	2012	2013
New contributions	60.7	52.7	37.3	38.1	56.2	52.1
Allocations	140.6	136.6	151.9	161.9	126.1	165.3
Revolved funds	97.6	86.3	113.0	104.4	82.4	88.6

- 10. In 2013 significant support was provided for the Syrian regional emergency response, and for food-insecure vulnerable groups in the Niger and Somalia. Operations receiving multiple IRA allocations were EMOPs in the Central African Republic, the Philippines, South Sudan and the Syrian Arab Republic; and PRROs in Kenya, Niger and Somalia.
- 11. Ten immediate-response EMOPs were approved in 2013 (15 in 2012) with a total value of USD 9.6 million (USD 13.4 million in 2012). In 2013, the IRA also supported emergency preparedness and needs assessments for emerging situations in eight countries valued at USD 1.4 million; in 2012 such support had been given in eight countries at a cost of USD 1.1 million.
- 12. In 2013 there was a decrease of USD 4.1 million 7 percent in new contributions to the IRA when compared with 2012. However, the level of allocations increased by USD 39.2 million 31 percent (see Annex III). When an advance from the IRA is requested, allocations are made against funds in the account; the availability of funding depends on the timing of new contributions and of advances being repaid. The balance available in 2013 was rarely sufficient to allow large allocations even though the number of allocations was the same as in 2011.
- 13. At the end of 2013, the IRA balance stood at USD 14.1 million, compared with USD 38.7 million at the end of 2012.



6 WFP/EB.A/2014/6-K/1

WORKING CAPITAL FINANCING FACILITY

14. In 2013, advances totalling USD 675.2 million were made from the WCFF (see Table 2). There were 120 loans totalling USD 618.2 million made to 62 operations. Two loans totalling USD 16.15 million were made to 12 operations against anticipated multilateral contributions. Eight advances totalling USD 35.8 million were made in 2013 for security, telecommunications, evaluation and the food-security cluster; the FPF received two advances totalling USD 21.2 million. In terms of operations, 67.1 percent of this funding was advanced to EMOPs, 17.3percent to PRROs, 7.1 percent to development projects and country programmes, 2.4 percent to special operations and 6.1 percent to corporate services.

TAE	BLE 2: ADVAI	NCE FINANCING	LOANS
Year	No. of loans	Total advanced (USD million)	Average amount (USD million)
2004	5	27.1	5.4
2005	10	154.5	15.5
2006	4	36.8	9.2
2007	21	157.3	7.5
2008	58	324.6	5.6
2009	35	227.1	6.5
2010	62	418.8	6.8
2011	64	439.1	6.9
2012	120	636.1	5.3
2013	132	675.2	5.1
ALL YEARS	511	3 096.6	6.41

15. Advances from the WCFF totalling USD 100 million enabled the country offices in Chad, South Sudan and the Sudan to pre-position food before the rainy season. Support funds totalling USD 56.7 million were advanced to country offices in the Sahel. Operations for the Syrian crisis received advances of USD 233.2 million to assist refugees and displaced people. Advances totalling USD 91.5 million went to Ethiopia, the Philippines, the Sudan and Yemen to avert pipeline breaks. It was not possible to make any other advances because the limit for WCFF was approached at key points in the year.

FORWARD PURCHASE FACILITY

- 16. The FPF is a special account established in June 2008 with a pilot allocation of USD 60 million from the WCFF to implement a forward purchase approach. From then until July 2010, WFP utilized the funds to purchase 440,000 mt of cereals and pulses valued at USD 128 million. On the basis of the successful pilot, in 2010 the Board approved use of up to USD 150 million for allocation to the FPF.
- 17. In view of increasing demand reflecting the value of the new approach, in June 2012 the Board approved an increase of the FPF allocation from the WCFF from USD 150 million to USD 300 million. At EB.2/2013, the Board approved a further USD 50 million to meet any sudden surge in supply chain needs in an emergency.



WFP/EB.A/2014/6-K/1 7

18. The main objective of the FPF is to improve efficiency and effectiveness in responding to beneficiary needs by:

- accelerating food deliveries through anticipation of the supply process;
- enabling WFP to exploit favourable market conditions; and
- reducing response times in emergencies.

Highlights in 2013

- 19. Forward purchases of food amounted to 955,000 mt in 2013, with an average of 342,000 mt available for forward purchase throughout the year. Thirty country offices bought 873,000 mt of food from the FPF inventory, with an average lead-time of two and half months, an improvement of 71 percent over the lead-time needed under the conventional procurement process.
- 20. Almost 80 percent of the food purchased for the East Africa supply line 477,000 mt was delivered to country offices through FPF, with an average lead-time of 19 days as opposed to the average of 108 days needed under the conventional purchase process.
- 21. Half of food purchased by countries in the West Africa supply line 128,000 mt was delivered through FPF, with an average lead-time of 20 days as opposed to the average 104-day lead-time under the conventional process.
- 22. The North Africa and Middle East supply line, established in December 2012, delivered 210,000 mt of food for the Syrian crisis. This represented 72 percent of the total food delivered to the operations, reducing the average lead-time to 25 days.
- 23. The FPF supply line in southern Africa, established in May 2013, provided 58,000 mt of food 60 percent of the total purchased from May to December with an average lead-time of 37 days, as opposed to the average of lead-time of 120 days under the conventional process.
- 24. Storing WFP food at forward positioning locations resulted in further efficiencies, as consignment storage beyond the free storage periods was kept to a minimum. The improved efficiencies and increased alignment between the global FPF supply and operational demand was a result of increases in the capital available for FPF supply lines and larger amounts of food in the FPF supply line purchased and delivered on time to country offices.

Challenges

- \Rightarrow Donor visibility
- 25. When food for WFP operations is purchased through traditional means, donor visibility requests can usually be accommodated, for example by ordering in bags marked with a donor name or logo. To save time and money, an alternative is partial consignment marking using up to 20,000 new donor bags per 10,000 mt of food.
- 26. These visibility options are more difficult to apply to FPF consignments, which are ordered ahead of donations and dispatched quickly from central locations once funding is available for projects. Where marking is to be undertaken, a faster and less expensive option is to place donor tags on bags or stickers on boxes, with a maximum of 20,000 tags or stickers per 10,000 mt.
- 27. With FPF consignments accounting for an increasing proportion of total WFP purchases, more efficient options for donor visibility are being sought. Proposed options include: placing banners with donor logos at distribution sites; including photographs of



8 WFP/EB.A/2014/6-K/1

donor-marked bags in WFP publications; issuing press releases; and undertaking public relations campaigns. WFP will always opt for the approach that provides the highest value for donor contributions and ensures timely delivery to beneficiaries.

	TABLE 3	DONOR VISIBILITY OPTION	s
Visibility option	Cost	Impact on timeliness of food delivery	Action involved
Complete repackaging	High	Likely to be significant	From WFP bags to donor bags; up to 20,000 bags per 10,000 mt
2. Partial repackaging	Medium	Potentially significant	From standard bags to donor bags; up to 20,000 bags per 10,000 mt
3. Tags/stickers	Medium	Limited	Up to 20,000 bags per 10,000 mt
4. Combination	Low	Minimal	Tags/stickers combined with alternative visibility options
5. Alternate visibility	Low	None	Banners, press releases, ad campaigns, etc.

- ⇒ Business process and systems revisions
- 28. The FPF has changed the way in which WFP manages food transfers with cross-cutting effects on its operational and financial processes that require changes in its information systems. The information technology solution designed to integrate business process changes was implemented in 2013.



	•		r		r		-		-	
Donors	2004*	2005	2006*	2007	2008	2009	2010	2011	2012	2013
Africa Development Bank	-	-	-	-	-	904.47	-	-	-	-
Algeria	-	ı	2 511	-	-	ı	ı	ı	-	-
Argentina	-	-	-	-	-	-	-	-	-	-
Australia	-	22 362	3 818 684	-	9 447 500	-	-	491 157	13 679	7 342
Austria	-	-	14 176	-	-	-	-	-	-	-
Belgium	-	-	-	1 000 000	1 164 289	1 406 470	5 465 697	2 962 355	7 765 097	6 603 201
Burkina Faso	-	-	-	-	-	-	1 186	-	-	-
Canada	4 529 355	4 838 710	10 526 316	6 568 753	10 343 829	8 680 113	5 398 892	5 058 169	5 814 252	4 925 384
China	-	-	-	13 917	17 370	131	-	-	-	-
Cuba	-	-	-	-	-	-	-	38 091	-	-
Cyprus	4 629	-	-	-	-	-	-	-	-	
Czech Republic	-	-	-	-	-	649	-	-	-	
Denmark	-	1 000 000	-	-	-	281 669	-	70 976	7 978 736	8 114 747
Faroe Islands	-	-	27 398	-	-	-	-	-	-	-
Finland	-	588 235	31 579	104 667	619 762	1 079 799	12 588	366 426	-	-
France	1 694 960	410 619	217 654	596 215	463 811	82 998	5 691	12 658	-	-
Germany	-	-	3 807 107	1 474 926	-	5 722 892	395 315	3 047 604	-	2 652 520
Greece	15 555	•	•	19 168	1 460	3 947			-	-
Holy See	-	ı	-	-	-	-	-	-	-	-
Iceland	18 469	ı	-	3 676	668	-	•	9 841	-	-
Indonesia	-	•	-	243	-	-	-	-	-	-
Ireland	977 252	1 222 194	1 253 753	1 807 945	2 356 467	1 882 565	1 973 009	2 329 700	2 264 901	2 388 060

ANNEX I: CONTRIBUTIONS TO THE IMMEDIATE RESPONSE ACCOUNT AS AT 31 DECEMBER 2013 (USD)



Israel	-	-	-	531	-	-	-	-	-	-
Italy	-	-	5 577	-	-	383 369	-	-	-	-
Japan	9 274 925	504 689	400 727	400 000	817 312	400 000	-	600 000	672 000	658 602
Korea, Rep. of	-	6 129	7 683	-	-	-	-	-	-	-
Liechtenstein	-	-	-	43 104	95 987	88 495	94 239	114 454	108 788	110 496
Luxembourg	-	-	-	-	-	656 168	672 948	704 225	670 241	678 426
Malaysia	-	-	-	-	4 213	-	-	-	-	-
Malta	-	-	-	-	-	-	157	-	-	-
Mauritania	-	-	-	-	-	-	1 722	-	-	-
Netherlands	4 146 341	5 680 317	5 014 907	5 336 455	5 638 728	3 246 352	-	-	138 507	-
New Zealand	-	-	752 056	-	2 046	973	-	-	-	-
Norway	2 404 855	2 785 648	2 693 560	4 849 706	9 885 706	12 965 132	11 812 627	13 231 865	12 674 825	12 264 063
Oman	-	-	-	-	-	-	656	-	-	-
Organization of the Petroleum Exporting Countries (OPEC)	-	-	-	-	-	-	13 396	-	-	-
Poland	-	-	=	-		4 747			1 132	-
Saudi Arabia	-	-	-	-	-	2 610	-	-	-	-
Singapore	-	-	-	-	2 126	-	-	-	-	-
Slovenia	-	-	-	-	-	-	-	-	2 615	-
South Africa	1 409	-	-	-	-	-	-	213 075	-	-
	Italy Japan Korea, Rep. of Liechtenstein Luxembourg Malaysia Malta Mauritania Netherlands New Zealand Norway Oman Organization of the Petroleum Exporting Countries (OPEC) Poland Saudi Arabia Singapore Slovenia	Italy - Japan 9 274 925 Korea, Rep. of - Liechtenstein - Luxembourg - Malaysia - Malta - Mauritania - Netherlands 4 146 341 New Zealand - Norway 2 404 855 Oman - Organization of the Petroleum Exporting Countries (OPEC) Poland - Saudi Arabia - Singapore - Slovenia -	Italy - - Japan 9 274 925 504 689 Korea, Rep. of - 6 129 Liechtenstein - - Luxembourg - - Malaysia - - Malta - - Mauritania - - Netherlands 4 146 341 5 680 317 New Zealand - - Norway 2 404 855 2 785 648 Oman - - Organization of the Petroleum Exporting Countries (OPEC) - Poland - - Saudi Arabia - - Singapore - - Slovenia - -	Italy - - 5 577 Japan 9 274 925 504 689 400 727 Korea, Rep. of - 6 129 7 683 Liechtenstein - - - Luxembourg - - - Malaysia - - - Malta - - - Mauritania - - - Netherlands 4 146 341 5 680 317 5 014 907 New Zealand - - 752 056 Norway 2 404 855 2 785 648 2 693 560 Oman - - - Organization of the Petroleum Exporting Countries (OPEC) - - Poland - - - Saudi Arabia - - - Singapore - - - Slovenia - - -	Italy - - 5 577 - Japan 9 274 925 504 689 400 727 400 000 Korea, Rep. of - 6 129 7 683 - Liechtenstein - - - 43 104 Luxembourg - - - - Malaysia - - - - Malta - - - - Mauritania - - - - Netherlands 4 146 341 5 680 317 5 014 907 5 336 455 New Zealand - - 752 056 - Norway 2 404 855 2 785 648 2 693 560 4 849 706 Oman - - - - Organization of the Petroleum Exporting Countries (OPEC) - - - Poland - - - - Saudi Arabia - - - - Singapore - -	Italy - 5577 - - Japan 9 274 925 504 689 400 727 400 000 817 312 Korea, Rep. of - 6 129 7 683 - - Liechtenstein - - 43 104 95 987 Luxembourg - - - 43 104 95 987 Luxembourg - - - 42 13 Malaysia - - - - 4 213 Malta - - - - - - - Mauritania -	Italy 9 274 925 504 689 400 727 400 000 817 312 400 000 Korea, Rep. of - 6 129 7 683 - - - Liechtenstein - - 43 104 95 987 88 495 Luxembourg - - - - 656 168 Malaysia - - - - 4 213 - Malta - </td <td>Italy - 5577 - - 383 369 - Japan 9274 925 504 689 400 727 400 000 817 312 400 000 - Korea, Rep. of - 6129 7 683 -</td> <td> Haly</td> <td>Italy 9 274 925 504 689 400 727 400 000 817 312 400 000 — 600 000 672 000 Korea, Rep. of </td>	Italy - 5577 - - 383 369 - Japan 9274 925 504 689 400 727 400 000 817 312 400 000 - Korea, Rep. of - 6129 7 683 -	Haly	Italy 9 274 925 504 689 400 727 400 000 817 312 400 000 — 600 000 672 000 Korea, Rep. of

14 217 345

3 429 489

4 259 843

3 929 914

4 921 946

ANNEX I: CONTRIBUTIONS TO THE IMMEDIATE RESPONSE ACCOUNT AS AT 31 DECEMBER 2013 (USD)

2008

2009

2010

2011

220 615

3 699 930

4 567 789

2012

2013

2007



Donors

Spain

Sweden

2004*

1 473

2005

2006*

1 108 156

3 001 324

4 201

8 062 243

	ANNE	X I: CONTRIBU	ITIONS TO THI	E IMMEDIATE F	RESPONSE AC	COUNT AS AT	31 DECEMBER	R 2013 (<i>USD</i>)		
Donors	2004*	2005	2006*	2007	2008	2009	2010	2011	2012	2013
Switzerland	2 021 263	1 590 858	1 568 781	1 640 404	1 935 494	2 118 703	1 859 289	2 828 749	5 189 535	5 621 411
Thailand	-	1 436	-	-	-	113	-	-	-	-
Turkey	-	-	-	-	-	7 087	-	-	-	-
United Kingdom	-	-	670 718	-	222 628	488 235	52 384	1 281 770	9 220 833	-
United States of America	-	-	-	-	-	-	-	-	-	-
Interest on IRA (since September 2009)	-	-	-	-	-	27 290	13 239	-	-	-
Others**	-	-	-	40 200	48 788	5 022 513	4 702 187	(4 178)	-	-
TOTAL	25 090 486	18 651 197	31 921 343	26 901 234	60 715 018	52 743 682	37 397 167	38 145 344	56 215 070	52 090 696



Excluding USD 20 million reprogramming approved by the Board in 2006.

^{** &}quot;Others" includes United Nations common funds and agencies.

Recipient	Project type	Project number	Project title	Date of approval	Approved allocation (USD) excluding ISC*
Immediate-response emerge	ncy operations a	pproved unde	er the Country Director/Regional Director/Director of Em	ergencies' delegated aut	hority
Madagascar	IR-EMOP	200548	Immediate Response Emergency Operation	13 March 2013	913 645
Democratic Republic of the Congo (DRC)	IR-EMOP	200547	Emergency Food Assistance for Central African Republic Refugees in the Equateur Province of DRC	19 March 2013	1 316 252
Bolivia, Plurinational State of	IR-EMOP	200555	Emergency response to Flood-Affected Families in Southern Bolivia	26 March 2013	465 451
Central African Republic	IR-EMOP	200565	Armed Conflict Involving Rebel Groups in Central African Republic	3 June 2013	1 400 149
Malawi	IR-EMOP	200600	Relief Food Assistance for Vulnerable Populations Affected by Natural Disasters	24 July 2013	934 580
Guinea-Bissau	IR-EMOP	200615	Assistance to Vulnerable Population Affected by Poor Cashew Campaign and Food Insecurity	26 August 2013	1 401 869
Rwanda	IR-EMOP	200616	Emergency Assistance for Rwandans expelled from the United Republic of Tanzania	30 August 2013	444 043
Philippines	IR-EMOP	200619	Life-Saving Food, Logistics and Emergency Telecommunication Support for Conflict-Affected Displaced Population in Zamboanga Peninsula	24 September 2013	467 290
Uganda	IR-EMOP	200653	Response to South Sudan Refugee Influx/Civil Strife	24 December 2013	882 454
OMN**	IR-EMOP	200656	Immediate Food Assistance for South Sudan Conflict-Affected	30 December 2013	1 401 865
Subtotal	1			•	9 627 598

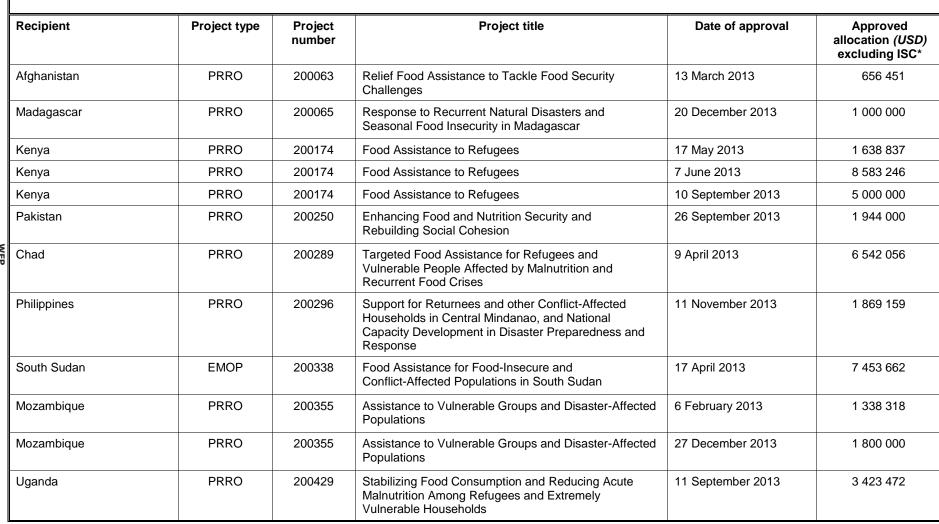
ANNEX II: IMMEDIATE RESPONSE ACCOUNT ALLOCATIONS AS AT 31 DECEMBER 2013



Recipient	Project type	Project number	Project title	Date of approval	Approved allocation (USD) excluding ISC*
Preparedness Activities					
Central African Republic	EP***	200544	Special Preparatory Activities for Central African Republic	28 February 2013	164 667
Kenya	EP	200545	Readiness for Elections	21 March 2013	299 944
Panama	EP	200611	Support to Assess the Impact of the Coffee-Rust Crisis and Nutritional Security in Central America and the Dominican Republic	29 July 2013	218 800
Bolivia, Plurinational State of	EP	200612	Support to Assess the Impact of Drought on the Food and Nutrition Security Situation of Subsistence Farmers in El Chaco Region	1 August 2013	11 138
Paraguay	EP	200613	Support to Assess the Impact of Floods on the Food and Nutritional Security of Affected Families	1 August 2013	8 906
Middle East, North Africa, Eastern Europe and Central Asia	EP	200617	Special Preparedness Activities in the Middle East and North Africa Countries	3 September 2013	252 060
Middle East, North Africa, Eastern Europe and Central Asia	EP	200621	Special Preparedness Activities in the Central Asian Countries Potentially Affected by the Afghanistan Post-2014 Scenario	3 October 2013	253 525
Tajikistan	EP	200622	Support for Special Preparedness Activities	3 October 2013	164 790
Subtotal					1 373 830
Allocations					
Algeria	PRRO	200034	Assistance to Western Saharan Refugees	25 October 2013	1 284 302
Niger	PRRO	200051	Saving Lives, Reducing Malnutrition and Protecting Livelihoods of Vulnerable Populations	18 October 2013	10 113 865



_
>
F
÷
Ų
m
B
· .
≥
2
0
_
4
ġ.
÷
\sim
1



ANNEX II: IMMEDIATE RESPONSE ACCOUNT ALLOCATIONS AS AT 31 DECEMBER 2013



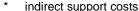
Recipient Project type **Project Project title** Date of approval **Approved** allocation (USD) number excluding ISC* **EMOP** Regional EMOP to Support Syrian Refugees in Middle East, North Africa, 200433 11 January 2013 22 404 269 Eastern Europe and Lebanon, Jordan, Iraq and Turkey Central Asia Middle East. North Africa. **EMOP** 200433 Regional EMOP to Support Syrian Refugees in 31 May 2013 9 512 037 Eastern Europe and Lebanon, Jordan, Iraq and Turkey Central Asia Somalia PRRO 200443 Strengthening Food and Nutrition Security and 27 February 2013 3 300 000 Enhancing Resilience Strengthening Food and Nutrition Security and Somalia **PRRO** 200443 2 July 2013 14 000 000 **Enhancing Resilience** Zimbabwe **PRRO** 200453 Responding to Humanitarian Needs and Strengthening 20 December 2013 5 000 000 Resilience to Food Insecurity Sudan **EMOP** 200457 Food Assistance to Vulnerable Populations Affected by 21 May 2013 5 000 000 Conflict and Natural Disasters **PRRO** 200460 Food Assistance to Refugees in Malawi 7 June 2013 498 058 Malawi Panama **PRRO** 200490 Restoring Food Security and Livelihoods for Vulnerable 20 December 2013 2 000 000 Groups Affected by Recurrent Shocks in El Salvador, Guatemala, Honduras and Nicaragua Burkina Faso 200509 **PRRO** Building Resilience and Reducing Malnutrition 11 September 2013 1 558 471 Mali **EMOP** 200525 Assistance for Crisis-Affected Populations in Mali: 20 December 2013 5 000 000 Internally Displaced People, Host Families and Fragile Communities Guinea-Bissau **PRRO** 200526 Food and Nutrition Assistance and Building Resilience 18 April 2013 157 008 of Vulnerable Population Affected by the Post-Election Crisis Democratic People's PRRO 200532 Nutrition Support for Children and Women 23 July 2013 1 500 000 Republic of Korea

ANNEX II: IMMEDIATE RESPONSE ACCOUNT ALLOCATIONS AS AT 31 DECEMBER 2013



≤	
ì	
U H	
D	
>	
ડ્	
_	
7/0/7	
↸	
2	

Recipient	Project type	Project number	Project title	Date of approval	Approved allocation (USD) excluding ISC*
Democratic Republic of the Congo	PRRO	200540	Targeted Food Assistance to Victims of Armed Conflict and Other Vulnerable Groups	5 November 2013	5 700 000
Democratic Republic of the Congo	PRRO	200540	Targeted Food Assistance to Victims of Armed Conflict and Other Vulnerable Groups	5 November 2013	7 900 000
Philippines	Special Operation	200595	Logistics and Emergency Telecommunications Augmentation in Response to Typhoon Haiyan	13 November 2013	1 000 000
Bolivia, Plurinational State of	EMOP	200625	Assistance to Drought-Affected Populations	18 November 2013	615 482
Philippines	EMOP	200631	Assistance to the People Affected by the Super-Typhoon "Yolanda" (international name Haiyan)	13 November 2013	1 870 791
Philippines	EMOP	200631	Assistance to the People Affected by the Super-Typhoon "Yolanda" (international name Haiyan)	27 November 2013	5 000 000
Central African Republic	Special Operation	200643	Response Capacity and Staff Security Augmentation in Support of PRRO 200315 (Assistance to Populations Affected by Armed Conflicts in the Central African Republic and the Subregion)	12 December 2013	4 500 000
Central African Republic	Special Operation	200646	Strengthening Food Security Cluster Coordination	24 December 2013	500 000
Central African Republic	EMOP	200650	Saving Lives and Protecting Livelihoods	27 December 2013	4 672 897
Subtotal				1	154 336 381
GRAND TOTAL					165 337 809



^{*} indirect support costs

** Nairobi Regional Bureau (East and Central Africa)

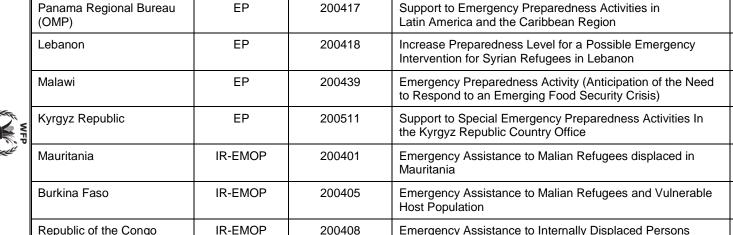
*** emergency preparedness

Recipient Project type **Project number** Project title Number of Amount revolved revolving (USD) excluding ISC transactions Middle East, North Africa, **EMOP** 200257 Food Assistance to Vulnerable Populations Affected by 6 1 584 262 Eastern Europe and Conflict Central Asia Mauritania **EMOP** 200333 Mitigation Measures and Emergency Response to 2 302 671 People Affected by the Food Crisis Mali **EMOP** 200389 Assistance to Drought-Affected Populations in Northern Mali 2 396 Regional EMOP to Support Syrian Refugees in Lebanon, Middle East, North Africa, **EMOP** 200433 4 5 597 866 Eastern Europe and Jordan, Iraq and Turkey Central Asia Middle East, North Africa, **EMOP** 200433 Regional EMOP to Support Syrian Refugees in Lebanon, 13 17 772 828 Eastern Europe and Jordan, Iraq and Turkey Central Asia Assistance to Refugees and Internally Displaced Persons West Africa **EMOP** 200438 6 2 013 760 Affected by Insecurity in Mali West Africa **EMOP** 200438 Assistance to Refugees and Internally Displaced Persons 1 1 451 291 Affected by Insecurity in Mali Sudan Food Assistance to Vulnerable Populations Affected by 5 **EMOP** 200457 1 890 299 Conflict and Natural Disasters **EMOP** Assistance to People Affected by the Super Typhoon 2 Philippines 200631 1 830 023 "Yolanda" (international name Haiyan) EΡ Influx of Refugees from the Democratic Republic of Republic of the Congo 200384 1 4 021 the Congo Middle East, North Africa, ΕP Regional Preparedness for the Syrian Crisis 1 3 422 200400 Eastern Europe and Central Asia

ANNEX III: IMMEDIATE RESPONSE ACCOUNT REVOLVED FUNDS



_
≥
П
U
$\overline{\mathbf{m}}$
Ü
·
<
2
2
4
တဲ့
Ż
-



200412

200441

200513

200536

200547

Project number

200403

Project type

EΡ

IR-EMOP

IR-EMOP

IR-EMOP

IR-EMOP

IR-EMOP

ANNEX III: IMMEDIATE RESPONSE ACCOUNT REVOLVED FUNDS

Intervention for Syrian Refugees in Jordan

Project title

Increase Preparedness Level for a Possible Emergency

Emergency Assistance to Population Affected by Floods

Assistance to Flood-Affected Families

Intensification of Civil Unrest

Northern Benin

Emergency Assistance to Victims of Flooding in

Refugees in the Equateur Province of DRC

Emergency Food Assistance for People Affected by

Emergency Food Assistance for Central African Republic

Number of

revolving

transactions

1

1

1

1

3

1

1

1

1

2

3

1

Amount revolved

(USD) excluding ISC

23 104

39 054

18 900

4 968

37 807

85 491

43 758

85 319

2 160

11 584

52 485

117 089

936



Recipient

Jordan

Ecuador

Paraguay

Syrian Arab Republic

Congo (DRC)

Democratic Republic of the

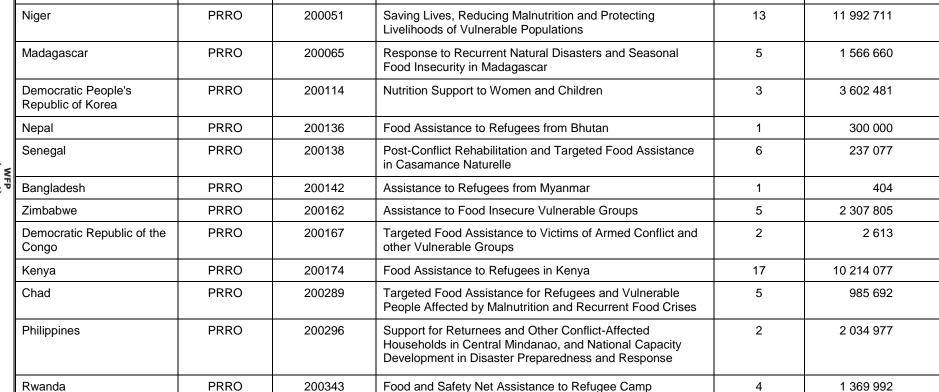
Benin

Recipient Project type Project number Project title Number of Amount revolved revolving (USD) excluding ISC transactions Bolivia, Plurinational State **IR-EMOP** 200555 Emergency Response to Flood-Affected Families in 1 88 Southern Bolivia IR-EMOP Central African Republic 200565 Armed Conflict Involving Rebel Groups in the Central 1 255 053 African Republic Guinea-Bissau IR-EMOP 200615 Assistance to Vulnerable Population Affected by Poor 1 1 401 869 Cashew Campaign and Food Insecurity Rwanda IR-EMOP 200616 Emergency Assistance for Rwandans expelled from the 1 77 868 United Republic of Tanzania Life-Saving Food, Logistics and Emergency Philippines **IR-EMOP** 200619 1 36 304 Telecommunications Support for Conflict-Affected Displaced Populations in Zamboanga Peninsula Uganda **PRRO** 101213 Protracted Relief for Internally Displaced Persons and 1 351 335 Refugees in Uganda Malawi **PRRO** 105860 Assistance for Food-Insecure People Suffering from the 1 3 202 336 Effects of Natural Disasters and HIV/AIDS Colombia **PRRO** 105880 Food Assistance to Internally Displaced Persons and 1 73 056 Other Highly Food-Insecure Groups Affected by Violence Mozambique PRRO 106000 Food Support for Protection of Lives and Livelihoods of the 1 1 131 241 Most Vulnerable People in Mozambique Ethiopia 2 **PRRO** 106650 Responding to Humanitarian Crisis and Enhancing 513 852 Resilience to Food Insecurity OMP **PRRO** 200043 Assistance to Vulnerable Groups Affected by Natural 4 326 473 Disasters and Other Shocks in Guatemala, Honduras, El Salvador and Nicaragua

ANNEX III: IMMEDIATE RESPONSE ACCOUNT REVOLVED FUNDS



1
Ŧ
÷
ν,
П
В
•
₽
2
0
7
4
တဲ့
\sim
1



Residents and Returning Rwandan Refugees

Assistance to Vulnerable Groups and Disaster-Affected

ANNEX III: IMMEDIATE RESPONSE ACCOUNT REVOLVED FUNDS

Project title

Number of

revolving

transactions

4

3

Amount revolved

(USD) excluding ISC

1 369 992

1 000 393



Recipient

Rwanda

Mozambique

Project type

PRRO

PRRO

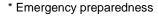
Project number

200343

200355

Populations

ANNEX III: IMMEDIATE RESPONSE ACCOUNT REVOLVED FUNDS Recipient Project type Project number **Project title** Number of Amount revolved (USD) excluding ISC revolving transactions Strengthening Food and Nutrition Security and Somalia **PRRO** 200443 15 9 010 271 Enhancing Resilience **PRRO** Malawi 200460 Food Assistance to Refugees in Malawi 1 498 058 Burkina Faso PRRO 200509 Building Resilience and Reducing Malnutrition 1 467 431 Libya Logistics and Emergency Telecommunications 3 Special 200261 696 521 Augmentation and Coordination in Response to the Crisis Operation in Libya West Africa Special 200402 Regional Logistics Augmentation and Emergency 2 828 000 Telecommunications Cluster Response in Support of the Operation Sahel Drought Crisis Regional Logistics Augmentation and Emergency 2 West Africa Special 200402 187 808 Operation Telecommunications Cluster Response in Support of the Sahel Drought Crisis Philippines Special 200595 Logistics and Emergency Telecommunications 1 1 000 000 Augmentation in Response to Typhoon Haiyan in the Operation Philippines **GRAND TOTAL** 168 88 645 941



Recipient	Project type	Project number	Project title	Approval date	Approved allocation (USD) excluding ISC
Afghanistan	PRRO	200063	Relief Food Assistance to Tackle Food Security Challenges	13 March 2013	611 635
Afghanistan	Special Operation	200360	Provision of Common Humanitarian Air Services to United Nations Agencies, Non-Governmental Organizations and Counterparts in Afghanistan	11 January 2013	934 579
Algeria	PRRO	200301	Assistance to Refugees from Western Sahara	25 January 2013	856 848
Algeria	PRRO	200301	Assistance to Refugees from Western Sahara	21 March 2013	1 928 547
Algeria	PRRO	200301	Assistance to Refugees from Western Sahara	16 December 2013	2 538 353
Burkina Faso	PRRO	200509	Building Resilience and Reducing Malnutrition	14 March 2013	1 834 907
Burkina Faso	PRRO	200509	Building Resilience and Reducing Malnutrition	30 July 2013	1 370 797
Burkina Faso	PRRO	200509	Building Resilience and Reducing Malnutrition	29 October 2013	2 050 045
Central African Republic	EMOP	200650	Saving Lives and Protecting Livelihoods in the Central African Republic	27 December 2013	3 202 646
Central African Republic	Special Operation	200522	Provision of Humanitarian Air Services in the Central African Republic	13 February 2013	464 811
Chad	DEV	200288	Support to Primary Education and Enrolment of Girls	6 September 2013	1 670 482
Chad	PRRO	200289	Targeted Food Assistance for Refugees and Vulnerable People Affected by Malnutrition and Recurrent Food Crises	21 January 2013	14 018 692
Chad	PRRO	200289	Targeted Food Assistance for Refugees and Vulnerable People Affected by Malnutrition and Recurrent Food Crises	31 October 2013	2 246 005
Chad	PRRO	200289	Targeted Food Assistance for Refugees and Vulnerable People Affected by Malnutrition and Recurrent Food Crises	8 November 2013	951 065
Chad	Special Operation	200512	Provision of Humanitarian Air Services in Chad	6 February 2013	2 324 054



Recipient	Project type	Project number	Project title	Approval date	Approved allocation (USD) excluding ISC
Côte d'Ivoire	DEV	200465	Appui au Programme Intégré de Pérennisation des Cantines Scolaires	5 September 2013	1 336 386
Democratic People's Republic of Korea	PRRO	200532	Nutrition Support for Children and Women	23 July 2013	3 500 000
Democratic Republic of the Congo	PRRO	200540	Targeted Food Assistance to Victims of Armed Conflict and Other Vulnerable Groups	11 September 2013	928 390
Djibouti	DEV	200498	Support of the National School Feeding Programme	5 September 2013	668 193
Ethiopia	СР	200253	Country Programme – Ethiopia (2012–2015)	5 February 2013	1 400 000
Ethiopia	PRRO	200365	Food Assistance for Somali, Eritrean and Sudanese Refugees	13 December 2013	17 720 175
Ethiopia	Special Operation	200364	Provision of Humanitarian Air Services	11 June 2013	913 865
Gambia	DEV	200327	Establishing the Foundation for a Nationally Owned Sustainable School Feeding Programme	18 February 2013	1 426 608
Guinea	СР	200326	Country Programme – Guinea (2013–2017)	25 February 2013	1 581 528
Guinea-Bissau	PRRO	200526	Nutrition and Livelihoods Support to the Vulnerable Population	4 March 2013	261 088
Iraq	PRRO	200035	Support for Vulnerable Groups	11 September 2013	500 000
Kenya	СР	106680	Country Programme – Kenya (2009–2014)	13 November 2013	2 233 698
Kenya	PRRO	200174	Food Assistance to Refugees in Kenya	21 January 2013	13 084 112
Kenya	PRRO	200294	Protecting and Rebuilding Livelihoods in Arid and Semi-Arid Areas	1 February 2013	1 859 243
Kyrgyz Republic	DEV	200176	Optimizing the Primary School Meals Programme	13 February 2013	489 216
Madagascar	СР	103400	Country Programme – Madagascar (2005–2014)	5 April 2013	961 847



Recipient	Project type	Project number	Project title	Approval date	Approved allocation (<i>USD</i>) excluding ISC
Malawi	СР	200287	Country Programme – Malawi (2012–2016)	15 January 2013	4 029 077
Malawi	СР	200287	Country Programme – Malawi (2012–2016)	8 August 2013	1 926 233
Malawi	СР	200287	Country Programme – Malawi (2012–2016)	8 October 2013	500 000
Malawi	EMOP	200608	Targeted Relief Food Assistance to Vulnerable Population Affected by Natural Disasters	30 August 2013	10 000 000
Malawi	EMOP	200608	Targeted Relief Food Assistance to Vulnerable Population Affected by Natural Disasters	12 November 2013	4 205 607
Mali	EMOP	200525	Assistance for Crisis-Affected Populations in Mali: Internally Displaced People, Host Families and Fragile Communities	29 October 2013	4 838 709
Mali	EMOP	200525	Assistance for Crisis-Affected Populations in Mali: Internally Displaced People, Host Families and Fragile Communities	4 February 2013	8 799 432
Mali	EMOP	200525	Assistance for Crisis-Affected Populations in Mali: Internally Displaced People, Host Families and Fragile Communities	14 February 2013	951 048
Mali	EMOP	200525	Assistance for Crisis-Affected Populations in Mali: Internally Displaced People, Host Families and Fragile Communities	13 March 2013	4 672 897
Mali	EMOP	200525	Assistance for crisis-Affected Populations in Mali: Internally Displaced People, Host Families and Fragile Communities	9 October 2013	4 641 951
Mali	EMOP	200525	Assistance for Crisis-Affected Populations in Mali: Internally Displaced People, Host Families and Fragile Communities	16 December 2013	1 904 714
Mali	Special Operation	200521	Provision of Humanitarian Air Services in Mali	4 February 2013	464 964
Mauritania	PRRO	200474	Recovering from Previous Crises and Laying the Groundwork for Resilience for Populations Affected by Food Insecurity	5 August 2013	1 307 797
Mauritania	PRRO	200474	Recovering from Previous Crises and Laying the Groundwork for Resilience for Populations Affected by Food Insecurity	29 October 2013	2 984 625



Recipient	Project type	Project number	Project title	Approval date	Approved allocation (<i>USD</i>) excluding ISC
Mauritania	Special Operation	200406	Provision of Humanitarian Air Services in Mauritania	28 February 2013	808 405
Mauritania	Special Operation	200406	Provision of Humanitarian Air Services in Mauritania	28 August 2013	749 434
Middle East, North Africa, Eastern Europe and Central Asia	EMOP	200433	Food Assistance to Vulnerable Syrian Populations in Jordan, Lebanon, Iraq and Turkey Affected by the Events in the Syrian Arab Republic	26 January 2013	6 000 000
Middle East, North Africa, Eastern Europe and Central Asia	EMOP	200433	Food Assistance to Vulnerable Syrian Populations in Jordan, Lebanon, Iraq and Turkey Affected by the Events in the Syrian Arab Republic	13 March 2013	6 771 569
Middle East, North Africa, Eastern Europe and Central Asia	EMOP	200433	Food Assistance to Vulnerable Syrian Populations in Jordan, Lebanon, Iraq and Turkey Affected by the Events in the Syrian Arab Republic	12 June 2013	37 625 328
Middle East, North Africa, Eastern Europe and Central Asia	EMOP	200433	Food Assistance to Vulnerable Syrian Populations in Jordan, Lebanon, Iraq and Turkey Affected by the Events in the Syrian Arab Republic	30 July 2013	32 877 298
Middle East, North Africa, Eastern Europe and Central Asia	EMOP	200433	Food Assistance to Vulnerable Syrian Populations in Jordan, Lebanon, Iraq and Turkey Affected by the Events in the Syrian Arab Republic	1 August 2013	5 943 944
Middle East, North Africa, Eastern Europe and Central Asia	EMOP	200433	Food Assistance to Vulnerable Syrian Populations in Jordan, Lebanon, Iraq and Turkey Affected by the Events in the Syrian Arab Republic	30 August 2013	21 900 000



Recipient	Project type	Project number	Project title	Approval date	Approved allocation (USD) excluding ISC
Mozambique	СР	200286	Country Programme – Mozambique (2012–2015)	9 January 2012	465 000
Mozambique	PRRO	200355	Assistance to Disaster Affected and Vulnerable Groups	6 February 2013	383 443
Mozambique	PRRO	200355	Assistance to Disaster Affected and Vulnerable Groups	15 February 2013	1 191 589
Myanmar	EMOP	200299	Supporting Transition by Reducing Food Insecurity and Undernutrition Among the Most Vulnerable	6 December 2013	2 857 000
Nepal	PRRO	200136	Food Assistance to Refugees from Bhutan	3 January 2013	929 622
Niger	EMOP	200438	Assistance to Refugees and Internally Displaced Persons Affected by Insecurity in Mali	26 February 2013	3 738 318
Niger	PRRO	200051	Saving Lives, Reducing Malnutrition and Protecting the Livelihood of Vulnerable Populations	27 February 2013	2 788 862
Niger	PRRO	200051	Saving Lives, Reducing Malnutrition and Protecting the Livelihood of Vulnerable Populations	8 March 2013	3 075 354
Niger	PRRO	200051	Saving Lives, Reducing Malnutrition and Protecting the Livelihood of Vulnerable Populations	7 May 2013	3 975 633
Niger	PRRO	200051	Saving Lives, Reducing Malnutrition and Protecting the Livelihood of Vulnerable Populations	5 June 2013	11 162 352
Niger	Special Operation	200520	Provision of Humanitarian Air Services for the Niger	19 February 2013	618 192
Niger	Special Operation	200520	Provision of Humanitarian Air Services for the Niger	23 September 2013	700 934
State of Palestine	EMOP	200298	Emergency Food Assistance to the Non-Refugee Population in the Gaza Strip	11 June 2013	2 752 362



Recipient	Project type	Project number	Project title	Approval date	Approved allocation (USD) excluding ISC
State of Palestine	EMOP	200298	Emergency Food Assistance to the Non-Refugee Population in the Gaza Strip	5 December 2013	3 680 000
State of Palestine	EMOP	200298	Emergency Food Assistance to the Non-Refugee Population in the Gaza Strip	5 February 2013	634 043
State of Palestine	EMOP	200298	Emergency Food Assistance to the Non-Refugee Population in the Gaza Strip	1 July 2013	730 823
State of Palestine	PRRO	200037	Targeted Food Assistance to Support Destitute and Marginalized Groups and Enhance Livelihoods in the West Bank	12 February 2013	1 119 486
State of Palestine	PRRO	200037	Targeted Food Assistance to Support Destitute and Marginalized Groups and Enhance Livelihoods in the West Bank	3 July 2013	3 819 624
Pakistan	PRRO	200250	Enhancing Food and Nutrition Security and Rebuilding Social Cohesion	25 January 2013	2 102 804
Pakistan	PRRO	200250	Enhancing Food and Nutrition Security and Rebuilding Social Cohesion	15 March 2013	1 694 179
Pakistan	PRRO	200250	Enhancing Food and Nutrition Security and Rebuilding Social Cohesion	4 April 2013	5 177 410
Pakistan	PRRO	200250	Enhancing Food and Nutrition Security and Rebuilding Social Cohesion	28 August 2013	2 523 365
Philippines	EMOP	200631	Assistance to the People Affected by the Super-Typhoon "Yolanda" (international name Haiyan)	15 November 2013	13 950 000
Philippines	EMOP	200631	Assistance to the People Affected by the Super-Typhoon "Yolanda" (international name Haiyan)	28 November 2013	3 390 958



	Recipient	Project type	Project number	Project title	Approval date	Approved allocation (USD) excluding ISC
	Rwanda	PRRO	200343	Food and Safety Net Assistance to Refugee Camp Residents and Returning Rwandan Refugees	18 November 2013	3 855 140
	Senegal	СР	200249	Country Programme – Senegal (2012–2016)	14 February 2013	697 447
•	Senegal	СР	200249	Country Programme – Senegal (2012–2016)	23 September 2013	638 939
	Senegal	PRRO	200138	Assistance to Conflict-Affected People and other Communities Affected by Production Deficit in Casamance Naturelle	23 January 2013	2 017 279
	Somalia	PRRO	200443	Strengthening Food and Nutrition Security and Enhancing Resilience	27 February 2013	3 719 719
WFP	Somalia	PRRO	200443	Strengthening Food and Nutrition Security and Enhancing Resilience	27 February 2013	766 000
	Somalia	PRRO	200443	Strengthening Food and Nutrition Security and Enhancing Resilience	25 October 2013	500 000
	Somalia	Special Operation	200507	Provision of Humanitarian Air Services in Somalia and Kenya	25 March 2013	1 013 295
	Somalia	Special Operation	200507	Provision of Humanitarian Air Service in Somalia and Kenya	28 August 2013	1 013 295
	South Sudan	EMOP	200338	Food Assistance for Food-Insecure and Conflict-Affected Populations	21 January 2013	37 675 010
	South Sudan	EMOP	200338	Food Assistance for Food-Insecure and Conflict-Affected Populations	17 April 2013	10 248 785
	South Sudan	EMOP	200338	Food Assistance for Food-Insecure and Conflict-Affected Populations	9 July 2013	2 803 738



Recipient	Project type	Project number	Project title	Approval date	Approved allocation (<i>USD</i>) excluding ISC
South Sudan	PRRO	200572	Food and Nutrition Assistance for Relief and Recovery, Supporting Transition and Enhancing Capabilities to Ensure Sustainable Hunger Solutions	31 October 2013	250 000
South Sudan	Special Operation	200361	Logistics Cluster Activities in Support of the Humanitarian Community	20 November 2013	1 636 227
South Sudan	Special Operation	200523	Provision of Humanitarian Air Services	1 February 2013	3 738 200
Sudan	EMOP	200457	Food Assistance to Vulnerable Populations Affected by Conflict and Natural Disasters	26 April 2013	9 813 084
Sudan	EMOP	200457	Food Assistance to Vulnerable Populations Affected by Conflict and Natural Disasters	21 January 2013	13 650 331
Sudan	EMOP	200457	Food Assistance to Vulnerable Populations Affected by Conflict and Natural Disasters	5 February 2013	2 789 789
Sudan	EMOP	200457	Food Assistance to Vulnerable Populations Affected by Conflict and Natural Disasters	27 March 2013	4 396 242
Sudan	EMOP	200457	Food Assistance to Vulnerable Populations Affected by Conflict and Natural Disasters	10 April 2013	2 200 000
Sudan	EMOP	200457	Food Assistance to Vulnerable Populations Affected by Conflict and Natural Disasters	21 May 2013	5 000 000
Sudan	EMOP	200457	Food Assistance to Vulnerable Populations Affected by Conflict and Natural Disasters	20 November 2013	1 986 160
Sudan	EMOP	200597	Food Assistance to Vulnerable Populations Affected by Conflict and Natural Disasters	27 December 2013	32 098 735
Syrian Arab Republic	EMOP	200339	Emergency Food Assistance to People Affected by Unrest in the Syrian Arab Republic	14 January 2013	12 184 392



Recipient	Project type	Project number	Project title	Approval date	Approved allocation (<i>USD</i>) excluding ISC
Syrian Arab Republic	EMOP	200339	Emergency Food Assistance to People Affected by Unrest in the Syrian Arab Republic	14 February 2013	6 600 000
Syrian Arab Republic	EMOP	200339	Emergency Food Assistance to People Affected by Unrest in the Syrian Arab Republic	18 March 2013	3 246 659
Syrian Arab Republic	EMOP	200339	Emergency Food Assistance to People Affected by Unrest in the Syrian Arab Republic	12 June 2013	13 395 501
Syrian Arab Republic	EMOP	200339	Emergency Food Assistance to People Affected by Unrest in the Syrian Arab Republic	1 July 2013	25 218 260
Syrian Arab Republic	EMOP	200339	Emergency Food Assistance to People Affected by Unrest in the Syrian Arab Republic	30 July 2013	13 198 652
Syrian Arab Republic	EMOP	200339	Emergency Food Assistance to People Affected by Unrest in the Syrian Arab Republic	30 August 2013	18 691 589
Syrian Arab Republic	EMOP	200339	Emergency Food Assistance to People Affected by Unrest in the Syrian Arab Republic	10 October 2013	2 000 000
Syrian Arab Republic	EMOP	200339	Emergency Food Assistance to People Affected by Unrest in the Syrian Arab Republic	27 November 2013	12 800 000
Syrian Arab Republic	EMOP	200339	Emergency Food Assistance to People Affected by Unrest in the Syrian Arab Republic	20 December 2013	14 800 000
United Republic of Tanzania	СР	200200	Country Programme –Tanzania (2011–2015)	26 July 2013	500 000
United Republic of Tanzania	СР	200200	Country Programme –Tanzania (2011–2015)	29 July 2013	1 080 113
United Republic of Tanzania	СР	200200	Country Programme –Tanzania (2011–2015)	9 September 2013	1 336 836
Uganda	СР	108070	Country Programme – Uganda (2009–2014)	2 May 2013	4 184 684



Recipient	Project type	Project number	Project title	Approval date	Approved allocation (<i>USD</i>) excluding ISC
Uganda	Special Operation	200280	WFP Aviation Global Emergency Response	19 March 2013	917 454
West Africa	EMOP	200438	Assistance to Refugees and Internally Displaced Persons Affected by Insecurity in Mali	2 October 2013	923 841
Yemen	DEV	200432	Food Assistance to Promote Girls Education in Yemen	14 November 2013	4 294 803
Yemen	EMOP	200451	Emergency Food and Nutrition Support to Food-Insecure and Conflict-Affected People	27 November 2013	15 640 690
Yemen	EMOP	200451	Emergency Food and Nutrition Support to Food-Insecure and Conflict-Affected People	26 February 2013	951 067
Zambia	СР	200157	Country Programme – Zambia (2011–2015)	26 March 2013	500 000
Subtotal					618 204 155
Multiple Recipients	DEV			17 December 2013	15 000 000
Multiple Recipients	DEV			14 June 2013	1 150 000
Subtotal					16 150 000
HQ	SA	2000009	Logistics Services to Humanitarian Community	12 June 2013	500 000
HQ	SA	SAOE	Evaluation Special Account	1 March 2013	2 000 000
HQ	SA	SLES	Logistics Execution Support System Special Account	7 October 2013	1 952 096
HQ	SA	SREC	Information Technology Field Based Recoveries Special Account	8 January 2013	346 664
HQ	SA	SREC	Information Technology Field Based Recoveries Special Account	9 April 2013	3 888 316
HQ	SA	SREC	Information Technology Field Based Recoveries Special Account	5 November 2013	2 177 621



Recipient	Project type	Project number	Project title	Approval date	Approved allocation (USD) excluding ISC
HQ	SA	SSEC	Field Security Special Account	8 January 2013	350 000
HQ	SA	SSEC	Field Security Special Account	31 July 2013	8 450 000
Subtotal					19 664 697
HQ	SA	SFPC	Forward Purchase Facility Special Account	5 September 2013	16 000 000
HQ	SA	SFPC	Forward Purchase Facility Special Account	19 September 2013	5 200 000
Subtotal					21 200 000
GRAND TOTAL					675 218 852



WFP/EB.A/2014/6-K/1 33

ACRONYMS USED IN THE DOCUMENT

CP country programme

DEV development project

EMOP emergency operation

FPF Forward Purchase Facility

HQ Headquarters

IR immediate response

IRA Immediate Response Account

PRRO protracted relief and recovery operation

SA Special Account

WCFF Working Capital Financing Facility

