### Implementation of nutrition labelling in countries Results of the 2<sup>nd</sup> Global Nutrition Policy Review



Codex Alimentarius - CCFL44 Workshop on Food Labelling

Asunción, Paraguay
19 October 2017

Kaia Engesveen
Department of Nutrition
for Health and Development



### WHO's work on monitoring policies and actions to promote healthy diets and nutrition

### 1993-2001: Monitoring of 1992 ICN commitments



- Regular regional review meetings
- WHO Global Database on National Nutrition
   Policies and Programmes



### **2009-2010: 1st Global Nutrition Policy Review**

- Survey; 123 country responses
- Policies, actions, capacities and coordination
- WHO Global database on the Implementation of Nutrition Action (GINA)

# KOKKCOMINED.I.

### 2016-2017: 2<sup>nd</sup> Global Nutrition Policy Review

- Survey; 173 country responses (89%)
- Policies, actions, capacities and coordination
- GINA, Global Nutrition Monitoring Framework, ICN2 reporting and Decade of Action baseline

#### Focus:

- All forms of malnutrition
- Multi-sectoral nutrition action

#### Online:

 Country data included in



## **2**nd **Global Nutrition Policy Review**Questionnaire

- 1. Policies, strategies and plans
- 2. Coordination mechanisms
- 3. Nutrition capacity
- 4. Implementation of programmes
  - 4.1 Infant and young child nutrition
  - 4.2 School health and nutrition programmes
  - 4.3 Healthy diet and prevention of obesity and diet-related NCDs
  - 4.4 Vitamin and mineral nutrition
  - 4.5 Prevention and treatment of acute malnutrition
  - 4.6 Nutrition and infectious disease

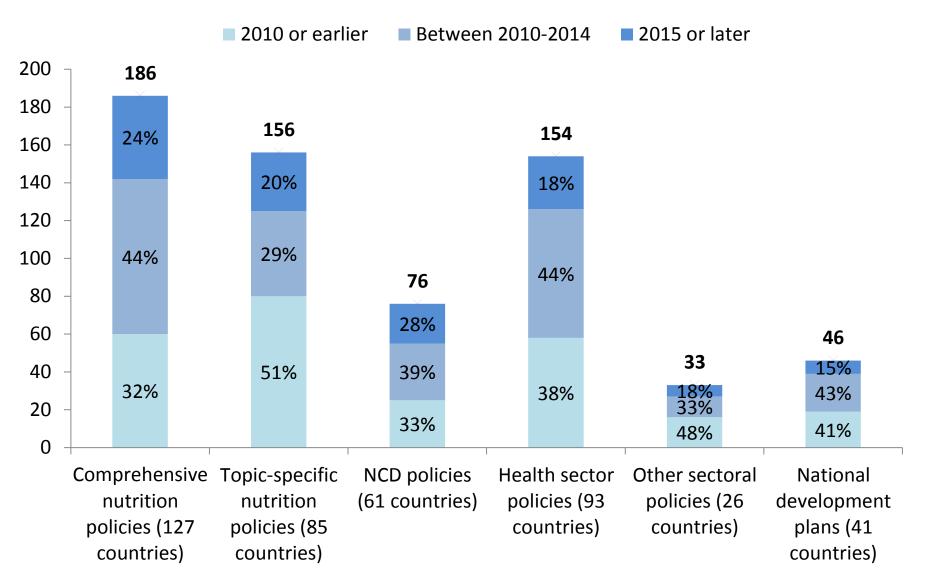


- Detailed
- Modular
- Online

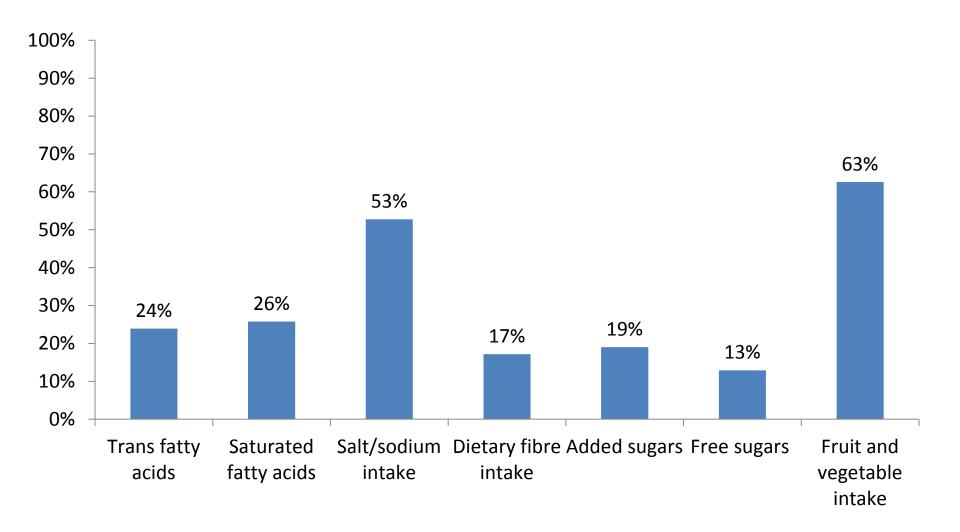
#### **Short questionnaire**

- Top-level
- PDF

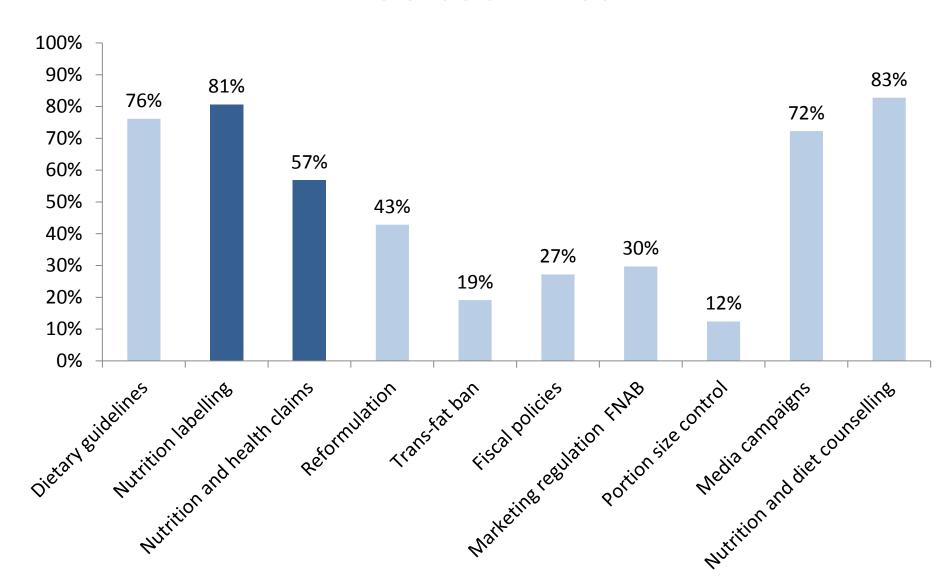
### Policies in 163 countries



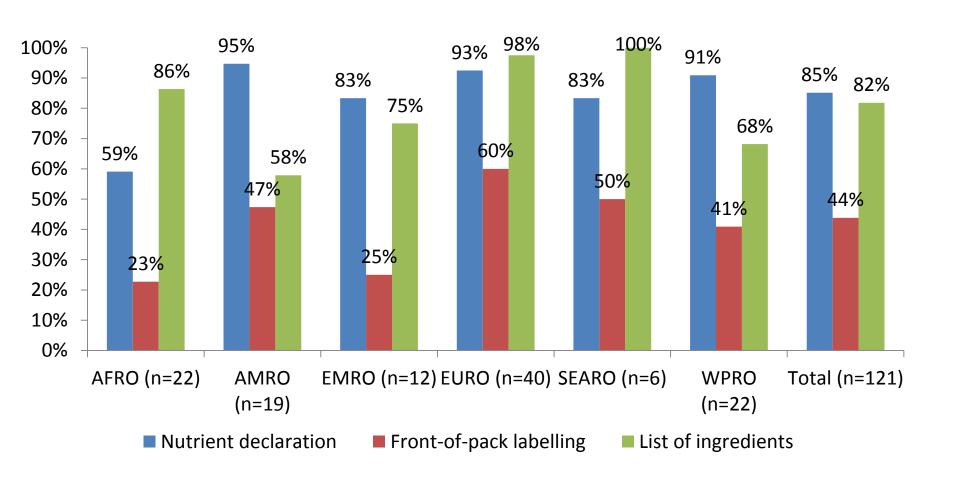
### Dietary intake policy goals in 163 countries



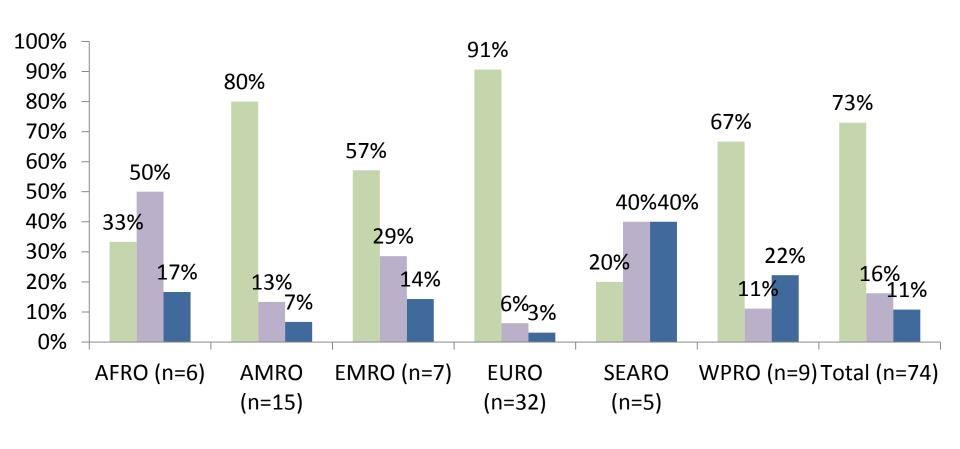
### Actions to promote and protect healthy diets in 158 countries



## Types of nutrition labelling in 121 countries

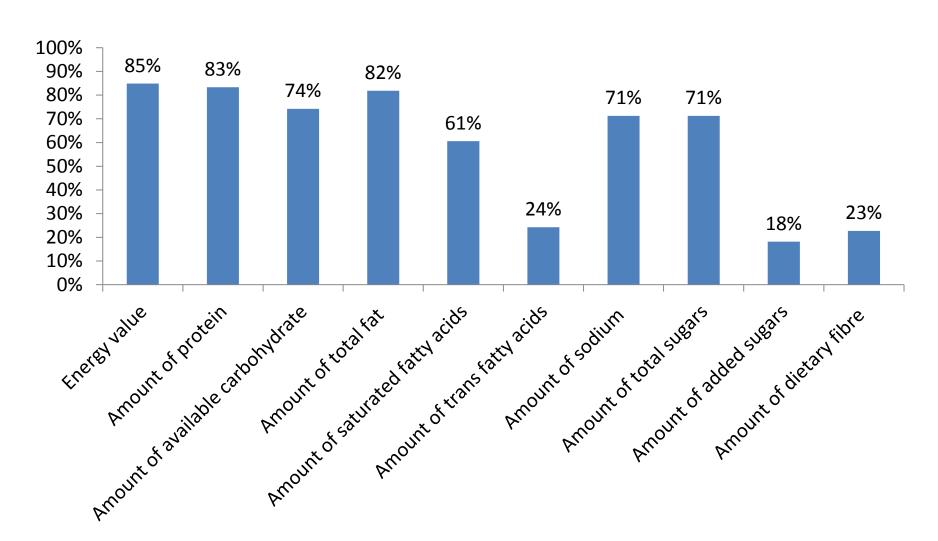


### Nutrient declaration in 74 countries

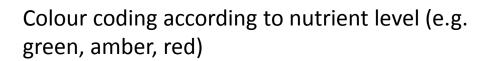


■ Mandatory ■ Sometimes mandatory ■ Voluntary

## Nutrients mandatory to declare in 66 countries



## Types of Front-of-Pack labelling in 37 countries

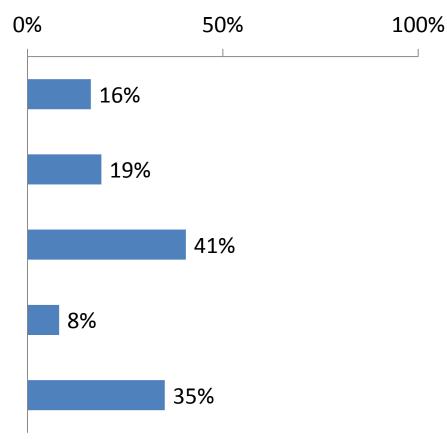


Interpretative wording (e.g. high, medium, low),

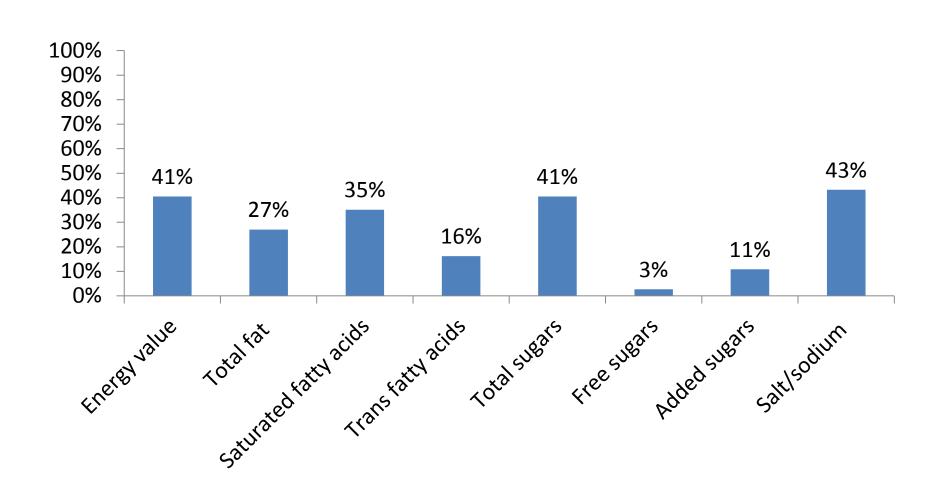
Summary indicators (e.g. stars, Nordic Keyhole)

Warnings (e.g. "high in salt/sodium")

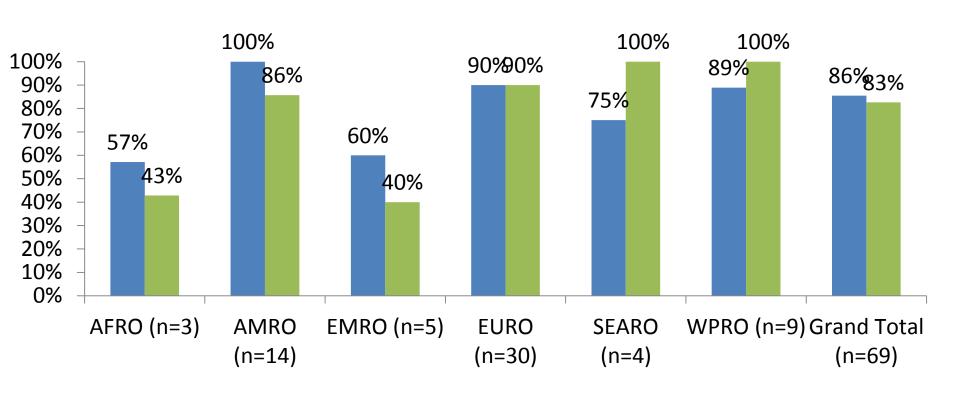
Proportion of daily intake (e.g. %GDA, %RI)



## Nutrients included in FOP systems in 37 countries



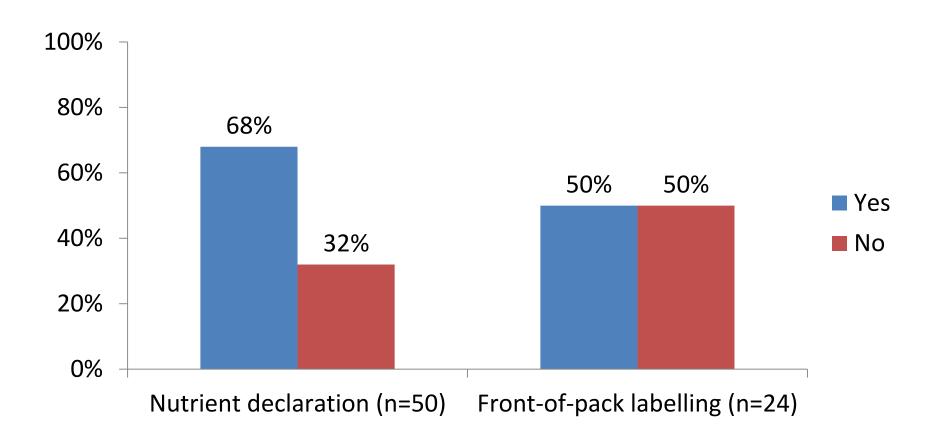
### Criteria used to determine eligibility of health and nutrition claims in 69 countries



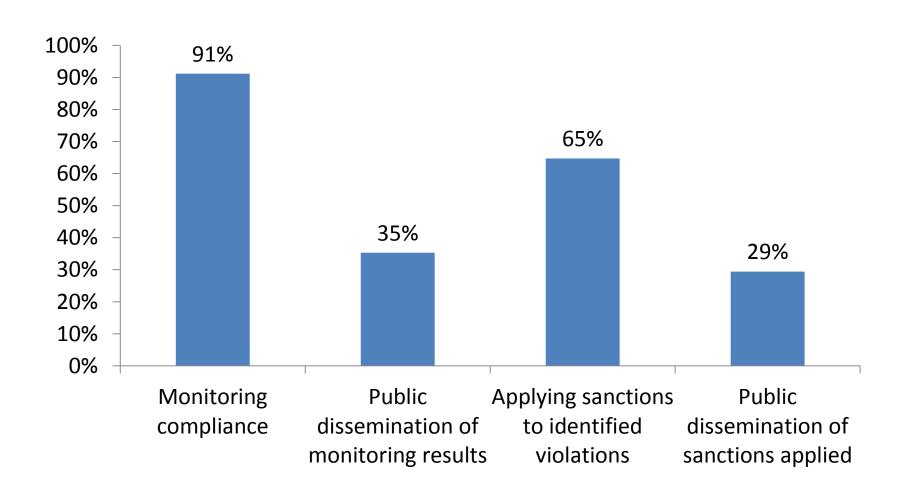
Must meet specific nutrition criteria

Claim must be substantiated

## Monitoring mechanisms for implementing nutrition labelling



### Roles of monitoring mechanisms for nutrient declaration labelling in 34 countries



 2<sup>nd</sup> Global Nutrition Policy Review final report expected in 2017

 Country data summaries to be uploaded to the Global database on the Implementation of Nutrition Action (GINA) www.who.int/nutrition/gina

