
WHO Guidance on Integrated Surveillance of Antimicrobial Resistance (WHO AGISAR)

> Dr Rebecca Irwin AGISAR Member

Director, Canadian Integrated Program for Antimicrobial Resistance Surveillance (CIPARS) Public Health Agency of Canada

AMR Global Report on Surveillance 2014

- accurate a picture as is presently possible of the magnitude of AMR and the current state of surveillance globally
- resistance to common bacteria has reached alarming levels in many parts of the world and that in some settings, few, if any, of the available treatments options remain effective for common infections.



World Health

rganization

 surveillance of AMR is neither coordinated nor harmonized and there are many gaps in information on bacteria of major public health importance

Department of Food Safety and Zoonoses, November 2016



Key findings from the report

- Integrated surveillance systems would enable data comparison from food-producing animals, food products and humans
- Surveillance is hampered by lack of implemented global standards
- WHO is pursuing a multisectoral approach by collaborating with the FAO and OIE and other stakeholders





An integrated Surveillance System Data/Information for Action

- Prevalence of AMR in different reservoirs
- AMR trends over time
- Association between AMR and Use of antimicrobial agents
- Guide evidence-based policies and guidelines to control antimicrobial use in human and animals
- Identify and evaluate the effectiveness of interventions to contain the emergence and spread of resistant bacteria

Department of Food Safety and Zoonoses, November 2016



World Health

Global Action Plan (GAP) Strategic Objectives

- Improve awareness and understanding of 1. AMR through education and training
- Strengthen knowledge and evidence 2. base through surveillance and research
- Reduce the incidence of infection through 3. effective hygiene and IPC measures
- Optimize the use of antimicrobial medicines 4. in human and animal health
- 5. Ensure sustainable investment through research and development



GLOBAL ACTION PLAN ON ANTIMICROBIAL

RESISTANCE

World Health Organization

rganization



AGISAR supports Global Action Plan

- Containment of AMR from the food chain
 - Capacity building for integrated surveillance of AMR taking a One Health approach
 - WHO List of critically important antimicrobials (CIA list) for human medicine
 - FAO/OIE/WHO tripartite activities and Codex Alimentarius activities on AMR







WHO Advisory Group on Integrated Surveillance of Antimicrobial Resistance (AGISAR)

- Established in 2008
- Aims to minimize the public health impact of AMR associated with the use of antimicrobials in food animals
- Comprised of 36 internationally renowned experts in AMR in a broad range of disciplines (microbiologists from animal, food and human sectors; veterinarians; physicians; epidemiologists)
- New Terms of Reference for 2015-2019 agreed in June 2015 (right after the GAP adaptation) in order to support the GAP implementation





Integrated Surveillance of AMR

 WHO AGISAR guidance to assist countries and other stakeholders across one health continuum to establish and develop the integrated programs for surveillance of AMR and antimicrobial use

1st guidance was published in 2013

 Revised guidance published in early 2017

WHO Website: http://www.who.int/foodsafety/publications/agisar_guidance/en/





Suidance from a WHO Advisory Group

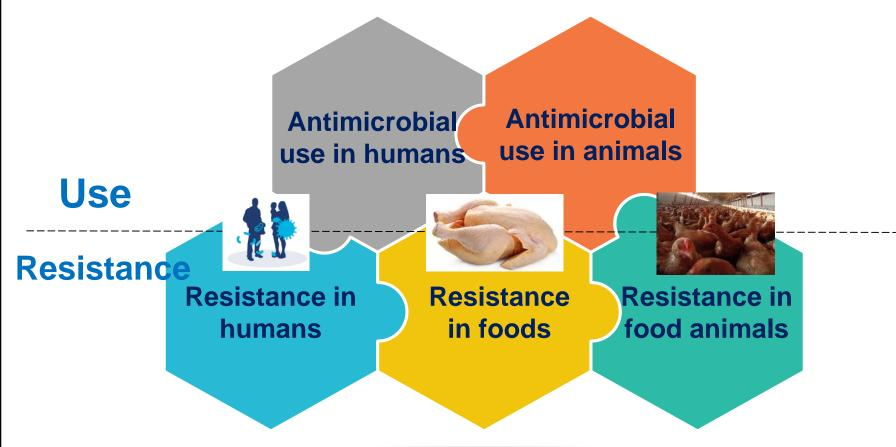
WHO-AGISAR Guidance

- Includes minimum requirements for integrated AMR surveillance
- Sets out guidelines and standards for laboratory methods and quality assurance
- Provides recommended standards for harmonized interpretive criteria
- Provides approaches for collection and reporting of AMU
- Proposes analysis and reporting methods that allow findings to be comparable within and between countries
- Provides examples from existing integrated surveillance programs



World Health

Building blocks for Integrated Surveillance of AMR



Integrated Surveillance of AMR

Department of Food Safety and Zoonoses, November 2016



Components of AMR surveillance

- Sample sources
 - Specimens from humans, foods (retail meats), animals (intended for foods)

• Target Bacteria

- Salmonella, Campylobacter spp., Escherichia coli, Enterococcus ssp., etc

Sampling design

Source, information, design, frequency

Laboratory Testing Methodology

Bacterial culture, isolate identification, standardized AST, quality control, recommended antimicrobials for surveillance, characterization

Data management, Analysis, Reporting

Sample information, culture results, AST results, additional lab tests, software (WHONET)



World Health

rganization

Antimicrobial Use Surveillance in humans and animals

Surveillance of antimicrobial (AB) use in humans

- National antimicrobial sales data
- Point prevalence surveys on antimicrobial use in hospitals
- Longitudinal surveys of antimicrobial use in hospitals or the community

Surveillance of AB use in animals

- Surveillance of national antimicrobial sales data
- Surveillance of antimicrobial use by animal species at farm level

Data management for surveillance of AB use

- Quantitative AB use
- Qualitative AB use

Steps towards integration

- Establishing governance
- Build a situation analysis
- Planning
- Plan activation
- Plan implementation
- Key success factors including confidentiality, transparency, effective partnership, validated approach



Benefits of integrated surveillance at the country level

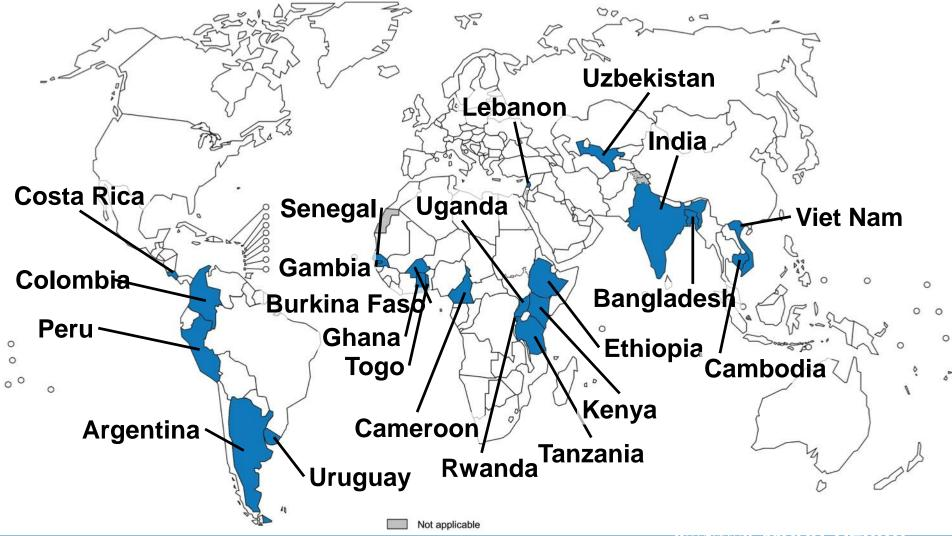
- More accurate data to drive the development of specific policies at national level
- Linking usage and resistance data in different sectors
- Identification of AMR from the food chain as an issue (awareness raising)
- Detection of the emergence of new antimicrobial resistance threats
- Prioritization of AMR risks along the food chain (which sector? Which bacteria? which resistance? Which food?)
- Provision of a baseline against which to evaluate interventions



World Health

ganization

Possible to implement in LMICs



Department of Food Safety and Zoonoses, November 2016



Gaps identified by AGISAR...

Important issues raised during discussions included:

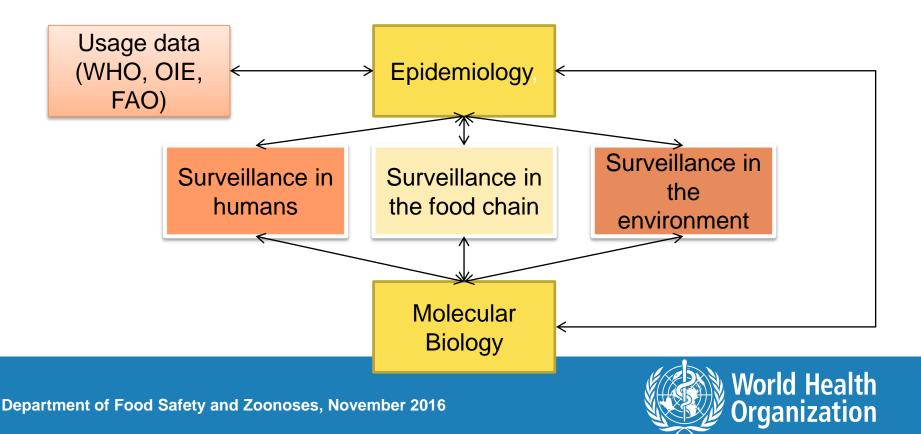
Including all relevant sectors in integrated surveillance is required to understand the full
picture. The role of water, sewage, and soil in maintaining resistant bacteria as a source for
animals and people, as well as allowing for contact between different populations of
resistant bacteria and possible transfer of genes, was repeatedly noted. Microorganisms
from these sources need to be monitored, and contamination controlled. Similarly,
antibiotic usage in crops and resistance in plant-derived foods would have to be included in
any comprehensive, integrated surveillance plan.

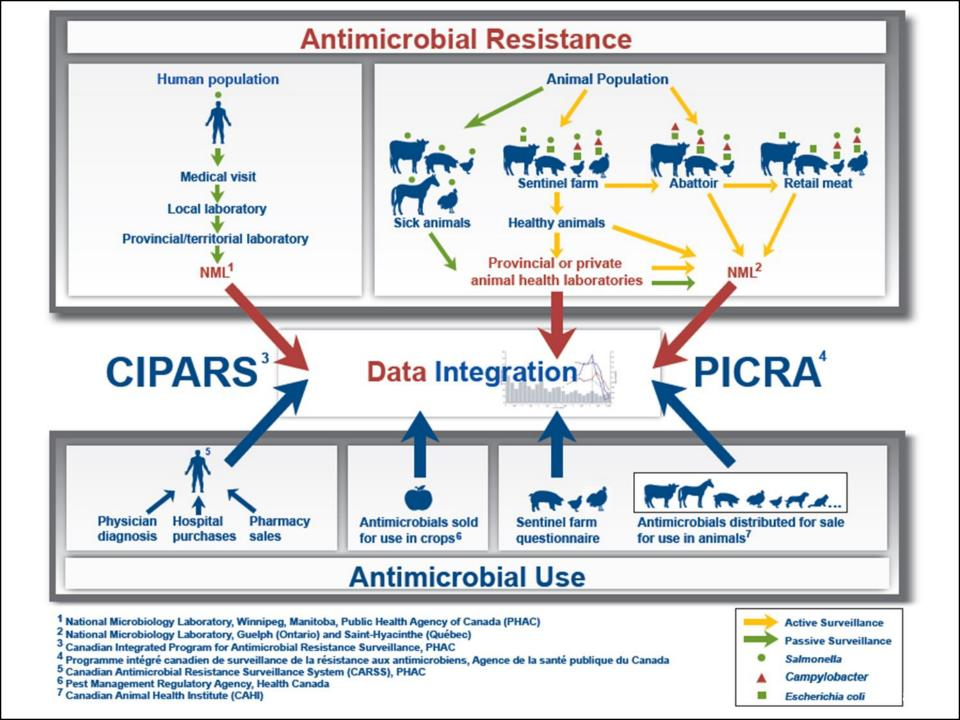


Norld Health

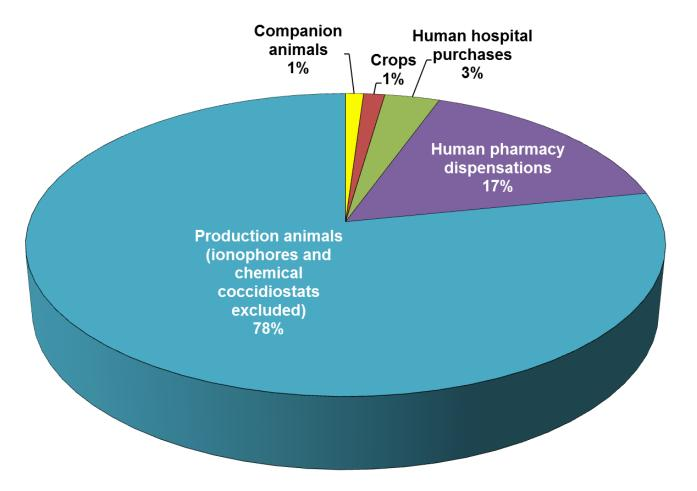
AGISAR ESBL E.coli "Tricycle" project

 Development of a Global harmonized protocol on integrated surveillance of ESBL-producing *E.coli* in humans, the food chain and the environment (*"Tricycle Surveillance"*)





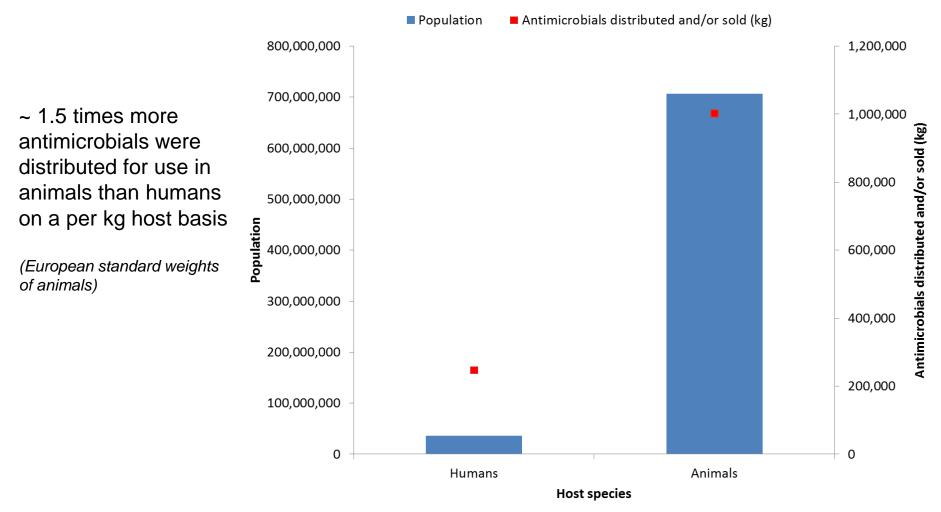
Proportion of antimicrobials sold/distributed (kg)



Animal distribution data currently does not account for quantities imported for own use or as active pharmaceutical ingredients for further compounding; hence are underestimates of total quantities used.

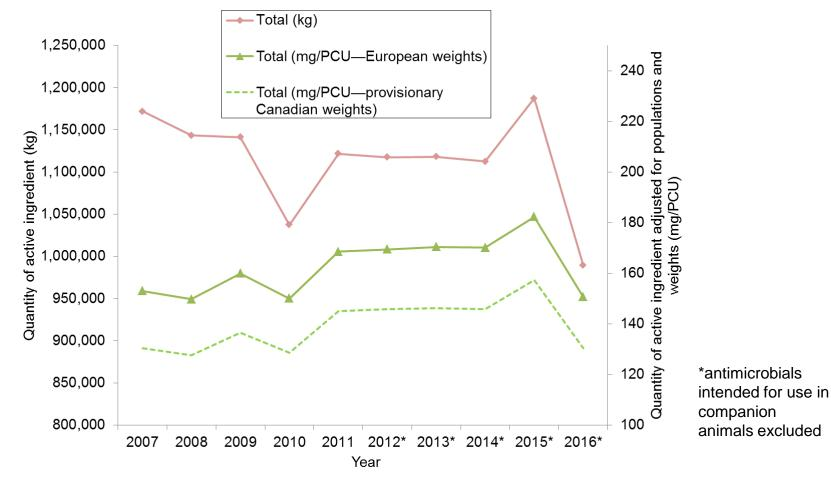
CIPARS 2016 Data sources: CAHI, IQVIA via CARSS, Statistics Canada, Ag Canada, Equine Canada

Quantities of antimicrobials distributed for sale standardized by population



Animal distribution data does not include own use imports or active pharmaceutical ingredients used in compounding.

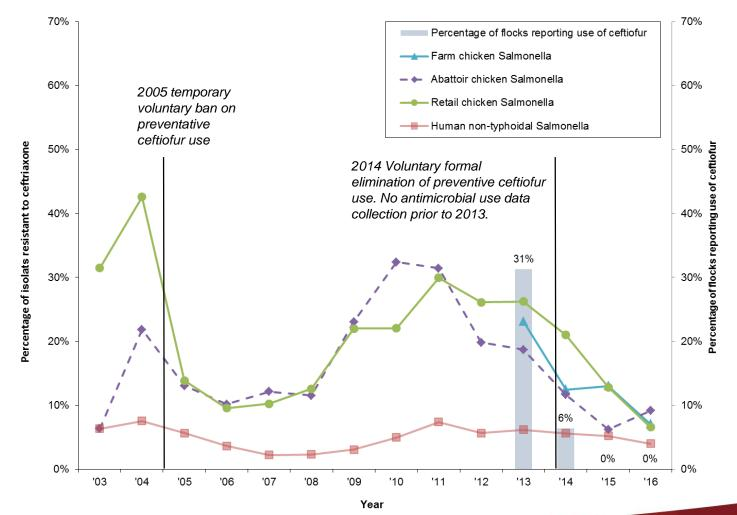
Quantities distributed for sale for use in production animals



Values do not include antimicrobials imported under the 'own use' provision or imported as active pharmaceutical ingredients used in compounding.

CIPARS 2016

Reduction in reported use of ceftiofur on farm and changing resistance to ceftriaxone in *Salmonella* from humans and chicken



PUBLIC HEALTH AGENCY OF CANADA > 22

Thank you



7th Meeting of the AGISAR, 17-20 October 2016, USA